### Wilson Asset Management

November 2017 Shareholder Presentation





#### Wilson Asset Management

#### Disclaimer

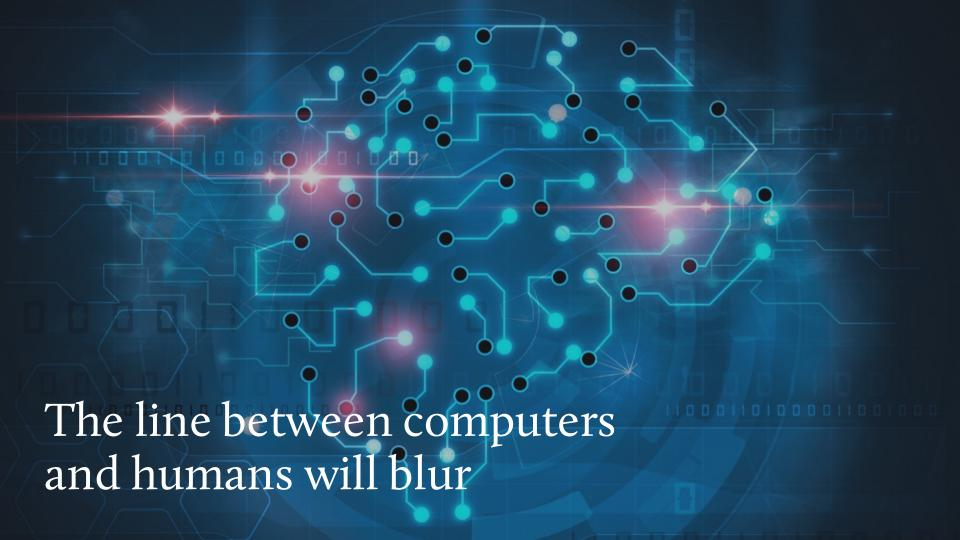
This presentation has been prepared by MAM Pty Ltd and Wilson Asset Management (International) Pty Ltd (Wilson Asset Management) for use in conjunction with a verbal presentation and should be read in that context. This presentation Information for the graphs, charts and quoted indices contained in this presentation has been sourced from WAM Capital Ltd, WAM Leaders Ltd, WAM Research Ltd, WAM Active Ltd, WAM Microcap Ltd, Century Australia Investments Ltd, WAM Global Limited, Macromonitor Limited, BCA Research Inc. and Morgan Stanley unless otherwise stated. This presentation is proprietary to Wilson Asset Management. It may not be reproduced, disseminated, quoted or referred to, in whole or in part, without the express consent of Wilson Asset Management. The information in this presentation is only intended for Australian residents. The purpose of this presentation is to provide information only and the contents of the presentation do not purport to provide investment or financial advice. We strongly suggest that investors consult a financial advisor prior to making any investment decision. The presentation does not take into account the investment objectives, financial situation or particular needs of any person and should not be used as the basis for making investment, financial or other decisions. The information is selective and may not be complete or accurate for your particular purposes and should not be construed as a recommendation to invest in any particular investment or security, or listed investment company offered by Wilson Asset Management. The information provided in this presentation is given in good faith and is believed to be accurate at the time of compilation. Neither WAM Capital Ltd, WAM Leaders Ltd, WAM Research Ltd, WAM Active Ltd, WAM Microcap Ltd, Century Australia Investments Ltd nor their respective directors or employees (Wilson Asset Management parties) make any representation or warranty as to the accuracy, reliability, timeliness or completeness of the information. To the extent permissible by law, Wilson Asset Management parties disclaim all liability (whether arising in contract, tort, negligence or otherwise) for any error, omission, loss or damage (whether direct, indirect, consequential or otherwise). Performance figures quoted in the report are past performance. Past performance is not an indicator of future performance. None of the Wilson Asset Management parties guarantee or make any representation as to the performance of the listed investment companies, the maintenance or repayment of capital, the price at which shares may trade or any particular rate of return. This presentation includes "forward looking statements" within the meaning of securities laws of applicable jurisdictions. Forward looking statements can generally be identified by the use of the words "anticipate", "believe", "expect", "project", "forecast", "estimate", "likely", "intend", "should", "could", "may", "target", "plan" "guidance" and other similar expressions. Such forward-looking statements are not guarantees of future performance and involve known and unknown risks, uncertainties and other factors, many of which are beyond the control of any Wilson Asset Management party, that may cause actual results to differ materially from those expressed or implied in such statement. Actual results, performance or achievements may vary materially from any projections and forward looking statements and the assumptions on which those statements are based. Readers are cautioned not to place undue reliance on forward looking statements and Wilson Asset Management assumes no obligation to update such information. This presentation is not, and does not constitute, an offer to sell or the solicitation, invitation or recommendation to purchase, any securities and neither this presentation nor anything contained in it forms the basis of any contract or commitment. Without limiting this, this presentation does not constitute an offer to sell, or a solicitation of an offer to buy, any securities in the United States.













# W A M Global

Investing in undervalued international growth companies

Register for updates at wilsonassetmanagement.com.au/global

# The Australian economy remains patchy

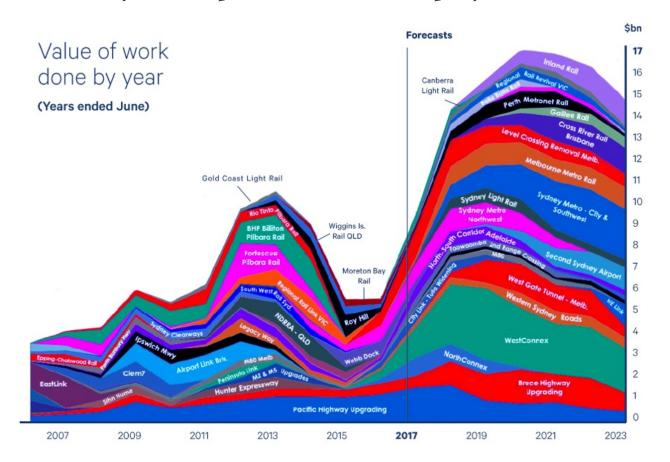




# Infrastructure is booming



#### Major transport infrastructure projects



Source: Macromonitor March 2017



W A M Capital W A M Microcap W A M Research W A M Active

#### Selected holdings



















GEM




APT







## W | A | M Capital









## W | A | M Microcap









### W | A | M Research



PSI





#### W A M Active



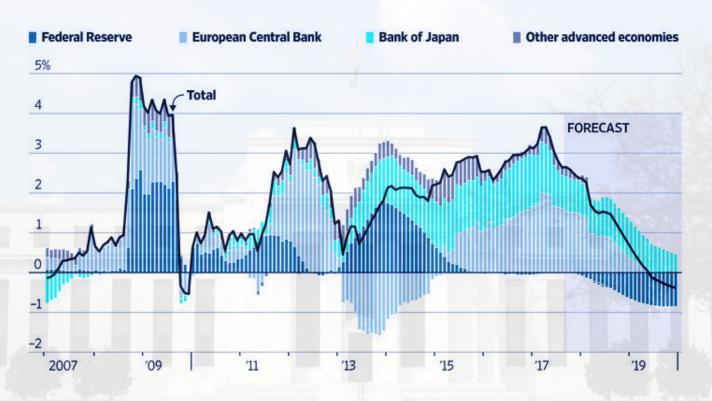








#### The great unwind

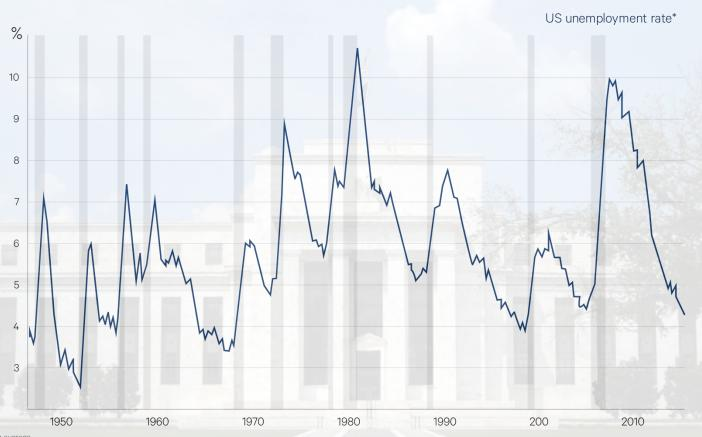


Note: Changes in balance sheets are calculated as a 12-month rolling sum Source: Institute of International Finance

#### Global leading economic indicators are pointing to above-trend growth



#### Recessions & unemployment



\*Shown as a 3-month long average

Note: grey shading indicates NBER-designated recessions

#### Recessions & bear markets



\*Shown in log scale

Note: grey shading indicates NBER-designated recessions



#### Oil inventory drawdowns support higher prices







#### W | A | M Leaders



#### Selected holdings



### W | A | M Leaders



ASX TAH





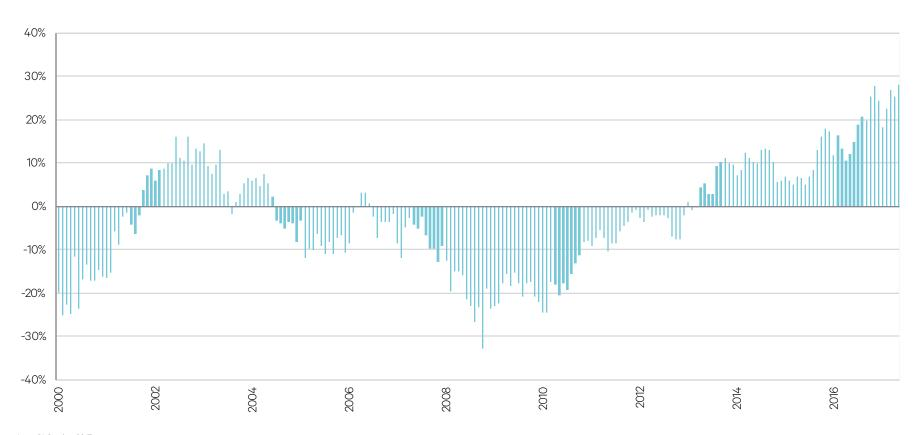


ASX ORG





W | A | M Capital Share price premiums and discounts to NTA since inception



#### Profit reserves

W | A | M Capital

I.I

years

W | A | M Leaders

I.3

years

W | A | M Research

3.6

years

W A M Active

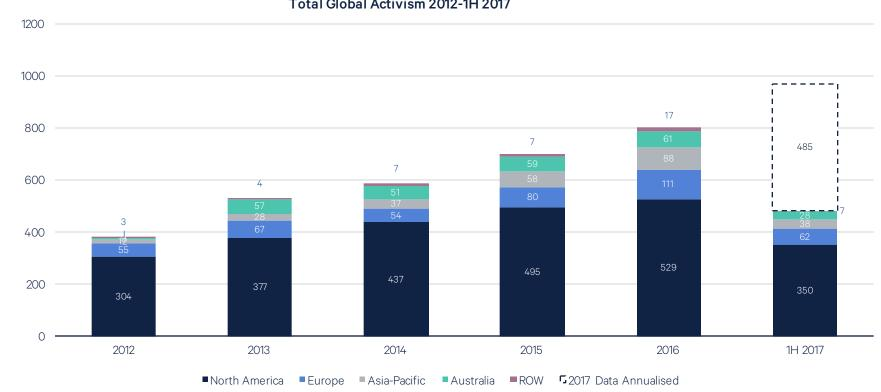
I.5

years

#### Activism is on the rise

#### Total Global Activism 2012-1H 2017

Number of companies targeted by activists













Providing investment & social returns.





Play Video >





