# ANALYTICA

## CEO Presentation to Analytica Annual General Meeting

22 November 2018



#### Forward-Looking Statements

This presentation contains forward-looking statements that involve risks and uncertainties.

Although we believe that the expectations reflected in the forward looking statements are reasonable at this time, Analytica can give no assurance that these expectations will prove to be correct.

Actual results could differ materially from those anticipated.

This document does not constitute an offer, solicitation or recommendation in relation to the subscription, purchase or sale of securities in any jurisdiction. Neither this presentation nor anything in it will form any part of any contract for the acquisition of securities.





#### 2018

- New GMP-compliant manufacturer for US market
- Quality System implementation.
- Ongoing collection and analysis of real-world evidence.
- ARTG inclusion for prolapse
- Industry recap





# New Manufacturing

- Previous Contract Manufacturer was also our Registered Manufacturer of PeriCoach with FDA.
  - CM no longer wanted that regulatory exposure. Analytica was the only customer to whom they provided this service.
- Now Analytica will be the Registered Manufacturer with the FDA.
- New Contract Manufacturer is GMP compliant (US FDA)
- Decision to continue manufacturing in Australia:
  - Capability.
  - Accessibility.
  - Culture and legal environment.
  - Overall costs are lower even though per unit COGS may be higher.
  - Can always move later as volumes and other costs dictate.



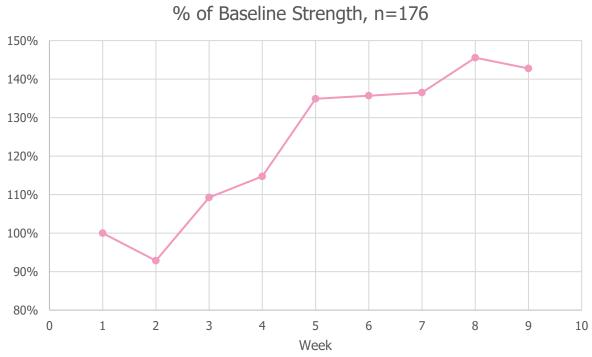
## **Quality System Implementation**

- A full quality system is a requirement for the registered manufacturer.
- Having the quality system allows Analytica more flexibility with how and what we manufacture in future.
- Established in Analytica over the last 6 months.
- Initially designed to be QSR compliant, to allow re-entry into US ASAP
- Also designed to be ISO 13485-compliant.
  - Analytica *may* pursue certification to ISO 13485 in 2019 (though this is not required for CE mark or ARTG)





#### Real-World Data - Strength



Rehabilitating pelvic floor strength is the basis of Kegel exercise

**Pelvic Floor** 

Strength

doubled in

~16 weeks

By week 5 almost one third of users have more than 50% improvement in strength (p=0.004).

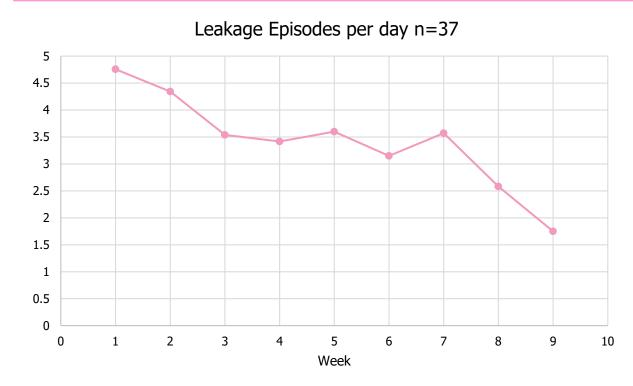
Page 6

Pelvic floor strength doubled in ~16 weeks.

PERICOACH

Analytica

## Real-World Data – Leakage Events



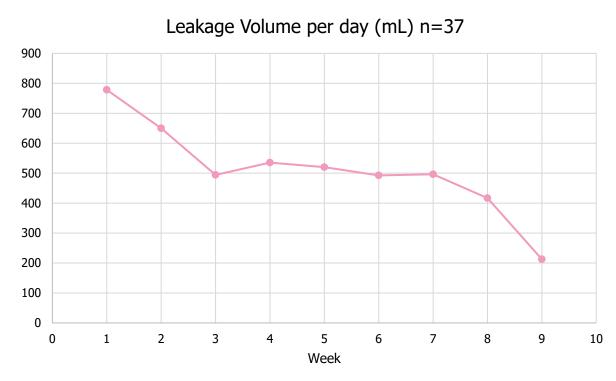
More than <sup>3</sup>/<sub>4</sub> of users have more than 80% improvement in episodes in 8 weeks

By week 3 more than 60% of users report more than 30% reduction in leakage episodes (p=0.0059). In 8 weeks >3/4 of users have >80%improvement in leak episodes. Fewer leaks = less impact on a woman's day. Fewer pads. Less cost.



PERICOACH

## Real-World Data – Leakage Volume



More than <sup>3</sup>/<sub>4</sub> of users have more than 80% improvement in leak amount in 8 weeks

Less leakage means less discomfort, less laundry, and smaller pads

By week 3 more than 60% of users report more than 30% reduction in leakage volume (p=0.0017). In 8 weeks, >3/4 of users have >80% improvement in leak volume.

PERICOACH Page 8



## At the conclusion of the 8-week challenge >75% of users have >80% reduction in leakage volume and episodes.

This is a highly meaningful and significant improvement in continence symptoms.





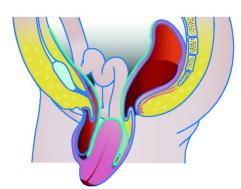
# Expanded Pelvic Organ Prolapse Indication

- 1 in 5 women will experience pelvic organ prolapse (POP)<sup>1</sup>
- 60% of women presenting for POP have UI,<sup>2</sup>
- and close to 40% of women presenting with UI have POP<sup>2</sup>
- Analytica has ARTG inclusion for POP (ARTG 302462)
- Work underway for CE Mark and a new US FDA 510(k) submission.

A Anterior vaginal prolapse (cystocele)



**C** Uterine prolapse



B Posterior vaginal prolapse (rectocele)



D Post-hysterectomy vaginal vault prolapse

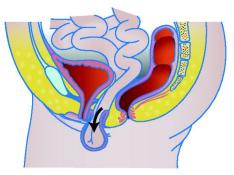


Image from Bmj.com

- 1. Nygaard, I., et al. (2008). Prevalence of Symptomatic Pelvic Floor Disorders in U.S. Women. JAMA; 300(11): 1311–1316.
- 2. Buchsbaum, GM., (2006). Urinary Incontinence and Pelvic Organ Prolapse. Minerva Urol Nefrol. Dec:58(4):311-9

PERICOACH

Page 10



## Industry key events

- Australian Senate Mesh Inquiry
  - ALT submission
  - Recommendation 6 ~ Ensure informed consent
  - Recommendation 7 ~ Use conservative treatments first
- New entrants
  - Stim, EMG, and traditional pressure perineometers
  - PeriCoach still the leading technology
  - Measures the muscles that matter, technique feedback, <u>Data</u>.
- Vaginal Laser Rejuvenation
  - USFDA announcement warning doctors about the lack of evidence

