

Disclaimer

Important Notice

This Presentation (as amended) (Presentation) has been prepared and issued by CVC Limited ACN 002 700 361 (CVC).

This Presentation must not be copied or distributed to other persons without the prior written consent of CVC, which may be given or withheld in its absolute discretion.

This document is not a prospectus and does not contain all of the information which would be required to be disclosed in a prospectus.

Summary Information

The information contained in this Presentation is of a general nature and in summary form. Neither CVC (nor any of its respective officers, employees, related bodies corporate, affiliates, agents or advisers) guarantees or makes any representation or warranty, express or implied, as to, or takes responsibility for, the accuracy, or reliability of the information contained in this document. CVC does not represent or warrant that this document is complete or that it contains all material information about CVC or which a prospective investor or purchaser may require in evaluating a possible investment in CVC or acquisition of CVC shares.

It is not intended to be relied upon as advice to investors or potential investors, and does not contain all information relevant or necessary for an investment decision or that would be required in a prospectus prepared in accordance with the Corporations Act.

Statements in this Presentation are made only as of the date of this Presentation unless otherwise stated and information in this Presentation remains subject to change without notice.

Not an Offer

This Presentation is not a prospectus, disclosure document, product disclosure statement or other offering document under Australian law and does not constitute an invitation to subscribe for or buy any shares in CVC, including in any jurisdiction in which it would be unlawful, or a solicitation to engage in or refrain from engaging in any transaction.

Not investment advice or a recommendation

This Presentation does not constitute investment or financial product advice, nor is it a recommendation to acquire shares in CVC. It is not intended to be used as the basis for making a financial decision, nor is it intended to constitute legal, tax, accounting or other advice. In particular, this Presentation is not intended to be relied upon as advice to any person and does not take into account the financial situation, objectives or needs of any person. This Presentation may not be relied on to make an investment or other financial decision, and you should make your own assessment and take independent professional advice in relation to the information, before making any investment decision in relation to CVC.

Financial amounts

All dollar values are in Australian Dollars (A\$) and financial data is presented as at the date of this presentation unless stated otherwise. CVC's results are reported under Australian International Financial Reporting Standards, or AIFRS.

Future performance

This Presentation contains certain 'forward looking statements' including statements regarding or based on CVC's current belief, intent, assumptions or expectations with respect to the financial condition and performance, results and operations, business plans and objectives or management, capital adequacy, risk management practices and specific or general provisions.

Forward looking statements can generally be identified by the use of forward looking words such as 'anticipate', 'believe', 'expect', 'project', 'forecast', 'estimate', 'likely', 'intend', 'should', 'will', 'could', 'may', 'target', 'plan' and other similar expressions within the meaning of securities laws of applicable jurisdictions. Indications of, and guidance or outlook on future earnings, distributions or financial position or performance are also forward looking statements. The forward looking statements contained in this Presentation involve known and unknown risks and uncertainties and other factors, many of which are beyond the control of CVC, and may involve significant elements of subjective judgement and assumptions as to future events which may or may not be correct.

There can be no assurance that actual outcomes will not differ materially from these forward-looking statements.

Disclaimer

No party other than CVC has authorised or caused the issue, lodgement, submission, dispatch or provision of this Presentation, or takes any responsibility for, or makes or purports to make any statements, representations or undertakings in this Presentation. Any information or representations not contained in this Presentation may not be relied upon as having been authorised by CVC.

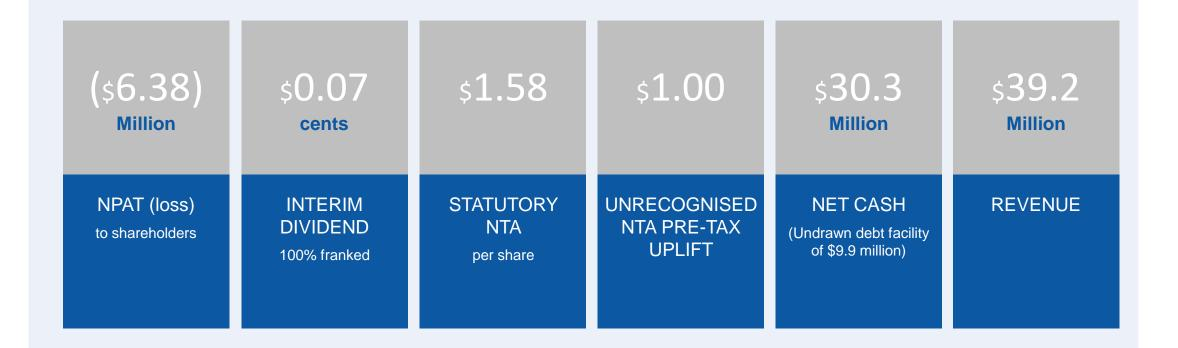
Nothing contained in this document nor any information made available to you is, or shall be relied upon as, a promise, representation, warranty or guarantee, whether as to the past, present or future. Past performance information given in this document is given for illustrative purposes only and should not be relied upon as (and is not) any indication of future performance.

To the maximum extent permitted by law, CVC, officers, employees, agents and advisers disclaim all liability for any expenses, losses, damages or costs incurred by you as a result of this presentation being inaccurate or due to information being omitted from this Presentation, whether by way of negligence or otherwise, make no representation or warranty, express or implied, as to the currency, accuracy, reliability or completeness of the information in this Presentation.

The information in this Presentation remains subject to change without notice.

CVC Results Summary

1 JULY 2018 - 31 DECEMBER 2018



CVC Overview

1 July 2018 – 31 December 2018

CVC Limited ("CVC") is an ASX listed diversified investment company, deploying capital across a variety of asset classes



history as an ASX-listed institutional investor



made across all industries at varying stages of development



per annum



Market Capitalisation²

Annualised
Total Shareholder
Return¹

Over past 20 years

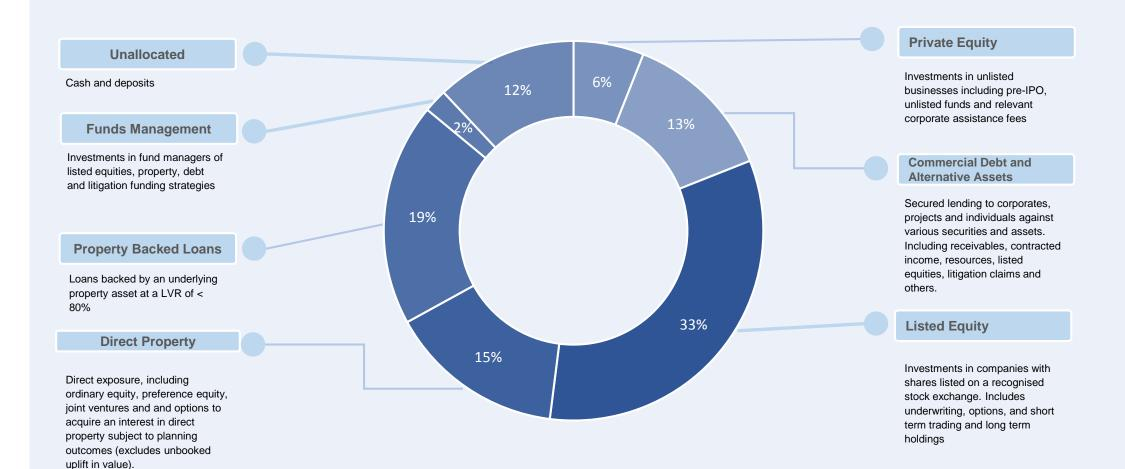
13
investment professionals

with a range of investment, transactional and operational skills

- 1. For the 20 year period 31 December 1998 to 31 December 2018.
- 2. Based on a share price of \$2.57 as at 31 December 2018.

CVC Business Overview

Total reported assets at 31 December 2018



CVC Results Summary

1 July 2018 – 31 December 2018

- Underlying 1H FY 2019 NPAT loss of \$4.9 million;
- Payment of a fully franked dividend of 8 cents per share during the period and an interim dividend to 7 cents per share payable on 8 March 2019;
- 1H FY 2019 NPAT loss to shareholders of \$6.4 million;
- 1H FY 2019 results significantly impacted by the fall in the value of ASX listed equities during the global market correction in the Q2 FY 2019. Gross revaluation loss on unsold listed equities was \$16.7 million, which in prior years would have normally been allocated to reserves until sold. The Q3 FY 2019 has seen a recovery of \$8.5 million in the value of the ASX listed share portfolio;
- Completion of the development of the Caltex travel centre and continued progress on the planning and development of the retail centre at Caboolture, Queensland, securing Coles as an anchor tenant to the site;
- Sale of the Port Macquarie site on a fund through basis and construction of the Bunnings retail centre generating \$3.4 million for the half year, with forecast completion in March 2019;
- Continued repositioning of the commercial precinct via re-leasing and refurbishment of the Mooloolaba Wharf, Queensland into an upmarket retail and tourist destination;
- Receipt of a further \$5.5 million instalment in accordance with the contract of sale of 960 Donnybrook Road, Donnybrook, Victoria, taking total instalments received for the sale to \$10 million;
- Interest and associated fee income of \$3.2 million from the provision of property finance facilities and \$1.6 million from commercial debt facilities;

- 150% growth in the commercial lending portfolio to \$36.2 million;
- The commencement of the Eildon Debt Fund with \$25.5 million deployed into a number of senior property loans;
- Establishment and launch of the unlisted CVC Emerging Companies Fund, in partnership with Evans and Partners, which is focused on investing in growth and expansion stage companies, targeting a \$50 \$100 million capital raising during 2H FY 2019;
- Continued development of Bigstone Finance and its loan marketplace, with \$27 million in loans written since inception in June 2016; and
- Strong balance sheet as with Net Tangible Assets of \$188.4 million including net cash of \$30.3 million¹. Unrealised NTA uplift of \$1.00 per share of projects at current valuations.

^{1.} Net cash has been calculated as cash and cash equivalents less at call debt. Available but unutilised at call facilities available to CVC at 31 December 2018 amount to \$9.9 million

About CVC – Listed Investments

1 JULY 2018 - 31 DECEMBER 2018



Number of Investments

43¹

1. Investment portfolio excludes investments held by the incubation strategy.

2019 Objectives

- Objective to rebalance portfolio to more concentrated holdings with increasing investment size on high conviction positions
- Continue to build deeper networks to increase transaction flow
- The new wholesale investment strategy being incubated is to be opened to investors during 2H FY 2019. Performance has been 7.8% since inception comparable to the ASX Small Ordinaries Accumulation Index 0.50% over the same time frame.

Investment Summary

- Substantial positive contributions from PBP and IDT
- Substantial negative contributions from BNO, INP, VLW, PRT and RZI
- During first 2 months of 2H FY 2019 CVC's has benefited form a \$8.5 million profit recovery to the portfolio
- CVC outperformed the comparable benchmark ASX Small Ordinaries Accumulation Index during the global share market correction that occurred during 2Q FY 2019.
- CVC's ASX listed portfolio generated a loss of 8.6% compared to the index, which experienced a loss of 12.7% for the 1H FY 2019.



About CVC – Listed Investments

1 July 2018 – 31 December 2018

CVC Equity Portfolio includes the following significant investments, with holdings and values as at 31 December 2018

CVC TOP 10 HOLDINGS		
		Value
Name	Code	\$'000 (AUD)
Eildon Capital	EDC	17,700
Probiotec	PBP	8,337
Cyclopharm	CYC	7,702
Villa World	VLW	6,029
Universal Biosensors	UBI	5,180
Heritage Brands	HBA (NSX)	4,625
Mitchell Services	MSV	4,267
Prime Media Group	PRT	2,764
US Residential Fund	USR	2,233
Tasfoods	TFL	1,802
		60,639

Creates value through active management of large strategic holdings that are identified as undervalued, counter-cyclical or underperforming.

CVC utilises a range of value creation tools including options, capital raisings and underwriting where available.

CVC target returns of >15% per annum from the listed equity portfolio.

Value based methodology including analysis of company fundamentals such as:

- price to earnings multiples;
- earnings growth;
- relativity of price to net tangible assets;
- multiples of free cash flow;
- · dividend history;
- competitive market positioning; and
- arbitrage opportunities

About CVC – Direct Property Investments

1 JULY 2018 - 31 DECEMBER 2018



2019 Objectives

- · Continue progression of key investments through planning and repositioning
- Detailed assessment of divestment vs development business cases
- Complete development of Bunnings at Port Macquarie (collect delivery fee income)
- Secure more pre-lease commitments for Caboolture development
- Look to add another investment requiring \$5m+ of equity capital with qualified partner

Investment Summary

Advancement of major planning projects including:

- Marsden Park (Exhibition of PSP)
- Donnybrook (PSP progressed)
- East Bentleigh (VPA Strategic Site)
- Turrella (Priority Precinct)
- Liverpool (Collaboration Area)

Commercialisation of significant projects:

- Caboolture (Negotiations progressing with major retail operator to anchor the site)
- Port Macquarie (Bunnings retail centre forecast to complete March 2019)
- Mooloolaba (re-leasing and repositioning strategy well advanced)

- Gross return is calculated as 1H 2019 annualised earnings divided by the average of total opening and closing direct property investments, net of property debt, during the financial year.
- 2. Invested amount at 31 December 2018 includes direct property investment, net of specific property debt.

About CVC – Direct Property Investments



Investment Philosophy

When taking a direct investment in property assets, CVC seeks to capitalise from:

- Partner capability
- Capital protection position in instance of market downturn / limit downside
- Asset mispricing
- Attractive upside outcomes through:
 - Planning
 - Re-leasing
 - Change in market conditions
 - Flexible capital structures
 - Efficient and timely deal execution process

About CVC – Property Backed Lending

1 JULY 2018 - 31 DECEMBER 2018



- 2019 Objectives
- Increase investment position in secured mortgage transactions (after accounting for capital returns from loan repayments)
- Look to increase deployed funds to first mortgage segment as a solid risk adjusted return area of exposure (growth area for CVC)
- Continue to foster lending relationships that can span both senior and mezzanine positions as transactions mature
- · Remain focused on metropolitan locations with strong underlying demand

Investment Summary

- Transaction flow in this segment has been strong as major banks reduce / re-weight their portfolio from certain areas of the property segment and the tightening of available credit as a result of the Hayne royal commission.
- CVC has a long and successful track record of providing secured property finance to developers and investors. It has been active in this space for over 20 years
- Through a rigorous deal assessment process, management aim to reduce the risk in each transaction
- This is achieved through consideration of:
 - Macro economic analysis
 - Micro market / deal specific financial assumption testing
 - Detailed independent project feasibility development
 - Sensitivity analysis
 - Sponsor assessment and qualification
 - Robust documentation processes
- 1. Gross return is calculated as 1H 2019 annualised earnings divided by the average of total opening and closing loan during the financial year.

About CVC – Property Backed Lending

1 July 2017 – 30 June 2018

AUSTRALIAN COMMERCIAL PROPERTY LENDING

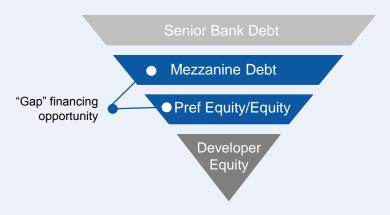


Source: Goldman Sachs Equity Research Report (2017)

SENIOR LENDING OPPORTUNITY

- Australian real estate lending market is \$200 billion
- Historically, major Australian Banks write approximately 80% of all real estate loans
- APRA guidelines and recent internal credit policy is now limiting major bank exposure. It is forecast that banks may only provide 65% of the total lending pool in the future
- This creates a debt funding gap of circa \$30 billion that would need to be filled when this pull back occurs
- This can be filled in part by CVC at attractive rates

PROPERTY DEVELOPMENT FUNDING PYRAMID



MEZZANINE LENDING/EQUITY OPPORTUNITY

- In the last 18 months, senior debt LVRs on development facilities have experienced a downward shift, moving from the traditional 75% to c.50% and mezzanine debt LVRs are down to c.70%, from 80%, highlighting the difficulty developers are facing
- Reduction in bank funding poses an opportunity for CVC as a alternative financiers to participate in the market gap by way of mezzanine lending or equity investment

About CVC – Property Backed Lending

1 JULY 2018 - 31 DECEMBER 2018

EXAMPLE KEY INVESTMENTS



Palm Beach, QLD

- Stretch Senior Finance Facility
- Peak Forecast LVR: 70%
- Forecast Investment IRR: 15%
- Loan Term: 12 Months



East Bentleigh, VIC

- Mezzanine Finance Facility
- Peak Forecast LVR: 70%
- Forecast Investment IRR: 15%
- Loan Term: 12 Months



Carrara, QLD

- Stretch Senior Finance Facility
- Peak Forecast LVR: 75%
- Forecast Investment IRR: 18%
- Loan Term: 12 Months



Coburg, VIC

- Senior Finance Facility
- Peak Forecast LVR: 50%
- Forecast Investment IRR: 15%
- Loan Term: 12 Months

About CVC – Private Equity Investments

1 JULY 2018 - 31 DECEMBER 2018



- 2019 Objectives
- Identify, assess and invest in new transactions with one meaningful position requiring approximately \$15m investment for a significant ownership interest
- Continue to develop networks to deliver more investment opportunities
- Consolidate investments look to make larger quantum investments in companies that are well understood and have exceptional management

2019 Objectives (Cont.)

- Divest from under performing / stagnant investments
- Execute synergistic acquisition of a portfolio of investments
- Undertake IPO's of a number of portfolio companies

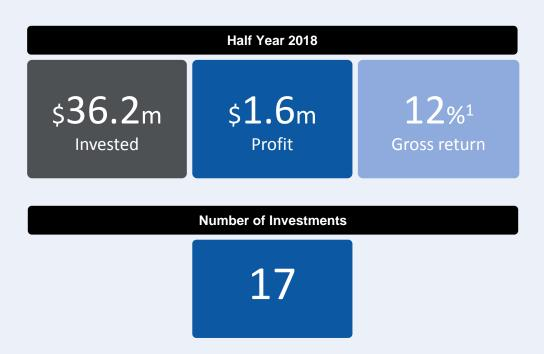
Investment Summary

- Cleanspace safety product manufacturer continues to execute on its growth strategy, with growing global presence in Europe and USA with revenues growing at 50% per annum
- Sale of PrimeQ generating a 103% uplift on the original investment
- A number of acquisition and sale transactions of smaller earlier-stage companies
- Continuing to review investment opportunities with the objective of rebalancing the portfolio to more concentrated holdings with increasing investment size on high conviction positions.

1. Gross return is calculated as 1H 2019 annualised earnings divided by the average of total opening and closing loan during the financial year.

About CVC – Alternative Assets/Debt

1 JULY 2018 - 31 DECEMBER 2018

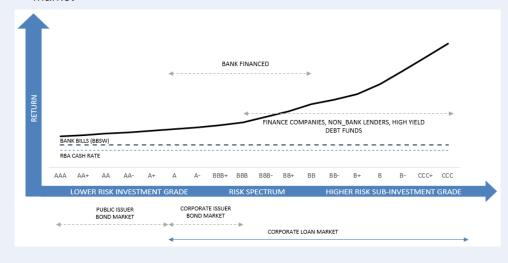


2019 Objectives

- Increase allocation by \$10 \$20 million
- Maintain Diversification across industries and borrowers
- Look to provide a warehouse solution which could deliver equity opportunities at later stage for other investment strategies

Investment Summary

- Transaction flow in this segment has been strong as major banks reduce their risk and tightening available credit as a result of the Hayne royal commission, especially to the Small to Medium and middle market borrowers
- CVC provides funding to supplement and/or replace bank funding, whilst providing flexible funding solutions for private equity investments which include ordinary debt and convertible notes
- CVC provides loan funding across the broad spectrum of the corporate loan market



1. Gross return is calculated as 1H 2019 annualised earnings divided by the average of total opening and closing loan during the financial year.

About CVC – Funds Management

1 JULY 2018 - 31 DECEMBER 2018



- Launch of 2-3 new investment products (likely to centre around property, private debt and listed equities)
- Increase contribution to group revenue from management fees/performance fees
- Explore partnership opportunities with existing fund managers where investment/balance sheet support can deliver growth outcomes for manager

Investment Summary

- Growth of funds management businesses, including provision of growth capital books for Bigstone Finance
- Support by CVC of investment vehicles, including:
 - Additional finance provided to fund the loan portfolio of Australian Invoice Finance Limited's debt factoring portfolio
 - Increase in the underwrite facility of Bigstone Finance's commercial loan portfolio, with total loans written since inception of \$27 million
 - Establishment and launch of the unlisted CVC Emerging Companies Fund, in partnership with Evans and Partners, which is focused on investing in growth and expansion stage companies, targeting a \$50 - \$100 million capital raising during 2H FY 2019
 - The establishment, funding and underwrite of the Eildon Debt Fund contributory mortgage fund, targeting lower risk senior property loans, with \$25.5 million in loans funded since inception in November 2018









1. Gross return is calculated as 1H 2019 annualised earnings divided by the average of total opening and closing loan during the financial year.

CVC Outlook – Full Year

1 July 2018 – 30 June 2019

- Total dividends for FY 2019 expected to be 15 cents per share
- NPAT for FY 2019 will be dependent on the performance of the ASX listed segment in the second half
- Targeting to increase funds under management by a further \$100 million, including launch of a minimum of two new products
- Expectation of at least one substantial new listed or unlisted investment with an investment amount exceeding \$10 million
- Deploy a further \$50 million of new investment in asset backed / property backed loans at returns generating a minimum > 5% margin on cost of capital
- Seed funding of a further 2 investment managers, targeting external raising of \$50 million in FUM
- Expecting planning outcomes and progression of developments to meaningfully increase underlying net asset value