



Disclaimer

The information contained in this document is published by Clime Investment Management Limited (Clime or the Clime Group). The information contained herein is not intended to be advice and does not take into account your personal circumstances, financial situation and objectives. The information provided herein may not be appropriate to your particular financial circumstances and we encourage you to obtain your own independent advice from your financial advisor before making any investment decision. Please be aware that investing involves the risk of capital loss and past results are not a reliable indicator of future performance and returns.

Clime, its group companies, employees and agents make no representation and give no accuracy, reliability, completeness or suitability of the information contained in this document and do not accept responsibility for any errors, or inaccuracies in, or omissions from this document; and shall not be liable for any loss or damage howsoever arising (including by reason of negligence or otherwise) as a result of any person acting or refraining from acting in reliance on any information contained herein. No reader should rely on this document, as it does not purport to be comprehensive or to render personal advice.

Please consider our Product Brochures, Guides, Information Memorandum, Product Disclosure Statement and Financial Services Guide before investing in one of our products. Past performance is not a guarantee of future returns.



Clime Investment Management Limited

Traditional business

Diversify and grow

Trusted adviser

Investment Management	New Initiatives	Client Focus
Individually Managed Accounts (Wholesale clients only)	Private Wealth Advice	CRM and client engagement
Separately Managed Accounts (Wholesale and retail clients)	Third Party Distribution	Culture, compliance and client feedback (Net Promoter Score) part of reward and recognition
Managed Funds (Wholesale and retail clients)		Integrated education, advice, investment management and reporting
Listed Investment Company (ASX: CAM) (Wholesale and retail clients)		



The Clime Group

Clime Investment Management

(ASX: CIW)

Clime Asset Management

Investment Management

Clime Private Wealth

Wealth Advisory

Clime Direct

Direct to Consumer Investment Platform

Clime Super

SMSF Administration Service



Clime – Positioning

Operating Segment	Market Position	Clime Positioning
Investment Management	 Crowded market Passive investments gaining market share Insourcing of investment management by large super funds 	 Robust investment process delivering positive returns that demonstrates the benefits of active management Niche strategies to differentiate (All Cap, Smaller Companies, Fixed Income)
Private Wealth Advice	Lack of trust in retail financial adviceValue exchange for clients unclear	 Tailored wholesale financial advice Multi-asset class investment solutions to deliver target returns at a defined level of risk
Third party distribution	 Financial advice adjusting to post-Royal Commission operating model Institutions exiting and non-aligned financial adviser segment growing 	 Supporting financial advisers with sound investment performance, information and knowledge to empower their clients
DIY Investor Platform	 Structural change as competitive pressure on advice margins post Royal Commission 	 Making finance simple with integrated information, investment execution and reporting for DIY Investors
SMSF Administration	Fragmented marketSMSF audits moving from annually to 3-yearly	 Ease and convenience for Private Wealth clients to have assets managed and reported within the one group Opportunities from SMSF audit changes
clime		

FY19 Operational Summary

- Disciplined FY19 strategy execution
 - Group
 - Investment Management
 - Future growth



Leadership Team

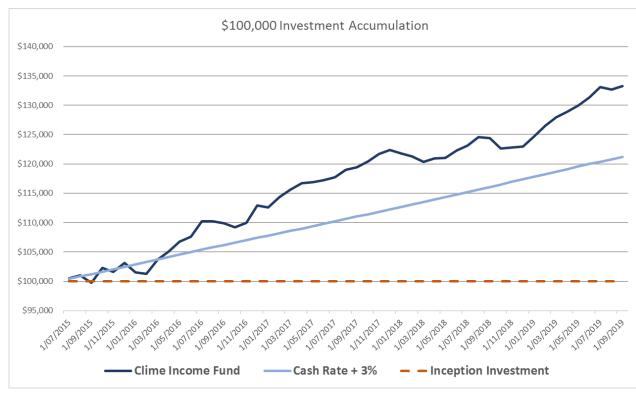




Investment Products

Investment type	Clime Group Product	Suitable for	AUM (\$M) 30/9/19
Individually Managed Accounts (IMAs)	 All Cap Australian Equity IMA High Conviction Australian Equity IMA Income IMA Balanced Ethical Income IMA 	Wholesale investors only	\$462
Separately Managed Accounts (SMAs)	 Clime Conservative Portfolio Clime Balanced Portfolio Clime Growth Portfolio Clime High Growth Portfolio 	Wholesale and Retail investors	\$80
Managed Funds	 Clime CBG Australian Equities Fund Clime Smaller Companies Fund Clime International Fund Clime Australian Income Fund Clime Fixed Interest Fund 	Wholesale and Retail investors (Clime Fixed Interest Fund wholesale only)	\$277
Listed Investment Company	Clime Capital Limited (ASX: CAM)	Wholesale and Retail investors	\$142

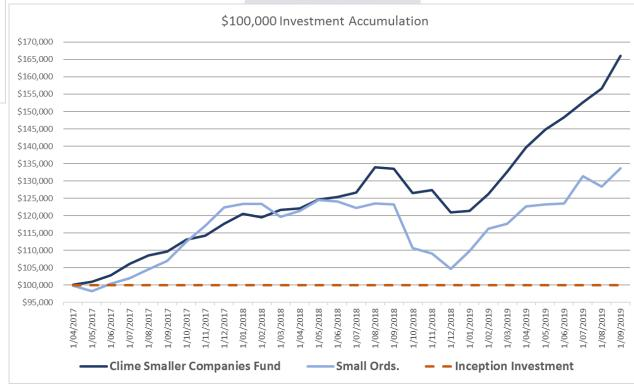




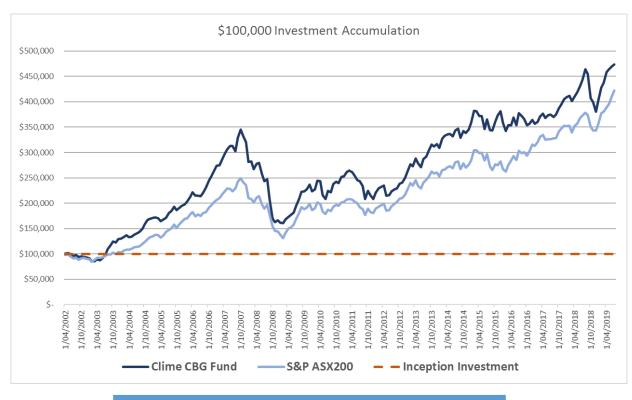
Clime Australian Income Fund
7.00% annualised net return (after fees)



Clime Smaller Companies Fund
23.23% annualised net return (after fees)



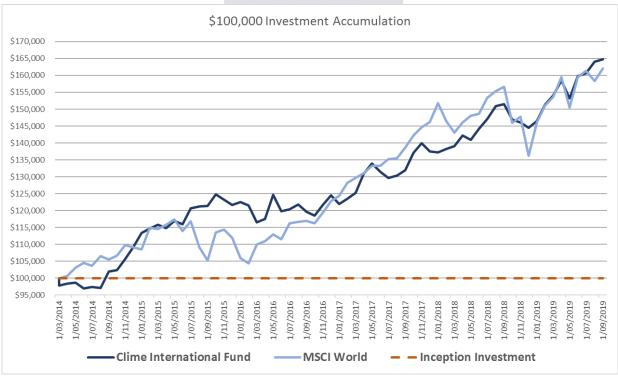




Clime CBG Australian Equities Fund 9.52% annualised net return (after fees)

Investment Performance to 30/9/19

Clime International Fund 9.36% annualised net return (after fees)



FY19 Summary Financial results

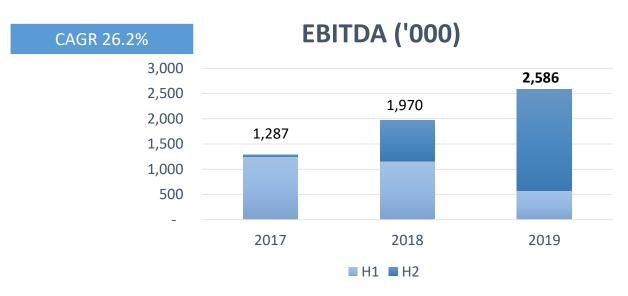
Assets Under Management (AUM) \$961M at 30/9/19

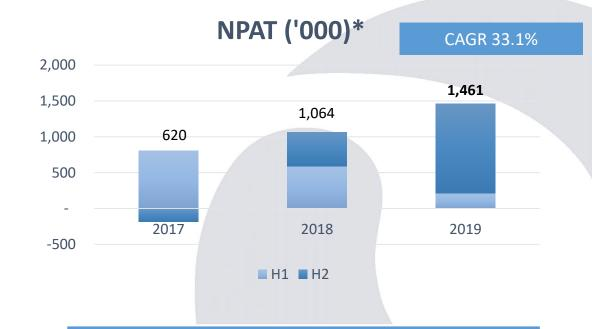
Up 4.1% from \$924M at 30/6/19

	2019 (\$)	2018 (\$)
Funds management and related activities revenue	8,900,938	8,865,132
Investment software revenue	448,269	546,830
Administrative and occupancy expenses	(7,208,067)	(5,701,648)
Third party custody, management & funds administration services	(1,154,474)	(1,095,640)
Operating business activities revenue less administrative costs	986,666	2,614,674
FUM growth incentives and marketing	(418,707)	(1,334,682)
Operating business margin	567,959	1,279,992
Performance fees	2,727,511	1,081,205
Short-term incentives	(1,220,643)	(615,653)
Direct investment income	1,130,193	460,308
Income from joint venture	13,130	2,808
Underlying cash profit	3,218,150	2,208,660
Redundancy costs	(283,537)	(237,946)
Other non-recurring expenses	(348,880)	
Depreciation of property, plant and equipment	(42,826)	(33,636)
Amortisation of intangibles	(446.760)	(569,782)
Statutory profit before income tax	2,096,147	1,367,296
Income tax expense attributable to operating profit	(634,703)	(303,037)
Statutory profit after income tax	1,461,444	1,064,259



Focus on growth

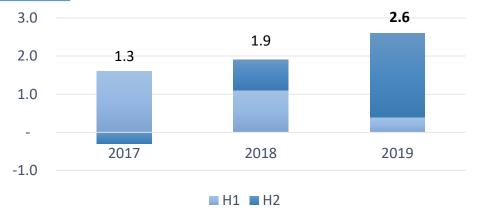




Fully franked grossed up dividend yield of **6.3% p.a** based on 30 June 2019 closing price

Half yearly volatility will decrease over time as capital is redeployed to fund growth; and performance fees assessed biannually

CAGR 26.0% Earnings Per Share (cps)*





Outlook

Clime is at a key scale point

- Continued focus on enhancing return on equity through
 - Organic growth
 - Assets under management
 - Private Wealth Advice clients
 - Business simplification and technology efficiency
 - Mergers and acquisitions that deliver scale and optimize operational leverage



