

nib holdings limited Head Office 22 Honeysuckle Drive Newcastle NSW 2300 abn 51 125 633 856 t 13 14 63 f 02 4925 1999

e nib@nib.com.au w nib.com.au

4 May 2021

Company Announcements Australia Securities Exchange Limited Level 4, Bridge Street SYDNEY NSW 2000

#### Presentation to the Macquarie Australia Conference

Attached presentation will be delivered by nib at the Macquarie Australia Conference today.

The presentation provides a business update for the nine months to 31 March 2021, including information on sales, expenses and investment returns, as well as the outlook for FY21 Group Underlying Operating Profit, which is expected to be within the range of \$200 million to \$225 million, subject to further claims experience.

Yours sincerely,

Roslyn Toms Company Secretary

#### For further information please contact:

Chris Kotsaris Head of Investor Relations M: +61 402 060 508 E: <u>c.kotsaris@nib.com.au</u>

This announcement has been authorised for release by Roslyn Toms, Company Secretary.



# 

## Macquarie Australia Equities Conference

Mark Fitzgibbon Chief Executive Officer & Managing Director

4 May 2021

## Our purpose: your better health

We are a trusted partner in helping our members and travellers make more informed healthcare decisions, transact with healthcare systems and generally live healthier lives.



## Q3 business update (9 months to 31 March 2021): Group



Australian residents health insurance (arhi) performing strongly with net growth in policyholders of 3.7% and strong underwriting margins. Performance is more than off setting COVID-19 caused weakness in other Group businesses.

New Zealand residents health insurance is also performing well and in line with expectations and FY20.

International inbound health insurance (iihi) is profitable notwithstanding impact of COVID-19 and consequences for sales and claims experience. Travel insurance loss making but off lower cost base.

Group total expenses of \$272.9 million vs. \$315.2 million pcp.

Honeysuckle Health making good progress with emerging data science capability, four health management programs in place.

License to sell health insurance in China acquired.

Net investment return of +3.0% vs. -0.2% pcp.

Significant support for members, travellers and community throughout COVID-19:

- premium increase deferral and membership suspension
- expanded cover for COVID-19 treatment at no additional cost
- COVID-19 cover for travel
- funding of numerous community initiatives

#### COVID-19 provision



arhi provision balance NZ provision balance Provision released

## Q3 business update: arhi



Strong growth in arhi policyholders – net increase of 22,725 (+3.7%) to 641,804.

Industry growth reflects sharpened consumer focus on disease and health risk.

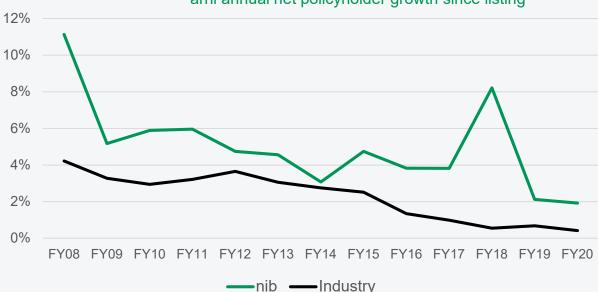
Net margin ahead of 6% target.

Sales mix: 37% direct to consumer (of which 41% are online), 38% aggregators, 17% partnerships and 9% corporate.

Approximately 43% of sales<sup>1</sup> to 'first time' health insurance policyholders - 50% under age of 40.

Catch-up in healthcare treatment deferred during FY20 and COVID-19 lockdowns is slower than originally forecast. Material reduction in nib's risk equalisation liability.

Premium price increase of 4.36% from 1 April 2021 approved and applied.



#### arhi annual net policyholder growth since listing



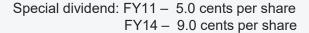
1. Excludes sales to GU Health.

## Increasing shareholder value



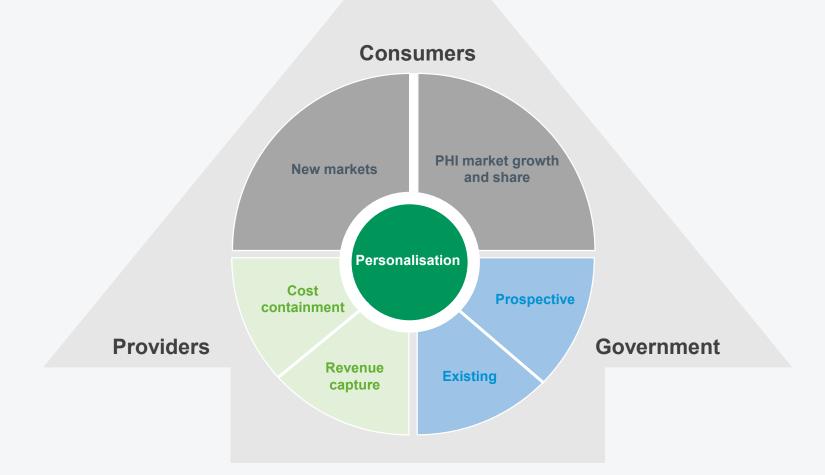


#### nib dividends since listing (cents per share)



## Our business strategy: focus on value pools





Not to scale

## Outlook and FY21 guidance

Ongoing PHI market growth in Australia and New Zealand due to heightened awareness of disease risk.

Although expected to be profitable for FY21 iihi will only fully recover with easing of pandemic and relaxation of international travel restrictions.

Travel losses expected to be lower vs. pcp and face the same predicament as iihi.

Client expansion by Honeysuckle Health. First health insurance sales in China before end of 2021.

Personalisation (P2P) evolves as a fundamental driver of Group mission, strategy, and value creation.

FY21 Group Underlying Operating Profit expected to be within the range of \$200 million to \$225 million subject to further claims experience. Likely there will remain some deferred claims provision at 30 June 2021.

Investment returns in line with internal benchmarks.







# 

## Questions and answers

## Disclaimer



The material in this presentation is a business update of nib holdings limited (nib) for the nine months ended 31 March 2021 and is current at the date of preparation, being 3 May 2021.

This presentation is not financial product or investment advice or a recommendation, offer or invitation by any person or to any person to sell or purchase securities in nib in any jurisdiction. This presentation contains general information only and does not take into account the investment objectives, financial situation and particular needs of individual investors. Investors should make their own independent assessment of the information in this presentation and obtain their own independent advice from a qualified financial adviser having regard to their objectives, financial situation and needs before taking any action.

The distribution of this presentation including in jurisdictions outside Australia, may be restricted by law. Any person who receives this presentation must seek advice on and observe any such restrictions. Nothing in this presentation constitutes an offer or invitation to issue or sell, or a recommendation to subscribe for or acquire securities in any jurisdiction where it is unlawful to do so.

An investment in nib securities is subject to investment and other known and unknown risks, some of which are beyond the control of nib. nib does not guarantee any particular rate of return or the performance of nib securities.

No representation or warranty, express or implied, is made as to the fairness, accuracy, reliability, completeness or correctness of information contained in this presentation, including the accuracy, likelihood of achievement or reasonableness, fairness, accuracy, reliability, completeness or correctness of any forecasts, prospects, returns or statements in relation to future matters contained in the presentation ("forward-looking statements"). Whilst the forward-looking statements are based on current views, expectations and beliefs as at the date they are expressed, such forward-looking statements are by their nature subject to significant uncertainties and contingencies and are based on a number of estimates and assumptions that are subject to change (and in many cases are outside the control of nib and its Directors) which may cause the actual results or performance of nib to be materially different from any future results or performance expressed or implied by such forward-looking statements. Accordingly, there can be no assurance or guarantee that these forward-looking statements will be realised.

This presentation provides information in summary form only and is not intended to be complete. It is not intended to be relied upon as advice to investors or potential investors and does not take into account the investment objectives, financial situation or needs of any particular investor.

The financial information disclosed has been prepared on a statutory basis. Due care and consideration should be undertaken when considering and analysing nib's financial performance. All references to dollars are to Australian Dollars unless otherwise stated.

To the maximum extent permitted by law, neither nib nor its related corporations, Directors, officers employees or agents, nor any other person, accepts any liability (direct, indirect or consequential) including, without limitation, any liability arising from fault or negligence, for any loss whatsoever arising from the use of this presentation or its contents or otherwise arising in connection with it (whether foreseeable or not).

This presentation should be read in conjunction with other publicly available material. Further information including historical results and a description of the activities of nib is available on our website: <u>nib.com.au/shareholders</u>.

Group, arhi and iihi figures are inclusive of GU Health unless otherwise stated. The GU Health business was acquired on 31 October 2017.

Any discrepancies between totals and sums of components in this publication are due to rounding.