

## Disclaimer

This presentation is for general information purposes only and should be read in conjunction with the Half Year Financial Report for the six months ended 31 December 2021 and the Appendix 4D lodged with the Australian Securities Exchange by Sequoia Financial Group Limited (ASX:SEQ) on 17 February 2022. The information is provided in summary form only and does not purport to be complete or comprehensive. This presentation does not provide recommendations or opinions in relation to specific investments or securities.

Good faith and reasonable care were undertaken in preparing this presentation. Neither SEQ nor any other person makes any representation. or warranty, express or implied, as to the accuracy, reliability, reasonableness or completeness of the contents of this presentation (including any projections, forecasts, estimates, prospects and returns), and any omissions from this presentation. To the extent permitted by law, SEQ and its respective officers, employees and advisers disclaim and exclude all liability for any loss or damage (whether or not foreseeable) suffered or incurred by any person acting on any information (including any projections, forecasts, estimates, prospects and returns) provided in, or omitted from, this presentation or any other written or oral information provided by or on behalf of SEQ.

It is not intended that this presentation be relied upon and the information in this presentation does not take into account your financial objectives, situations or needs. Investors should consult with their own legal, tax, business and/or financial advisers in connection with any investment decision.

All numbers are as at 31 December 2021 in Australian Dollars (A\$) unless otherwise stated. Financial data may be subject to rounding.

# Agenda

1. 1H22 Financial highlights

2. 1H22 Divisional Breakdown

3. The Sequoia Opportunity

4. Questions



# 1H22 Financial Highlights

1. Revenue	2. EBITDA (Operating Profit)	3. EBITDA Margin	4. NPAT	
\$79.1m	\$5.5m	7%	\$2.6m	
from 1H21 51%	1H21 38%	from 1H21 1%	from 1H21 57%	
5. NPATA *	6. Operating net cash flow pre tax (exclude client moneys)	7. Operating cash flow per share **	8. Interim Dividend per share	
\$3.3m	\$5.9m	3.4 cents	0.5 cents	
from 1H21 50%	from 1H21 30%	from 1H21 26%	1 from 1H21 25%	

<sup>\*</sup> NPATA is calculated by adding back amortisation (net of tax) to NPAT

<sup>\*\*</sup> Operating cash flow excludes effect of investment activities but it does include payments for taxes or interest

# 1H22 Financial Results - commentary

Financials (in \$m unless otherwise stated)	1H21	1H22	Changes	Changes (%)
Total Revenues	52.4	79.1	26.7	50.9%
Total Operating Expenses	(48.4)	(73.6)	(25.1)	51.9%
EBITDA	4.0	5.5	1.5	38.5%
EBITDA Margin %	7.60%	6.98%	(0.62%)	
NPAT NPAT Margin %	<b>1.7</b> 3.17%	<b>2.6</b> 3.31%	<b>1.0</b> 0.14%	57.4%
Operating net cash flow pre tax (exclude client moneys)	4.6	5.9	1.4	29.6%
Cash conversion ratio to EBITDA	1.14	1.07	(0.07)	
Operating net cash flow per share (cents) <sup>1</sup>	2.7	3.4	0.7	26.4%
Interim dividend per share (cents)	0.4	0.5	0.1	25.0%

<sup>&</sup>lt;sup>1</sup> Operating net cash flow excludes effect of investment activities but it does include payments for taxes or interest

#### **Increasing profit:**

- EBITDA of \$5.5m, up 38%
- EBITDA margin of 7%, down 1% (historically lower in first half, expect to improve in 2H22). Integration Costs, Abnormal Provisions, and lack of Job Keeper in 1H22 impacted short term margin variance

#### **Growing revenue:**

- Recent acquisitions of Panthercorp and Customer books acquired
- Increased capital raising and corporate finance capability
- Elected to unwind a number of structured products before expiry allowing end clients to lock in profits to avoid any potential market correction
- Experienced continued increase in wholesale clearing and execution transaction services

#### **Strong balance sheet:**

No debt and cash balance (exclude client moneys) improved to \$17.4m

#### **Generating shareholder value:**

- Operating net cash flow per share up 26.4% to 3.4 cents per share
- Fully franked interim dividend of 0.5 cents per share

## **ONE MISSION**

### 4 Divisions

20+ Businesses

Wealth

**Professional Services** 

**Equity Markets** 

**Direct Investment** 



































yieldreport %

## Wealth Division

### Financial performance

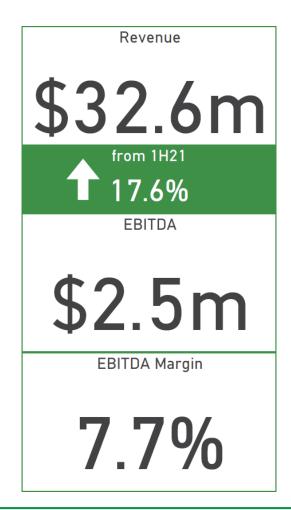












#### **Divisional Goals**

**INCREASE** number of Self Employed Financial Planners to more than 800 under the InterPrac and Libertas licences.

**INCREASE** market presence in corporate finance and wealth management business to enable 50% revenue growth by FY 2023

**CONTINUE** to acquire retiring advisers practices and recruit more salaried financial planners in to InterPrac Securities

INCREASE FUA, profitability and market share within the Family Office business

**2025** to increase annual revenue to \$180 million representing 45% of Group consolidated revenue target by FY 2025 from the \$55m level achieved in FY 2021

## **Professional Services Division**

### Financial performance

#### **Divisional Goals**



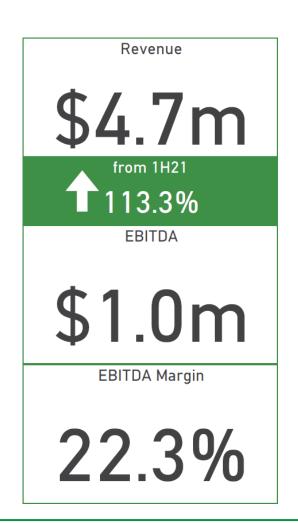












**INCREASE** the number of accountants and financial planners that use one of our Professional Services from 1,500 to 4,000 by 2025

**CAPTURE** new revenue streams by providing additional services to the end clients such as establishing payment gateways, general insurance and secretarial services as each new entity registers a company with us (currently establishing about 100 new companies per day)

**2025** increase revenue towards \$40 million or 10% of the consolidated group revenue target from the \$7m level achieved in FY 2021

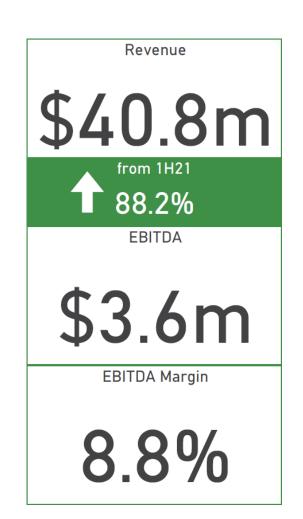
# **Equity Market Division**

### Financial performance









#### **Divisional Goals**

**INCREASE** the number of third party AFSL holders selecting Morrison Securities by a further 100% by 2025

**PROVIDE** wholesale investors and third party AFSL access to investment ideas via the specialist investments business

FURTHER invest in technology and seek partners to further expand service offerings of the clearing business

**2025** increase revenue towards \$160m or 40% of Group consolidated revenue by 2025 from the \$52m level achieved in FY 2021

## Direct Investment Division

### Financial performance

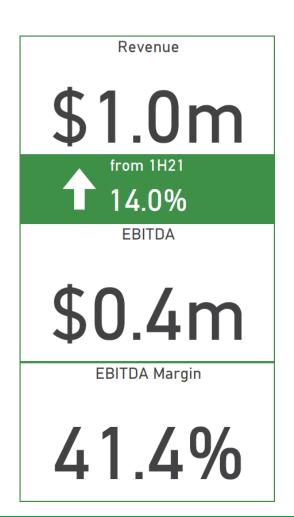
#### **Divisional Goals**







yieldreport %



**INCREASE** the scale of group media, research, adviser technology platform to deliver premium investor content organically and via acquisition within next 12 months


**INVEST** or partner with technology platform to increase market share of direct share trading business (Ownership of Morrison Securities provides us clearing market advantage)

**DEVELOP** lower cost general advice and robo-solutions for the market place that cannot afford to engage a full time personal advice professional

**2025** increase divisional revenue towards \$20 million from the \$1.9m level achieved in FY 2021

# The Sequoia opportunity

- There are approximately 16,000 authorised representatives providing advice under approximately 2,000 AFS licensees in Australia. There is no reason why every one of these cannot access a service from one of the SEQ entities
- There are approximately **10,000** individual accounting practices in Australia. There is no reason why we cannot provide a service to every accountancy practice in some kind
- Sequoia believe these 2 groups of end client gatekeepers need a business like Sequoia that is separated from product and uses scale to provide a service or multiple services to drive down the end cost of receiving advice to their customers
- Australians have approximately \$14 trillion of private wealth, of which approx. \$6.6 trillion is invested in a "managed investment" of some kind
- Australians need more encouragement to be able to access the services of a qualified professional as intergenerational wealth passes through families, and retirees capitalise when downsizing the wealth created from the SG system and rising home prices
- The emergence of discount brokers, cryptocurrencies, and range of direct to consumer investments is creating excessive risk to those attempting to manage their own affairs without the expertise and knowledge of financial markets, products, and strategies





Questions?



#### **CONTACTS**

Garry Crole | Managing Director and CEO garrycrole@sequoia.com.au

Lizzie Tan | CFO | lizzietan@sequoia.com.au

Web: www.sequoia.com.au

Phone: +61 (0)3 8548 3333