

GOLDEN CROSS RESOURCES LTD

ABN 65 063 075 178

301 / 66 Berry Street NORTH SYDNEY NSW 2060 Phone (02) 9922 1266

29 July 2022

QUARTERLY ACTIVITIES REPORT FOR THE PERIOD ENDED 30 JUNE 2022

On 29 June 2022, the Company completed the split of its issued securities on the basis of 10 for 1 conducted after approval was received from shareholders at a general meeting held on 21 June 2022 and convened at the request of its controlling shareholder HQ Mining Resources Holding Pty Ltd.

During the quarter, the Company commenced discussions with brokers and potential investors to raise additional capital for the purpose of funding the exploration program, loan repayments and working capital in the financial year ending June 2023.

The Company also reviewed its use and availability of funds and assessed that funds raised in the last quarter and earmarked for exploration work will likely be underspent at the end of the 2022 financial year. The underutilisation is mostly represented by feasibility components at Copper Hill, including drilling contingent on the outcome of the updated mineral resource estimate underway, and detailed input by specialists on the requirements for other feasibility components that are historically incomplete or need updating to support development approvals. This was also related to the period since January 2022 that has been marked by industry wide personnel and contractor shortages, and by adverse weather conditions. Such factors presented an element of uncertainty to the timing of implementation of work programs and incurring of the proposed expenditures. The Company therefore has actively sought to better deploy its fund and cut its costs, in particular, interest expenses on its loans.

The Company has made the following debt and interest repayments from working capital to reduce future interest costs to operations:

- \$150,000 plus accrued interest of \$9,836 on the outstanding loan of \$1.8 million from Astute Dragon Commercial Limited ("ADC") bearing interest at 9.5% per annum and due for full payment on 26 April 2023. ADC has been very supportive of the Company by providing the loan when funds were needed in July 2021 for working capital and assisting in the reinstatement of quotation of the Company's securities;
- \$100,000 plus accrued interest of \$887.06 for the 10 Unsecured Notes bearing interest at 12% per annum, overdue for repayment, issued to Director Mr Yuanheng Wang in January 2020 to supplement the Company's then working capital; and
- \$10,000 plus accrued interest of \$187.27 for the 1 Unsecured Note bearing interest at 12% per annum, overdue for repayment, issued to Acting CEO Mr Bret Ferris in June 2020 to supplement the Company's then working capital.

In July 2022, the Company paid \$10,000 plus accrued interest of \$298.97 for the 1 Unsecured Note bearing interest at 12% per annum, overdue for repayment, issued to Executive Chairman Mr Jordan Li in June 2020 to supplement the Company's then working capital.

REVIEW OF PROJECTS

The Golden Cross Resources Limited (GCR) portfolio of projects is diversified both by commodity and by geological province (**Figure 1**). It includes projects located in well-established mineral provinces where prospectivity is underlined by significant operating mines, known mineral deposits and high levels of current exploration activity:

- ❖ Palaeozoic Lachlan Fold Belt in New South Wales (NSW)
 - Macquarie Arc Ordovician Porphyry Province Copper/Gold
 - Silurian VMS Province Zinc/Copper/Gold
 - Cobar Region Base Metals/Gold
- South Australian Gawler Craton Iron Oxide/Copper/Gold/Rare Earths (IOCG)
- Northwest Queensland Phosphate/Uranium/Rare Earths

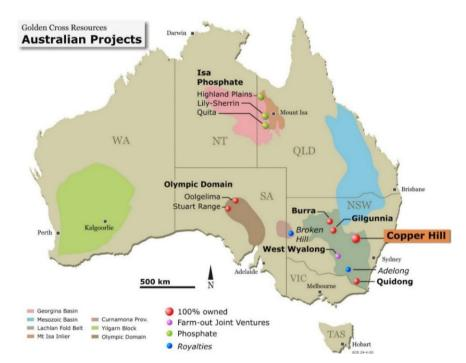


Figure 1: GCR Projects Status Map [details of current projects are included in the Mineral Tenements Table at end of this report]

During the June 2022 Quarter the Company's main field activity was the continuation and implementation of the Future Work Program described in the ASX announcement dated 17 February 2022. Adverse weather events and Covid related restrictions in travel and personnel availability continued to impact on implementation of field programs during the Quarter.

COPPER HILL – NEW SOUTH WALES (NSW) GCR 100% interest

Copper Hill is within the same Ordovician-age Macquarie Arc volcanic belt (the Molong Volcanic Belt – "MVB") that hosts Cadia-Ridgeway and other significant gold-copper deposits in the Orange region of central NSW.

Copper Hill is approximately 50 kilometres north of Cadia on the northern edge of a structural corridor formed by the interpreted west-northwest (WNW) trending Lachlan Transverse Zone (**Figure 2**). Cadia is one of Australia's larger producing gold mines with annual production of 764,895 ounces gold and 106,402 tonnes copper in FY 2021 from ore grading 0.87 g/t gold and 0.39% copper [ASX announcement of Newcrest Mining Limited (ASX:NCM) Quarterly Report June 2022]. In the March 2022 Quarter, treated ore grades were 0.86 g/t gold and 0.40% copper. [ASX announcement of Newcrest Mining Limited (ASX:NCM) Quarterly Report March 2022].

A resource estimate for the Boda Prospect, also in the Molong Volcanic Belt, 60 kilometres north of Copper Hill was released on 30 May 2022 [ASX announcement of Alkane Exploration Limited (ASX: ALK) "Boda Resource Estimate of ~10.1M Gold Equivalent Ounces"]. The reported resource was 624 million tonnes grading 0.26 g/t gold, 0.14% copper and 0.47 g/t silver, at a 0.3 g/t gold equivalent cutoff.

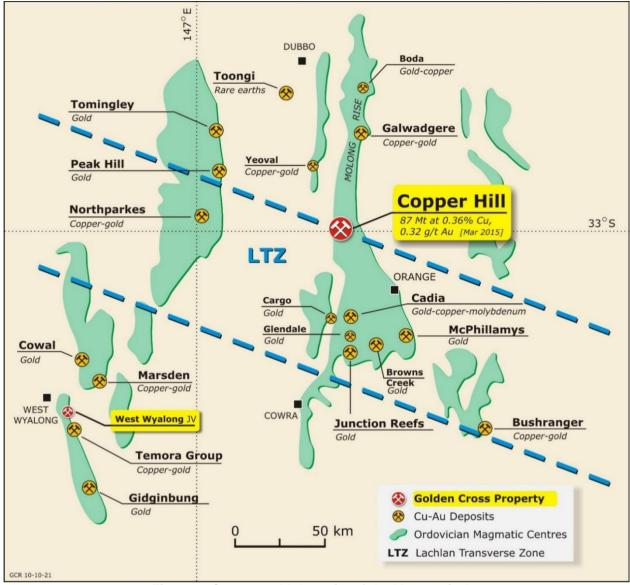


Figure 2: Copper-gold deposits of the Macquarie Arc

During the June 2022 Quarter, the Company progressed the following work programs at Copper Hill:-

- Land Access
- Tenement geophysics
- Tenement geochemistry
- Resource Review

Land Access

Copper Hill is located 5 kilometres north of Molong NSW and exploration is undertaken in co-ordination with agricultural activity under short term and long term access arrangements tailored to the requirements of stakeholders. Field activity continued to be disrupted by rain events that restricted access to sites, and impacted on sample quality for geochemistry.

Tenement Geophysics and Geochemistry

Additional sampling has been completed over parts of EL6391 where there were gaps in the data or areas required new or further sampling to clarify targets. Integration of the new gravity data acquired in December 2021 Quarter [ASX announcement: 5 January 2022 – Copper Hill Tenement Geophysics], with historical data sets remains subject to further readings of control sites before evaluation can be completed. Additional station readings collected during the Quarter are expected to link the surveys and facilitate a combined image for evaluation by a geophysicist.

Further stages of soil geochemical sampling have been completed to extend the previous sampling. Additional sampling over 43 sites (**Figure 3**) was completed and announced after the end of the Quarter [ASX announcement: 13 *July 2022 – "Copper Hill Tenement Geochemistry Update"*]. (**Figures 4 and 5**).

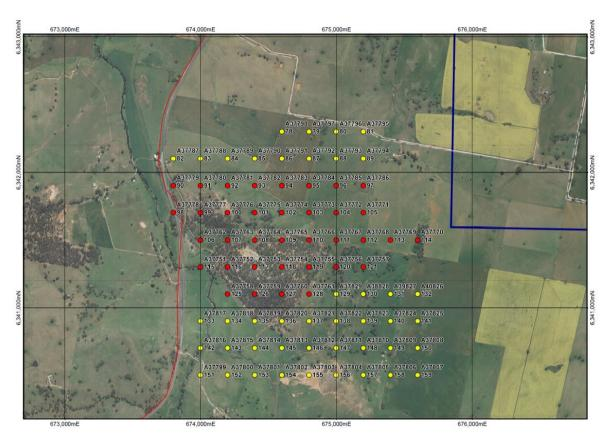


Figure 3: Copper Hill Geochemistry: Sample Sites – Extensions [Stage 1: red; Stage 2 yellow

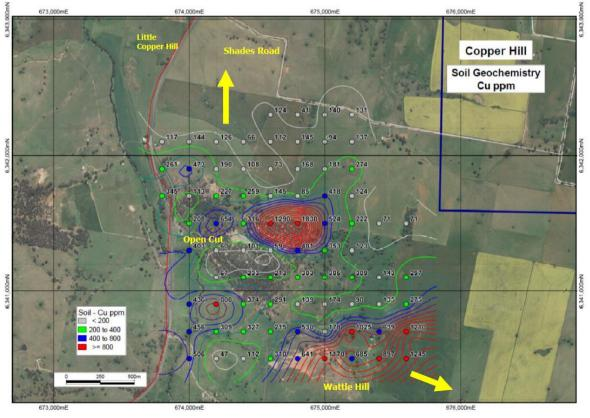


Figure 4: Copper Hill Geochemistry: Soil Copper

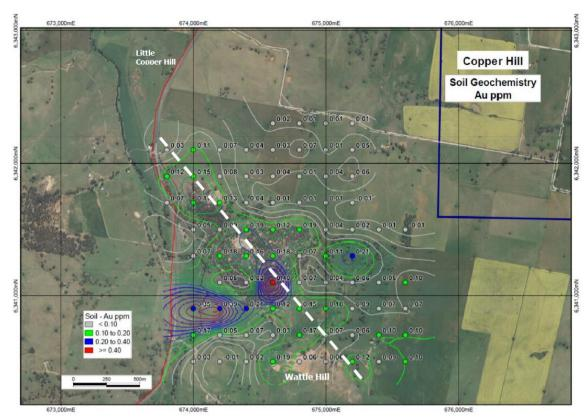


Figure 5: Copper Hill Geochemistry: Soil Gold

Resource Review

Following a review by H&S Consultants of the resource estimates history at Copper Hill during the March Quarter, a proposal for an updated Mineral Resource Estimate (MRE) was considered and work commenced in June 2022. Preliminary work referenced the pit optimisation used in 2015 [refer GCR: ASX announcement on 24 March 2015: Copper Hill Resource Estimate], however many of the parameters used were not the most up to date and a new pit optimisation was recommended using updated parameters, including metal prices and metal recoveries, and mining and processing costs, as inputs to Whittle software to create a revised pit shell for constraining the new resource estimate.

Resource evaluation that commenced in the current Quarter is expected to be completed during the September Quarter, and contribute to design of the feasibility study components for the Future Work Program. In addition, recommendations are expected for additional drilling that may be required to bring peripheral zones of mineralisation into further resource estimate updates

Other Copper Hill Work Programs:

Valuation Update, Drilling, and Feasibility Components are dependent on outcomes of the Resource Review and proposed updated MRE. Potential drilling types are oxide follow-up; resource infill and extensions along strike and down dip; metallurgical sampling; geotechnical sampling; hydrology targets, and satellite deposit targets in the licence areas adjacent to Copper Hill itself. The Feasibility components are anticipated to provide the supporting information for a Mining Lease Application at Copper Hill.

Feasibility component activities include:- metallurgical testwork and evaluation of processing technologies; mining and engineering studies and costing updates; environmental studies and baseline data; water supply sources and usage; land tenure and ownership; and development permit procedures at state and local government levels.

COBAR REGION – NSW GCR 100% interest

The Cobar region is well endowed with high grade polymetallic deposits supporting long life mining operations. After divestments, GCR has a residual holding of strategically located tenements (**Figure 6**) in two areas.

Canbelego – along strike from Mt Boppy Goldmine. Further geochemical research consisting of innovative biogeochemical sampling has been completed and results are being evaluated for extension over a wider tenement area.

Gilgunnia – the Kilparney Extended tenement is well located relative to recent exploration and discovery activity in the region. Results of the December 2021 gravity survey were reviewed by geophysicist S. Colllins [ASX announcement: 1 February 2022: Kilparney Extended Geophysics Review] with infill stations recommended as an early step.

GCR is well placed to seek new opportunities based on its long term operating experience in the region.

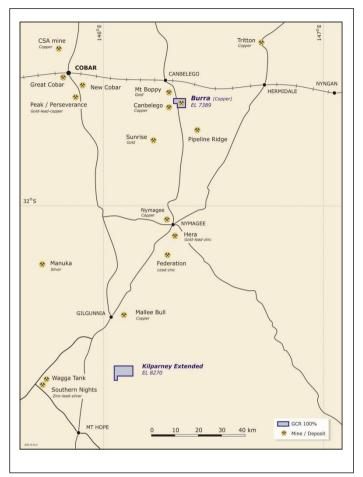


Figure 6: Cobar Region Projects

LACHLAN VMS PROVINCE - NSW

Silurian formations prospective for volcanic-associated massive sulphide (VMS) deposits extend over 300 kilometres from the Orange-Bathurst region in NSW through Woodlawn and Captain's Flat and southwards into eastern Victoria.

Quidong GCR 100% interest

Quidong has extensive occurrences of carbonate-hosted zinc/lead and gold mineralisation, and potential intrusive-related gold mineralisation, which occurs elsewhere in the region. Previous data and GCR field reconnaissance have identified high grade zinc-lead-gold drill targets which remain to be tested. Electrical prospecting methods were previously trialled but the large amount of conductive sulphidic rock in the area has rendered the results inconclusive and alternative geophysical techniques for refining drill targets are being evaluated.

No activity following up previous drilling was implemented during the June 2022 Quarter, while rehabilitation requirements were assessed. The landholder has advised rehabilitation works have been delayed by rain events.

SOUTH AUSTRALIA (SA) Iron Ore Copper-Gold (IOCG) GCR 100% interest

The Exploration Program for Environment Protection and Rehabilitation ("EPEPR") lodged with the SA Department for Energy and Mining ("DEM") on 20 December 2021 covers three proposed drillholes located northeast of Coober Pedy, South Australia, to test geophysical targets. (**Figure 8**).

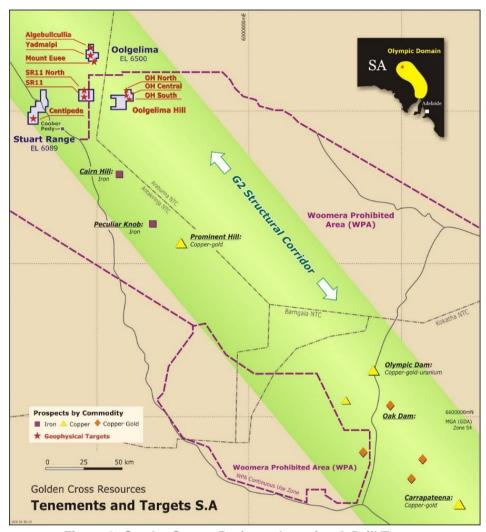


Figure 8: Gawler Craton Projects: Location & Drill Targets

During the June 22 Quarter land access requirements continued to be progressed before the proposed Financial Year 22-23 drilling can be commenced, including:-

- 1. Notice of Entry to land stakeholders 42 days prior to entry [Pastoral Leaseholders, Native Title Holders (two), overlapping Petroleum Licence Holders]
- 2. Confirmation of existing Native Title Heritage surveys over proposed drill sites
- 3. Reconnect with Native Title Groups Antakirinja Matu Yakunytjatjara ("AMY") and Arabana and their representatives
- 4. Liaison with Department of Environment & Water (DEW) re drilling near Artesian Basin aquifers; also Coober Pedy Shire Council [location of drilling near existing town water bores].
- 5. Woomera Prohibited Area ("WPA") permit re-apply for permit and if required, seek approved independent operator to implement work program.
- 6. Confirm status of work programs for EL6089 relative to CP Precious Stones Field department dialogue.

ISA PHOSPHATE - QUEENSLAND

GCR subsidiary, King Eagle Resources Pty Ltd, holds 100% of three deposits: Highland Plains, Lily & Sherrin Creek and Quita Creek, which account for a third of the historical phosphate resources of the province.

During the June 22 Quarter, compilation and review of the historical data continued to evaluate high grade phosphate zones and evaluate the potential for other metals such as uranium and rare earths.

Potential for rare earth elements (REE) was highlighted by a research paper published in 2021 that cited recently identified enrichments of rare earth elements in phosphate-rich rocks currently mined for phosphate fertilser, concluding that "phosphorites are now considered an important potential source for industrial supply of REE into the future".[Valetich, M & others, 2021. REE enrichment of phosphorite: An example of the Cambrian Georgina Basin of Australia. J. Chemical Geology #588],

Tenement renewal applications were lodged for Quita, Lily Sherrin, and Highland Plains East.

WEST WYALONG - NSW

JV with Argent Minerals Ltd (ARD or Argent). ARD 79.46%; GCR 20.54%*

The West Wyalong project is located immediately north along strike from the Temora Group of porphyry deposits.

Following a detailed gravity survey in 2019, Argent completed 1,376 metres of RC percussion drilling in 5 holes in early 2021. One hole, AWN002 was extended by coring to 503m length [refer ARD ASX announcement 29 March 2021], with three significant zones reported. A review of geophysical modelling was planned [refer ARD ASX announcement: 22 September 2021 Quarterly Report].

No further information has been received from JV partner Argent.

*GCR has elected to dilute its interest in West Wyalong JV to preserve funds for other projects. Current equity confirmation is pending receipt of updated expenditures from JV operator ARD.

INTERESTS IN MINERAL TENEMENTS

Pursuant to ASX Listing Rule 5.3.3 the Company reports as follows in relation to minerals tenements held as at 30 June 2022 and their locations. No tenements were acquired or disposed of during that guarter.

LOCATION	TENEMENT NAME	TENEMENT	km²	HOLDER	HOLDING	EXPIRY DATE	COMMENT
NEW SOUTH WALES					%		
Orange Region	Copper Hill	EL 6391	95	GCO	100	9 Mar 25	
Cobar Region	Burra	EL 7389	15	GCO	100	20 Aug 24	
	Kilparney Extended	EL 8270	66	GCO	100	05 May 23	
Southeast Lachlan	Quidong	EL 7989	46	GCO	100	23 Oct 24	
West Wyalong	West Wyalong JV (1)	EL 8430	112	GCO	20.51*	20 Apr 25	
QUEENSLAND							
Mount Isa	Quita Creek	EPM 14905	111	KER	100	11 Dec 21	Renewal App lodged 10 Sep 21
	Highland Plains	EPM 14906	132	KER	100	23 Aug 22	Renewal App lodged 23 May 2022
	Lily & Sherrin Creek	EPM 14912	108	KER	100	29 Jan 22	Renewal App lodged 28 Oct 21
SOUTH AUSTRALIA							
Coober Pedy	Oolgelima	EL 6500	237	GCR	100	26 Jan 25	
	Stuart Range	EL 6089	142	GCR	100	29 Jul 22	
PANAMA	El Cope (2)	2007-95	98	GCRP	90		Application dormant

Notes

E/EL/ELA = Exploration Permit/Licence/Application; EPM = Exploration Permit for Metals

Full names for abbreviations are as follows:

GCO Golden Cross Operations Pty Ltd, a wholly owned subsidiary of GCR KER King Eagle Resources Pty Limited, a wholly owned subsidiary of GCR

ARD Argent Minerals Limited (ASX: ARD)

GCRP GCR Panama, Inc., a wholly owned subsidiary of GCR

MTI MapIntec Technologies Inc.

- (1) ARD earned 51% in the West Wyalong Joint Venture by spending \$750,000 by 1 June 2011. On 21 April 2017 ARD advised additional expenditure totalling \$600,000 (for a total expenditure of \$1,350,000) by 30 June 2017 was achieved, increasing its JV interest to 70%. Further expenditure by ARD has increased its JV interest to *79.46% [refer ARD ASX announcement 27 January 2022: Quarterly Report December 2021] with GCR diluting to *20.51%. Royal Gold Inc holds a 2.5% net smelter return royalty.
 - *Current equities remain to be confirmed when updated expenditure figures are provided by ARD.
- (2) MapIntec Technologies Inc., a Panamanian company, has a 10% interest free-carried to a decision to mine.

EXPLORATION EXPENDITURE

During the Quarter, the Company incurred \$157,000 (paid and due to be paid for expenditure in the Quarter) in mineral exploration and evaluation expenditure.

There were no mining production and development activities during the Quarter.

PAYMENTS TO RELATED PARTIES OF THE ENTITY AND THEIR ASSOCIATES

The aggregate amount of payments to related parties and their associates for the Quarter reported in Appendix 5B Cash Flow Report Item 6.1 and 6.2 is as follows:

	\$'000
Item 6.1:	
Fees to Directors	49
Interest on Unsecured Notes	4
Item 6.2	
Rent for field base at Copper Hill	7
TOTAL	60

Technical Releases since commencement of June 2022 Quarter

This Quarterly Activities Report contains information extracted from GCR's ASX market announcements reported in accordance with the 2012 edition of the "Australasian Code for Reporting of Exploration Results, Mineral Resources and Ore Reserves" (2012 JORC Code). Further details (including 2012 JORC Code reporting tables where applicable) of exploration results can be found in the following announcements lodged on the ASX:

20 April 2022: Copper Hill Resource Review Update

13 July 2022: Copper Hill Tenement Geochemistry Update

The Company confirms that it is not aware of any new information or data that materially affects the information included in the original ASX announcements.

Competent Person Statement

The information in this report that relates to Exploration Results is based on information compiled by Mr Bret Ferris, who is a Member of the Australasian Institute of Geoscientists (AIG). Mr Ferris is an exploration consultant to, and Acting CEO of, Golden Cross Resources Limited and has sufficient experience relevant to the style of mineralisation and type of deposit under consideration and to the activity he is undertaking to qualify as a Competent Person as defined in the 2012 Edition of the "Australasian Code for Reporting of Exploration Results, Mineral Resources and Ore Reserves". Mr Ferris consents to the inclusion in this report of the matters based on that information in the form and context in which it appears.

Forward-Looking Statement

This document may include forward-looking statements. Forward-looking statements include, but are not limited to, statements concerning planned exploration program and other statements that are not historical facts. When used in this document, the words such as "could", "plan", "estimate", "expect", "intend", "may", "potential", "should" and similar expressions are forward-looking statements. Although Golden Cross Resources Ltd believes that its expectations reflected in these forward-looking statements are reasonable, such statements involve risks and uncertainties and no assurance can be given that actual results will be consistent with these forward-looking statements.

Authorised for release by Jordan Li, Executive Chairman.

Carolyn Jacobs **Joint Company Secretary**

Contact for enquiries: Jordan Li **Executive Chairman** Telephone: 61 2 9922 1266

Email: jordan.li@goldencross.com.au

Corporate Directory

Board of Directors as at 30 June 2022

Jordan Li Executive Chairman
Yuanheng Wang Non-Executive Director
Mark Moddejongen Non-Executive Director
Yan Li Non-Executive Director

Company Secretary

Patrick Sam Yue – Joint Company Secretary Carolyn Jacobs – Joint Company Secretary

Acting Chief Executive Officer

Bret Ferris

Exploration Manager

Bret Ferris

Issued Share Capital

As at 30 June 2022, GCR had the following securities on issue:-

1,097,256,110 fully paid ordinary shares

3,791,040 Options expiring 18 August 2022, Exercise price \$0.039

3,791,040 Options expiring 18 February 2023, Exercise price \$0.057

Share Registry

Automic Group Level 5, 126 Phillip Street Sydney NSW 2000

Phone 1300 288 664 (inside Australia)
Toll Free +61 2 9618 5414 (outside Australia)

Email <u>hello@automic.com.au</u>

Registered Office

301 / 66 Berry Street North Sydney NSW 2060

Phone: +61 2 9922 1266 www.goldencross.com.au

Appendix 5B

Mining exploration entity or oil and gas exploration entity quarterly cash flow report

Name of entity

name or e	enuty				
GOLDEN CROSS RESOURCES LTD					
ABN Quarter ended ("current quarter")					
	ABN 65 063 075 178		30 June 2022		

Con	solidated statement of cash flows	Current quarter \$A'000	Year to date (12 months) \$A'000
1.	Cash flows from operating activities		
1.1	Receipts from customers		3
1.2	Payments for		
	(a) exploration & evaluation		
	(b) development		
	(c) production		
	(d) staff costs	(76)	(304)
	(e) administration and corporate costs	(43)	(198)
1.3	Dividends received (see note 3)		
1.4	Interest received		
1.5	Interest and other costs of finance paid	(14)	(103)
1.6	Income taxes paid		
1.7	Government grants and tax incentives		
1.8	Other (provide details if material)		
1.9	Net cash from / (used in) operating activities	(133)	(602)

2.	Cash flows from investing activities		
2.1	Payments to acquire or for:		
	(a) entities		
	(b) tenements		
	(c) property, plant and equipment		
	(d) exploration & evaluation	(139)	
	(e) investments		
	(f) other non-current assets		

Con	solidated statement of cash flows	Current quarter \$A'000	Year to date (12 months) \$A'000
2.2	Proceeds from the disposal of:		
	(a) entities		
	(b) tenements		
	(c) property, plant and equipment		
	(d) investments		
	(e) other non-current assets		
2.3	Cash flows from loans to other entities		
2.4	Dividends received (see note 3)		
2.5	Other (provide details if material)		
2.6	Net cash from / (used in) investing activities	(139)	(535)

3.	Cash flows from financing activities		
3.1	Proceeds from issues of equity securities (excluding convertible debt securities)		1,516
3.2	Proceeds from issue of convertible debt securities		
3.3	Proceeds from exercise of options		
3.4	Transaction costs related to issues of equity securities or convertible debt securities	(49)	(337)
3.5	Proceeds from borrowings		1,800
3.6	Repayment of borrowings	(260)	(400)
3.7	Transaction costs related to loans and borrowings		
3.8	Dividends paid		
3.9	Other (provide details if material)		
3.10	Net cash from / (used in) financing activities	(309)	2,579

4.	Net increase / (decrease) in cash and cash equivalents for the period		
4.1	Cash and cash equivalents at beginning of period	2,072	49
4.2	Net cash from / (used in) operating activities (item 1.9 above)	(133)	(602)
4.3	Net cash from / (used in) investing activities (item 2.6 above)	(139)	(535)
4.4	Net cash from / (used in) financing activities (item 3.10 above)	(309)	2,579

Page 2

Con	solidated statement of cash flows	Current quarter \$A'000	Year to date (12 months) \$A'000
4.5	Effect of movement in exchange rates on cash held		
4.6	Cash and cash equivalents at end of period	1,491	1,491

5.	Reconciliation of cash and cash equivalents at the end of the quarter (as shown in the consolidated statement of cash flows) to the related items in the accounts	Current quarter \$A'000	Previous quarter \$A'000
5.1	Bank balances	1,491	2,072
5.2	Call deposits		
5.3	Bank overdrafts		
5.4	Other (provide details)		
5.5	Cash and cash equivalents at end of quarter (should equal item 4.6 above)	1,491	2,072

6.	Payments to related parties of the entity and their associates	Current quarter \$A'000
6.1	Aggregate amount of payments to related parties and their associates included in item 1	(53)
6.2	Aggregate amount of payments to related parties and their associates included in item 2	(7)
Payme	ent of director's fees and a Loan to director's related entity.	<u>i</u>

7.	Financing facilities Note: the term "facility' includes all forms of financing arrangements available to the entity. Add notes as necessary for an understanding of the sources of finance available to the entity.	Total facility amount at quarter end \$A'000	Amount drawn at quarter end \$A'000
7.1	Loan facilities	5,431	5,330
7.2	Credit standby arrangements		
7.3	Other (please specify)		
7.4	Total financing facilities	5,431	5,330
7.5	Unused financing facilities available at qu	101	

7.6 Include in the box below a description of each facility above, including the lender, interest rate, maturity date and whether it is secured or unsecured. If any additional financing facilities have been entered into or are proposed to be entered into after quarter end, include a note providing details of those facilities as well.

Lender	Interest	Maturity	Security	Loan	Loan	Undrawn
	Rate	Date		Facilty	Drawn	
				\$'000	\$'000	\$'000
HQ Mining Resources						
Holding Pty Ltd	9.5% / 9.75%	31-Oct-23	Unsecured	3,670	3,670	0
Astute Dragon						
Commercial Limited	9.50%	26-Apr-23	Unsecured	1,650	1,650	0
Martin Place Securities						
Pty Ltd	9.50%	Unspecified	Unsecured	101	0	101
Jordan Li – Executive						
Chairman	12%	Unspecified	Unsecured	10	10	0
				5,431	5,330	101

8.	Estimated cash available for future operating activities	\$A'000
8.1	Net cash from / (used in) operating activities (item 1.9)	(133)
8.2	(Payments for exploration & evaluation classified as investing activities) (item 2.1(d))	(139)
8.3	Total relevant outgoings (item 8.1 + item 8.2)	(272)
8.4	Cash and cash equivalents at quarter end (item 4.6)	1,491
8.5	Unused finance facilities available at quarter end (item 7.5)	101
8.6	Total available funding (item 8.4 + item 8.5)	1,592
	<u></u>	

8.7	Estimated quarters of funding available (item 8.6 divided by
0	item 8.3)

5.9

Note: if the entity has reported positive relevant outgoings (ie a net cash inflow) in item 8.3, answer item 8.7 as "N/A". Otherwise, a figure for the estimated quarters of funding available must be included in item 8.7.

- 8.8 If item 8.7 is less than 2 quarters, please provide answers to the following questions:
 - 8.8.1 Does the entity expect that it will continue to have the current level of net operating cash flows for the time being and, if not, why not?

Answer:

8.8.2 Has the entity taken any steps, or does it propose to take any steps, to raise further cash to fund its operations and, if so, what are those steps and how likely does it believe that they will be successful?

Answer:

8.8.3 Does the entity expect to be able to continue its operations and to meet its business objectives and, if so, on what basis?

Α	n	SI	٨	6	r.

Compliance statement

- 1 This statement has been prepared in accordance with accounting standards and policies which comply with Listing Rule 19.11A.
- 2 This statement gives a true and fair view of the matters disclosed.

Date: 29 July 2022

Authorised by: Jordan Li, Executive Chairman.

(Name of body or officer authorising release - see note 4)

Notes

- 1. This quarterly cash flow report and the accompanying activity report provide a basis for informing the market about the entity's activities for the past quarter, how they have been financed and the effect this has had on its cash position. An entity that wishes to disclose additional information over and above the minimum required under the Listing Rules is encouraged to do so.
- 2. If this quarterly cash flow report has been prepared in accordance with Australian Accounting Standards, the definitions in, and provisions of, AASB 6: Exploration for and Evaluation of Mineral Resources and AASB 107: Statement of Cash Flows apply to this report. If this quarterly cash flow report has been prepared in accordance with other accounting standards agreed by ASX pursuant to Listing Rule 19.11A, the corresponding equivalent standards apply to this report.
- 3. Dividends received may be classified either as cash flows from operating activities or cash flows from investing activities, depending on the accounting policy of the entity.
- 4. If this report has been authorised for release to the market by your board of directors, you can insert here: "By the board". If it has been authorised for release to the market by a committee of your board of directors, you can insert here: "By the [name of board committee eg Audit and Risk Committee]". If it has been authorised for release to the market by a disclosure committee, you can insert here: "By the Disclosure Committee".
- 5. If this report has been authorised for release to the market by your board of directors and you wish to hold yourself out as complying with recommendation 4.2 of the ASX Corporate Governance Council's *Corporate Governance Principles and Recommendations*, the board should have received a declaration from its CEO and CFO that, in their opinion, the financial records of the entity have been properly maintained, that this report complies with the appropriate accounting standards and gives a true and fair view of the cash flows of the entity, and that their opinion has been formed on the basis of a sound system of risk management and internal control which is operating effectively.