

	Month (%)	Quarter (%)	1 Year (%)	2 Year (%p.a)	Since Inception^ (% p.a.)	Since Inception Cumulative^ (%)
eInvest Better Future Fund (Managed Fund)	+5.0	-6.8	-19.6	+3.7	+6.3	+23.2
S&P/ASX Small Ordinaries Accum. Index	+6.5	-4.9	-18.3	+3.5	+2.0	+6.9
Value Added (Detracted)	-1.5	-1.9	-1.3	+0.2	+4.3	+16.3

[^]Inception date was 23 May 2019. Performance shown above are net of fees. Fund returns are calculated using net asset value per unit at the start and end of the specified period and do not reflect the brokerage or the bid ask spread that investors incur when buying and selling units on the ASX. Past performance is not a reliable indicator of future performance.

Overview

- The benchmark rose 6.5% in October as global markets rallied as the US market third quarter reporting season was better than feared. The Fund finished the month up 5.0% after fees, underperforming the benchmark by 1.5%.
- Positive contributors to relative performance this month included Telix Pharmaceuticals (+46.5%), Chorus (+15.5%), Immutep (+18.4%), and Arena REIT (+18.0%).
- Negative contributors this month included Calix (-29.6%), Sims (-8.7%), NIB Holdings (-10.2%) and Genetic Signatures (-21.0%).
- Portfolio holding Nitro Software (+29.2%) has received two takeover proposals with bidders interested in Nitro's global enterprise PDF productivity and e-signing businesses. During the month, Nitro announced that it had received a formal takeover offer from Potentia Capital. It also announced that it had received a conditional counter proposal from Alludo to acquire Nitro for \$2.00 cash per share which is an 11% premium to the Potentia bid.

elnvest Better Future Fund (Managed Fund)

The aim of IMPQ is to grow the value of your investment over the long term by investing in companies predominantly outside the S&P/ASX Top 50 Index that conduct business taking into account environmental, social and governance ("ESG") considerations and/or conduct business in industries which have favourable characteristics having regard to ESG considerations. IMPQ seeks to provide a total return (after fees) that exceeds the S&P/ASX Small Ordinaries Accumulation Index

Portfolio ManagerDamian Cottier

Distribution Frequency

Annually (if and

Annually (if any)

Inception Date

23 May 2019

IMPQ FUM

\$36 million

Management Cost

0.99% (incl of GST and RITC)

+ performance fee

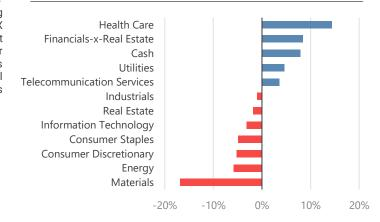
Better Future Highlight

During October, portfolio holding Immutep announced that the United States Food and Drug Administration (FDA) has granted Fast Track designation to Immutep's "efti" product in combination with cancer treatment Keytruda for the treatment of 1st line non-small cell lung cancer. Fast Track designation has previously been granted to EFTI in head and neck squamous cell carcinoma.

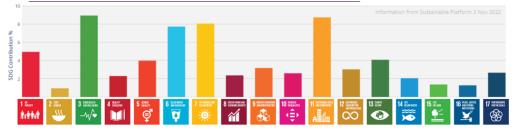
Efti is an innovative product that activates the immune system to work in combination with existing cancer treatments to improve patient outcomes

The achievement of Fast Track designation is an important milestone as the Fast Track designation process is designed to facilitate the development and expedite the review of drug candidates to treat serious conditions that fill an unmet medical need. Immutep will now have access to more frequent interactions with the FDA to discuss efti's development path and, if relevant criteria are met, eligibility for Priority Review.

Sector Active Exposure vs Index



Portfolio's contribution to UN Sustainable Development Goals







Source: Data provided by the Sustainable Platform 2 November 2022; based on company revenues, based off the portfolio of the elnvest Better Future Fund (Managed Fund)

Fund Review

The benchmark rose +6.5% in October as global markets rallied as the US market third quarter reporting season was better than feared. The Fund finished the month up +5.0% after fees, underperforming the benchmark by 1.5%. It is over three years since the inception of the Fund. It is a key goal of the Fund to demonstrate that there is no performance trade-off to invest for shaping a better future. Since inception, the Fund has delivered a +6.3% p.a. return net of fees, outperforming the benchmark by +4.3% p.a.

Positive contributors to relative performance this month included Telix Pharmaceuticals (+46.5%), Chorus (+15.5%). Immutep (+18.4%), and Arena REIT (+18.0%). Negative contributors this month included Calix (-29.6%), Sims (-8.7%), NIB Holdings (-10.2%) and Genetic Signatures (-21.0%).

Telix announced sales revenue of \$55m for the first full quarter of sales of the company's Illucix prostate cancer imaging product which was ahead of market expectations.

As mentioned overleaf, Immutep received FDA Fast Track designation for the company's "efti" product in 1st line non-small cell lung cancer. Arena REIT recovered some of its recent weakness after providing an update where it highlighted that the rents for many of its properties are indexed at CPI which provides it with some offset to higher interest rates.

Long-term holding Calix had an eventful month. It announced that it had reached terms for a licence agreement with Heidelberg Materials (formerly known as Heidelberg Cement, a significant global cement and lime company). This agreement sets out the terms on which Heidelberg will pay a royalty to Calix for the use of Calix's LEILAC technology if it implements the technology to assist with Heidelberg's decarbonisation. This agreement is significant as it sets out a basis for Calix to negotiate similar agreements with other cement and lime companies globally. On the back of this announcement, Calix raised equity to fund the company's share of projects to demonstrate the technology works at scale in each of the lime, cement and lithium processing industries with Heidelberg, Adbri (formerly Adelaide Brighton), Boral and Pilbara Minerals respectively. Towards the end of the month, the company announced that while the Federal government had included funding in the Federal budget to assist projects focused on decarbonising difficult-to-abate sectors such as the cement and lime industries, the government had cancelled grants awarded to Calix and Boral by the previous government, pending the finalisation of a revised grant program. This was a disappointing outcome and is a short-term setback for Calix's projects with Adbri and Boral, albeit the projects with Heidelberg in Germany and Pilbara Minerals are unaffected.

NIB was weaker as it raised equity to fund a measured expansion of its business into the National Disability Insurance Scheme (NDIS) sector through the proposed acquisition of a number of NDIS management businesses.

Portfolio holding Nitro Software (+29.2%) has received two takeover proposals with bidders interested in Nitro's global enterprise PDF productivity and e-signing businesses. During the month, Nitro announced that it had received a formal takeover offer from Potentia Capital. It also announced that it had received a conditional counter proposal from Alludo to acquire Nitro for \$2.00 cash per share which is an 11% premium to the Potentia bid.

At month end, the portfolio held 46 stocks and cash of 7.9%. At October end, the weighted average Perennial-derived Environmental, Social, Governance and Engagement ("ESGE") Score of the Fund was 7.3 which is 28% higher than the benchmark ESGE Score of 5.7.


ESG Activity

Our ESG activity during the month included:

- Perennial Better Future was awarded "Sustainable Responsible Investments - Growth" award by Zenith.
- Participated on The Greener Way podcast, the ASX Future Focus Event hosted by Ausbiz and Finfest by Equity Mates.
- Met with the Perpetual chair to discuss the upcoming AGM and various ESG issues including remuneration & performance hurdles, the recently released Prosperity Strategy, gender diversity and pay gap, cyber security, emissions reductions, staff "mood monitors".
- Engaged on Reconciliation with Bendigo and Adelaide Bank, Iress and IDP Education.
- Engaged on Say on Pay with Spark NZ and remuneration and board composition with APM Human Services as part of AGM discussions.
- Presented to the board of an un-held company on ESG & Sustainability.

Top 5 Portfolio Positions

	IMPQ	Index
Meridian Energy Ltd	4.7%	0.0%
Chorus Ltd	4.5%	1.5%
Telix Pharmaceuticals	4.4%	0.8%
Spark New Zealand Ltd	4.4%	0.5%
Sims Ltd	3.8%	0.9%



Better Future and ESG Team

Damian Cottier - Portfolio Manager Emilie O'Neill - Co-Head ESG & Equities Analyst

Contact Us



Level 27, 88 Phillip Street Sydney NSW 2000



1300 088 660



hello@einvest.com.au



www.einvest.com.au

The Responsible Entity is Perennial Investment Management Limited ABN 13 108 747 637, AFSL: 275101. The Investment Manager is Perennial Better Future Pty Limited ABN 45 647 633 065 | CAR 1293136 of Perennial Value Management Limited ABN 22 090 879 044, AFSL 247293. This report has been prepared by ETF Investments Australia Pty Ltd trading as elnvest Australia ('elnvest') ABN: 88 618 802 912, as the corporate authorised representative of Perennial Investment Management Limited. This report is for information purposes only. Accordingly, reliance should not be placed on this information as the basis for making an investment, financial or other decision. This information does not take into account your investment objectives, particular needs or financial situation. While every effort has been made to ensure the information is accurate; its accuracy, reliability or completeness is not guaranteed. Past performance is not a reliable indicator of future performance. The current relevant product disclosure statement can be found at www.einvest.com.au/IMPQ and you can find the IMPQ TMD at www.einvest.com.au/targetmarketdeterminations/. No distribution of this material will be made in any jurisdiction where such distribution is not authorised or is unlawful.

The rating issued 09/2021 published by Lonsec Research Pty Ltd ABN 11 151 658 561 AFSL 421 445 (Lonsec). Ratings are general advice only and have been prepared without taking account of your objectives, financial situation or needs. Consider your personal circumstances, read the product disclosure statement and seek independent financial advice before investing. The rating is not a recommendation to purchase, sell or hold any product. Past performance information is not indicative of future performance. Ratings are subject to change without notice and Lonsec assumes no obligation to update. Lonsec uses objective criteria and receives a fee from the Fund Manager. Visit lonsec.com.au for ratings information and to access the full report. ©2022 Lonsec. All rights reserved.

The Zenith Investment Partners (ABN 27 103 132 672, AFS Licence 226872) ("Zenith") rating (assigned 02/2022) referred to in this document is limited to "General Advice" (s766B Corporations Act 2001) for Wholesale clients only. This advice has been prepared without taking into account the objectives, financial situation or needs of any individual and is subject to change at any time without prior notice. It is not a specific recommendation to purchase, sell or hold the relevant product(s). Investors should seek independent financial advice before making an investment decision and should consider the appropriateness of this advice in light of their own objectives, financial situation and needs. Investors should obtain a copy of, and consider the PDS or offer document before making any decision and refer to the full Zenith Product Assessment available on the Zenith website. Past performance is not an indication of future performance. Zenith usually charges the product issuer, fund manager or related party to conduct Product Assessments and at https://www.zenithar.goog.au//Begulatory/Guidelines Full details regarding Zenith's methodology, ratings definitions and regulatory compliance are available on our Product Assessments and at https://www.zenithpartners.com.au/RegulatoryGuidelines