Spheria Emerging Companies Limited (ASX:SEC)

2022 Annual General Meeting

21 November 2022

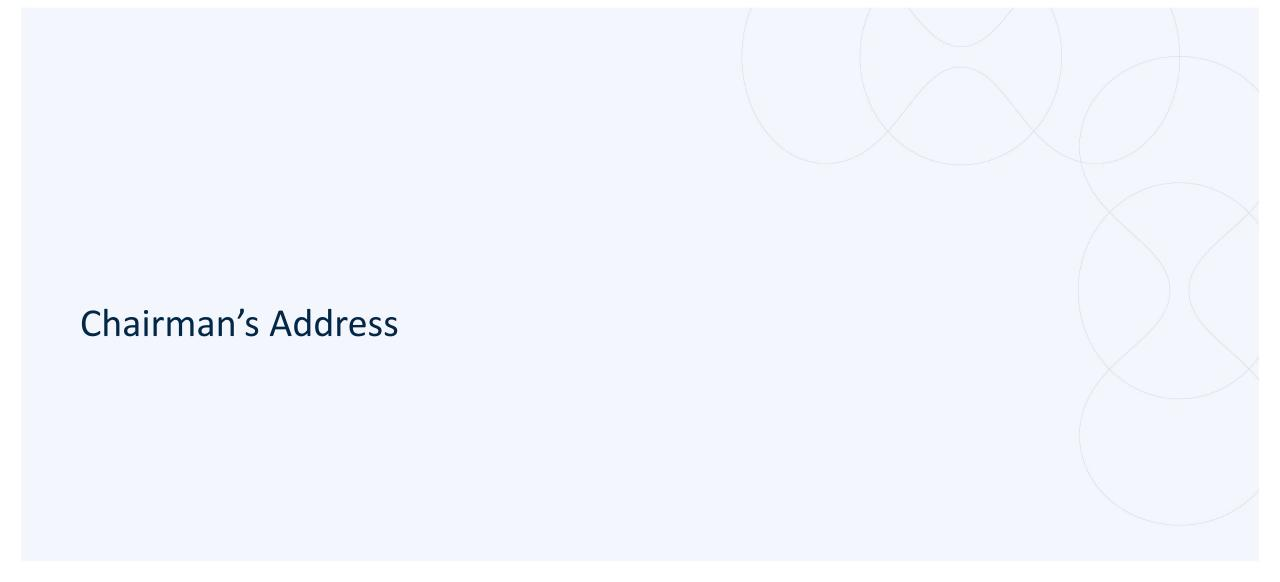


Agenda

- Chairman's Address
- 2. Formal Business
- 3. Investment Update
- 4. Questions







Investment Objectives

The Company's investment objectives are to:

- outperform the benchmark, the S&P/ASX Small Ordinaries Accumulation Index, over each full investment cycle (which the Manager considers to be a period of typically 3 to 5 years); and
- provide capital growth (over each investment cycle) and income.

The Company aims to generate total Shareholder return via a combination of capital growth and income, with the aim of regularly paying fully franked dividends to Shareholders.



Objective 1: Outperform the benchmark

Company Performance¹

• 6.2% annualised from inception to 31 October 2022

	6 months	1 year	3 years p.a.	Inception p.a.
Company	-10.6%	-15.8%	+6.2%	+6.2%
Benchmark ²	-14.4%	-18.3%	+1.5%	+3.4%
Difference	+3.8%	+2.5%	+4.7%	+2.8%



¹Calculated as the Company's investment portfolio performance after fees excluding tax on realised and unrealised gains/losses and other earnings, and after Company expenses. Inception date 30 November 2017.

² S&P/ASX Small Ordinaries Accumulation Index.

Objective 2: Provide Capital Growth and Income

TSR Performance¹

- 2.8% annualised from listing date to 31 October 2022
 - Share price of \$1.905² compared to an IPO issue price of \$2.00
 - Dividends of \$0.359 paid by the Company since inception, equivalent to 3.5% per annum

	6 months	1 year	3 years p.a.	Inception p.a.
TSR Performance	-13.1%	-23.4%	+8.9%	+2.8%
- Capital Return	-15.0%	-27.2%	+5.1%	-0.7%
- Income Return	+1.9%	+3.8%	+3.8%	+3.5%

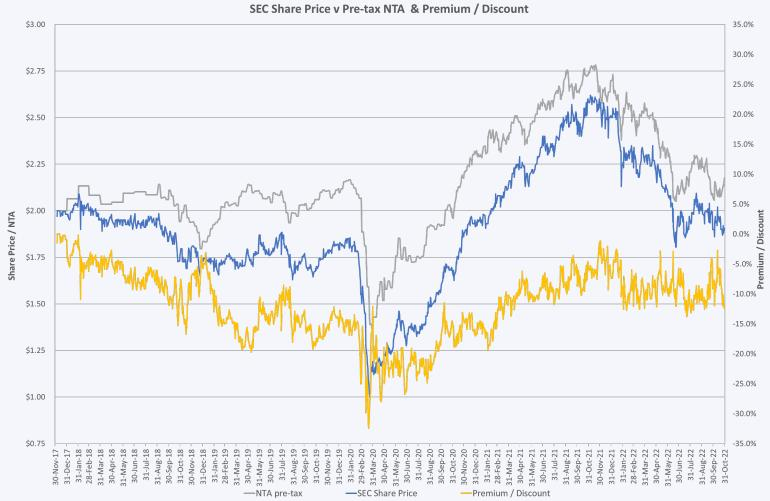


 $^{^{1}\}mbox{Measured}$ as movement in share price adjusted for dividends paid during the period.

² As at 31 October 2022

Share price vs NTA

- NTA discount has narrowed substantially to a range of 5%-10% over the last 12 months as a result of:
 - 1. Strong investment performance
 - 2. Higher and more regular income





Spotlight on Dividends

- Target dividend yield of 4% of NTA p.a. (5.7% including franking), paid quarterly at 1% of post-tax NTA.
 - Even higher yield when reflected as % of current share price given discount to NTA
- Total FY22 quarterly dividends of 9.8 cents per share fully-franked is an increase of 15% on FY21 dividends of 8.5 cents.
- First quarterly fully-franked dividend for FY23 of 2.1 cents per share paid on 3 November 2022.

SEC Dividend History




Dividend Payment Date

Source: Spheria Emerging Companies.







Formal Business – Financial statements and reports

Consideration of financial statements and reports



Formal Business - Resolution 1

Adoption of the Remuneration Report

To consider and, if thought fit, to pass the following resolution:

"That the Remuneration Report of the Company for the financial year ended 30 June 2022 be adopted."



Formal Business – Resolution 1 - Proxies

Shares voted

For	1,562,426	87.52%	
Open	151,525	8.49%	
Against	71,250	3.99%	
Abstain	91,829		



Formal Business – Resolution 2

Re-election of Jonathan Trollip as a director

To consider and, if thought fit, to pass the following resolution as an ordinary resolution:

"That Mr Jonathan Trollip, who retires by rotation in accordance with rule 6.7 of the Company's Constitution and, being eligible, offers himself for re-election, be re-elected as a director of the Company."



Formal Business – Resolution 2 - Proxies

Shares voted

For	1,890,815	93.18%
Open	106,127	5.23%
Against	32,250	1.59%
Abstain		-





Investment Manager Update

Fundamental investing shines through

Product Background

SEC is a listed version of the **Spheria Australian Smaller Companies Fund**

Designed to give investors exposure to:

- cash generative
- lowly geared smaller companies
- with supportive valuations.

SEC will typically have **20-65 stocks** (currently 44) with a max. active weight of ~5%

Has consistently paid dividends every 6 months (since inception) and is now paying quarterly



Performance – Graphical Illustration

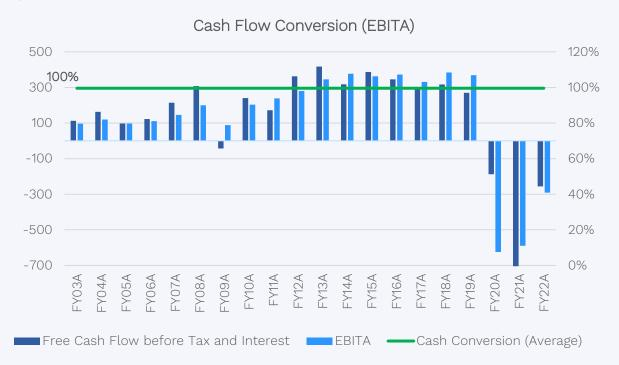


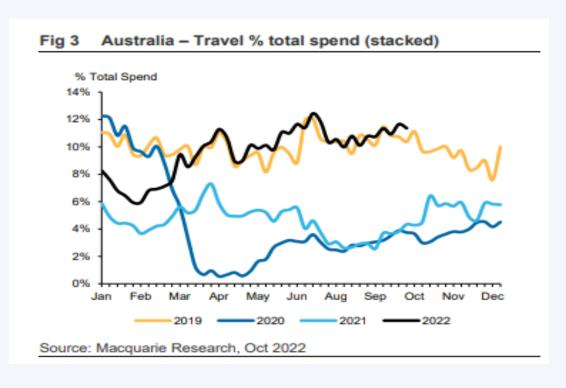


Flight Centre

(ASX:FLT)

Ready for takeoff



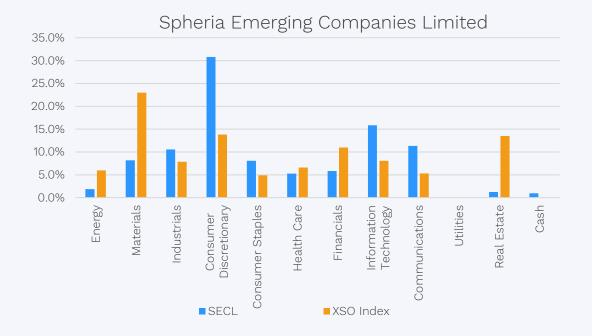


- History of strong cash flow generation interrupted by significant travel restrictions in recent years
- Leisure division negligible contributor to group profit before Covid downturn, Corporate travel the lion share
- Re-engineered Leisure division halving store network and increased investment in digital offering
- Corporate Total Transactions Value (TTV) now exceeding pre-COVID levels and Leisure ~70%



Top 10 Company Holdings and Sector Exposure

Spheria Emerging Companies Limited			
Ticker	Company Name	% Portfolio	
IVC	InvoCare Limited	5.2	
FLT	Flight Centre Travel	5.1	
MND	Monadelphous Group	4.4	
IRE	IRESS Limited	4.4	
NTO	Nitro Software Ltd	4.3	
BKL	Blackmores Limited	4.3	
MHJ	Michael Hill Int	4.0	
UNI	Universal Store	3.4	
IFL	Insignia Financial	3.4	
EVT	EVT Limited	3.2	
Top 10		41.8	






Outlook

- Broad based share price declines provide significant opportunity for "through the cycle" valuation led investors.
- The growth-momentum narrative collapsed providing some pockets of reasonable opportunity.
- Overexuberance in some sectors remains e.g. Lithium miners/explorers.
- Balance sheets for majority of our portfolio holdings are in "rude health", an economic downturn will clean out weaker competitors.
- Operating leverage and cost inflation are key earnings risks but are well and truly priced in given significant de-ratings.
- M&A in "bombed out" technology names is a little concerning but a sign of potential broader activity.







Disclaimer

Note: Past performance is not a reliable indicator of future performance.

Spheria Asset Management Pty Ltd ("Spheria") ABN 42 611 081 326, a corporate authorised representative (No. 1240979) of Pinnacle Investment Management Limited ("PIML") ABN 66 109 659 109, AFSL 322140, is the investment manager of Spheria Emerging Companies Limited ABN 84 621 402 588 ('SEC or the 'Company').

While SEC and Spheria believe the information contained in this communication is based on reliable information, no warranty is given as to its accuracy and persons relying on this information do so at their own risk.

Subject to any liability which cannot be excluded under the relevant laws, SEC and Spheria disclaim all liability to any person relying on the information contained in this communication in respect of any loss or damage (including consequential loss or damage), however caused, which may be suffered or arise directly or indirectly in respect of such information.

Any opinions and forecasts reflect the judgment and assumptions of SEC, Spheria and their representatives on the basis of information at the date of publication and may later change without notice.

Disclosure contained in this communication is for general information only and was prepared for multiple distribution. The

information is not intended as a securities recommendation or statement of opinion intended to influence a person or persons in making a decision in relation to investment. The information in this communication has been prepared without taking account of any person's objectives, financial situation or needs.

Unless otherwise specified, all amounts are in Australian Dollars (AUD).

Unauthorised use, copying, distribution, replication, posting, transmitting, publication, display, or reproduction in whole or in part of the information contained in this communication is prohibited without obtaining prior written permission from SEC and Spheria.



Thank you for joining us

SEC Shareholder Enquiries

For general information about your shareholding please contact the Share Registry, Automic.

T: 1300 288 664

E: hello@automic.com.au

For investment enquiries please contact Pinnacle

T: 1300 010 311

E: invest@spheria.com.au