Montaka Global Long Only Equities Fund

(MANAGED FUND)

ASX TICKER: MOGL



INVESTMENT REPORT

AUGUST 2023

ABOUT MONTAKA

Montaka Global is a specialist global equities manager established in 2015 by Andrew Macken and Christopher Demasi with offices in Sydney, Melbourne and New York.

Montaka's mission is to achieve superior long-term compounding of investor capital, alongside the capital of our principals, team, and owners.

ABOUT THE FUND

The Montaka Global Long Only Equities Fund (Managed Fund) can play a leading role in achieving Montaka's mission.

Investors in the Fund benefit from our deep expertise, fundamental research and detailed analysis to identify high-conviction, longduration opportunities through a concentrated global equities portfolio.

The Fund is highly focussed on investing in long-term winners in attractive transforming markets when they are undervalued and offer outsized return potential.

Investors benefit from an easily accessible listed structure with 'live' pricing and sufficient liquidity around 'fair value'. Investors can buy and sell units on ASX (ticker: MOGL) in the same way as other listed securities, through a broker or trading account or choose to invest directly with the Fund.

The Fund aims to outperform the Index, net of fees, over the long term and targets distributions of 4.5% p.a. which can be automatically reinvested.

T)P	10	H	OL.	DI	N	GS

1	Amazon	11.2%	6	Salesforce	6.0%
2	KKR	9.9%	7	ServiceNow	5.2%
3	Microsoft	9.8%	8	S&P	5.0%
4	Blackstone	9.4%	9	Alphabet	4.5%
5	Meta	8.8%	10	Spotify	4.4%
T. 1	al top 10 holdings				74 1%

PERFORMANCE

	FUND	INDEX
1 month	1.7%	1.6%
3 month	9.2%	6.9%
6 month	28.3%	15.7%
1 year	24.7%	22.4%
3 years (p.a.)	4.8%	13.3%
5 years (p.a.)	3.7%	10.7%
Since inception ¹ (p.a.)	5.4%	11.5%
Since inception ¹	34.6%	85.4%
Strategy ² :		
Since inception (p.a.)	7.5%	11.0%
Since inception	80.4%	133.7%

The performance chart of the Fund can be viewed <u>here</u>.

FUND FACTS	
Fund name	Montaka Global Long Only Equities Fund (Managed Fund)
ASX ticker	MOGL
Fund type	Global equities, long only
Fund structure	Exchange-traded managed fund; open-ended, ASX-listed
Investment manager	Montaka Global Pty Ltd
Portfolio managers	Andrew Macken, Christopher Demasi
Listing date	20 th December 2017
Unit price	A\$3.4082
Invest or redeem	Buy/sell units on the ASX or apply/redeem <u>directly</u> with the Fund
Pricing	On-market: close to iNAV, updated every second with sufficient liquidity provided by the market maker Off-market: NAV +/-0.25%, daily
Distributions	Target 4.5% p.a. paid semi-annually
Index	MSCI World Net Total Return Index A\$
Currency hedging	Typically unhedged to A\$ (selective hedging permitted)
Website	www.montaka.com/mogl

TOP MEGA-TRENDS

1	Digital enterprise	29%
2	Alternative asset managers	22%
3	Digital consumer	17%
4	Digital SME	11 %
5	Data assets & digital networks	10%
6	Digital Asia	8%

CONTACT DETAILS

PRIVATE CLIENTS & INTERMEDIARIES	INTERMEDIARIES
Giles Goodwill Account Manager E: ggoodwill@montaka.com P: 02 7202 0097	Matthew Briggs Investment Specialist E: mbriggs@montaka.com P: 02 7202 0093

INTERMEDIARIES (continued)

Damian Craven	Alistair Dunne
Hillcrest Strategic Partners	Hillcrest Strategic Partners
E: dcraven@montaka.com	E: adunne@montaka.com
P: 0408 908 544	P: 0452 605 504

FUND WEBSITE: www.montaka.com/mogl

All holdings, performance, exposures and position metrics to 31 August 2023. Top 10 holdings are long positions. Performance is after all fees and costs. Past performance is not indicative of future performance. 1. Inception 20th December 2017.

^{2.} Performance for Montaka Global Long Only Fund, previously known as Montgomery Global Fund, the unlisted fund that invests with the same underlying strategy as the Fund. Inception 1st July 2015.

Montaka Global Long Only Equities Fund

(MANAGED FUND)

ASX TICKER: MOGL



INVESTMENT REPORT

AUGUST 2023

FUND COMMENTARY

Between the excitement of the Women's World Cup, the never-ending rollercoaster of US politics, and the weakening Chinese economy, equity markets declined a little in the month

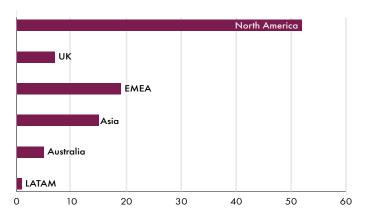
That said, we ascribe little informational value to these short-term market gyrations. Instead, we remain focused on the strong market positions, growing future prospects, and great cost-control we are generally observing in Montaka's investee companies.

Earnings season for Q2 has now largely concluded. Overall, we were very satisfied with the results observed. As global economies and inflation cool, it is once again clear that businesses that are well-positioned in attractive industry sectors, with clean balance sheets, are sensible homes for Montaka's client capital. Businesses like Blackstone, KKR and Amazon, for example.

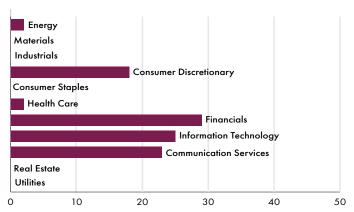
As we look forward to the rest of the year and beyond, there are many sources of potential stock price volatility. From economic headwinds in China, to a potential policy mistake by the Fed in the US, to unpredictable events relating to Russia's invasion of Ukraine. But stock price volatility, in and of itself, is not a problem.

We believe investors should remain focused on the evolution of business earnings power over time. That's certainly our primary objective at Montaka. And movements in a company's stock price should merely represent offers to buy and sell thesé earnings at different points in time. Montaka stands well prepared to take advantage of any large price movements, down or up. And we feel particularly positive about the composition and upside potential of Montaka's current portfolio.

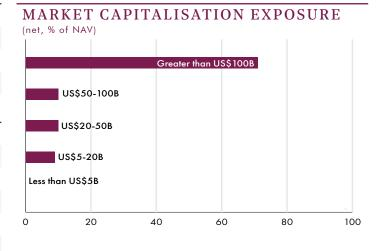
GEOGRAPHIC EXPOSURE4 (net, % of NAV)



INDUSTRY EXPOSURE (net, % of NAV)



FUND EXPOSURES (net, % of NAV) Top 10 holdings 74.1% Total equity holdings 99.3% 0.7% Cash weighting 23.1% A\$ currency exposure³ POSITION METRICS Number of positions 22 Position sizes (net, % of NAV) 11.2% Largest Smallest 0.2% Average 4.5%



DISCLAIMER: This fund is appropriate for investors with 'High' risk and return profiles. A suitable investor for this fund is prepared to accept high risk in the pursuit of capital growth with a medium to long investment timeframe. Investors should refer to the <u>TMD</u> for further information.

All holdings, performance, exposures and position metrics to 31 August 2023. Top 10 holdings are long positions. Performance is after all fees and costs. Past performance is not indicative of future performance. 3. A\$ currency exposure shown on look-through earnings basis and includes the effect of currency forwards.

4. Shown on look-through earnings basis.

Performance is calculated after fees and costs, including the investment management fee and performance fee, but excludes the buy/sell spread. All returns are on a pre-tax basis. This report was prepared by Montaka Global Performance is calculated after fees and costs, including the investment management tee and performance fee, but excludes the buy/sell spread. All returns are on a pre-tax basis. Inits report was prepared by reviouslace values for the properties for the properties for prepared for release by the responsible entity Perpetual Trus Services Limited (ACN 000 142 049). AFSL 236648, the issuer of units of the Montaka Global Long Only Equities Fund and is authorised for release by the responsible entity Perpetual Trus Services Limited (ACN 000 142 049). AFSL 236648, the issuer of units of the Montaka Global Long Only Equities Fund. Copies of the PDS and TMD are available on this webspage: https://montaka.com/tmd/. Before making any decision to make or hold any investment objectives, financial situation and particular needs. You should consider your own investment objectives, financial situation aparticular needs before acting upon any information provided and consider seeking advice from a financial advisor or stockbroker if necessary. You should not base an investment decision simply on past performance. Past performance is not an indicator of future performance. Returns are not guaranteed and so the value of an investment may rise or fall. To the extent permitted by law, no liability is accepted for any loss or damage as a result of any reliance on this information.