ASX RELEASE

HILLGROVE RESOURCES

Monday, 19 February 2024

INVESTOR PRESENTATION

With the commencement of copper production and first revenues, completing the Company's transition from an explorer and developer to a cash generating producer, the Company is pleased to release an updated investor presentation. Please refer to the attached.

Authorised for release by the Board of Hillgrove Resources Limited.

For more information contact:

Mr Lachlan Wallace
CEO & Managing Director
Tel: +61 (0)8 7070 1698

Mr Joe Sutanto
Chief Financial Officer & Company Secretary
Tel: +61 (0)8 7070 1698

HILLGROVE RESOURCES

AUSTRALIA'S NEWEST COPPER PRODUCER



IMPORTANT NOTICE & DISCLAIMER

No investment or financial product advice

The information contained in this presentation does not constitute investment advice or financial product advice (nor taxation or legal advice) and is not intended to be used as the basis for making an investment decision or as a recommendation to acquire securities in Hillgrove Resources Limited (**HGO**).

The information contained in this presentation should not be relied upon as a recommendation or forecast by HGO (including as to the performance of HGO or its share price). Readers should obtain their own professional advice and carry out their own independent investigations and assessment of the information in this presentation (including any assumptions) before acting.

An investment in HGO is subject to investment and other known and unknown risks, some of which are beyond the control of HGO including loss of income and principal invested.

This presentation has been prepared without taking into account any particular person's objectives, financial situation or needs; does not purport to identify the nature of specific market or other risks associated with any investment in HGO and does not constitute any legal, taxation, investment or accounting advice.

An investment in HGO's securities is subject to investment and other known and unknown risks, some of which are beyond the control of HGO including loss of income and principal invested. Any investment decision should be based only on a person's own due diligence, inquiry, assessment and professional advice.

Forward-looking statements

This presentation contains or may contain certain forward-looking statements and comments about future events, that are based on HGO's beliefs, assumptions and expectations and on information currently available to management as at the date of this presentation. Often, but not always, forward-looking statements can generally be identified by the use of forward-looking words such as "may", "will", "expect", "plan", "believes", "estimate", "anticipate", "outlook", and "guidance", or similar expressions, and may include, without limitation, statements regarding plans, strategies and objectives of management, anticipated production and production potential, financial forecasts, product quality estimates of future Mineral Resources and Ore Reserves.

Such statements are only expectations or beliefs and are subject to inherent risks and uncertainties which could cause actual values, results or performance achievements to differ materially from those expressed or implied in this presentation.

Where HGO expresses or implies an expectation or belief as to future events or results, such expectation or belief is expressed in good faith and on a reasonable basis. No representation or warranty, express or implied, is made by HGO that the matters stated in this presentation will in fact be achieved or prove to be correct. Except as required by law, HGO undertakes no obligation to provide any additional or updated information or update any forward-looking statements whether on a result of new information, future events, results or otherwise.

Readers are cautioned against placing undue reliance on forward-looking statements. These forwardlooking statements are not guarantees of future performance and involve known and unknown risks, uncertainties, assumptions and other important factors, many of which are beyond the control of HGO, the directors, and management of HGO. These factors include, but are not limited to difficulties in forecasting expected production quantities, the potential that any of HGO's projects may experience technical, geological, metallurgical and mechanical problems, changes in market prices and other risks not anticipated by HGO, changes in exchange rate assumptions, changes in product pricing assumptions, major changes in mine plans and/or resources, changes in equipment life or capability, emergence of previously underestimated technical challenges, increased costs, and demand for production inputs.

IMPORTANT NOTICE & DISCLAIMER

No warranty

While care has been taken in preparing the information in this presentation, no representation or warranty, express or implied, is made as to the currency, accuracy, reliability, completeness or fairness of the information, opinions and conclusions contained in this presentation. The information in this presentation has been obtained from or based on sources believed by HGO to be reliable. This includes references to test results and reports completed by external parties.

Information in this presentation which is attributed to, or derived from, a third-party source has not been independently checked or verified by HGO. No representation or warranty is made as to the accuracy, completeness or reliability of such information.

To the maximum extent permitted by law, neither HGO nor its related corporations, Directors, officers, employees, advisers or agents, nor any other person, accepts any liability, including, without limitation, any liability arising from the use of this presentation or its contents or otherwise arising in connection with them, nor guarantees or makes any representations or warranties, express or implied, as to or takes responsibility for, the currency, accuracy, reliability, completeness or fairness of this presentation nor the information, opinions and conclusions contained in this presentation.

Currency

Unless otherwise stated, all cashflows in this presentation are in Australian dollars, are undiscounted and are in real terms (not subject to inflation/escalation factors).

Competent Person's Statement

The information in this report that relates to Exploration Target and Exploration Results, and Mineral Resource Estimate is based on and fairly represents information and supporting documentation compiled by Peter Rolley, a Competent Person, and at the time a full-time employee of Hillgrove Resources Limited, and a member of the Australian Institute of Geoscientists. Mr Rolley has sufficient experience that is relevant to the style of mineralisation and type of deposit under consideration and to the activity being undertaken to qualify as a Competent Person as defined in the 2012 edition of the 'Australasian Code for Reporting Exploration Results, Mineral Resources and Ore Reserves'. Mr Rolley consents to the inclusion in the report of the matters based on his information in the form and context in which it appears.

Further information on the Kanmantoo UG Mineral Resources was released to the ASX on 11 May 2022 and 26 July 2022, which is also available on the Hillgrove Resources website at www.hillgroveresources.com.au

Hillgrove Resources confirms that it is not aware of any new information or data that materially affects the information included in that market announcement and, in the case of estimates of Mineral Resources that all material assumptions and technical parameters underpinning the estimates in the relevant market announcement continue to apply and have not materially changed. Hillgrove Resources confirms that the form and context in which the findings of the Competent Persons (Peter Rolley in relation to the Exploration Target and to the Mineral Resource Estimates) are presented, have not been materially modified from the original market announcement.

Photographs, images, diagrams, charts and maps

Photographs, images, diagrams, charts and maps used in this presentation are illustrative only and may not be drawn to scale. Unless otherwise stated, all data contained in the charts, graphs and tables is based on information available at the date of this presentation.

COPPER PRODUCTION UNDERWAY... NOW FOR GROWTH

- ✓ Copper production delivered on schedule in Q1-24
- ✓ Costs in line with plan
- ✓ First cash from copper sales received
- ✓ Production profile ramping up as underground development opens more stopes
- ✓ Now focused on growing the mine life by chasing existing lodes down dip and along strike, and...
- ✓ Drilling the massive Kanmantoo Deeps target



CORPORATE SNAPSHOT



Company Overview

- ASX listed ('HGO') Australian resources company that owns and operates the Kanmantoo Copper Gold Mine in South Australia
- 20 years of strong operating experience and award-winning positive stakeholder engagement
- Kanmantoo open pit produced 137kt Cu & 55koz from 2010 to 2020.
- Copper production from the underground commenced in 2024.
- Debt free.

Market Statistics									
Share Price ⁽¹⁾	A\$	0.075							
Shares on Issue	М	1,912							
Market Capitalisation	A\$M	143							
Enterprise Value ⁽²⁾	A\$M	133							
Liquidity - 12 Months	ns M shares								
Carried forward income tax losses(3)	A\$M	270							
Franking credits	A\$M	17.6							

Investment Highlights

- One of the only copper producers on the ASX
- Multiple opportunities to increase resource base, annual production and mine life through lower cost underground drilling
- Spare processing capacity to increase copper production without additional processing capital
- Highly leveraged to current and forecast copper price strength




- ✓ 55km from Adelaide
- ✓ Access to market via Port Adelaide, only 70km from site where mine receives 95% of proceeds.
- ✓ Local workforce
- ✓ Supportive government that understands value that Resources sector provides to the State's economy. State again recognised as a Top 10 jurisdiction for Mining Investment Attractiveness.



DELIVERING BENEFIT TO LOCAL COMMUNITY

HILLGROVE RESOURCES

✓ Community support built over 20 years of genuine engagement





EXISTING INFRASTRUCTURE


- √ 3.6Mtpa processing plant.
- ✓ TSF with sufficient capacity for Stage 1 mine plan plus a further 3Mt.
- √ 360m deep pit enabling fast lowcost access to mineral lodes.
- ✓ Combined infrastructure at Kanmantoo cost >\$200m in ~2010.



TWO STAGE STRATEGY - 1. GENERATE CASH, 2. GROW

STAGE 1

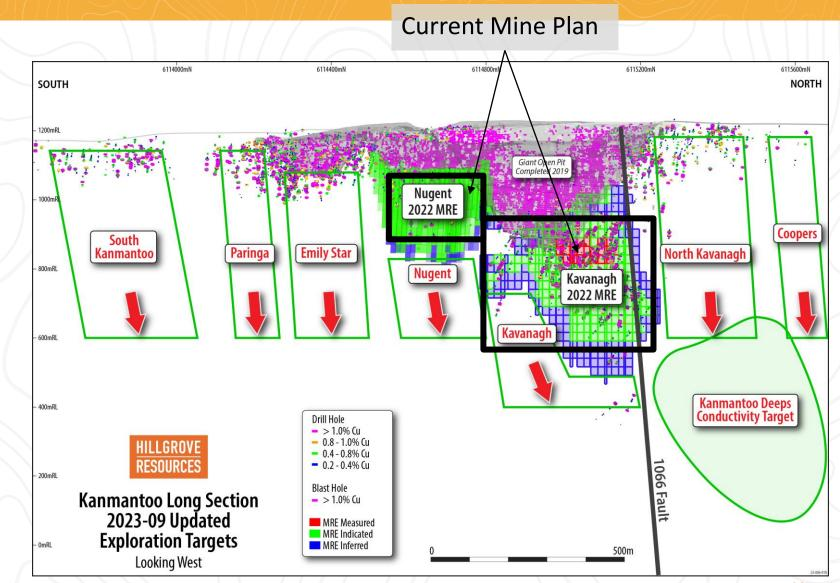
- ✓ Maintain infrastructure in operational state to keep capital hurdle for underground low.
- ✓ This resulted in underground being one of the lowest capital intensive copper development projects in the world.
- ✓ Maintaining the plant ready for restart requires high C&M costs so strategy was to spend just enough on drilling to develop a mine plan sufficiently robust to finance and return to cash generation ASAP.



TWO STAGE STRATEGY - 1. GENERATE CASH, 2. GROW

STAGE 2

- ✓ Focus on returning to cash generation quickly limited drilling to only 2 mineral lodes, Kavanagh and Nugent.
- ✓ These areas remain open at depth and along strike.
- ✓ There are a further 7 areas which were drilled and/or partially mined as part of open pit.
- ✓ Focus now turns to expanding mine life and annual throughput by converting these areas.



STAGE 1 MINE PLAN

HILLGROVE RESOURCES

AISC	A\$8,051
Copper Production	44kt
Gold Production	11koz
Time to First Production	7 Months
Pre-production Capital	A\$25m
Mine Life	4 Years

	JORC 2012	Tonnage	Cu	Au	Cu Metal
Deposits	Classification	(kt)	(%)	(g/t)	(kt)
Kavanagh 2022 (0.6% Cu COG)	Measured	780	1.28	0.1	9.9
	Indicated	3,640	1.03	0.06	38
	Inferred	1,300	1	0.1	10
	Sub-Total	5,750	1.1	0.1	61
Nugent 2022 (0.7% Cu COG)	Indicated	865	1.19	0.64	10.3
	Inferred	400	1.1	0.3	5
	Sub-Total	1,270	1.18	0.54	15
Totals	Measured	780	1.28	0.1	9.9
	Indicated	4,505	1.06	0.2	48
	Inferred	1,700	1	0.1	15
	Total	6,985	1.08	0.16	75.9
<u> </u>					

Note: Due to appropriate rounding, numbers may not sum.

The mine plan and associated economics is based on the Economic Assessment released to the ASX on 27 February 2023. It does not include an update to the Nugent Resource model reported to the ASX 26 July 2022 which increased the total copper metal from 8.7kt to 15kt as reported in the table above. It also does not include drilling during 2023 and the identification of a fault in Kavanagh which truncates mineralisation to the north, both of which are expected to result in a material change to the Mineral Resource Estimate and project economics in the Economic Assessment. The Production Target and financial forecasts presented in the Economic Assessment are shown on a 100% Project basis. The Production Target underpinning the Base Case financial forecasts included in the Economic Assessment comprises 74% Measured and Indicated Resources, and 26% Inferred Resources. There is a lower level of geological and grade continuity confidence associated with Inferred Resources and there is no certainty that further exploration work will result in the conversion of Inferred Resource estimates to Indicated Resource estimates or return the same grade and tonnage distribution.

UNDERGROUND PRODUCTION RAMPING UP

- ✓ All people & plant on site.
- ✓ Underground development in line with planned schedule and costs.
- ✓ Major projects completed on time and budget (ventilation, electricity, dewatering system).
- ✓ Production profile ramps up as additional work areas open and multiple stopes are mined concurrently.



- ✓ 3.6Mtpa processing plant commissioned in Q1-24.
- ✓ Large inventory of critical spares on site mitigates risk of extended downtime.
- ✓ Long term electricity contract locks in low-cost power until 2027.



FIRST COPPER PRODUCTION

- ✓ Copper sales in Q1-24 return business to cash generation.
- ✓ 16kt hedging facility available.

 Currently 3kt hedged at average realised price of \$12,500/ tonne.
- ✓ Copper production profile ramps up as the underground develops.



STAGE 2 - GROWING LIFE & COPPER PRODUCTION

HILLGROVE RESOURCES

- ✓ Mine life limited by drilling density.
- √ Exploration Target

60 - 100 Mt

0.9 - 1.2% Cu

0.1 - 0.2g/t Au

Refer ASX Announcement 11 October 2023.
The Exploration Target is conceptual in nature as there has been insufficient exploration to define a Mineral Resource. It is uncertain if further exploration will result in the determination of a Mineral Resource under the "Australasian Code for Reporting of Exploration Results, Mineral Resources and Ore Reserves, the JORC Code" (JORC 2012). The Exploration Target is not being reported as part of any Mineral Resource or Ore Reserve.



>100% EXPLORATION STRIKE RATE

HILLGROVE RESOURCES

✓ Mineralisation continuity down dip has resulted in high strike rate since 2019:

139 holes

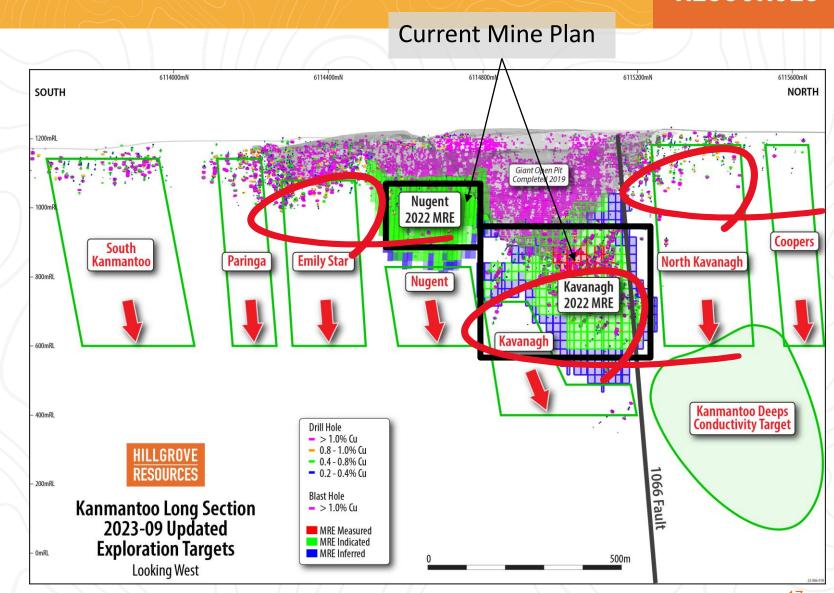
163 intersections Cu-Au

- ✓ Drilling has resulted in >600% increase in Mineral Resource Estimate (MRE)
- ✓ >25,000 assays from drilling not yet in the MRE (increasing from 16,481 assays to over 41,500 assays)



MINERAL RESOURCE ESTIMATE BEING UPDATED

- ✓ Update to include maiden MRE for Emily Star & North Kavanagh, and update existing Kavanagh MRE.
- ✓ Total MRE expected to increase.
- ✓ Drilling identified a fault that truncates Kavanagh mineralisation to the north and is expected to reduce the MRE in this area.
- ✓ Spitfire will partly offset, but net reduction to Kavanagh MRE expected which may materially impact planned mining inventory.
- ✓ Reviewing Emily Star and North Kavanagh as additional work areas.



MINE EXTENSION - KAVANAGH

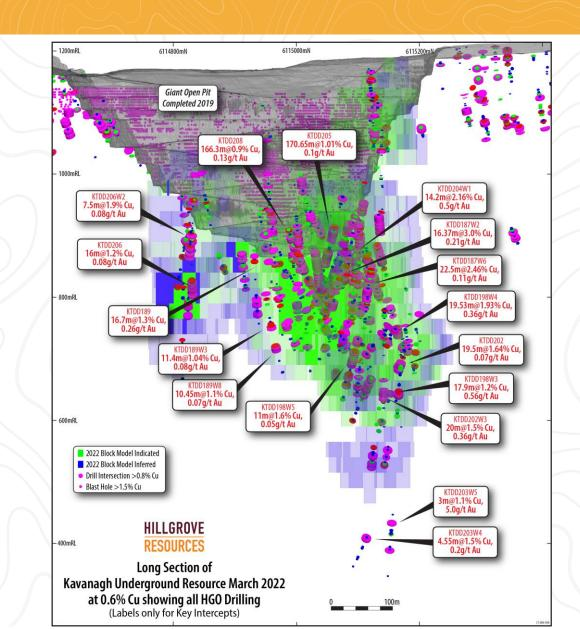
HILLGROVE RESOURCES

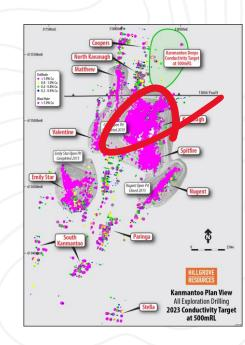
- ✓ Mine plan limited by drilling.
- ✓ Deepest holes more than 200m below the extent of the current mine plan highlight that mineralisation is continuing at depth (800m below surface and open).
- ✓ Recent Kavanagh holes include:

36.6m @ 3.35% Cu from 43m downhole (23KVUG064).

40m @ 1.27% Cu from 43m downhole (23KVUG072).

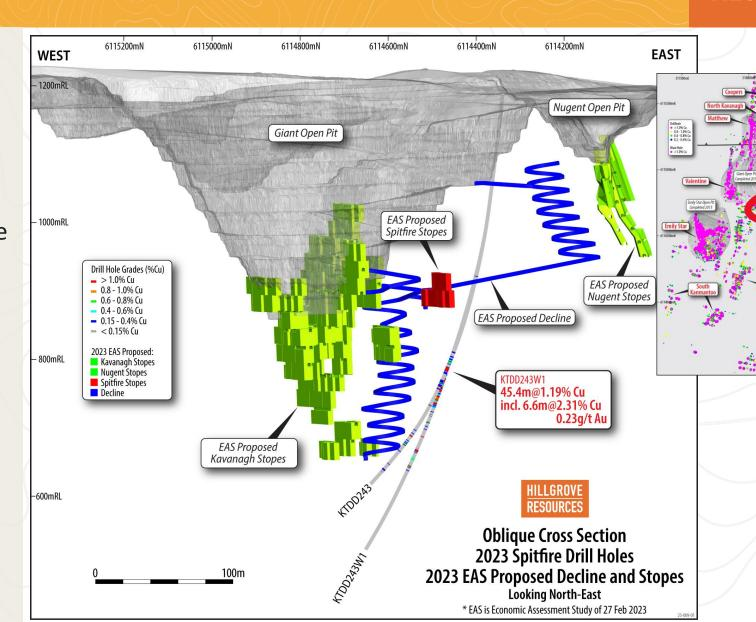
33.23m @ 1.46% Cu from 42m downhole (23KVUG083).






MINE EXTENSION - SPITFIRE

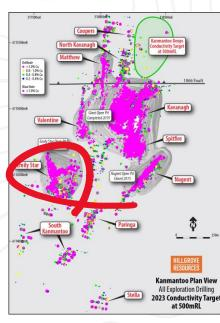
- ✓ 45.4m @ 1.19% Cu, 0.12 g/t Au from 428.5m downhole (KTDD243_W1).
- √ Nearest hole > 100m.
- ✓ Follow up drilling confirms Spitfire zone extending down dip and along strike.
- ✓ Spitfire being modelled in MRE update, however drill results to date have already warranted moving the decline further north to accommodate the growing Spitfire mineral lode.



MINE EXTENSION - EMILY STAR

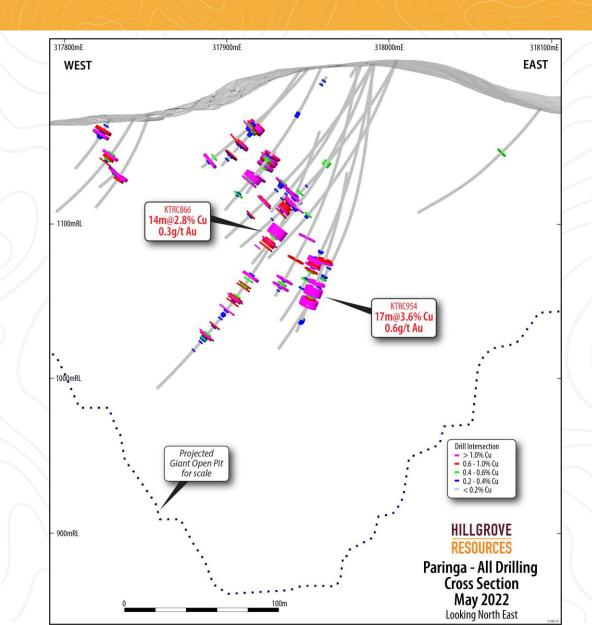
- ✓ Mineralisation continues through base off the open pit.
- ✓ 71.7m @ 0.89% Cu from 132.7m downhole (KTDD239)
- ✓ 68.7m @ 0.9% Cu from 158.6m downhole (KTDD240), including;
- ✓ 35m @ 1.29% Cu from 192.2m downhole
- ✓ Emily Star sits within 300m of the portal, providing opportunity to develop a separate work area.
- ✓ Maiden MRE being developed.

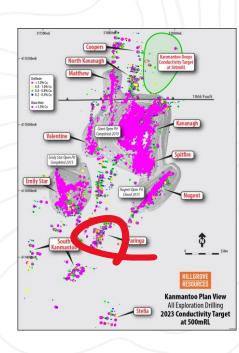




MINE EXTENSION - PARINGA

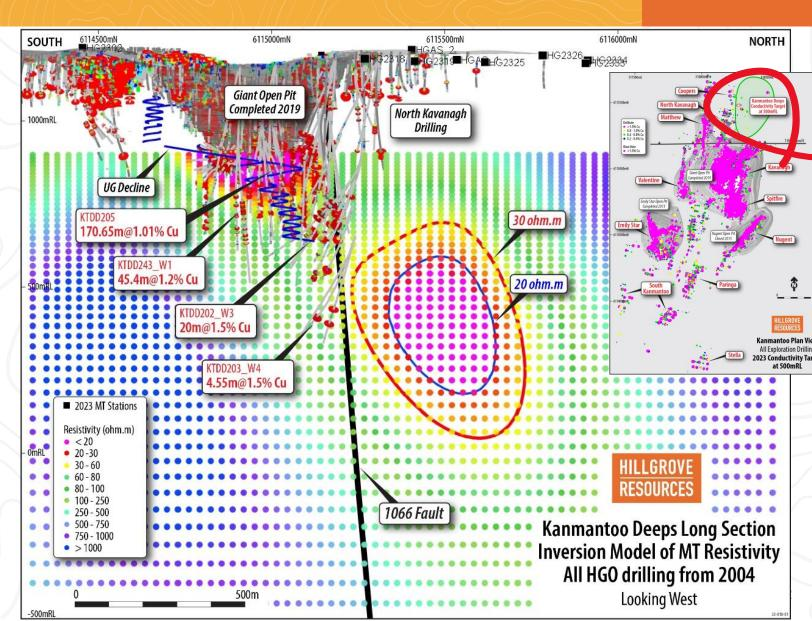
- √ 17m @ 3.6% Cu, 0.6g/t Au from 144m downhole (KTRC954)
- √ 14m @ 2.8% Cu, 0.3g/t Au from 123m downhole (KTRC866);
- ✓ Mineralisation occurring over100m down dip and still open.
- ✓ Immediately adjacent to Emily Star with potential to share underground development infrastructure.






GAME CHANGER - KANMANTOO DEEPS

- ✓ Large low resistivity (high conductivity) anomaly coincident with magnetic and gravity highs.
- ✓ Very similar geophysical signature to the main Kanmantoo zone.
- ✓ Potential extension of the Kanmantoo mineral system that has been offset down fault.
- ✓ Within 400m of the underground decline that is being developed.




SPARE CAPACITY TO RAMP UP COPPER PRODUCTION...

- ✓ 3.6Mtpa processing plant only ~40% utilised.
- ✓ Mineralised zones generally characterised by high grade core with lower grade halo.
- ✓ As price moves up, Hillgrove can quickly respond by widening stopes to present more ore to the process plant that has ample capacity to quickly convert to copper and cash.
- ✓ Highly leveraged to copper price.




...AND CONVERT EXPLORATION SUCCESS

- ✓ Latent capacity enables Hillgrove to convert exploration success to copper with no processing capex.
- ✓ Increase in annual copper production reduces AISC.
- ✓ Majority of operational costs are fixed in nature so any additional copper is high margin and has outsized impact to cash flow.
- ✓ Plant capacity > 30ktpa.



FIRST COPPER PRODUCTION IS JUST THE BEGINNING



- ✓ Transitioning from Explorer to
 Producer on schedule and in line
 with costs demonstrates
 Hillgrove's capability to deliver.
- ✓ Kanmantoo is limited by the extent of drilling with all on-lease mineral zones remaining open down dip and along strike.
- ✓ Next Steps: increasing mine life and annual throughput.



REFERENCES

All exploration drill results, exploration information and Mineral Resource Estimates have previously been reported to the ASX by Competent Person at the time. The results reported herein are reported in the form and context of the original ASX releases. Refer http://www.hillgroveresources.com.au/announcements

- 20 Jun 2019 Drilling of Kanmantoo Cu-Au Deeps to Commence
- 27 Sep 2019 Kanmantoo South Hub Cu-Au Growth Opportunity
- 10 Oct 2019 Excellent Drill Results from Kanmantoo Cu-Au Deposit
- 31 Oct 2019 Maiden Kavanagh Underground Mineral Resource Estimate
- 5 Nov 2019 Additional Information to Maiden Kavanagh Underground
- 2 Jun 2020 Underground Drilling Program Recommences
- 11 Aug 2020 Excellent Gold Recoveries from Kanmantoo
- 3 Sep 2020 Drilling Expands Cu-Au Footprint at Kanmantoo Underground
- 7 Dec 2020 Updated Kanmantoo Underground Mineral Resource Estimates
- 3 May 2021 Drilling Confirms Down-Dip Cu-Au Mineralisation at Kanmantoo
- 6 May 2021 Hillgrove Hits 170m of Copper Mineralisation at Kanmantoo
- 24 May 2021 Hillgrove Awarded Two Exploration Grants by SA Government
- 26 Aug 2021 New Gold Discovery Confirmed at Stella
- 1 Sep 2021 Hillgrove Hits 166m of Copper Mineralisation at Kanmantoo
- 21 Mar 2022 Multiple High-Grade Intersections within a Broader +100 metre Zone of Copper Mineralisation
- 28 Apr 2022 First Underground Drilling Platform Established
- 6 May 2022 Nugent Copper Gold Zone Delivers Excellent Results Amended
- 11 May 2022 Updated Kavanagh Mineral Resource Estimate
- 26 Jul 2022 Updated Nugent Mineral Resource Estimate
- 8 Aug 2022 Spitfire Drilling Results
- 27 Feb 2023 Updated Economic Assessment Expands Mine Life
- 2 Mar 2023 \$39m Institutional Placement and SPP for Kanmantoo Restart
- 14 Mar 2023 Mine Extension Drilling to Commence at Kanmantoo
- 17 Mar 2023 Works for Kanmantoo Copper Mine Restart Now Underway
- 23 Mar 2023 Kanmantoo Exploration Target Update
- 19 Jun 2023 Kanmantoo Positive Investment Decision
- 3 Jul 2023 Emily Star Drilling Results
- 28 Aug 2023 Step Out Hole at Kavanagh Hits 45.4m @ 1.2% Cu
- 11 Oct 2023 Kanmantoo Deeps Exploration Target Update Restated
- 13 Nov 2023 Kanmantoo Underground Confirmation Drilling Results
- 12 Feb 2024 Copper Production Commences at Kanmantoo Mine
- 19 Feb 2024 Hillgrove Receives First Cash from Copper Production