

# H1 FY2024 RESULTS PRESENTATION

RPM AUTOMOTIVE GROUP LTD (ASX: RPM)

**28 FEBRUARY 2024** 



#### Overview

This document is issued by RPM Automotive Group Limited ACN 002 527 906 RPM ("RPM Automotive" or "RPM") on 28 February 2024.

#### **Summary Information**

This document contains summary information about RPM Automotive and its associated and proposed associated entities and their activities as known by RPM Automotive at the date of this document. The information contained in this document is of general background and does not purport to be complete. It should be read in conjunction with RPM Automotive's periodic and continuous disclosure announcements lodged with ASX which are available at www.asx.com.au

This document is not a prospectus or other offering document under Australian or any other law. This document does not contain all of the information which would be required to be disclosed in a prospectus or other offering document. The information in this document remains subject to change without notice.

#### Not an offer

This document is for information purposes only and is not an invitation nor offer of securities for subscription, purchase or sale in any jurisdiction. This document will not be lodged with ASIC and is not approved by or registered with any regulator in any jurisdiction. This document should not be considered to be an offer or invitation or a solicitation of an offer to acquire entitlements or New Shares or any other financial products and neither this document nor any of its contents will form the basis of any contract or commitment.

#### Forward looking statements

This document may contain certain forward looking statements Forward looking statements can generally be identified by the use of forward looking words such as ' anticipate', 'believe', ' expect', 'project', 'forecast',' estimate', 'likely', 'intend',' should',' will',' could',' may',' target', and other similar expressions within the meaning of securities laws of applicable jurisdictions, and include statements regarding outcome and effects Indications of, and guidance or outlook on future earnings, distributions or financial position or performance are also forward looking statements. These forward looking statements have been made based upon RPM's expectations and beliefs concerning future developments and their potential effect upon RPM (and its controlled entities) and are subject to known and unknown risks and uncertainties which are, in many instances, beyond RPM's control, and may involve significant elements of subjective judgement and assumptions as to future events which may or may not be correct. No assurance is given that future developments will be in accordance with RPM's expectations.

Actual results could differ materially from those expected by RPM and RPM assumes no obligation to update any forward-looking statements or information.

#### Not advice or recommendation

The information set out in this document does not constitute or purport to be a securities or other recommendation by RPM or any other person and has been prepared without taking into account the objectives, financial situation or needs of any recipient or other person. The information in this document does not constitute financial product advice (nor investment, taxation or legal advice).

Before making an investment decision, investors should consider the appropriateness of the information having regard to their own objectives, financial situation or needs and seek appropriate advice applicable to them in their jurisdiction. An investment in RPM is subject to investment risk including possible loss of income and principal invested.



## AGENDA

ABOUT RPM • Clive Finkelstein	4
H1 FY24 KEY DRIVERS • Guy Nicholls	7
FINANCIAL REVIEW <ul> <li>Rebecca Payne</li> </ul>	11
OUTLOOK • Guy Nicholls	15
<b>Q&amp;A</b>	17





# **ABOUT RPM**



### **ABOUT RPM - FOUR COMPLEMENTARY DIVISIONS**

REPAIRS       Commercial & Industrial         Tyre and auto       Service centres	Image: NotestimeMotorsportCertified race safety wear, suits and helmets	<image/> <text></text>	WHEELS       Image: Constraint of the set of the
Retail	Retail	Retail & Wholesale	Wholesale
<ul> <li>Retail sales, wheel and tyre repairs, and roadside assist to commercial vehicles nationwide</li> <li>Services both commercial &amp; industrial (including fleet) and consumer customers</li> </ul>	<ul> <li>The sole FIA-approved racewear manufacturer in Australia under the RPM Racewear brand</li> <li>Exclusive distributor of Alpinestars, Hans Devices, Cobra Seats and Bell Motorsport Helmets</li> </ul>	<ul> <li>Well-known "best-in-class" accessory brands</li> <li>Distributed through a nationwide group of auto repair shops</li> <li>Several fleet contracts in place</li> </ul>	<ul> <li>13 exclusive, in-house brands offered across all three tyre categories (commercial, industrial and passenger)</li> <li>Exclusive mature supply chain offering distribution of quality wheels &amp; tyres at value prices</li> </ul>
36% of H1 FY24 revenue	8% of H1 FY24 revenue	23% of H1 FY24 revenue	33% of H1 FY24 revenue

## NATIONAL COVERAGE IN THE AUTOMOTIVE INDUSTRY

In brief	RPM business units offer wheels, tyres, accessories and apparel to both wholesale and retail (B2B commercial, industrial and consumer) customers	
Successful record of integration	12 strategic acquisitions since Sept 2020 - leveraging operational capability (shared services) - freeing up forward facing personnel to best serve our customers	
Scale drives operational leverage	Increasing economies of scale and margins through cross-selling expanded product ranges to different customer groups	3
Leveraging capability and footprint	Adding new products, services and customers to our uniquely independent national footprint	Contraction of
Substantial market opportunity	Highly fragmented industry ripe for consolidationdemand for services outstrips supply	



rpm



# KEY FINANCIAL DRIVERS H1 FY24

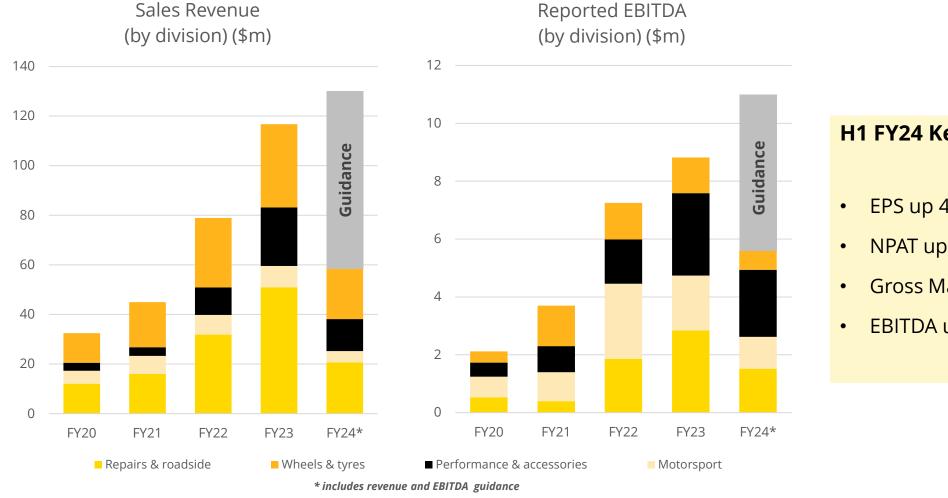


# H1 FY24 KEY FINANCIAL DRIVERS

REVENUE	H1 FY24 Group Revenue increased +2.2% to \$57 million	
GROSS MARGIN	H1 FY24 Group Gross Margin increased 420 bps to 35% to \$20 million up 16.2% on H1 FY23	
OPERATING COSTS	Operational Costs \$14.6 million, flat on H1 FY23	
EBITDA	H1 FY24 Group EBITDA \$5.4 million, 23% up on H1 FY23	
CASH FLOW	H1 FY24 Group operating cash generation \$4.2 million, (H1 FY23 - \$0.5 million)	







#### H1 FY24 Key Highlights

- EPS up 48% pcp
- NPAT up 74% pcp
- Gross Margin up 16% pcp
- EBITDA up 23% pcp



# H1 FY24 DIVERSIFIED REVENUE STREAMS

H1 FY24 Revenue, GP Margin & EBITDA (by division) ■ Revenue ■ Gross Profit ■ EBITDA \$20.7m \$20.2m \$12.9m \$7.3m \$5.4m \$5.0m \$4.5m \$2.3m \$2.2m \$1.5m \$1.1m \$0.7m REPAIRS PERFORMANCE WHEELS <u>{</u> P & ROADSIDE **MOTORSPORT** & ACCESSORIES TYRFS Retail Retail **Retail & Wholesale** Wholesale New Revolution Racegear Store Chapel Corner Tyres acquisition Focus on optimisation and Improved product range and business rationalisation recently opened in Gold Coast expanded distribution and successful integration • Sales down 9% • Sales growth of 6% • Sales Growth of 2% • Sales Growth of 2% • Gross profit margin up to 35% • Gross profit margin of 48% • Gross profit margin of 42% • Gross profit margin of 25% EBITDA margin of 7% • EBITDA margin of 14% • EBITDA margin of 18% • EBITDA margin of 6% • **RPM AUTOMOTIVE GROUP LTD (ASX: RPM)** 10



# FINANCIAL REVIEW

## H1 FY24 PROFIT AND LOSS STATEMENT

#### H1 FY24 Key Highlights

- Revenue growth of 2.2% in line with expectations and auto market conditions
- Gross margin improvement from improved procurement and scaled network
- Operating costs flat demonstrating benefits of optimisation program and operating leverage
- Record half NPAT with stronger 2H expected
- EPS of 1.13c up 48% on pcp

P&L - A\$ millions	1H FY24	1H FY23	% chg
Revenue	56.9	55.7	2%
Cost of goods sold	-37.0	-38.6	-4%
Gross profit	19.9	17.1	16%
Gross profit %	35%	<b>31%</b>	14%
Operating expenses	-14.6	-14.5	0%
Other income	0.1	1.8	-97%
EBITDA	5.4	4.3	23%
EBITDA %	9.4%	7.8%	21%
Depreciation and amortisation	-1.8	-1.7	7%
Finance costs	-0.9	-1.1	-21%
Profit before tax	2.7	1.5	73%
Income tax expense	-0.5	-0.3	71%
Profit after income tax	2.2	1.2	74%
Earnings per share (cents)	1.13	0.76	<b>48%</b>



### H1 FY24 CASH FLOW STATEMENT

### H1 FY24 Key Highlights

- Net cash from operations improved materially following renewed focus on working capital management
- Investing activities included the purchase of Chapel Tyres in the period
- Financing activities reflected partial repayment of debt in the half

Summary cashflow, \$A millions	1H FY24	1H FY23	Variance to 1H FY23
Receipts from customers	57.0	55.4	1.6
Payments to suppliers and employees	-51.6	-54.9	3.3
Interest and other income received	0.0	0.0	0.0
Borrowing costs paid	-0.7	-0.8	0.2
Income tax paid	-0.5	-0.2	-0.3
Cash generated from operations	4.2	-0.5	4.7
Capital payment of lease liabilities	-1.8	-2.3	0.5
Net cash inflow from financing activities	-1.6	1.8	-3.4
Net cash flow for the half	-0.4	-2.4	2.0
Cash and cash equivalents at end of half	4.0	4.6	-0.7



## **H1 FY24 STATEMENT OF FINANCIAL POSITION**

#### H1 FY24 Key Highlights

- Renewed focus on Working capital management with focus on collections
- Borrowings lower following partial repayment of debt
- Net debt to EBITDA at 2x, well below banking covenants with significant headroom in the current facility

Abbreviated Statement of Financial Position, A\$ millions	1H FY24	1H FY23	Movement	% chg
Cash and cash equivalents	4.0	4.4	-0.4	-9%
Trade and other receivables	16.8	18.1	-1.3	-7%
Inventories	28.0	25.1	2.8	11%
Other assets	2.3	2.1	0.3	13%
Deferred tax assets	1.6	1.2	0.3	25%
Property, plant and equipment	9.0	7.5	1.5	20%
Right of use assets	8.5	8.7	-0.2	-3%
Intangible assets	41.1	38.9	2.1	5%
Total assets	111. <mark>2</mark>	106.1	5.1	5%
Trade and other payables	13.9	13.5	0.4	3%
Lease liabilities	9.2	9.4	-0.2	-2%
Borrowings	30.9	32.0	-1.1	-3%
Deferred acquisition payment	4.0	1.8	2.2	126%
Tax liabilities	1.5	1.5	0.0	-1%
Other liabilities	3.3	3.1	0.2	6%
Total liabilities	62.6	61.1	1.5	2%
Net assets	48.5	45.0	3.6	8%
Net debt*	21.1	13.4	7.8	58%
Net debt / EBITDA	2.0	1.5	0.4	28%

\* Net Debt Calculation can be found on page 8 of the Appendix 4D




# OUTLOOK

#### RPM AUTOMOTIVE GROUP LTD (ASX: RPM)

U <sup>-</sup>	TLC	)0	K
			K
U.			

 $\mathbf{O}$ 

GUIDANCE	<ul> <li>FY24 Group revenue expected to exceed \$130 million</li> <li>FY24 Group EBITDA range \$11 to 13 million</li> </ul>
PRODUCT EXPANSION	• Continuing product expansion in our retail divisions and to better service our customers
GEOGRAPHIC	<ul> <li>Growth in wholesale division from expansion in VIC and organic growth in NSW &amp; QLD</li> </ul>
OPERATIONS	• Focus on integration of acquisitions, inventory management and exceptional customer service
TYRE RECYCLING PROJECT	<ul> <li>Implementation of our Tyre Recycling Strategy in FY25</li> <li>Initial investments of \$250,000 in H1 FY24</li> </ul>



#### 



# Q & A



# APPENDIX

## THREE CORE STRATEGIES TO BETTER SERVICE OUR CUSTOMERS



**Vertical integration** 

### **Strategic initiatives**

- Identify complementary businesses to unlock synergies through cross selling and leveraging existing infrastructure
- Geographic expansion across Australia – both retail and wholesale
- Leverage existing wholesale platform by implementing tyre recycling strategy

- Capitalise on in house design capability to bring new products to market
- Capitalise on existing supply chain capability
- Use network footprint to distribute planned products
- Premium products at value prices has appeal to both consumers and commercial users



### **Operating leverage**

- Consolidate brands to maximise brand awareness at the state and national level
- In-fill existing network with products
- Invest in systems and analytics to drive cross selling
- Use economies scale to deliver improved margin



### **EXPERIENCED BOARD OF DIRECTORS & MANAGERS**



LAWRENCE JAFFE **NON-EXECUTIVE CHAIRMAN** 



**CLIVE FINKELSTEIN CEO/MANAGING DIRECTOR** 



#### **GRANT CARMAN** NON-EXECUTIVE DIRECTOR

Chartered accountant with over 30 years of experience in corporate finance and the Australian Capital Markets

Held senior executive positions for and acted as a corporate adviser to a large number of Australian and international companies in the financial services, automotive, pharmaceuticals, wholesale distribution, manufacturing, services, resources, technology, and telecommunications sectors



**GUY NICHOLLS** 

**COO/EXECUTIVE DIRECTOR** 

Guy was previously the CEO of Ryco Group, a business unit of ASX 200-listed GUD Holdings (ASX:GUD), and also held senior executive roles at NYSE-listed Genuine Parts Company, known locally as Repco and Napa Autoparts.



#### **REBECCA PAYNE CHIEF FINANCIAL OFFICER**

Rebecca is a qualified chartered accountant with over 20 years' experience in Senior Financial Advisory positions, having worked in multiple industries including the automotive sector and joins RPM from a very respected multi-national Truck Manufacturer.

Rebecca has extensive experience in the auto industry and has managed large teams in multi-entity organisations.

Co-founder of RPM

Previously CEO and Managing Director of RPM Australasia until 2015 and stepped down when the company sold off its largest division. He remained on as Non-Executive Chairman until the company listed on the ASX.

Strong financial background in private equity, mergers and acquisitions.

A significant shareholder in RPM

Co-founder of RPM

Over 25 years' experience in the automotive sector, having built, managed and sold companies including a parts and accessories manufacturer and wholesaler and a 4WD franchise group

Automotive experience spans international markets. manufacturing, development, wholesale, retail and franchising

A significant shareholder in RPM

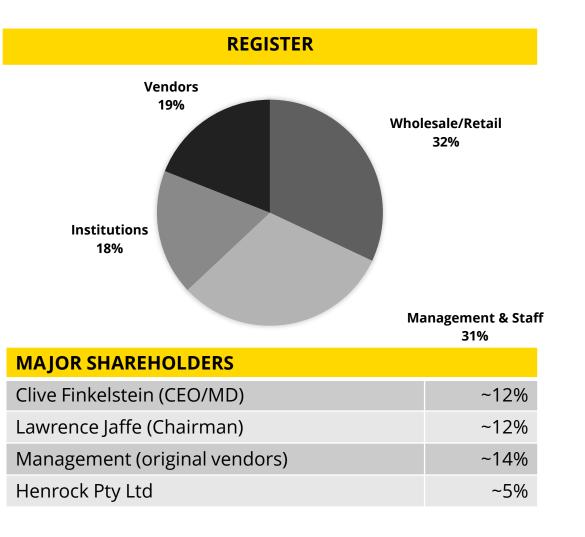


### **CORPORATE SNAPSHOT**

CAPITAL STRUCTURE – 27 FEBRUARY 2024	
Shares on Issue	196m
Options (Exp.03/24 @ \$0.435)	6m

	·
Share Price	\$0.080
Market Capitalisation	\$15.72m







# MEDIA & INVESTORS E: INVESTORS@RPMGROUP.NET.AU

RPM AUTOMOTIVE GROUP LTD (ASX: RPM)

www.rpmgroup.net.au