

# H1FY24 RESULTS PRESENTATION

Gratifii Limited (ASX: GTI) February 2024

## Disclaimer

All currency amounts in this presentation are in Australian Dollars (AUD).

This presentation has been prepared by Gratifii Limited (ABN 47 125 688 940) ("Gratifii"). Each recipient of this presentation is deemed to have agreed to accept the qualifications, limitations and disclaimers set out below.

This presentation contains summary information about Gratifii and its activities which is current as at the date of this presentation. No member of Gratifii, its subsidiaries or respective directors, officers, employees, advisers or representatives (each a "Limited Party") makes any representation or warranty, express or implied, as to the accuracy, reliability or completeness of the information contained in this presentation, including any forecast or prospective information. This presentation should be read in conjunction with the Company's Annual Report, market releases and other periodic continuous disclosure announcements, which are available at <a href="https://www.asx.com.au">www.asx.com.au</a>.

This presentation is not a prospectus, product disclosure statement or any other disclosure or offering document under Australian law (and has not been, and will not be, lodged with the Australian Securities and Investments Commission) or any other law. The distribution of this presentation outside Australia may be restricted by law. Any recipient of this presentation who is outside Australia must seek advice on and observe any such restrictions. This presentation may not be reproduced or published, in whole or in part, for any purpose without the prior written permission of Gratifii. This presentation does not constitute an offer to sell, or a solicitation of an offer to buy, any shares in the United States or in any other jurisdiction in which such an offer would be illegal.

This presentation contains certain "forward-looking statements" about Gratifii and the environment in which Gratifii operates. Forward-looking statements often include words such as "may", "anticipate", "expect", "intend", "plan", "believe", "continue" or similar words in connection with discussions of future operating or financial performance. The forward-looking statements included in this presentation involve subjective judgement and analysis and are subject to significant uncertainties, risks and contingencies, many of which are outside the control of, and are unknown to, Gratifii and each Limited Party. Actual future events may vary materially from the forward-looking statements and the assumptions on which those statements are based.

Given these uncertainties, you are cautioned to not place undue reliance on such forward-looking statements.

Certain market and industry data included in this presentation has been obtained from public filings, research, surveys or studies conducted by third parties, including industry and general publications, and has not been independently verified by Gratifii. Gratifii cannot warrant or quarantee the accuracy or completeness of such information.

This presentation is a general overview only and does not purport to contain all the information that may be required to evaluate an investment in Gratifii. The information in this presentation is provided personally to the recipient as a matter of interest only and has been prepared without taking into account the objectives, financial situation or needs of prospective investors. It does not amount to an express or implied recommendation with respect to any investment in Gratifii, nor does it constitute financial, legal, tax, investment or other advice or a recommendation to acquire Gratifii shares

The recipient, intending investors and respective advisers should: a) conduct their own independent review, investigations and analysis of Gratifii and of the information contained or referred to in this presentation; and/or b) seek professional advice as to whether an investment in Gratifii is appropriate for them, having regard to their personal objectives, risk profile, financial situation and needs.

Except insofar as liability under any law cannot be excluded, neither Gratifii nor any Limited Party shall have any responsibility for the information contained in this presentation or in any other way for errors or omissions (including responsibility to any persons by reason of negligence).





# POWERING LOYALTY SILOES

#### WELCOME TO THE GRATIFII GROUP!

Best-in-class loyalty platform for a smarter, faster customer experience, combined with exciting curated rewards at best in market pricing, and delivered by an experienced team with proven marketing prowess.

Together, we deliver results you'll love.

## Significant platform growth opportunity



- **✓** Leading domestic B2B loyalty management platform in ANZ
  - 17 million user accounts; trusted by over 70 major brands
    - ✓ Strong existing customer revenue growth and zero churn
      - Australian Software revenue CAGR 23% and Rewards CAGR 38% since 1H FY22



- ✓ Strengthening financial profile, continuing operations will become self-funded
  - Highly scalable 'no code' low-touch platform: able to support 2x 3x revenue growth
    - ✓ Large (\$5bn¹) and fragmented market (over 100 players) growing at 13%
      - 13% market CAGR<sup>2</sup> strengthened by prevailing cost-of-living pressures
- $\checkmark$  Significant value opportunity from further penetration of existing user base
  - ~20% penetration today vs. RACV penetration of over 50%<sup>2</sup>
- ✓ Significant value opportunity from new pricing model and low cost to serve
  - Significant revenue opportunity and low cost to serve

# #1 domestic B2B loyalty management platform in ANZ




Complete loyalty and rewards management solution


'No code' platform delivers significant competitive advantage


ISO/IEC 27001 certified



SECURITY
ISO/IEC 27001 certified































## Trusted to serve over 17 million accounts by over 70 major brands



70+ enterprise clients...









































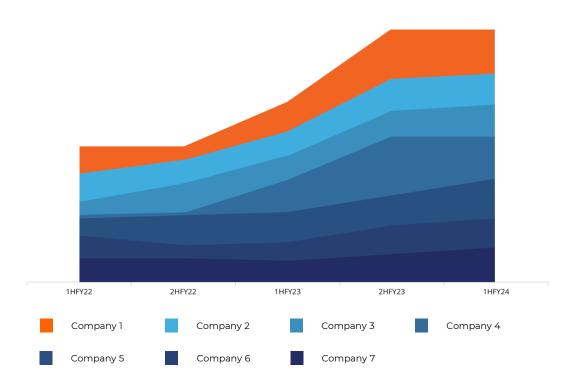




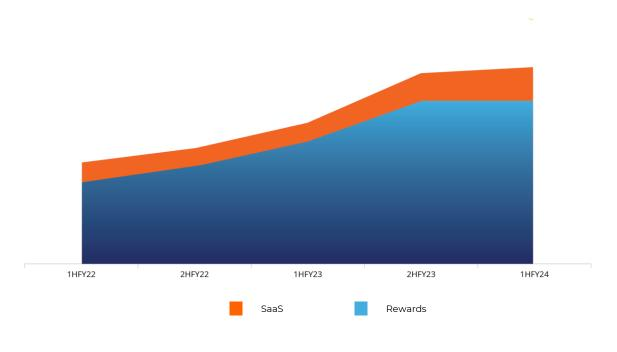
# Strong existing customer growth and zero churn



Largest clients' revenue grown at 36% CAGR<sup>1</sup>



SaaS and Services revenue 23% CAGR Rewards 42% CAGR<sup>1</sup>



## Strengthening financial profile



#### CONTINUING OPERATIONS WILL BECOME SELF-FUNDED

Highly scalable platform able to support 2x – 3x revenue growth

















#### Revenue

- Growth from existing clients
- New clients

#### Margin

- Clients taking whole solution
- Economies of scale
- Marginal cost base increase

#### **Clients & Users**

- Currently integrating significant contracts
- Numerous late-stage negotiations to be converted
- Pipeline of paid projects with existing clients building

#### **R&D Expenditure**

 Substantial build for RACV able to be leveraged for new customers

# Large and fragmented market growing at 13% CAGR



Gratifii serves a wide range of industries seeking to create a stronger connection with their customer base.

Demand is strengthened by cost-of-living pressures.

\$5B

Australian loyalty management market<sup>1</sup>

13%

Market growth CAGR 2017 - 2027<sup>1</sup>

>100

Australian loyalty management market participants<sup>1</sup> **\$27B** 


forecast size of global loyalty management market by 2026<sup>2</sup>





















# Significant value opportunity from new pricing model and low cost to serve

	Loyalty Platform Rewards		
Typical onboarding costs:	Low		
Fees earned:	SaaS & Service fees	Margin on rewards	
Typical revenue per client:	\$150k - \$750k p.a.	~\$1.0m - \$5m p.a.	
Typical margin:	50%+	15-17%	

# New pricing model presents significant revenue opportunity

- SaaS fees
- Service fees
- Margin on rewards

## Target average margin of 20-22%


Every dollar of SaaS revenue currently generates on average over 5x revenue in Rewards

Note: (1) Illustrative pre-tax



# H1 FY24 RESULTS

Gratifii Limited (ASX: GTI) February 2024



#### **Transformational 3-year contract with RACV**


 Contract expected to generate ~\$8.8m in additional revenue during calendar 2024\* and represents Gratifii's largest SaaS contract to date. Contract anticipated to deliver ~\$13.0m revenue in calendar 2025\*

#### **Record client integrations delivered**

 Multiple client projects successfully delivered during the year namely, Meat & Wine Co, Italian Street Kitchen, Cornerstone Health, Niterra, FAB Group, Spark, Datacom, Synergy.

#### **Closure of South African operations**

 Closure due to legislative changes affecting operating conditions. Although it has had some impact in 1HFY24, it will have a minimal impact on Gratifii's future revenue/earnings.



- Added over 400,000 active users to platform during the half
- RACV phases 1&2 built and delivered
  - Member access to Neat Ideas content completed
- Key client projects supported:
  - Niterra
  - FAB Group
  - Mitsubishi Heavy Industries
- Cornerstone Health
- Seagrass Boutique Hospitality
   Group

- Zero client churn
- Invested in robust infrastructure and attained ISO 27001

\*by number of accounts

## FINANCIAL SUMMARY H1 FY24



#### **Growth and investment were the focus in H1 FY24**

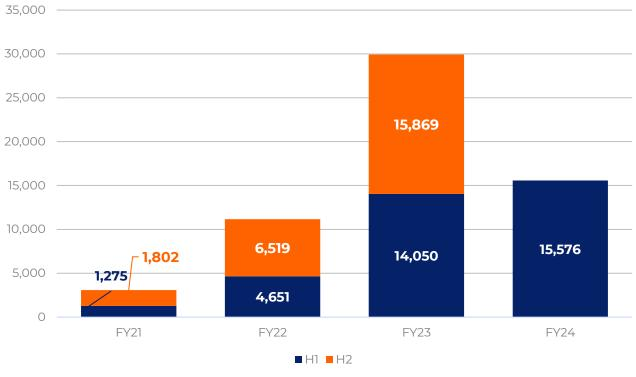
H1 FY24 Revenue	Gross Profit	Cash at end of H1	Individual Client Accounts	New Enterprise Client Accounts Added	Shares On Issue 1,37M Share Price
\$15.6m	<b>\$2.4m</b>	\$693,000	<b>1</b> +5%	700,000+	\$0.0081
+11% v H1 FY23	-8% v H1 FY23		> 17m		Market Cap \$10.95M <sup>1</sup>

1. As at 26 February 2024.



### HALF YEAR REVENUE (\$'000)

- H1 growth impacted by planned closure of South African Operations
- H2 expected to be stronger with RACV and RAA getting to scale





- Revenue growth and Gross Profit were driven by revenue mix and new enterprise contracts offset by the planned closure of South African operations
- Operating costs increased due to higher depreciation, amortisation and employment costs following Hachiko acquisition and continued SaaS platform development

## **H1 FY24 Financial Highlights**

	H1 FY24	H1 FY23	Change
Ordinary Revenue	\$15.58m	\$14.05m	<b>1</b> 11%
Gross Profit	\$2.41m	\$2.62m	▼ 8%
Employments Costs	(\$2.00m)	(\$2.34m)	<b>▲</b> 14%
Corporate Admin	(\$1.32m)	(\$1.39m)	<b>▲</b> 5%
Other	\$0.09m	\$0.10m	<b>▼</b> 15%
EBITDA*	(\$0.82m)	(\$1.01m)	<b>18</b> %



# HIFY24 RESULTS

# OUTLOOK

Gratifii Limited (ASX: GTI) February 2024

## Outlook - H2FY24 & Beyond



#### **Operating Cashflow Positive in 1QFY25**

- Delivery of phase 3 of RACV contract H2FY24
- Increased scale from Club Connect contract in H2FY24
- Increased customer penetration and new logo wins

Whilst some delays have occurred with the RACV project, both Gratifii and RACV are still confident of achieving \$8.8m of incremental annualised revenue from the launch date.

#### Reducing operating expenses ~\$600k p.a.

• **Technology efficiencies**: Moving all parts of the business to Mosaic will reduce 3<sup>rd</sup> party licence and support fees by approx. ~\$600k (annualised)

#### Reducing recurring Capex spend ~\$1.5m.

• **R&D milestones**: Investment to reduce outsourced development from \$3.0m to \$1.5m p.a. in FY25 upon delivery of final core Mosaic module for RACV



# POWERING LOYALTY SUCESS

#### **WELCOME TO THE GRATIFII GROUP!**

Best-in-class loyalty platform for a smarter, faster customer experience, combined with exciting curated rewards at best in market pricing, and delivered by an experienced managed services team with proven marketing prowess.

Together, we deliver results you'll love.



# HI FY24 RESULTS

## APPENDICIES

Gratifii Limited (ASX: GTI)
February 2024





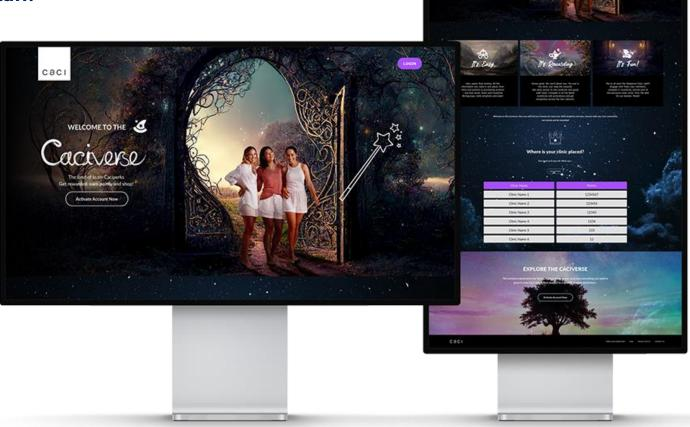
The flexibility and ongoing development of the Mosaic platform was one of the reasons we went with Gratifii. We've looked at other systems for other projects and you feel like you're having to compromise on things, but I feel we haven't had to do that here.


Emily, Product and Customer Strategy Manager FAB Group (Jan 2024)

### **Successful H1FY24 client implementation**

 Delivered our Mosaic platform to 72 franchise businesses

 Developed the look and feel together with the client for access by their 300 staff.





## **During H1 FY24 we delivered for our clients:**

Client	Sector	Members	Deliverable
ClubConnect	Auto clubs	Up to 3.7 million potential additional auto club members*	<ul><li>✓ Platform API</li><li>✓ Rewards content</li></ul>
RAA	Auto club	800,000 members	<ul><li>✓ Rewards platform</li><li>✓ Rewards</li></ul>
RACV	Auto club	Added 300,000 affiliate members	<ul><li>✓ Enterprise software</li><li>✓ Design services</li><li>✓ Rewards</li></ul>

<sup>1.</sup> Source: Australian Automobile Association: <a href="https://www.aaa.asn.au/pages/who-we-are/">https://www.aaa.asn.au/pages/who-we-are/</a>.



## **During H1 FY24 we delivered for our clients:**

Client	Sector	Members	Deliverable
SEAGRASS BOUTIQUE HOSPITALITY GROUP	Hospitality	15,000	<ul><li>✓ Enterprise Software</li><li>✓ Design Services</li></ul>
© cornerstone <b>health</b>	Health & wellness	325,000	<ul><li>✓ Enterprise Software</li><li>✓ App design</li></ul>
snap 24/7 fitness	Health & wellness	250,000	<ul><li>✓ Rewards Platform</li><li>✓ Rewards</li></ul>
<b>FAB</b> GROUP	Health & wellness	72 franchises 300 employees 3 separate brands	<ul><li>✓ Enterprise Software</li><li>✓ Design Services</li></ul>



# H1 FY24 AWARDS AND CERTIFICATIONS



AFR Fast 100 list 3<sup>rd</sup> place in 2023



Deloitte Tech Fast 50 2023 Finalist



SECURITY ISO/IEC 27001 certified



Carbon neutral certified business operations