

30 April 2024

# **AYT QUARTERLY ACTIVITIES REPORT**

Austin Metals Limited (ASX: AYT, "Austin Metals", "the Company") is pleased to provide the following summary of its activities for the three (3) months ending 31 March 2024 (Period) and events subsequent.

#### **Ashburton Copper-Gold Project**

During the December quarter, the Company entered into a binding agreement (Agreement) with Gardner Mining Pty Ltd (ACN 130 634 785) (Gardner) to acquire the Ashburton Copper-Gold Project (Ashburton CGP) in WA.

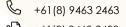
On 15 April 2024, Austin Metals confirmed that it had received overwhelming shareholder support for the acquisition of the high-grade Copper Gold Project. The Company is progressing settlement process of the Acquisition along with monies raised from tranche 2 of the placement also approved by shareholders (including director participation of \$234,000) and issue attaching options to Placement<sup>1</sup> and Prospectus<sup>2</sup> participants. This is anticipated to complete in early May.

The Ashburton Project comprises eight granted exploration tenements and one granted prospecting license covering ~510 km<sup>2</sup> and is located on Ashburton Downs Station, ~75 km SW of Paraburdoo (Figure 1) in the Pilbara Region of Western Australia.

A potentially very large alteration system has already been identified with significant areas of outcropping hydrothermal alteration and quartz veining. Initial results show the Project is highly prospective with rock chip sampling and trenching completed returning some spectacular high grade results, including<sup>3</sup>:

- 9.7g/t Gold and 8.6% Copper (rock chip)
- 4.0g/t Gold and 7.3% Copper (rock chip)
- 14.7% Copper (rock chip)
- 8.6% Copper (rock chip)
- 12m @ 12.5g/t Au and 1.7% Cu (trench)
- 13m @ 4.1% Cu and 0.3g/t Au (trench)
- 70.1% Lead and 198g/t Silver

 $<sup>^3</sup>$  Refer ASX release dated 1 March 2024 - MORE SPECTACULAR GRADES RETURNED FROM ROCK CHIP SAMPLING



Level 3, 88 William Street,

Refer ASX release dated 11 December 2023 - 12m at 12.5g/t Au & 1.7% Cu at Surface in New Cu-Au Project

<sup>&</sup>lt;sup>2</sup> Refer Prospectus dated 21 December 2023





### **Project Activities**4

The Company has been conducting research and compilation of historical exploration data during the quarter, to aid in target generation across the project area.

Further geological mapping and geochemical sampling is planned to occur in May, 2024, as a precursor to trenching and initial drill testing of high-priority target areas.




Figure 1. (Top left) Sample AB402 showing malachite with 9.0g/t Au and 8.6% Cu. (Top Right) Sample AB404 showing malachite in oxidised siltstone with 4.0g/t Au and 7.3% Cu.

## Next Steps of the Ashburton Project

The following work programs are currently underway to assist with target generation and the planning of a maiden drilling program:

- Detailed mapping and geochemical sampling at the Donnelly's Prospect
- Reconnaissance mapping and geochemical sampling of the broader project area
- Review of geophysics and remote sensing datasets
- Research and interpretation of historical exploration data

# Placement and SPP

On 29 January 2024 the Company announced that the share purchase plan closed, and the total number of securities issued via a Share Purchase Plan (SPP) was 58,316,694 Shares and 29,158,363 Options for a total amount of \$349,900 raised. The Placement also raised a total of \$1,266,000 in the first tranche which settled on 15 December 2023. The second tranche of the placement to raise a further \$234,000 from Director investment was approved at the general meeting of shareholders on 15 April 2024.

# **Austin Project**

During the previous quarter, the Company has been undertaking research and interpretation of historical exploration data relating to the Austin Gold Project ("Austin"). Austin is directly adjacent to the east of the Cue Gold Project which was acquired in 2023 by Ramelius

<sup>&</sup>lt;sup>4</sup> Refer ASX release dated 1 March 2024 - MORE SPECTACULAR GRADES RETURNED FROM ROCK CHIP SAMPLING







Resources Limited (RMS) for circa \$210 million, via a takeover of Musgave Minerals Limited (MGV).

Following completion of the data compilation and interpretation, Company geologists will conduct further mapping and geochemical sampling as a precursor to further drill-testing of priority target areas.

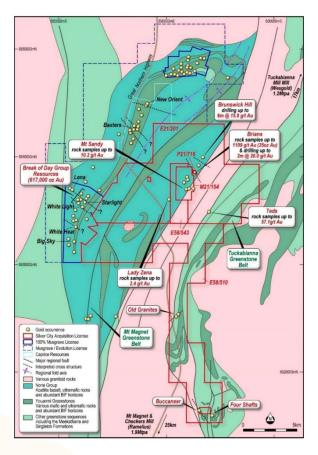


Figure 2: Greenstones of the Murchison Region showing the location of Austin Metals highly prospective tenure in close proximity to Musgrave Minerals and Westgold

#### **Broken Hill**

Austin Metals has continued target generation and exploration planning works for the Broken Hill Project throughout the quarter.

#### **Corporate Activities**

Pursuant to Section 6 of Appendix 5B, the Company paid \$18k in director fees, superannuation and wages to the board of Austin Metals. The \$93k of outflows from operating activities and \$155k of outflows from exploration & evaluation investing activities during the March quarter (refer Item 1.2 & 2.1 of the Appendix 5B) predominantly comprised of:

- Desktop review, analysis and reporting
- Technical consulting fees including consultant geologists
- Tenement administration, management and reporting
- Corporate, Accounting, Listing, Due Diligence and Legal expenses





# **Current Capital Structure**

Number of shares	Class of security
1,285,191,349	Ordinary
8,750,000	Unlisted Options (Company officers)
8,500,000	Performance Rights
29,158,363	Unlisted Options (Placement and SPP)

## **Tenement Schedule**

			Grant			Area
Project	Tenement	Tenement Holder	Date	Expiry Date	Blocks	(sq km)
Tindery	EL 8579	Austin Metals Limited	26/05/2017	26/05/2023	47	141
Wellington	EL 8971	Austin Metals Limited	23/04/2020	23/04/2026	71	213
	EL 7300	Austin Metals Limited	23/02/2009	23/02/2026	18	54
	EL 8020	Austin Metals Limited	23/11/2012	23/11/2023	6	18
	EL 8075	Austin Metals Limited	15/04/2013	15/04/2022	40	120
	EL 8077	Austin Metals Limited	15/04/2013	15/04/2022	23	69
Dustan	EL 8078	Austin Metals Limited	15/04/2013	15/04/2022	36	108
Broken Hill	EL 8236	Austin Metals Limited	11/02/2014	11/02/2026	4	12
	EL 8333	Austin Metals Limited	17/12/2014	17/12/2023	5	15
	EL 8495	Austin Metals Limited	22/12/2016	22/12/2024	5	15
	EL 8685	Austin Metals Limited	23/01/2018	23/01/2024	2	6
	EL 8862	Austin Metals Limited	17/06/2019	17/06/2025	8	24
	EL 8863	Austin Metals Limited	17/06/2019	17/06/2025	29	87
Tallering	E59/2455	Austin Metals Limited	1/07/2021	30/06/2026	47	141
Austin	E58/510	Gardner Tenements Pty Ltd*	31/05/2018	30/05/2023	26	78
Austin	E58/543	Gardner Tenements Pty Ltd*	1/07/2019	30/06/2024	3	9
Austin	E21/201	Gardner Tenements Pty Ltd*	13/08/2019	12/08/2024	31	93
Austin	M21/154	Gardner Tenements Pty Ltd*	20/01/2010	19/01/2031	488	5
Austin	P21/716	Gardner Tenements Pty Ltd*	8/04/2014	7/04/2022	8	0

<sup>\*</sup>Austin Project JVA





Joint Operations	Percentage interest
Austin Metals Farm In and Joint Operation Agreement	
EL 7300	85%
EL 8075	75%
Austin Metals Broken Hill Project Sale Agreement – Variscan Mines Limited	
ELs 8236 and 8075	75%
Agreement relating to EL 8078 (Yalcowinna – formerly Ziggys EL 6036 and Euriowie 7319) with Eaglehawk Geological Consulting Pty Ltd	
EL 8078 (Eaglehawk has an 8% interest in this EL)	92%
Broken Hill Base Metals Project with Impact Minerals Limited*	
EL 7390	0%
Austin Metals JO with CBH	
EL 8495	75%
EL 8236	75%
EL 8075	75%
EL 8862	75%
EL 8863	75%
Joint Ventures	
Joint Venture with Gardner Mining Pty Ltd (Gardner Tenements Pty Ltd)	80%

#### References:

This announcement has been authorised by the Board of Directors of Austin Metals Limited.

#### **Contact details**

Sonu Cheema (Director and Company Secretary)

Ph: +61 (8) 9463 2463 Fax: +61 (8) 9463 2499

Email: info@austinmetals.com.au

#### **About Austin Metals**

Austin Metals Limited (AYT) is a base and precious metals explorer focused on the prolific mining districts of Broken Hill, the Cobar Basin and the Lachlan Fold Belt of New South Wales, Australia. AYT's flagship Austin Gold Project is located in the highly prospective Murchison greenstone province of Western Australia, directly adjacent to the Cue Gold Project owned by Musgrave Minerals Limited (ASX:MGV), which includes the high grade Break of Day Deposit and Starlight discovery. The Company has also secured a significant ground holding of the Tallering Greenstone belt in the prolific Murchison gold mining region of Western Australia located 150 km south of the Golden Grove deposit.

#### CAUTION REGARDING FORWARD LOOKING INFORMATION

This document contains forward looking statements concerning Austin Metals Limited. Forward-looking statements are not statements of historical fact and actual events and results may differ materially from those described in the forward-looking statements as a result of a variety of risks, uncertainties and other factors. Forward-looking statements are inherently subject to business, economic, competitive, political and social uncertainties and contingencies. Many factors could cause the Company's actual results to differ materially from those expressed or implied in any forwardlooking information provided by the Company, or on behalf of, the Company. Such factors include, among other things, risks relating to additional funding requirements, metal prices, exploration, development and operating risks,

<sup>&</sup>lt;sup>1</sup>Austin Metals Announcements – Refer Compliance Statement

<sup>&</sup>lt;sup>2</sup>Musgrave Minerals Ltd. 11 November 2020. Break of Day High Grade Mineral Resource Estimate.

<sup>&</sup>lt;sup>3</sup>Wesgold Resources Limited Annual Report 2020.

<sup>&</sup>lt;sup>4</sup>Ramelius Resources Annual Report 2020.





competition, production risks, regulatory restrictions, including environmental regulation and liability and potential title disputes. Forward looking statements in this document are based on Austin Metal's beliefs, opinions and estimates of Austin Metals as of the dates the forward-looking statements are made, and no obligation is assumed to update forward looking statements if these beliefs, opinions and estimates should change or to reflect other future development.

#### **COMPETENT PERSONS STATEMENT**

The information in this announcement that relates to Exploration Results is based on and fairly represents information and supporting documentation prepared by Mr Paul L'Herpiniere. Mr L'Herpiniere is a Director of Austin Metals Limited and a member of the Australian Institute of Geoscientists. Mr L'Herpiniere has sufficient experience relevant to the styles of mineralisation and types of deposits which are covered in this announcement and to the activity which they are undertaking to qualify as a Competent Person as defined in the 2012 edition of the 'Australasian Code for Reporting of Exploration Results, Mineral Resources and Ore Reserves' ("JORC Code"). Mr L'Herpiniere consents to the inclusion in this announcement of the matters based on his information in the form and context in which it appears.

#### ASX Listing Rules Compliance Statement

In preparing the Quarterly Activities report for the period ended 31 March 2024 and subsequent period, the Company has relied on the following ASX announcements.

ASX Announcement	15 April 2024	Exciting High Grade Copper Gold Project Acquisition Approved
ASX Announcement	1 March 2024	MORE SPECTACULAR GRADES RETURNED FROM ROCK CHIP SAMPLING
ASX Announcement	29 January 2024	COMPLETION OF SHARE PURCHASE PLAN
ASX Announcement	21 December 2023	Prospectus
ASX Announcement	19 December 2023	Geophysics Shows an Additional 16km of Copper Gold Strike
ASX Announcement	11 December 2023	12m at 12.5g/t Au & 1.7% Cu at Surface in New Cu-Au Project

This report contains information extracted from reports cited herein. These are available to view on the website www.autinmetlas.com.au. In relying on the above ASX announcements and pursuant to ASX Listing Rule 5.23.2, the Company confirms that it is not aware of any new information or data that materially affects the information included in the abovementioned announcements or this Activities Report for this period ended 31 March 2024 and subsequent to the end of the quarter.

# Appendix 5B

# Mining exploration entity or oil and gas exploration entity quarterly cash flow report

# Name of entity

Austin Metals Limited				
ABN	Quarter ended ("current quarter")			
68 130 933 309	31 March 2024			

Consolidated statement of cash flows		Current quarter \$A'000	Year to date (9 months) \$A'000
1.	Cash flows from operating activities		
1.1	Receipts from customers	-	-
1.2	Payments for		
	(a) exploration & evaluation	-	-
	(b) development	-	-
	(c) production	-	-
	(d) staff costs	(18)	(66)
	(e) administration and corporate costs	(105)	(296)
1.3	Dividends received (see note 3)	-	-
1.4	Interest received	6	11
1.5	Interest and other costs of finance paid	-	-
1.6	Income taxes paid	-	-
1.7	Government grants and tax incentives	-	-
1.8	Other (ATO Payments / Receivables)	24	75
1.9	Net cash from / (used in) operating activities	(93)	(276)

2.	Ca	sh flows from investing activities	
2.1	Pay	ments to acquire or for:	
	(a)	entities	-
	(b)	tenements	-
	(c)	property, plant and equipment	-
	(d)	exploration & evaluation	(155)
	(e)	investments	-
	(f)	other non-current assets	-

ASX Listing Rules Appendix 5B (17/07/20)

Consolidated statement of cash flows		Current quarter \$A'000	Year to date (9 months) \$A'000
2.2	Proceeds from the disposal of:		
	(a) entities	-	-
	(b) tenements	-	-
	(c) property, plant and equipment	-	-
	(d) investments	-	-
	(e) other non-current assets	-	-
2.3	Cash flows from loans to other entities	-	-
2.4	Dividends received (see note 3)	-	-
2.5	Other (provide details if material)	-	-
2.6	Net cash from / (used in) investing activities	(155)	(627)

3.	Cash flows from financing activities		
3.1	Proceeds from issues of equity securities (excluding convertible debt securities)	350	1,532
3.2	Proceeds from issue of convertible debt securities	-	-
3.3	Proceeds from exercise of options	-	-
3.4	Transaction costs related to issues of equity securities or convertible debt securities	(23)	(23)
3.5	Proceeds from borrowings	-	-
3.6	Repayment of borrowings	-	-
3.7	Transaction costs related to loans and borrowings	-	-
3.8	Dividends paid	-	-
3.9	Other (provide details if material)	-	-
3.10	Net cash from / (used in) financing activities	327	1,510

4.	Net increase / (decrease) in cash and cash equivalents for the period		
4.1	Cash and cash equivalents at beginning of period	1,468	940
4.2	Net cash from / (used in) operating activities (item 1.9 above)	(93)	(276)
4.3	Net cash from / (used in) investing activities (item 2.6 above)	(155)	(627)
4.4	Net cash from / (used in) financing activities (item 3.10 above)	327	1,510

Consolidated statement of cash flows		Current quarter \$A'000	Year to date (9 months) \$A'000
4.5	Effect of movement in exchange rates on cash held	-	-
4.6	Cash and cash equivalents at end of period	1,547	1,547

5.	Reconciliation of cash and cash equivalents at the end of the quarter (as shown in the consolidated statement of cash flows) to the related items in the accounts	Current quarter \$A'000	Previous quarter \$A'000
5.1	Bank balances	1,547	1,468
5.2	Call deposits	-	-
5.3	Bank overdrafts	-	-
5.4	Other (High Interest Account)	-	-
5.5	Cash and cash equivalents at end of quarter (should equal item 4.6 above)	1,547	1,468

6.	Payments to related parties of the entity and their associates	Current quarter \$A'000
6.1	Aggregate amount of payments to related parties and their associates included in item 1	18
6.2	Aggregate amount of payments to related parties and their associates included in item 2	-
	if any amounts are shown in items 6.1 or 6.2, your quarterly activity report must include	de a description of, and an

explanation for, such payments.

7.	Financing facilities  Note: the term "facility" includes all forms of financing arrangements available to the entity.  Add notes as necessary for an understanding of the sources of finance available to the entity.	Total facility amount at quarter end \$A'000	Amount drawn at quarter end \$A'000	
7.1	Loan facilities	-	-	
7.2	Credit standby arrangements	-	-	
7.3	Other (please specify)	-	-	
7.4	Total financing facilities	-	-	
7.5	Unused financing facilities available at quarter end			
7.6	Include in the box below a description of each facility above, including the lender, interestrate, maturity date and whether it is secured or unsecured. If any additional financing facilities have been entered into or are proposed to be entered into after quarter end, include a note providing details of those facilities as well.			

Please note, the Company has tenement security bonds on \$175k as at the audited

8.	Estimated cash available for future operating activities	\$A'000		
8.1	Net cash from / (used in) operating activities (item 1.9)	(93)		
8.2	(Payments for exploration & evaluation classified as investing activities) (item 2.1(d))	(155)		
8.3	Total relevant outgoings (item 8.1 + item 8.2)	(248)		
8.4	Cash and cash equivalents at quarter end (item 4.6)	1,547		
8.5	Unused finance facilities available at quarter end (item 7.5)	-		
8.6	Total available funding (item 8.4 + item 8.5)	1,547		
8.7	Estimated quarters of funding available (item 8.6 divided by item 8.3)	6.25		
	Note: if the entity has reported positive relevant outgoings (ie a net cash inflow) in item 8.3, answer item 8.7 as "N/A".			

If item 8.7 is less than 2 quarters, please provide answers to the following questions:

Otherwise, a figure for the estimated quarters of funding available must be included in item 8.7.

8.8.1 Does the entity expect that it will continue to have the current level of net operating cash flows for the time being and, if not, why not?

Δ	nsv	Ne	r·	N	Δ
$\overline{}$	1151	٧C		IN.	М

8.8

8.8.2 Has the entity taken any steps, or does it propose to take any steps, to raise further cash to fund its operations and, if so, what are those steps and how likely does it believe that they will be successful?

8.8.3 Does the entity expect to be able to continue its operations and to meet its business objectives and, if so, on what basis?

Answer: NA

Note: where item 8.7 is less than 2 quarters, all of questions 8.8.1, 8.8.2 and 8.8.3 above must be answered.

# Compliance statement

- 1 This statement has been prepared in accordance with accounting standards and policies which comply with Listing Rule 19.11A.
- 2 This statement gives a true and fair view of the matters disclosed.

Date: 30/04/24

Authorised by: By the Board

(Name of body or officer authorising release - see note 4)

#### **Notes**

- This quarterly cash flow report and the accompanying activity report provide a basis for informing the market about the entity's activities for the past quarter, how they have been financed and the effect this has had on its cash position. An entity that wishes to disclose additional information over and above the minimum required under the Listing Rules is encouraged to do so.
- If this quarterly cash flow report has been prepared in accordance with Australian Accounting Standards, the definitions in, and provisions of, AASB 6: Exploration for and Evaluation of Mineral Resources and AASB 107: Statement of Cash Flows apply to this report. If this quarterly cash flow report has been prepared in accordance with other accounting standards agreed by ASX pursuant to Listing Rule 19.11A, the corresponding equivalent standards apply to this report.
- 3. Dividends received may be classified either as cash flows from operating activities or cash flows from investing activities, depending on the accounting policy of the entity.
- 4. If this report has been authorised for release to the market by your board of directors, you can insert here: "By the board". If it has been authorised for release to the market by a committee of your board of directors, you can insert here: "By the [name of board committee eg Audit and Risk Committee]". If it has been authorised for release to the market by a disclosure committee, you can insert here: "By the Disclosure Committee".
- 5. If this report has been authorised for release to the market by your board of directors and you wish to hold yourself out as complying with recommendation 4.2 of the ASX Corporate Governance Council's *Corporate Governance Principles and Recommendations*, the board should have received a declaration from its CEO and CFO that, in their opinion, the financial records of the entity have been properly maintained, that this report complies with the appropriate accounting standards and gives a true and fair view of the cash flows of the entity, and that their opinion has been formed on the basis of a sound system of risk management and internal control which is operating effectively.