W A M Capital W A M Research
W A M Microcap W A M Active

# FY2024 Full Year Results Webinar

Oscar Oberg
Lead Portfolio Manager

Tobias Yao
Portfolio Manager

Access the recording



#### Disclaimer

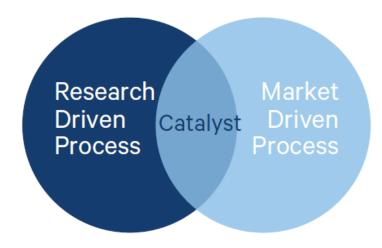
Wilson Asset Management and their related entities and each of their respective directors, officers and agents (together the Disclosers) have prepared the information contained in these materials in good faith.

However, no warranty (express or implied) is made as to the accuracy, completeness or reliability of any statements, estimates or opinions or other information contained in these materials (any of which may change without notice) and to the maximum extent permitted by law, the Disclosers disclaim all liability and responsibility (including, without limitation, any liability arising from fault or negligence on the part of any or all of the Disclosers) for any direct or indirect loss or damage which may be suffered by any recipient through relying on anything contained in or omitted from these materials.

This information has been prepared and provided by Wilson Asset Management. To the extent that it includes any financial product advice, the advice is of a general nature only and does not take into account any individual's objectives, financial situation or particular needs. Before making an investment decision an individual should assess whether it meets their own needs and consult a financial advisor.

#### Our proven investment process

Diligent and deep research that focuses on free cash flow, return on equity, meeting management and the quality of a company.



Takes advantage of short-term mispricing opportunities in the Australian equity market.

**Catalyst:** a major event that alters the market's perception of a company or its earnings momentum which will lead to a rerating of the investee company's share price.

#### FY2024 Full Year Results

#### **WAM Capital**

+26.4%

Investment portfolio performance in FY2024\*

+17.1%

Investment portfolio outperformance of the S&P/ASX Small Ordinaries Accumulation Index in FY2024

15.5 cps

Full year dividend FY2024, 60% franked

+13.9%

Investment portfolio outperformance of the S&P/ASX All Ordinaries Accumulation Index in FY2024

12.3%

Grossed-up dividend yield<sup>1</sup>

18.8 cps

Profits reserve as at 31 July 2024, before the payment of the final dividend of 7.75 cps

#### **WAM Microcap**

+21.6%

Investment portfolio performance in FY2024#

+12.3%

Investment portfolio outperformance of the S&P/ASX Small Ordinaries Accumulation Index in FY2024

10.5 cps

Fully franked full year dividend FY2024

7.0%

Fully franked dividend yield\*\*

59.5 cps

Fully franked dividends paid since inception in 2017

10.0%

Grossed-up dividend yield\*\*

<sup>\*</sup>Investment portfolio performance is before expenses, fees, taxes and the impact of capital management initiatives to compare to the relevant indexes which are before expenses, fees and taxes.

Based on the 5 September 2024 share price of \$1.58. Grossed-up dividend yield includes the benefits of franking credits and is based on a tax rate of 30.0%.

<sup>\*</sup>Investment portfolio performance is before expenses, fees, taxes to compare to the relevant index which is before expenses, fees and taxes.

<sup>\*\*</sup>Based on the 5 September 2024 share price of \$1.50. Grossed-up dividend yield includes the benefits of franking credits and is based on a tax rate of 30.0%.

#### FY2024 Full Year Results

#### **WAM Research**

+30.7%

Investment portfolio performance in FY2024\*

+21.4%

Investment portfolio outperformance of the S&P/ASX Small Ordinaries Accumulation Index in FY2024

10.0 cps

Full year dividend FY2024, 60% franked

+18.2%

Investment portfolio outperformance of the S&P/ASX All Ordinaries Accumulation Index in FY2024

45.1 cps

Profits reserve as at 31 July 2024, before the payment of the final dividend of 5.0 cps 10.7%

Grossed-up dividend yield

#### **WAM Active**

+29.4%

Total shareholder return in FY2024

+25.8%

Investment portfolio performance in FY2024\*

6.0 cps

Fully franked full year dividend FY2024

7.1%

Fully franked dividend yield\*\*

95.7 cps

Fully franked dividends paid since inception in 2008

10.1%

Grossed-up dividend yield\*\*

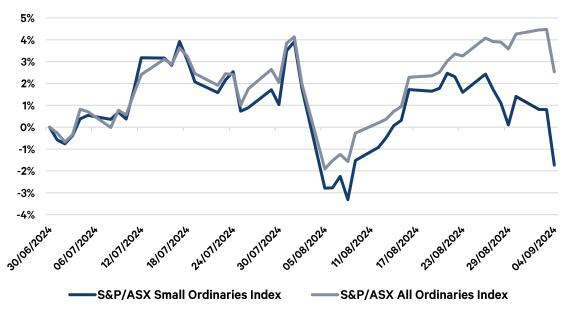
<sup>\*</sup>Investment portfolio performance is before expenses, fees and taxes to compare to the relevant indexes which are also before expenses, fees and taxes.

Based on the 5 September share price of \$1.17 per share. Grossed-up dividend yield includes the benefits of franking credits and is based on a tax rate of 30.0%.

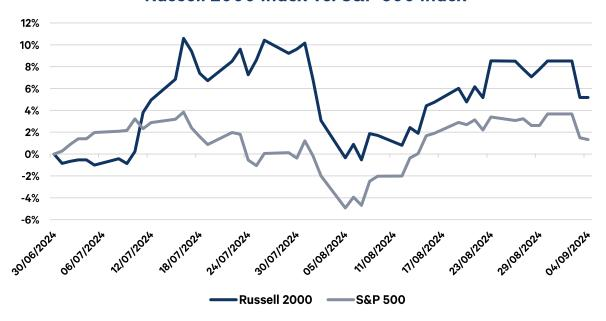
#### Small cap underperformance in Australia and United States

2025 financial year to date





#### Russell 2000 Index vs. S&P 500 Index



## Reporting season insights

Wilson Asset Management

#### Stock picks

Alternative assets manager

Maintenance services provider for critical telecom and utilities assets

Leading provider of medical imaging services across
Australia and New Zealand

Australasia's largest independently owned and operated EFTPOS provider

(ASX: HMC)



(ASX: SSM)



(ASX: IDX)



(ASX: SMP)



Wilson Asset Management

### Q&A

## Join more than 85,000 weekly readers

Get in touch

info@wilsonassetmanagement.com.au (02) 9247 6755

www.wilsonassetmanagement.com.au









