Montaka Global Long Only Equities Fund

(MANAGED FUND)

ASX TICKER: MOGL



INVESTMENT REPORT

DECEMBER 2024

ABOUT MONTAKA

Montaka Global is a specialist global equities manager established in 2015 by Andrew Macken and Christopher Demasi with offices in Sydney, Melbourne and New York.

Montaka's mission is to achieve superior long-term compounding of investor capital, alongside the capital of our principals, team, and owners.

ABOUT THE FUND

The Montaka Global Long Only Equities Fund (Managed Fund) can play a leading role in achieving Montaka's mission.

Investors in the Fund benefit from our deep expertise, fundamental research and detailed analysis to identify high-conviction, long-duration opportunities through a concentrated global equities portfolio.

The Fund is highly focussed on investing in long-term winners in attractive transforming markets when they are undervalued and offer outsized return potential.

Investors benefit from an easily accessible listed structure with 'live' pricing and sufficient liquidity around 'fair value'. Investors can buy and sell units on ASX (ticker: MOGL) in the same way as other listed securities, through a broker or trading account or choose to invest <u>directly</u> with the Fund.

The Fund aims to outperform the Index, net of fees, over the long term and targets distributions of 4.5% p.a. which can be automatically reinvested.

10

Spotify

Floor & Decor

TO	P 10 HOLL	DINGS		
1	Amazon	11.6%	6	Meta
2	KKR	10.4%	7	Salesforce
3	Blackstone	10.0%	8	Alphabet

Total top 10 holdings

7.8%

7.6%

FUND FACTS					
Fund name	Montaka Global Long Only Equities Fund (Managed Fund)				
ASX ticker	MOGL				
Fund type	Global equities, long only				
Fund structure	Exchange-traded managed fund; open-ended, ASX-listed				
Investment manager	Montaka Global Pty Ltd				
Portfolio managers	Andrew Macken, Christopher Demasi				
Listing date	20 th December 2017				
Unit price	A\$4.9865				
Invest or redeem	Buy/sell units on the ASX or apply/redeem <u>directly</u> with the Fund				
Pricing	On-market: close to iNAV, updated every second with sufficient liquidity provided by the market maker Off-market: NAV +/-0.25%, daily				
Distributions	Target 4.5% p.a. paid semi-annually				
Index	MSCI World Net Total Return Index A\$				
Currency hedging	Typically unhedged to A\$ (selective hedging permitted)				
Website	www.montaka.com/mogl				

KEY TRANSFORMATIONS

1	Alternative assets	20%
2	Enterprise software	20%
3	Online advertising	12%
4	Cloud computing/AI	12%
5	Digital media	9%

PERFORMANCE

Microsoft

ServiceNow

	FUND	INDEX
1 month	1.6%	2.5%
3 month	17.3%	11.9%
6 month	24.8%	14.6%
1 year	45.0%	30.8%
2 years (p.a.)	50.0%	26.9%
3 years (p.a.)	13.0%	12.2%
5 years (p.a.)	11.4%	14.0%
Since inception ¹ (p.a.)	11.2%	13.6%
Since inception (p.a.) - Strategy ²	11.5%	12.6%

CONTACT DETAILS

PRIVATE	CLIENTS	INTERMEDIARIES

Montaka Global Investments
W: montaka.com
Dulwich Capital Partners
E: office@montaka.com
P: 02 7202 0100
P: 0424 152 345

INTERMEDIARIES (continued)

Damian Craven
Hillcrest Strategic Partners
E: dcraven@montaka.com
P: 0408 908 544
Alistair Dunne
Hillcrest Strategic Partners
E: adunne@montaka.com
P: 0452 605 504

FUND WEBSITE: www.montaka.com/mogl

The performance chart of the Fund can be viewed here.

All holdings, performance, exposures and position metrics to 31 December 2024. Performance is after all fees and costs. Past performance is not indicative of future performance.

5.8% 5.6%

5.5%

5.5%

4.9%

74.7%

^{1.} Inception 20th December 2017.

^{2.} Performance for Montaka Global Long Only Fund, previously known as Montgomery Global Fund, the unlisted fund that invests with the same underlying strategy as the Fund. Inception 1st July 2015.

Montaka Global Long Only Equities Fund

(MANAGED FUND)

ASX TICKER: MOGL



INVESTMENT REPORT

DECEMBER 2024

FUND COMMENTARY

December rounded out another strong year of performance.

The evolution of Montaka over the past five years has established strong foundations for our recent performance. The strategic decisions and investments made during this period have laid the groundwork for sustained growth and success. We elaborate in more detail in Montaka's Q4 Letter to Investors which we encourage you to read.

Looking ahead, several cyclical upswings are anticipated in 2025, which may significantly benefit Montaka's portfolio. These too are elaborated upon in Montaka's Quarterly Letter and include:

- Alternative asset monetizations,
- Enterprise deployments of AI applications,
- Government policy tailwinds, and
- A US housing rebound.

These economic cycles present favorable conditions for certain investments, and Montaka is well-positioned to capitalize on these trends.

As we enter the new year, we believe Montaka's portfolio is strategically positioned to navigate the evolving financial, economic, and political landscapes. In our view, there remains significant upside potential in Montaka's portfolio investee companies, despite recent stock price strength.

We believe Montaka is well-positioned for long-term success, thanks to our robust investing formula of owning high probability long-term winners, positioned within large structural transformations, while they are undervalued – and doing so in a concentrated and long-duration portfolio.

We see Montaka's investing capability improving further in 2025 and beyond thanks to our impending tie-up with MFF which brings the permanence Montaka needs to make and nurture the large, long-duration investments that are key to driving superior long-term compounding for unitholders.

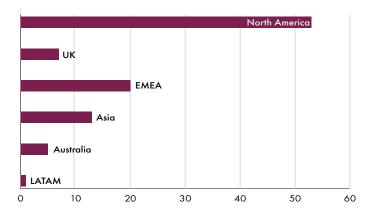
NOTE: At the end of the period to 31st of December 2024, the Fund will pay a distribution of 11.3 cents per unit. Payments will be made on the 21st of January 2025. The reinvestment unit price is \$4.9865.

FUND STATISTICS

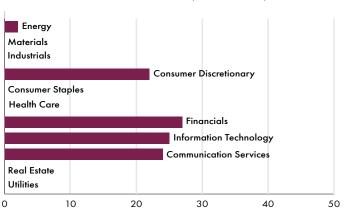
(net, % of NAV)



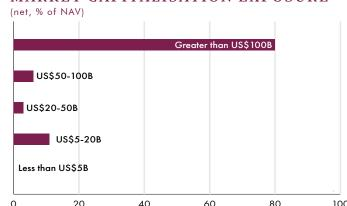
GEOGRAPHIC EXPOSURE 6 (net, % of NAV)



INDUSTRY EXPOSURE (net, % of NAV)



MARKET CAPITALISATION EXPOSURE



All fund statistics and exposures updated as on 31 December 2024.

- 3. Active share is the percentage of the Fund invested differently to the Index, or 100% less the overlapping holdings.
- 4. Turnover is the percentage of the Fund that has changed based on the last 12 months, and is inversely related to the hold period.
- 5. A\$ currency exposure shown on look-through earnings basis and includes the effect of currency forwards.
- 6. Shown on look-through earnings basis.

DISCLAIMER: This fund is appropriate for investors with 'High' risk and return profiles. A suitable investor for this fund is prepared to accept high risk in the pursuit of capital growth with a medium to long investment timeframe. Investors should refer to the <u>TMD</u> for further information.

Performance is calculated after fees and costs, including the investment management fee and performance fee, but excludes the buy/sell spread. All returns are on a pre-tax basis. This report was prepared by Montaka Global Pty Ltd, (ACN 604 878 533, AFSL 516 942), the investment manager of the Montaka Global Long Only Equities Fund (Managed Fund). (ARSN: 621 941 508) and is authorised for release by the responsible entity Perpetual Trust Services Limited (ACN 000 142 049, AFSL 236648), the issuer of units of the Montaka Global Long Only Equities Fund (Managed Fund). Copies of the Product Disclosure Statement (PS) and Target Market Determination are available on this webpage: montaka.com/active-extension/mkax/. Before making any decision to make or hold any investment in the Fund you should consider the PDS in full and any ASX announcements. The information provided is general information only and does not take into account your investment objectives, financial situation and particular needs before acting upon any information provided and consider seeking advice from a financial advisor or stockbroker. You should not base an investment desicion simply on past performance is not an indicator of future performance. Returns are not guaranteed and so the value of an investment may rise or fall. To the extent permitted by law, no liability is accepted for any loss or damage as a result of any reliance on this information.