

20 March 2025

Company Announcements
Australian Securities Exchange

### **Clime Investment Management Limited (ASX: CIW)**

Dear Shareholders,

Clime Investment Management Limited is presenting at the TIP Group (ASX: TIP) Small Cap Conference on Thursday, 20 March 2025.

A copy of the presentation is attached.

4 Banywanth

This announcement is approved by the Board of Directors of Clime Investment Management Limited for release to the ASX.

For enquiries, please contact Michael Baragwanath (MD) on 1300 788 568 or via email at info@clime.com.au.

Michael Baragwanath

Managing Director



# Clime Investment Management (CIW.ASX)

Michael Baragwanath – Managing Director

TIP Group Small Cap Conference Presentation



### Disclaimer

The information contained in this presentation is published Clime Investment Management ABN 37 067 185 899 (ASX:CIW).

The information in this presentation is of a general nature only. The author has prepared the presentation without taking into account your objectives, financial situation or needs. You should, before acting on the advice, consider the appropriateness of the advice having regard to your objectives, financial situation and needs. Before making a decision about whether to acquire a financial product, you should obtain and consider the Product Disclosure Statement (or other disclosure document). We encourage you to obtain professional advice before deciding to invest in a financial product.

Information contained in this presentation is current at the time of presentation.

To the maximum extent permitted by law, none of the Clime or any of its related parties, officers, directors, advisers or associates provides any representations or warranties in relation to this presentation and they disclaim all responsibility in relation to this presentation.

Information, opinions, historical performance, calculations or assessments of performance of financial products or markets rely on assumptions about tax, reinvestment, market performance, liquidity and other factors that may prove to be inaccurate over time. Any market prices or data, unless specifically verified and identified as such, are not warranted as to completeness or accuracy.

Investment in securities and other financial products involves risk. An investment in a financial product may have the potential for capital growth and income but may also carry the risk that the total return on the investment may be less than the amount contributed directly by the investor. Investors risk losing some or all of their capital invested. Past performance of financial products is not a reliable indicator of future performance or returns.

Nothing in this presentation is intended as an offer or solicitation for the purchase or sale of a financial product in any jurisdiction in which, or to any person to whom, it would be unlawful to make such an offer.

This presentation may not be forwarded or distributed to any other person and may not be reproduced in any manner whatsoever and forwarding, distribution and reproduction is not authorised.



### Clime - Clever investing made easy



#### Founded in 1996 Listed on the ASX in 2001

Founder led, strongly supported



### \$1.6 Billion Funds Under Management

• Retail, Wholesale, Models, LIC, Direct



#### **End to end offer with strong network effect**

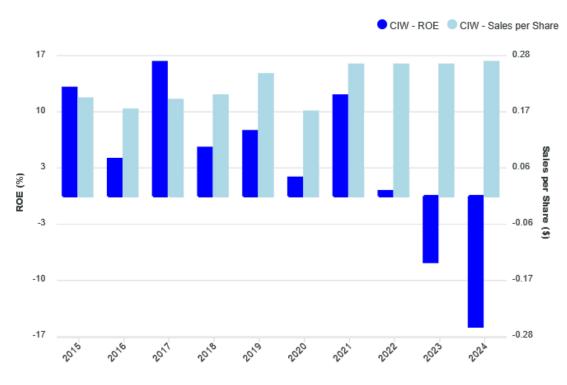
Advice, Models, Funds, Execution





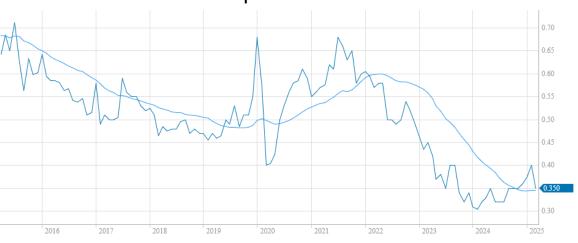
### Turnaround or Capital Killer™?

### Return on Equity and Sales Per Share



TM: Capital Killers is trademark registered by Teaminvest Pty Ltd

### Share price over time



### 66

December 2024 Half year results:

- Profit **up 137%** to \$405,000 (half)
- Revenue up 2% to \$6,070,000 (half)
- \$1,503 change in Profit from Dec 23 Dec 24
- Sale of Madison Licensee
- Executive cost out, reinvestment in front-line staff



### **Financials**

Funds management and related activities revenue

Private wealth and corporate advisory services

Investment software

Performance fees generated

Income from direct investments, net

Others

#### **Gross income**

Share of net profit of associate

Net realised and unrealised losses on financial assets at fair value through profit or loss

#### **Total operating income**

Staff costs before redundancy costs

Funds administration, custody and investment management expenses

Sales and marketing expenses

Occupancy costs (excluding depreciation on right-of-use assets)

Other administrative expenses

#### **Total operating expenses**

#### Operating profit/(loss) from continuing operations\*

31 December 2024 \$		31 December 2023 \$	
	3,565,730	4,115,482	
	2,250,223	1,401,298	
	12,817	34,775	
	7,831	1,148 327,343	
	202,293		
	31,750	46,000	
6,070,644		5,926,046	
	10,405	-	
(36,169)			
		(86,866)	
	6,044,880	5,839,180	
	6,044,880	5,839,180	
	<b>6,044,880</b> (3,155,092)	<b>5,839,180</b> (4,004,844)	
	(3,155,092) (413,881)	5,839,180 (4,004,844) (648,111)	
	(3,155,092) (413,881) (84,188)	(4,004,844) (648,111) (186,615)	
	(3,155,092) (413,881) (84,188) (193,334)	(4,004,844) (648,111) (186,615) (135,289)	

Executive cost out and Madison staff. Staff wages were above average for skill/experience.

Transitioning clients from non-advised IMA's to

Renegotiation of supplier contracts.

Lease costs understated (serviced office treated as admin expense). Two new office locations under contract

Significant cost reductions in insurance and IT expenses with improved hardware & cyber security




advised SMA's was lowering operational complexity at the cost of client flexibility, control and value – this activity was halted.

<sup>\*</sup> source: CIW HY25 audited financial statements

### Now comes the hard part!







### **Leveraging Complexity**

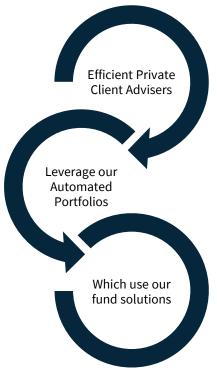
trust

### **Physical footprint in every State:**

### Multi-Channel Mult-Asset Strategy:

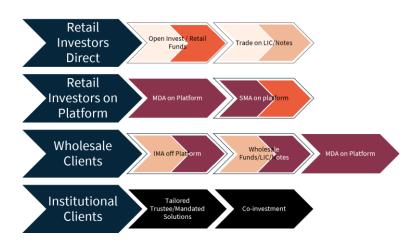
**Single Trading Desk - Multiple Solutions** 

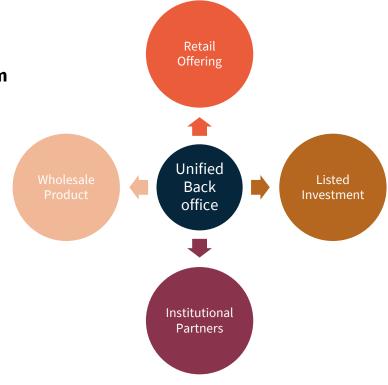
Private Wealth Advisers with a personal touch



Separately Managed Accounts **on platform**Individually Managed Accounts **off platform**Managed Discretionary accounts **partner platform** 

scale







TIP Group Small Caps Conference 2025

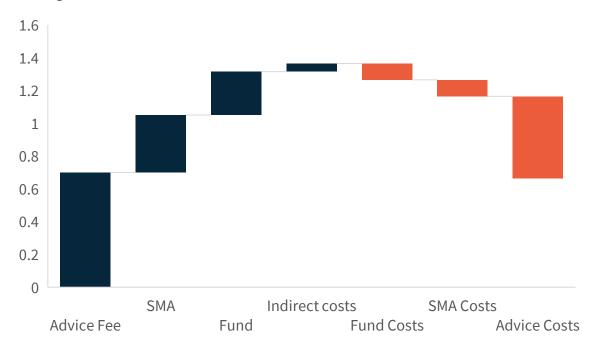
### Investors dine - we just bring them the menu

#### **Advised Clients (dine in)**

100% of Investor portfolio

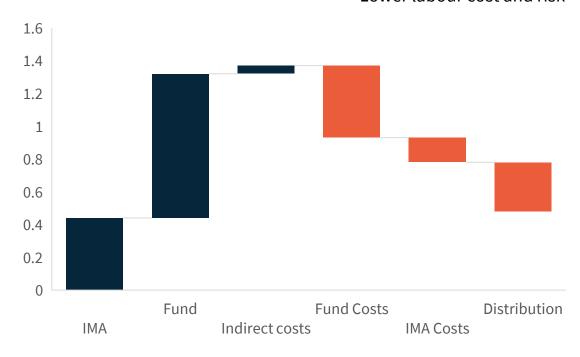
Lapse / Redemption rate >5% per annum

High labour cost and risk



#### (take away) Direct Clients

20% of Investor portfolio Lapse / Redemption rate <7% per annum Lower labour cost and risk



<sup>\*</sup>Cost breakdown highlighted above for information purposes only



### **Clever Investing - CAM.ASX**

#### **Equity Investor**

Seeks capital growth and reasonable yield

#### **Solution Delivered**


- Higher Dividend Yields on average
- 100% Exposure to Australian Equities

#### **Debt Investor**

Seeks consistent yield, lower risk and liquidity

#### **Solution Delivered**

- Liquidity through an ASX traded instrument
- Real asset security and top quartile yield



## Connecting with the next generation

Connecting with new and existing investors in new ways.

- Zero marketing spend
- Short punchy videos
- 471,717 views in 2 months (from near 0)
- 9,699 Likes (from 0)
- 1,227 comments (from 0)
- 1,323 shares (from 0)
- Total watch time 118 days











### **Strategy Summary**



Distribute Differentiated Solutions Broadly



Create network effects

(more capital = more deal flow = more capital)



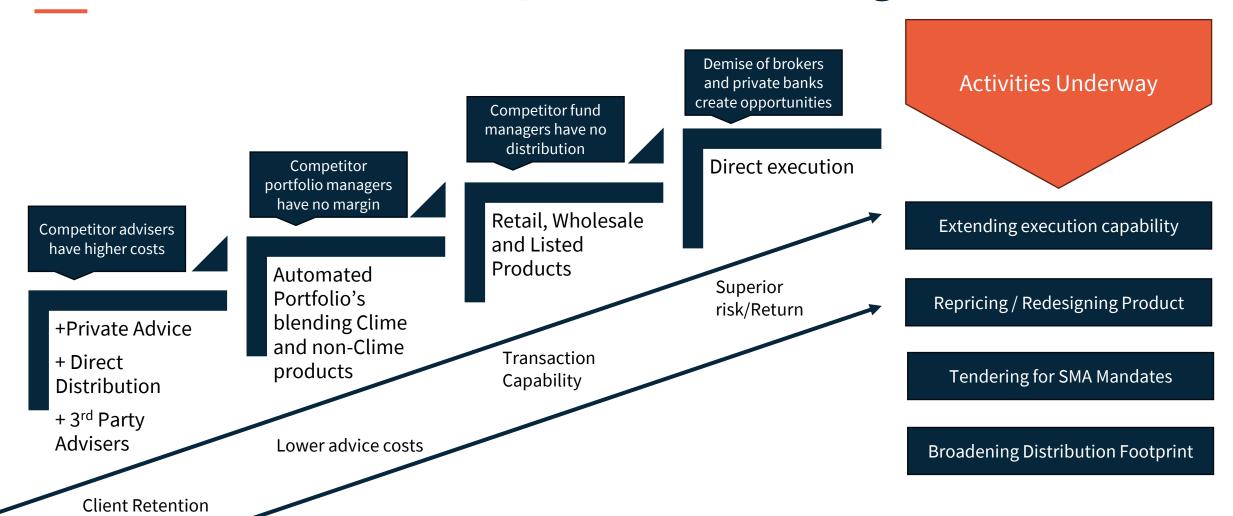
Connect with the next generation







### **Cost and Network Competitive Advantages**



TIP Group Small Caps Conference 2025



### **Risks and Mitigants**

Risk	Impact	Probability	Recent Mitigants
Compliance failure	Medium	Medium	Tri-party compliance and supervision (internal, external funds specialist, external advice specialist)
IT Security	High	High	>6-month-old hardware, complete partner review and penetration test.
Market	Medium	High	Diversified product offering across income, equities, international
Key person	Medium	Medium	Recruitment of 3 additional portfolio managers and two operations managers
Regulatory change risk	High	Medium	Review of product and distribution program based on expected changes.






### **Our Board**



**John Abernethy** 

Chair of the board

Founder and chair of Clime, over 40 years of funds management experience across all asset classes.



**Michael Baragwanath** 

Managing Director

18 years of financial services experience in advice, product, distribution, compliance commercial finance and international business.



Will Riggall

Executive Director

Chief Investment Officer and director of Clime managing portfolio of products including IMA, SMA and fund offerings. 20 years of Funds management experience



**Henry Davis** 

Non-Executive Director

Practicing specialist tax lawyer, CBD city councillor and charitable trust board director.





### Why Invest in Clime?



### **Integrated Offering**

 Our comprehensive product offering offers cost advantages and the ability to outmanoeuvre our competitors and capture a higher share of wallet



### **Capital efficient**

 Cost effective management and technology capable of delivering strong earnings growth over time.



#### **Right sized for success**

 Small enough to be a challenger brand, large enough to execute.







clever investing made easy

Investor Services 1300 788 568 | info@clime.com.au | clime.com.au