

INVESTMENT REPORT

MARCH 2025

ABOUT MONTAKA

Montaka Global is a specialist global equities manager established in 2015 by Andrew Macken and Christopher Demasi with offices in Sydney, Melbourne and New York.

Montaka's mission is to achieve superior long-term compounding of investor capital, alongside the capital of our principals, team, and owners.

ABOUT THE FUND

The Montaka Global Fund - Active ETF can play a leading role in achieving Montaka's mission.

Investors in the Fund benefit from our deep expertise, fundamental research and detailed analysis to identify high-conviction, long-duration opportunities through a concentrated global equities portfolio.

The Fund is highly focussed on investing in long-term winners in attractive transforming markets when they are undervalued and offer outsized return potential.

Investors benefit from an easily accessible listed structure with 'live' pricing and sufficient liquidity around 'fair value'. Investors can buy and sell units on ASX (ticker: MOGL) in the same way as other listed securities, through a broker or trading account or choose to invest <u>directly</u> with the Fund.

The Fund aims to outperform the Index, net of fees, over the long term and targets distributions of 4.5% p.a. which can be automatically reinvested.

TO	P	10	H	OI.	DI	IN	GS
\perp		10	11	-	$\boldsymbol{\nu}$		\mathbf{u}

1	Amazon	11.4%	6	Meta	6.5%
2	KKR	10.5%	7	Tencent	5.9%
3	Blackstone	9.1%	8	Floor & Décor	5.5%
4	Microsoft	8.8%	9	Alphabet	5.1%
5	ServiceNow	6.9%	10	Salesforce	5.1%
Tota	al top 10 holdings				74.9%

PERFORMANCE

	FUND	INDEX
1 month	-11.5%	-4.7%
3 month	-11.8%	-2.4%
6 month	3.5%	9.2%
1 year	10.8%	12.1%
2 years (p.a.)	27.8%	20.0%
3 years (p.a.)	15.0%	14.5%
5 years (p.a.)	12.9%	15.7%
Since inception ¹ (p.a.)	8.9%	12.7%
Since inception (p.a.) - Strategy ²	9.7%	12.0%

FUND FACTS	
Fund name	Montaka Global Fund - Active ETF
ASX ticker	MOGL
Fund type	Global equities, long only
Fund structure	Exchange-traded managed fund; open-ended, ASX-listed
Investment manager	Montaka Global Pty Ltd
Portfolio managers	Andrew Macken, Christopher Demasi
Listing date	20 th December 2017
Unit price	A\$4.3996
Invest or redeem	Buy/sell units on the ASX or apply/redeem <u>directly</u> with the Fund
Pricing	On-market: close to iNAV, updated every second with sufficient liquidity provided by the market maker Off-market: NAV +/-0.25%, daily
Distributions	Target 4.5% p.a. paid semi-annually
Index	MSCI World Net Total Return Index A\$
Currency hedging	Typically unhedged to A\$ (selective hedging permitted)
Website	www.montaka.com/mogl

KEY TRANSFORMATIONS

1	Alternative assets	20%
2	Enterprise software	19%
3	Online advertising	13%
4	Cloud computing/AI	12%
5	Asia digital	8%

CONTACT DETAILS

PRIVATE CLIENTS INTERMEDIAL	RIES
-----------------------------	------

Montaka Global Investments
W: montaka.com
E: office@montaka.com
P: 02 7202 0100

Matthew Briggs
Dulwich Capital Partners
E: mbriggs@montaka.com
P: 0424 152 345

INTERMEDIARIES (continued)

Damian Craven
Hillcrest Strategic Partners
E: dcraven@montaka.com
P: 0408 908 544
Alistair Dunne
Hillcrest Strategic Partners
E: adunne@montaka.com
P: 0452 605 504

FUND WEBSITE: www.montaka.com/mogl

The performance chart of the Fund can be viewed here.

All holdings, performance, exposures and position metrics to 31 March 2025. Performance is after all fees and costs. Past performance is not indicative of future performance.

^{1.} Inception 20th December 2017.

^{2.} Performance for Montaka Global Long Only Fund, previously known as Montgomery Global Fund, the unlisted fund that invests with the same underlying strategy as the Fund. Inception 1st July 2015.



INVESTMENT REPORT

MARCH 2025

FUND COMMENTARY

Global equity investors experienced sharp declines in March. Periods like these are always unpleasant for investors. And they often coincide with heightened feelings of uncertainty. March was certainly one of these periods.

Rest assured, however, that Montaka's portfolio companies remain advantaged, highly profitable, and cash generative. Importantly, we assess their future prospects to remain very attractive, resulting in the aggregate earnings power of Montaka's portfolio companies growing substantially over time. We believe the reliability of this growth remains substantially underappreciated by the market today.

Business fundamentals and valuation discipline remain our twin north stars. These help us avoid distractions (and detractions) amidst the very noisy global financial markets.

The key informational building blocks we rely on to make portfolio decisions are the detailed valuation scenarios, and their probabilities, for each company assessed by Montaka's research team. As stock prices move around, as they did in March, our portfolio construction framework guides us to make the following portfolio augmentations, subject to Montaka's overarching portfolio risk controls:

- Increase allocations to those opportunities for which the long-term probability weighted upside has increased, and the downside has reduced: and
- Decrease allocations to those opportunities for which the long-term probability weighted upside has decreased, and the downside has increased.

On this basis, Montaka trimmed the positions of Spotify and S&P Global in March and added to the positions of KKR and Floor & Décor.

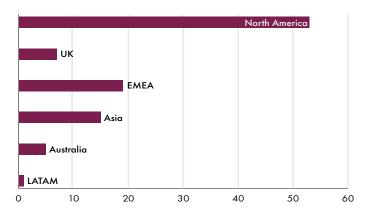
Some market values have become far more attractive by month-end. For investors such as Montaka, this means opportunities as we are able to look through the uncertainty of the next months and few years and instead remain focused on fundamental advantages, risks, and valuations of extremely attractive compounding businesses.

FUND STATISTICS

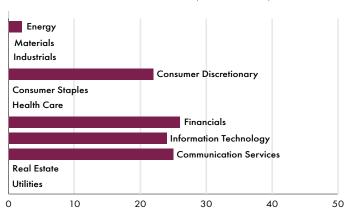
(net, % of NAV)

(1101, 76 01 1474)	
Top 10 holdings	74.9%
Active share ³	87.3%
Turnover ⁴	12.6%
Cash weighting	0.5%
A\$ currency exposure ⁵	17.4%
Number of positions	21

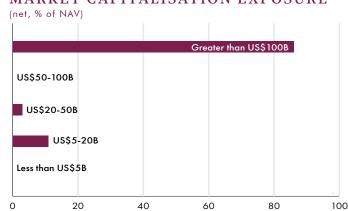
GEOGRAPHIC EXPOSURE 6 (net, % of NAV)



INDUSTRY EXPOSURE (net, % of NAV)



MARKET CAPITALISATION EXPOSURE



All fund statistics and exposures updated as on 31 March 2025.

- 3. Active share is the percentage of the Fund invested differently to the Index, or 100% less the overlapping holdings.
- 4. Turnover is the percentage of the Fund that has changed based on the last 12 months, and is inversely related to the hold period.
- 5. A\$ currency exposure shown on look-through earnings basis and includes the effect of currency forwards.
- 6. Shown on look-through earnings basis.

DISCLAIMER: This fund is appropriate for investors with 'High' risk and return profiles. A suitable investor for this fund is prepared to accept high risk in the pursuit of capital growth with a medium to long investment timeframe. Investors should refer to the <u>TMD</u> for further information.

Performance is calculated after fees and costs, including the investment management fee and performance fee, but excludes the buy/sell spread. All returns are on a pre-tax basis. This report was prepared by Montaka Global Pty Ltd, (ACN 604 878 533, AFSL 516 942) (a subsidiary of MFF Capital Investments Limited ("MFF") (A.B.N 32 121 977 884)), is the investment manager of the Montaka Global Fund - Active ETF (previously known as Montaka Global Fund - Active ETF) (ARSN: 621 941 508) and is authorised for release by the responsible entity Perpetual Trust Services Limited (ACN 000 142 049, AFSL 236648), the issuer of units of the Montaka Global Long Only Equities Fund (Managed Fund). Copies of the Product Disclosure Statement (PDS) and Target Market Determination are available on this webpage: <a href="https://montaka.com/mont