

Investor Lunch Presentation

20 May 2025

Spacetalk Ltd (ASX:SPA)
Safety at every stage of life

spacetalk.co



## **Contents**



01

Financial Performance Highlights Update on Strategy & Key Growth Milestones

3QFY25 YTD Financial Results Summary

03

# Financial Performance Highlights

Strong performance continued into 3QFY25

01

	3QFY24 YTD	3QFY25 YTD	Change	
Revenue from continuing operations (\$M)	13.2	15.4	17%	7
Gross Profit from continuing operations (\$M)	6.4	7.7	20%	7
GP margin (%)	49%	50%	1ppt	7
Annual Recurring Revenue (\$M)	9.6	11.6	21%	7
Paying Spacetalk Mobile Subscribers (higher ARPU than App)	29k	42.5k	47%	7



# Focus on Execution & Delivery of Milestones



Spacetalk is on course to become a sustainable business. We are evolving from a loss-making kids' wearables company two years ago into a cash generating, software driven, hardware - supported subscription platform, providing our customers a unique family safety solution.

Significant progress has been made delivering the milestones and objectives highlighted in our half year update to investors. We are actively selling in 11 international markets and continue to expand our product range whilst adding additional markets. This increases the addressable market and product sales opportunities. Our approach is capital light via digital channels specifically Shopify and Amazon, giving us the opportunity to expand both rapidly and in a controlled manner.

We are on track to deliver our product development schedule in the next couple of quarters. Key to unlocking future value is entirely new Spacetalk 2.0 software targeted for a first release in Q1 FY26. Existing customers and new users can expect a significant upgrade bringing our ecosystem to life with exciting new features and benefits. Our new software will drive recurring subscription revenue as we remain on track to deliver \$20-25m ARR by 2026.

I am confident we are putting ourselves in the position to deliver returns for shareholders in the long term as we execute on our strategy.

May 2025



## Simon Crowther,

CEO & MD

### Joined February 2023

Simon is a serial entrepreneur and CEO with 20 years of commercial success in the technology sector. Simon had his first profitable exit in 2000 which paved the way for increased leadership roles and exits in subsequent years.

Simon was CEO with AirMap, Managing Director with Yamaha Motor Ventures & Laboratory Silicon Valley and CEO of Nearmap (ASX:NEA) which he led as a public company and built into a leading geospatial and data analytics business.





# Update on Strategy & Key Growth Milestones

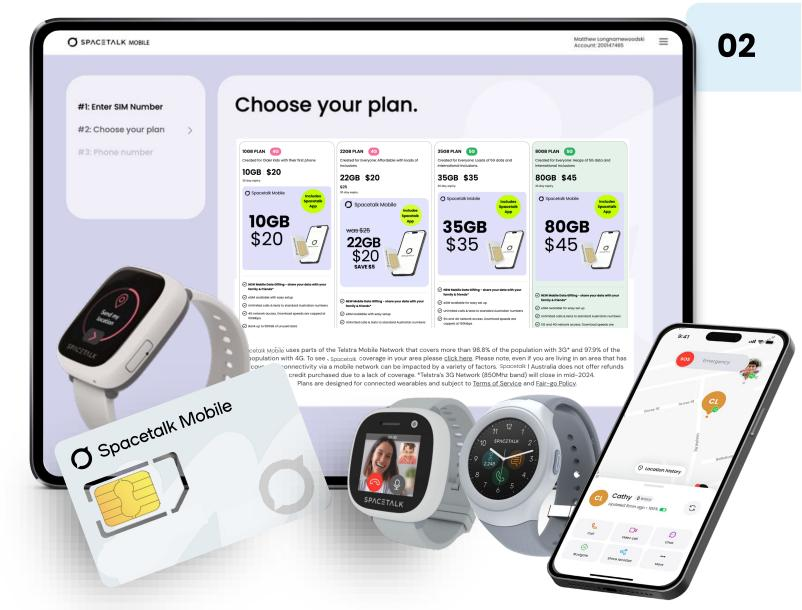
Spacetalk is a family safety technology business that develops and sells hardware and software products that address safety concerns at every stage of life

Spacetalk Mobile is a MVNO that sells mobile plans that connect our products and families.

Following a successful turnaround Spacetalk is focused on market expansion and new product development.

MVNO (Mobile Virtual Network Operator)

A selection of wearable device and family orientated mobile phone prepaid plans. Spacetalk Mobile operates on the Telstra Wholesale Network in Australia and AT&T network in the USA.





## **Update on Strategy & Key Growth Milestones**

Our immediate and medium-term growth strategy is anchored in our vision to build a trusted safety ecosystem that supports families across every life stage.

## **VISION**

Safety at every stage of life.





# Our unique approach

Acquires whole families as customers.

## **MISSION**

To ensure **family safety** by providing an **ecosystem** of products that enable **freedom** and create **peace of mind.** 



# Our unique ecosystem

Provides safety for the entire family.





# Spacetalk Product overview

Spacetalk's approach engages families early and is designed to retain them for life

Spacetalk acquires families as customers earlier than rivals, and creates generational lifetime value, from growing up to growing old.

Spacetalk App 1.5 is the first step in enabling customer acquisition without hardware sales and extending customer lifetime value beyond the use of wearable devices.

## Loop Wearable

# Adventurer 2 Wearable





Kids safety 4G phones in a wearable device. Features include video calling\*, talk and text, GPS location awareness, school mode, no internet browsing or social media, emergency SOS, and tough Gorilla glass.

# Life MPERS Wearable



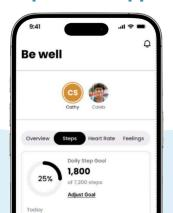
Seniors and workers 4G mobile personal emergency response system (MPERS) wearable that automatically detect falls, connects to 24/7 monitoring providers, calls SOS contacts, provides GPS location data and allows talk and text.

## Spacetalk Mobile



Spacetalk Mobile is a Virtual Network Operator (MVNO) that operates on the Telstra Network and delivers a range of wearable device and family orientated mobile phone pre-paid plans that connect Spacetalk wearable devices, and mobile phones for the whole family.

## **Spacetalk App**



The Spacetalk App 1.5 connects family smart phones or Spacetalk wearable devices, enabling customers to locate family members, and communicate with them at any time.

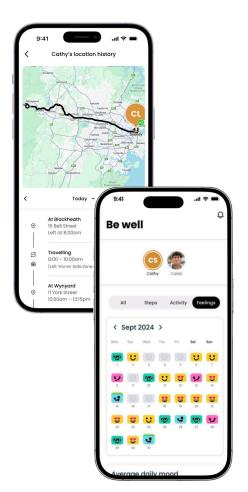
Safety features include restricting who can contact kids on their wearables devices and setting emergency call lists for SOS alerts.

Developing Spacetalk App 2.0 will further enable customer acquisition without reliance on hardware and extend customer lifetime value beyond use of wearable devices.



# Spacetalk App 1.5

The Spacetalk App has been downloaded over 500,000 times and scores 4.6 out of 5 stars from 3,200+ ratings.



At the centre of the product ecosystem our app is the heart of the Spacetalk customer experience.

#### **Parents**

use the app to connect to Spacetalk wearable devices, enabling users to locate family members and communicate with them at any time.

## **Seniors Family Members**

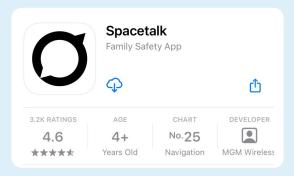
use the app with adult privacy settings to passively monitor wellbeing and receive SOS alerts.

## **Seamless Integration**

Any mobile phone can connect providing seamless integration for the whole family, young and old.

## **Features**

- Location awareness
- HD Video and voice calling
- Secure messaging
- Navigate to family members
- Safe zones and alerts
- Wearable SOS notifications
- In App SOS function
- Emergency and approved contacts
- Health and wellbeing







# From transformation to growth

We have successfully reset and refocused the business and are now ramping up and scaling

February 2023



Spacetalk was a consumer electronics hardware business

July 2023



Spacetalk is a wearables enabled software subscription and Mobile Virtual Network Operator (MVNO) business August 2024



Spacetalk is focused on market development and geographical growth

Refocus Reset Ramp Up

On track to deliver

\$20m-\$25m\* ARR business in 2026 \*Excludes device sales





# We have made significant progress executing our FY25 growth strategy setting us up for FY26

We continue to execute and achieve significant milestones while operating a very lean business. Our growth strategy includes scaling our core business through capital light geographical market expansion with existing products, and the development of new products for existing markets.

New technology infrastructure and Spacetalk App v2.0 will underpin growth in CLTV and enable scale without reliance on hardware.

Seniors' predicative analytics product innovation will use existing resources and capabilities to drive market development and future global growth in a valuable new sector.

Q2FY25



- Seniors' predictive analytics POC complete to TRL4.
- Ecommerce soft relaunch of US and UK markets.
- Spacetalk App 1.5 launched as interim update.

2H25



- Ecommerce led geographical market expansion, with the objectives of selling in 11 countries by EOFY25.
- ✓ Spacetalk Mobile international expansion starting with the UK<sup>=</sup>

FY26



- New kids' & seniors' hardware, including N.Am variants#
- Spacetalk 2.0 new tech stack and v2.0 of Spacetalk App live#
- Seniors' predictive analytics software MVP pilots#
- ✓ Spacetalk Mobile live in six countries<sup>=</sup>.

Ramp Up

**Scale** ■MNO or MVNE partnership dependent

**New Releases** 

#In development

On track to deliver

\$20m-\$25m\* ARR business in 2026 \*Excludes device sales





# **Update on Strategy & Key Growth Milestones**

## **Product**

## **Progress**

- Complete: Gain certification for Loop and Adventurer 2 devices in new regions.
- Complete: Develop and scale new standalone Spacetalk App v1.5 to enable customers to continue to use Spacetalk products as kids 'age out' of Spacetalk devices.

**NB:** App v1.5 is an interim update that is limited in functionality by legacy technology infrastructure.

App 2.0 will be built on a new tech stack which will enable significantly richer features and enhanced customer experience.

POC Complete: Develop first interactive Al product.

### Ongoing

- Underway (Q1FY26): Rebuild product and data technology architecture (Spacetalk 2.0).
- Underway (Q1FY26): Develop and scale new Spacetalk App (v2.0) on new architecture.
- Underway (Q3FY26¹): Develop US compatible kids' wearable device.
- Underway (Q3FY26²): Development of next generation kids' wearable device.
- Underway (Q2FY26): Develop first Al predicative analytics product for seniors' welfare (POC Complete).
- Underway (Q4FY25³): Begin development for next generation seniors' wearable device.

### **Progress**

- Complete: Launch reconditioned handset / Spacetalk Mobile bundles.
- Complete: App pricing review and reset.

#### **Growth Enablement**

- Complete<sup>1</sup>: Rebuild or replace central technology systems (e.g. Cin7; ++).
- Complete<sup>1</sup>: Reset Amazon webstores globally.
- Complete<sup>2</sup>: Reset Shopify webstores globally.
- Underway (Q4FY25): Same day delivery Sydney Metro
- Underway: Scale Australian seniors' sales via channel partner.
- Underway: Drive ecosystem sales through to acquire 'Families with four products' and maximise CLTV.

## Selling in 11+ Countries By EOFY25

Growth

- Underway (Q4FY25): Phased UK market reentry and European ecommerce led market entry into selected markets.
- Complete<sup>1</sup>: First Asia ecommerce led market entry: Singapore.
- Underway (Q4FY25): North America ecommerce led market re-entry into Canada; Reset of US ecommerce sales channels.
- > Underway: Scale Spacetalk Mobile US.
- Underway (Q4FY25): Spacetalk Mobile launch in UK#
- Underway (Q1FY26): Spacetalk Mobile launch in NZ#
- Next (Q2FY26): Spacetalk Mobile launch in Germany#
- Next (Q2FY26): Spacetalk Mobile launch in Sweden#

MNO or MVNE partnership dependent#

(Estimated Delivery Dates)
(Estimated Delivery Dates) Varied due to availability of Adventurer 1 inventory in N.Am
(Estimated Delivery Dates²) Varied due to extension of Adventurer 2 device
(Estimated Commencement Date³) Brought forward to align with software development Complete¹: Completed since HIFY25 Updates
Complete²: Completed development, staged rollout underway



# **3QFY25 YTD Financial Results Summary**

Spacetalk Snapshot

03

3QFY25 YTD Revenue

\$15.4M

3QFY24 YTD \$13.2M 3QFY25 YTD Gross Profit

\$7.7M

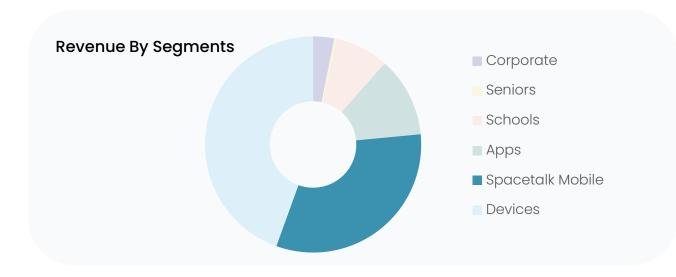
3QFY24 YTD \$6.4M 3QFY25 YTD Gross Margin

50%

3QFY24 YTD 49% Paying Mobile subscribers

#42.5k

3QFY24 YTD #29k







## Spacetalk - Revenue growth continued into 3QFY25

## 3QFY25 Revenue increased by 26% year-on-year

(\$'000)	3QI	3QFY24		3QFY25		change
	Revenue	Gross Profit	Revenue	Gross Profit	Revenue	Gross Profit
Devices	1,508	488	2,215	835	47%	71%
Mobile	1,337	719	1,878	970	40%	35%
Apps	698	543	619	359	(11%)	(34%)
Schools	406	406	306	282	(25%)	(31%)
Seniors	51	48	7	6	(86%)	(88%)
Corporate	0	0	28	28		
Total	4,000	2,204	5,053	2,480	26%	13%

### **Revenue Growth**

Revenue continued its strong growth and increased by 26% vs PCP, reaching \$5.0M (3QFY24: \$4.0M).

### **Mobile Revenue Increase**

Mobile continues its growth trajectory, with revenue increasing by 40% to \$1.8M (3QFY24: \$1.3M), a rise of \$0.5M vs PCP. This growth reflects strong customer retention combined with ongoing expansion in subscriptions and higher ARPU, reinforcing Mobile as a key driver of our sustainable revenue growth.

## **Improved Gross Profit**

Gross profit increased 13% from \$2.2M in 3QFY24 to \$2.5M in 3QFY25, supported by high-margin mobile and recurring revenue streams.

#### **Revenue Mix Evolution**

App revenue declined slightly, in line with expectations, with revenue decreasing by 11% to \$0.6M (3QFY24: \$0.7M) while the user base was maintained. This decline reflects the ongoing strategic shift towards Mobile, where revenue increased by \$0.5M, achieving higher revenue and profit per customer.



# Appendix 1H25 Results





# Financial Performance Highlights

1H25 results demonstrate continued growth

	1H24	1H25	Change	
Revenue from continuing operations (\$M)	9.2	10.3	12%	7
Gross Profit from continuing operations (\$M)	4.2	5.2	24%	7
GP margin (%)	46%	51%	5ppts	7
Annual Recurring Revenue (\$M)	9.5	11.0	16%	7
Paying Spacetalk Mobile Subscribers (higher ARPU than App)	26k	40k	53%	7
EBITDA (\$M)	(2.7)	(0.1)	96%	(7



# **1H25 Financial Results Summary**

Spacetalk Snapshot

1H25 Revenue

\$10.3M

1H24 \$9.2M 1H25 Gross Profit

\$5.2M

1H24 \$4.2M 1H25 Gross Margin

51%

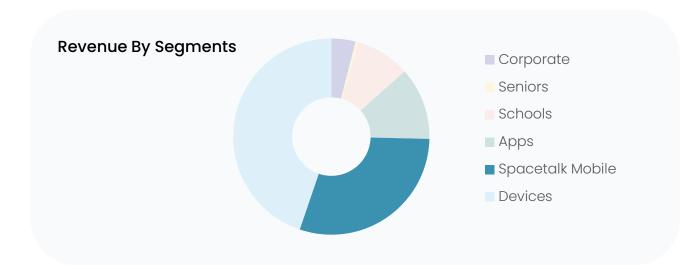
1H24 46% 1H25 EBITDA

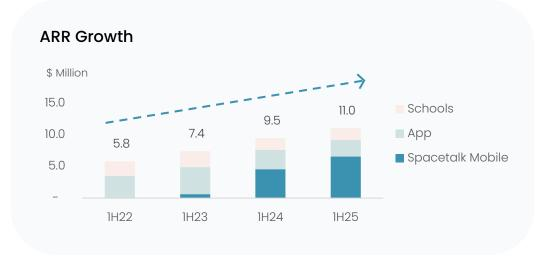
(\$0.1M)

1H24 \$(2.7M) Paying Mobile subscribers

#40k

1H24 #26k







## **Highlights: Profit and Loss**

## Moving towards sustainable profitability

Income Statement (\$M)	1H24	1H25	Change	
Revenue from continuing operations	9.2	10.3	12%	7
Gross Profit from continuing operations	4.2	5.2	24%	7
Net expense from continuing operations	(6.9)	(5.4)	-23%	7
EBITDA	(2.7)	(0.1)	-96%	7
Discontinued operations	(0.6)	(0.05)	-92%	7
Loss after income tax attribute to the owners of Spacetalk	(4.0)	(1.0)	-74%	<b>7</b>

## **Revenue from Continuing Operations**

Revenue grew 12% from \$9.2M to \$10.3M, driven by mobile growth. Paying mobile subscribers rose from 26K to 40K, strengthening recurring revenue and margins.

## **Gross Profit**

Gross profit increased 24% from \$4.2M to \$5.2M, supported by higher-margin mobile revenue, with mobile gross profit rising from \$1.2M in 1H23 to \$1.6M in 1H24.

## **Net Operating Expense**

Reduced 23% from \$6.9M in 1H23 to \$5.4M in 1H24, reflecting cost optimisation, automation, and lower people costs.

## **Discontinued Operations**

Losses fell 92% from \$0.6M to \$0.1M in 1H24. This overhang is ending, allowing a full focus on core, profitable mobile services.

## **EBITDA Progress**

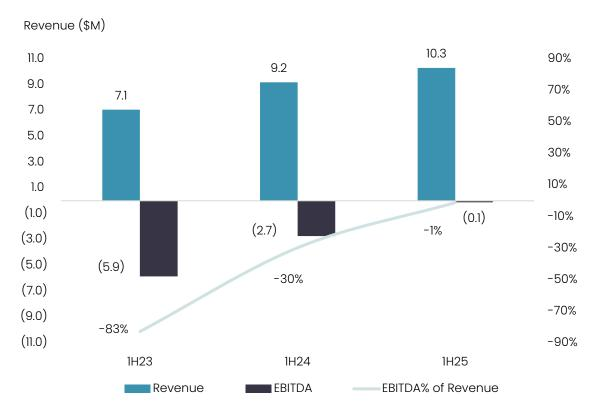
EBITDA improved from (\$2.7M) to (\$0.1M), a 96% turnaround. This reflects higher recurring revenue, automation-driven efficiencies, and disciplined cost management.



# **Progressing Towards Profitability**

## Building a stronger, more efficient business

## **EBITDA% of Revenue**



#### Revenue

- Strong recurring revenue growth in mobile, driving sustained user and revenue expansion.
- Revenue grew from \$9.2M in 1H23 to \$10.3M in 1H24, with mobile subscribers increasing from 26K to 40K, boosting higher-margin revenue.
- Higher quality subscription revenue improving financial performance.

## **Cost Management**

- Focused rightsizing to enhance efficiency.
- Continued cost optimisation and process improvements for sustainable gains.

#### **EBITDA**

- Turnaround progress with EBITDA losses narrowing from (\$2.7M) in 1H24 to (\$0.1M) in 1H25, a 96% improvement.
- Driven by higher mobile revenue, quality subscriptions, and disciplined cost management.
- Operational efficiencies and sustainable growth remain a key focus.

## Half-on-Half Analysis

- EBITDA as a percentage of revenue improved from -106% in 1H23 to -1% in 1H25.
- The foundation for long-term growth is taking shape, with initial signs visible.



# **Highlights: Cash Flow**

## Turning the Tide: Cash flow improvement

Summary Cash Flow Statement (\$M)	1H24	1H25	Change	
Receipts from customers	9.8	8.0	(19%)	Ŋ
Cash paid to suppliers and employees	(11.8)	(9.3)	(22%)	<u></u>
Net cash used in operating activities	(2.2)	(1.7)	(25%)	<b>7</b>
Purchase of intangible assets	(0.9)	(0.7)	(31%)	<b>7</b>
Cash used in investing activities	(1.0)	(0.7)	(32%)	7
Cash flow before financing activities	(3.2)	(2.3)	(28%)	<b>7</b>
Cash flow from financing activities	3.1	3.0	(4%)	7
Net (decrease) increase in cash & cash equivalents	(0.1)	(0.6)	(558%)	<b>7</b>
Cash & cash equivalents at year end	2.9	2.4	(16%)	Ŋ

## **Receipts from Customers**

- Declined 19% from \$9.8M in 1H24 to \$8.0M in 1H25, reflecting the sell-down of older Adventurer watches at a discount and the closure of non-profitable operations
- Prior year included pipeline fills from the Loop watch launch, impacting the comparison.

## **Net Cash from Operations Before Inventory**

Improved 99% from \$0.6M to \$1.2M, driven by cost management, strategic outsourcing, and operating efficiencies.

## **Net Cash Used in Operating Activities**

Reduced 25% from \$2.2M to \$1.7M, as non-revenue-driven costs were removed, strengthening the foundation through automation, outsourcing, and headcount adjustments.

## **Investing Activities**

Invested \$0.7M in growth projects, including Spacetalk v1.5 app—the first step toward a full-fledged v2.0 app and enhanced digital experience.

## Financing & Cash Balance

Raised \$3.0M net of fees, strengthening the balance sheet and bringing cash at period end to \$2.4M.



# **Highlights: Balance Sheet**

## Successful refinancing and extending borrowing

Balance Sheet Items (\$M)	30 Jun 24	31 Dec 24
Cash & cash equivalents	1.8	2.4
Inventory	1.5	2.2
Trade and other receivables	1.1	3.4
Intangible assets	2.2	2.3
All other assets	1.3	1.5
Total Assets	7.9	11.8
Trade and other payables	2.8	3.7
Borrowings	5.0	5.0
All other liabilities	3.9	5.2
Total liabilities	11.7	13.8
Net (liability) / Asset	(3.9)	(2.1)

## **Inventory Management**

Inventory increased 44% from \$1.5M to \$2.2M due to securing end-of-life components for future manufacturing, strengthening the supply chain.

### **Receivables & Cash Flow**

Receivables rose from \$1.1M to \$3.4M, driven by strong December and Black Friday sales. Trade receivables are within terms.

### **Investment in Growth**

Intangible assets increased from \$2.2M to \$2.3M, reflecting ongoing investment in technology and IP.

## **Borrowings**

On 24 February 2025, after Balance sheet date, Spacetalk successfully renegotiated its \$5M loan facility, reducing near-term repayment obligations and freeing up \$0.75M in the next 12 months to support growth initiatives.

## **Liquidity & Liabilities**

Cash improved from \$1.8M to \$2.4M, supported by an equity raise. The rise in liabilities from \$3.9M to \$5.2M is mainly due to unearned revenue from 12-month contracts, with cash recognised over time.



## Spacetalk - Revenue and gross profit summary

## Gross profit increased by 24% year-on-year

(\$'000)	11-	1H24		1H25		change
	Revenue	Gross Profit	Revenue	Gross Profit	Revenue	Gross Profit
Devices	4,710	1,041	4,613	1,369	(2%)	32%
Mobile	1,881	1,154	3,040	1,625	62%	41%
Apps	1,618	1,123	1,220	865	(25%)	(23%)
Schools	908	845	918	877	1%	4%
Seniors	40	23	53	50	33%	117%
Corporate	25	25	455	455	1,720%	1,720%
Total	9,182	4,211	10,299	5,241	12%	24%

### **Revenue Growth**

Overall revenue increased 12% from \$9.2M in 1H24 to \$10.3M in 1H25, driven by strong mobile and device sales.

### **Mobile Revenue Increase**

Mobile revenue grew 62% from \$1.9M in 1H24 to \$3.0M in 1H25, driven by a growing user base. The model is sustainable and scalable globally.

## **Improved Gross Profit**

Gross profit increased 24% from \$4.2M in 1H24 to \$5.2M in 1H25, supported by high-margin mobile and recurring revenue streams.

#### **Revenue Mix Evolution**

Kids devices remain the traditional entry point, with strong margins. However, the true value emerges when customers are in the Spacetalk ecosystem, using mobile plans, seniors' devices, and the Spacetalk App. Each user has multiple touchpoints, increasing lifetime value over time.



## **Device Revenue**

## Device gross profit up 31%

('000)	1H24	1H25	%
Device sales (#)	29.9	28.0	(6%)
Device revenue (\$)	4,710	4,613	(2%)
Device Gross profit (\$)	1,041	1,369	31%
Gross profit %	22%	30%	

### **Device Sales**

- Sales declined slightly from 29.9k to 28.0k units, in line with expectations. Last year, Loop was launched for the first time, leading to pipeline fills as retailers stocked new inventory.
- Legacy stock, including Adventurer, was mostly cleared in the prior year at low margin, reducing its impact on current sales.
- This year, sales were primarily driven by sell-through and reordering patterns rather than initial pipeline fills, with sustainably healthier margins.

#### **Device Revenue**

Revenue remained stable, declining slightly by 2% from \$4.7M to \$4.6M, as expected given the shift from pipeline fills to ongoing reordering cycles.

## **Gross Profit & Margin**

Gross profit increased 31% from \$1.0M to \$1.4M, with margins improving from 22% to 30%. The margin increase reflects a more sustainable business model, as older stock clearance is completed, and the company moves toward higher-margin, more predictable sales patterns.



## **Mobile Revenue**

## Strong subscriber growth and revenue expansion for Spacetalk Mobile

('000)	1H24	1H25	%
Paying mobile subscribers #	26	40	54%
Mobile revenue (\$)	1,881	3,040	62%
Mobile gross profit (\$)	1,154	1,625	41%
Gross profit (%)	61%	53%	

## **Subscriber Growth**

Paying subscribers grew 54% from 26k to 40k, driven by the strategic shift to Spacetalk Mobile. The Spacetalk App is free for Spacetalk Mobile users, increasing adoption and retention.

#### **Revenue Growth**

Mobile revenue rose 62% from \$1.9M to \$3.0M, with higher ARPU and gross profit than the app, reinforcing a strong recurring revenue model.

## **Gross Profit Margin**

Gross profit grew 41% from \$1.2M to \$1.6M, with margins at 53%, reflecting scalable mobile services.

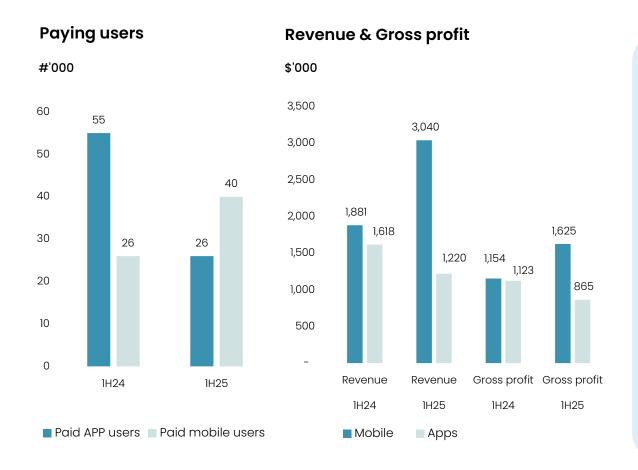
## **Lifetime Value Expansion**

Spacetalk Mobile complements watch, mobile, and app, increasing retention. While the Spacetalk App is free for Spacetalk Mobile users, we are exploring future monetisation strategies.



# **Mobile Drives Higher Profitability**

## Enhancing customer value and ecosystem integration



## Spacetalk Mobile & App

- Mobile revenue increased by 62% (\$1.9M in 1H24 to \$3.0M in 1H25), reinforcing its higher value per user. App revenue declined from \$1.6M to \$1.2M as more users accessed the app for free by having a mobile subscription.
- Gross profit increased significantly for mobile users (\$1.2M to \$1.6M), reinforcing higher margins and stronger economics.
- The strategic shift towards mobile boosts overall profitability, as free appaccess for mobile users increases long-term engagement and retention.
- Future upside: While the app is currently free for mobile users, monetisation opportunities will exist with the release of Spacetalk App v2.0.



# App Revenue – Strong Margins Despite Shift to Mobile Subscriptions

App remains a core part of the user experience, with increasing engagement through mobile plans.

(′000)	1H24	1H25	%
Paying App Users (#)	55	26	(52%)
App revenue (\$)	1,618	1,220	(25%)
App gross profit (\$)	1,123	865	(23%)
Gross profit (%)	69%	71%	

## **App Usage Remains Strong**

Since the launch of App 1.5 in 4Q25, the average time spent on the app has increased.

## Shift to Mobile - Higher Revenue & Retention

Paying app users declined 52% as more users were migrated to mobile plans, which include free app access. This transition aligns with our strategy to increase lifetime value and strengthen recurring revenue.

## **Future Monetisation Opportunities**

A large non-paying app user base remains an opportunity for future monetisation through expanded features and premium services.

## **High Gross Profitability Maintained**

Despite a revenue shift, gross profit margins improved from 69% in 1H24 to 71% in 1H25, reinforcing the app's strong unit economics even as its role in the ecosystem evolves.



## **School Revenue**

Higher engagement drives margin growth despite declining school base

	1H24	1H25	%
Schools (#)	1,106	1,018	(8%)
(000)			
School revenue (\$)	908	918	1%
School gross profit (\$)	845	877	4%
Gross profit (%)	93%	96%	

## **School Participation**

The number of schools using Spacetalk services declined by 8% from 1,106 to 1,018, but the rate of decline has slowed compared to prior years. While we expect a decline over time, we continue to monitor trends closely.

### **Revenue Growth**

Despite a challenging market with statewide adoption of new school and student management platforms, that integrate attendance monitoring and messaging, revenue still grew by 1% from \$0.91M to \$0.92M. This growth was driven by higher usage per school rather than pricing changes. Increased SMS sales and greater engagement contributed to overall growth.

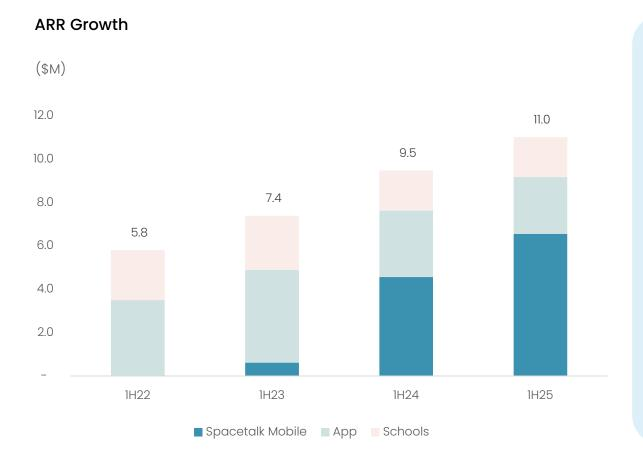
## **Gross Profit Margin**

Gross profit rose 4% from \$0.85M to \$0.88M, with margins improving from 93% to 96%. This reflects higher usage per school, which is driving stronger profitability, even as external market pressures increase.



# **Spacetalk - Growing Recurring Revenue**

Focus on building a sustainable & predictable revenue base



## App Subscriptions – Strengthening Financial Stability \$2.6M

- Increased engagement & functionality drive usage growth.
- Price adjusted from \$5.99 to \$7.99/month, further supporting long-term stability.

## **Expansion in Mobile Subscriptions \$6.6M**

Higher ARPU & customer lifetime value, plus opportunities to expand beyond watch-based products.

#### School Revenue \$1.8M

Recurring SMS & licensing revenue adds stability & resilience to overall revenue streams.

## Scaling Recurring Revenue & ARR Growth

ARR rose from \$5.8M in 1H22 to \$11.0M in 1H25, reflecting effective execution of a subscription-first strategy.



# Debt Facility Comparison: Before and After Refinancing

## Debt Facility at 31 Dec '24

\$5M 9.5%

Loan amount Interest rate stability

## Loan Classification Adjustments & Amortisation Schedule:

\$1.75M classified as a current liability

\$3.25M classified as a non-current liability

## **Repayment Schedule**

Mar 2025	\$1.0M
Sep 2025	\$0.75M
Mar 2026	\$1.0M
Mar 27	\$2.25M

#### **Covenants**

## Minimum Cash Balance

Required to maintain at least \$0.75M at all times

### **EBITDA Covenant**

Specific quarterly targets effective from 31 March 2025

## New Debt Facility from Feb'25

\$5M 9.5%

Loan amount Rate remains unchanged, maintaining cost predictability

## Loan Classification Adjustments & Amortisation Schedule:

\$1.0M classified as a current liability

\$4.0M classified as a non-current liability

## **Revised Repayment Schedule**

Mar 2025 – Feb 2026	\$0.100M / per month
Mar 26 – Mar 27	\$0.125M / per month
Mar 2027	Final payment of outstanding capital

### Covenants

## Minimum Cash Balance

Required to maintain at least \$0.75M at all times

#### **EBITDA Covenant**

Specific quarterly targets effective from 30 June 2025

## **Supports Growth Intiatives**

Effectively freeing up \$0.75M in liquidity over 12 months.



# New Debt Facility – Strengthening Financial Flexibility

Revised repayment terms provide stability and support growth

## **Revised Loan Facility Repayments**

(\$M)





## Important legal information

This presentation has been prepared by Spacetalk Ltd. ("Spacetalk," or "Company," or "SPA"). This presentation:

- has been prepared in good faith and with reasonable care. Neither SPA nor any other person makes any representation or warranty, express or implied as to the accuracy, reliability, reasonableness or completeness of the contents of this presentation (including any projections, forecasts, estimates, prospects and returns), and any omissions from this presentation. To the maximum extent permitted by law, SPA and its respective officers, employees and advisers disclaim and exclude all liability for any loss or damage (whether or not foreseeable) suffered or incurred by any person acting on any information (including projections, forecasts, estimates, prospects and returns) provided in, or omitted from, this presentation or any other written or oral information provided by or on behalf of SPA.
- is intended to be general background information only and is not intended to be relied upon. The information in this presentation does not take into account your financial objectives, situations or needs. Investor should consult with their own legal, tax, business and/or financial advisers in connect with any investment decision.
- should be read in conjunction with Spacetalk's financial reports and market releases on ASX.
- may include forward-looking statements about Spacetalk and the environment in which Spacetalk operates, which are subject to significant uncertainties and contingencies, many of which are outside the control of Spacetalk - as such undue reliance should not be placed on any forward-looking statements as actual results or performance may differ materially from these statements.
- includes statements relating to past performance, which should not be regarded as a reliable guide to future performance.
- includes certain financial information which Spacetalk considers useful to assist in evaluating Spacetalk's performance, however, such information has not been subject to audit or review in accordance with Australian Auditing Standards.
- All dollar values are in Australian dollars (A\$) unless otherwise stated.



Spacetalk Ltd (ASX:SPA)
Investor Lunch Presentation
May 2025

## **Simon Crowther**

CEO and Managing Director investors@spacetalk.co

## Follow us for updates

investorhub.spacetalk.co





# **SPACETALK**

spacetalk.co

