

DISCLAIMER

This presentation has been prepared by iCar Asia Limited (Company) together with its related bodies corporate (iCar Group). The material contained in this presentation is intended to be general background information on the iCar Group and its activities.

The information is supplied in summary form and is therefore not necessarily complete. It should be read in conjunction with the Company's other periodic and continuous disclosure announcements filed with the Australian Securities Exchange and in particular the Company's latest half year results. It is not intended that it be relied upon as advice to investors or potential investors, who should consider seeking independent professional advice depending upon their specific investment objectives, financial situation or particular needs. The material contained in this presentation may include information derived from publicly available sources that have not been independently verified. No representation or warranty is made as to the accuracy, completeness or reliability of the information.

All amounts are in Australian dollars unless otherwise indicated.

Unless otherwise noted, financial information in this presentation is based on A-IFRS. iCar Group uses certain measures to manage and report on its business that are not recognised under Australia Accounting Standards or IFRS. These measures are collectively referred to in this presentation as 'non-IFRS financial measures' under Regulatory Guide 230 'Disclosing non-IFRS financial information' published by ASIC. Managements uses these non-IFRS financial measures to evaluate the performance and profitability of the overall business and the Company believes that they are useful for investors to understand the Company's financial condition and results of operations. Unless otherwise specified those non-IFRS financial measures have not been subject to audit or review in accordance with Australian Accounting Standards.

Forward-looking statements are statements about matters that are not historical facts. Forward looking statements appear in a number of places in this presentation and include statements regarding the iCar Group's intent, belief or current expectations with respect to business and operations, market conditions, results of operations and financial condition, including, without limitation, future loan loss provisions, financial support to certain borrowers, indicative drivers, forecasted economic indicators and performance metric outcomes.

This presentation contains words such as 'will', 'may', 'expect', 'indicative', 'intend', 'seek', 'would', 'could', 'could', 'continue', 'plan', 'probability', 'risk', 'forecast', 'likely', 'estimate', 'anticipate', 'believe', or similar words to identify forward-looking statements. These forward-looking statements reflect the iCar Group's current views with respect to future events and are subject to change, certain risks, uncertainties and assumptions which are, in many instances, beyond the control of iCar Group, and have been made based upon the iCar Group's expectations and beliefs concerning future developments and their potential effect upon us. There can be no assurance that future developments will be in accordance with the iCar Group's expectations or that the effect of future developments on the iCar Group will be this anticipated. Actual results could differ materially from those which the iCar Group expects, depending on the outcome of various factors. Factors that may impact on the forward-looking statements made include, but are not limited to, general economic conditions in Australia, competition in markets in which the iCar Group will operate and the inherent regulatory risks in the business of the iCar Group.

When relying on forward-looking statements to make decisions with respect to us, investors and others should carefully consider such factors and other uncertainties and events. The iCar Group is under no obligation to update any forward looking statements contained in this presentation, where as a result of new information, future events or otherwise, after the date of this presentation.

EXECUTIVE SUMMARY

- iCar Asia has built itself into leading market positions as the largest and most trusted automotive portals in Malaysia, Thailand and Indonesia
- 2017 has been a transformational year for the business, with the right choices of investment in product and technology, marketing optimisation and sales reshaping that have delivered a return to sustainable growth across all markets
- In 2017 iCar Asia delivered revenue growth of 41% YoY (FOREX-neutral) to A\$9.1m
- Of the A\$2.4m of additional revenue in 2017, A\$2.0m (81%) flowed through to EBITDA with losses decreasing by 14% YoY

- iCar Asia is fully funded through to break even with A\$21.5m in cash at 31 December 2017 and conditional access to a total of A\$37.4m
- In 2018 we intend to take the next step on the defined path to regional dominance and financial sustainability. The focus will be to grow the core business and leverage the investment in 2017 across the key areas of:











2017 REVENUE UP1

41%

YoY TO A\$9.1M

DECEMBER AUDIENCE VOLUMES UP

48%

YoY TO 11.2M UNIQUE VISTORS

DECEMBER TOTAL LISTINGS UP

12%

YoY TO 479K

A\$21.5M

ACCESS TO A\$37.4M⁵

2017 EBITDA POSITION IMPROVED

14%

YoY LOSS DOWN A\$2.0M

DECEMBER LEADS² **VOLUMES UP**

42%

YoY TO >1.0M

DECEMBER BUMP³ **VOLUMES UP**

52%

YoY TO **247K**

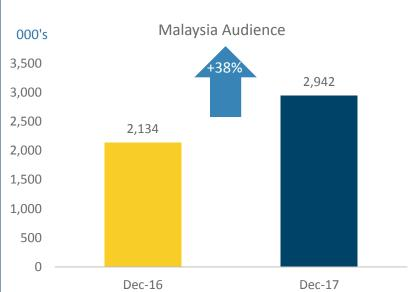
EXTENDED AUTOMOTIVE VERTICAL LEADERSHIP

IN MALAYSIA, THAILAND AND INDONESIA6

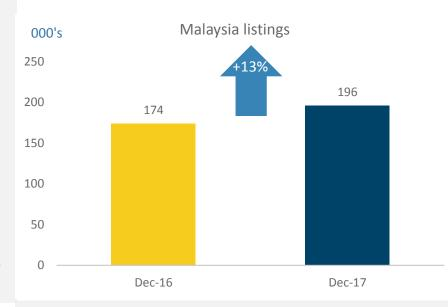
CASH AT BANK⁴

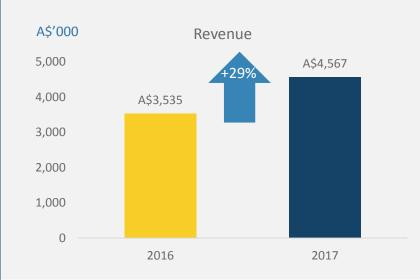
MALAYSIA GROWING STRONGLY AND SET TO ACCELERATE IN 2018

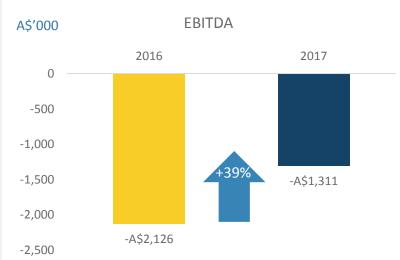








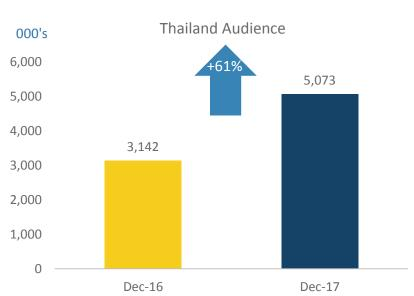




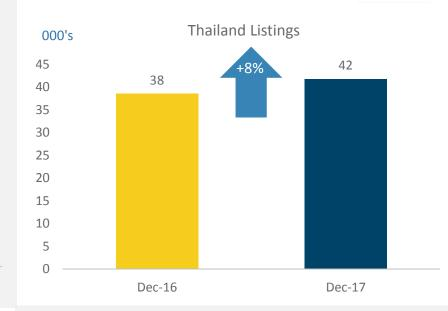
- 29% YoY Revenue growth and 39% improvement in EBITDA loss
- Audience growth accelerated in 2H reaching 38% YoY growth in December and 5.4x our nearest vertical competitor
- Leads growing strongly with 55% YoY growth in December
- Listings growing at 13% YoY 10x more than our nearest vertical competitor and 1.7x our nearest horizontal competitor
- 64% of car manufacturers and 16% of new car dealers now paying to advertise

THAILAND FURTHERING ITS LEADERSHIP POSITION AND EXTENDING PROPOSITION INTO NEW SERVICES

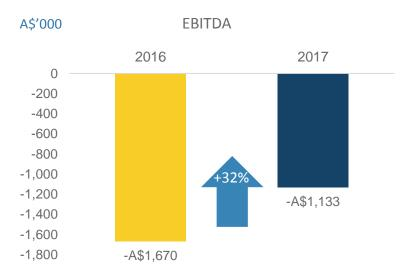








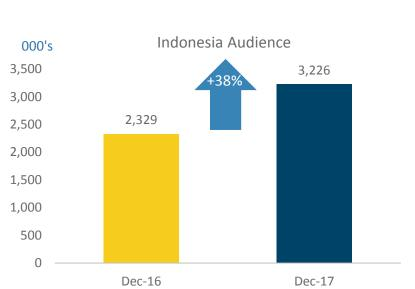




- 39% YoY Revenue growth and 32% improvement in EBITDA loss
- Increased vibrancy with both audience and lead growth reaching over 60% YoY growth in December and 4.2x our nearest vertical competitor
- Listings growing at 8% YoY 2.1x more than our nearest vertical competitor and 1.3x our nearest horizontal competitor
- 36% of car manufacturers and 4% of new car dealers now paying to advertise

INDONESIA GAINING MOMENTUM AND INCREASING MONETISATION

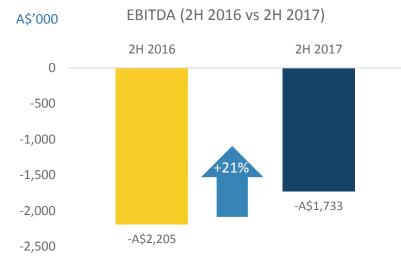












- 87% YoY Revenue growth
- 2017 EBITDA loss flat YoY but 21% improved in 2H YoY
- Audience growth accelerated in 2H reaching 38% YoY growth in December
- Leads growing at 16% YoY growth in December
- Listings growing at 12% YoY 4.3x more than our nearest vertical competitor and 1.1x our nearest horizontal competitor
- 19% of car manufacturers and 14% of new car dealers now paying to advertise on iCar's network



FINANCIALS

- 2017 revenue grew 37% on prior year (41% FOREX-neutral) to A\$9.1m
- Tight cost control resulted in an increase in operating costs of only 2%.
- Of the A\$2.4m of additional revenue in 2017, A\$2.0m (81%) flowed through to EBITDA
- Focus in FY2019 on continuing to grow revenue profitably and take another large step towards cashflow break-even
- As at 31 December Company could conditionally access a maximum of A\$37.4m after fees (including options from capital raise in Dec 2017 and the loan facility)

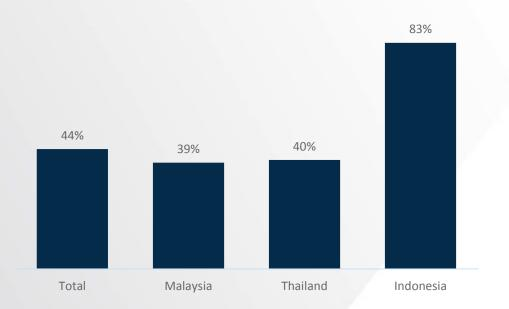
A\$'000	2017	2016	YoY
Revenue	9,111	6,663	37%
Employee	11,034	10,612	4%
Marketing	7,028	6,930	1%
Other	2,875	2,934	(2%)
Operating Costs	20,937	20,476	2%
EDITDA	(11,826)	(13,813)	14%

A\$'000	31st Dec 2017	
Cash	21,477	Available cash, cash equivalents and investments
Options	11,111	Maximum assuming all options exercised pre-June 2019
Loan	4,850	Loan facility less initial commitment fees
Conditionally Available Funds	37,438	

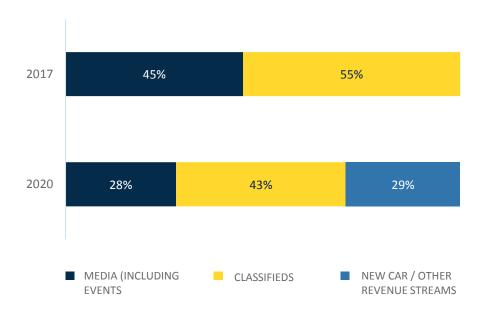


ICAR ASIA IS ANTICIPATED TO REACH MONTHLY EBITDA PROFITABILITY IN Q4 2019

Revenue CAGR – 2017 to 2020



Revenue Distribution – 2017 vs 2020



Malaysia and Thailand are anticipated to reach monthly EBITDA profitability in Q4 2018, and Indonesia in Q4 2020

Revenue distribution is anticipated to become more diverse with the growth of New Car revenue and Other Revenue Streams (including Finance and Insurance)



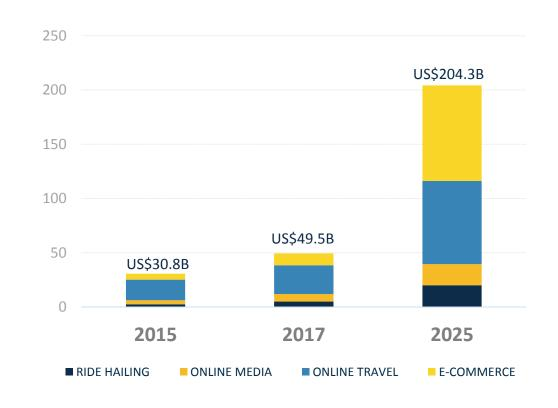
ASEAN REGION CONTINUES TO BUILD MOMENTUM



DIGITAL TRANSFORMATION IS GAINING MOMENTUM ACROSS ASEAN AND SET TO BE A >US\$200B IN 2025

- ASEAN 600m population with 260m online in 2016, predicted to grow to 480m in 2020
- Southeast Asia's internet economy will grow to US\$200B by 2025 driven mostly by the growth of online travel, e-commerce, and online media
- US\$13B invested in Southeast Asia since 2015 in digital companies
- Further growth forecast with impact of infrastructure investment in ASEAN including Chinese investment in The Belt and Road Initiative driving automotive sales

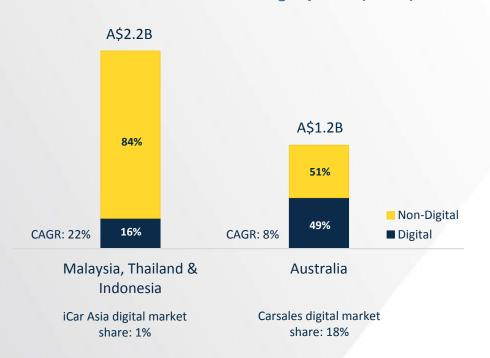
South East Asia Internet e-Conomy Market Size (US\$B)



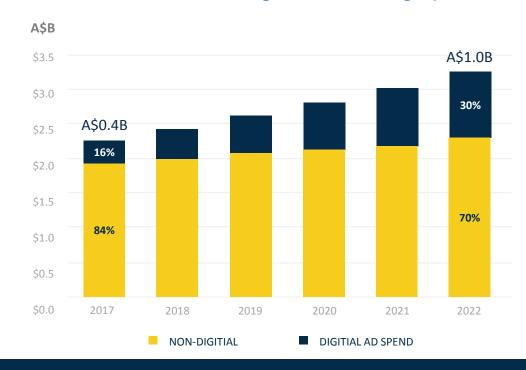


ICAR ASIA OPERATES IN A \$2 BILLION MARKET WITH LESS THAN 15% SPENT ON DIGITAL

New Car Advertising Spend (2016)



Forecast New Car Digital Advertising Spend



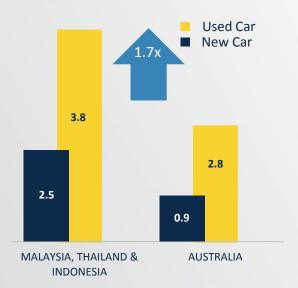
Significant auto advertising spend with a growing digital component (CAGR 22%)

Digital represents a A\$1b opportunity by 2022

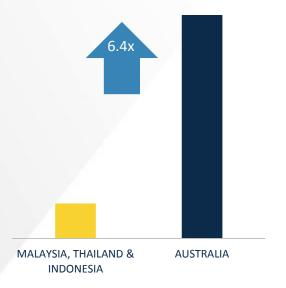


SIGNIFICANT UPSIDE POTENTIAL ACROSS OUR CORE MARKETS

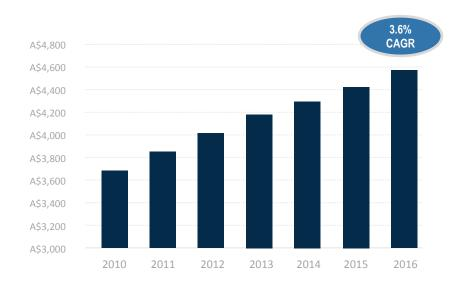
No. of Vehicles Transacted (2017)



Number of Vehicles per 1,000 Population (2014)



GDP per Capita Growth*





KEY DELIVERABLES IN OUR BUSINESS TRANSFORMATION

BUSINESS TRANSFORMATION HAS BEEN ACHIEVED

AREAS OF TRANSFORMATION	KEY MILESTONES	
STRATEGY	 Long term strategy clearly defined Used car business model reset and optimized Media business on track and extended into Events New Car strategy and transactional business model defined and launched 	
FINANCIAL	 Revenue growth of 41% year on year (FOREX neutral) and strong performance across all geographic markets Clear path to break-even with capital raise provided access to funds 	
MARKET POSITION	Expanding leadership position across all geographic markets	
TECHNOLOGY	 Single Technology Platform enabling efficiency in development (speed and cost) Dealer apps live in all markets Messaging live in all markets New Car product delivered including ground breaking Artificial Intelligence powered chatbot Product extension into new areas including Data Solutions – iCarData 	
TEAM	 New CEO joined June 2016 Key changes and additions made to management team Board strengthened in 1H 2017 	



USED CAR – ENGAGEMENT WITH CORE PROPOSTION AND EXTENDING INTO NEW OPPORTUNITIES

DEALER APPLICATION



DEALER APP TAKE-UP

	Malaysia	Thailand	Indonesia
Dealer Penetration ¹	50%	64%	97%
Active Users ¹	53%	58%	33%

PROPOSITION EXTENSION







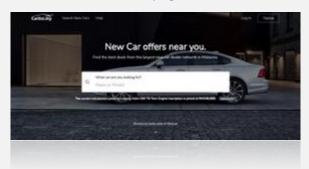




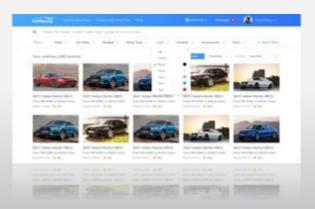
NEW CAR PROPOSITION WILL UNLOCK OPPORTUNITIES IN THE VALUE CHAIN

NEW CAR PLATFORM REINVENTING THE DIGITAL NEW CAR BUYING EXPERIENCE

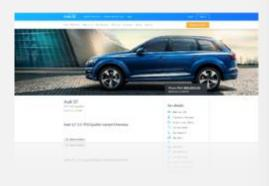
Homepage



Search Results



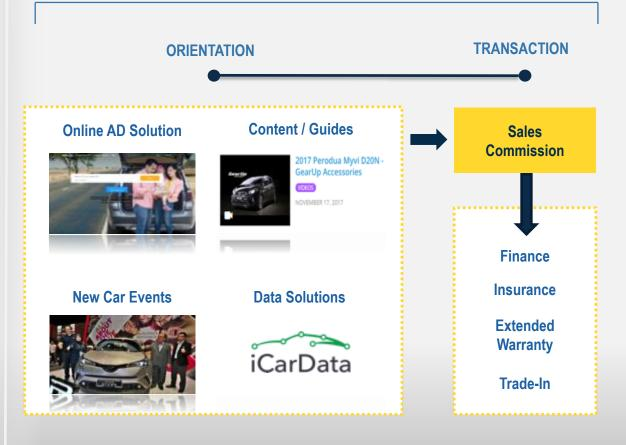
Car Details



Al Chatbot



TRANSACTION MODEL UNLOCKING REVENUE IN THE CAR BUYING PROCESS



CONTINUED INVESTMENT IN KEY AREAS OF THE BUSINESS TO INCREASE MONETISATION AND DRIVE EXPANSION INTO NEW AREAS

USED CAR	NEW CAR	TECHNOLOGY
 New dealer apps increasing engagement with dealers and customers Android and iOS Apps live in all markets Focus on driving App take up and activity per account Dealer in person training and content series in progress 52% increase in 'bumps' (ability to purchase in-app) in Dec-17 	 New Car platform built in partnership with all OEM's Launched world first Al-enabled chatbot for the auto industry Finance partnerships with auto lenders in all markets established Car Event schedule for 2018 finalised and pre-sold 	 Completed migration of all businesses onto a single platform Elastic search roll-out, messaging platform, machine learning/AI, iCar chatbot Increase in efficiency and speed of development along with reduction in IT capital spend
DEALER APPLICATION	NEW CAR PLATFORM	SINGLE TECHNOLOGY PLATFORM elasticsearch

APPENDIX



COMPANY OVERVIEW



Listed on Australian Securities Exchange, iCar Asia (ASX: ICQ) owns and operates ASEAN No. 1 network of automotive shopping portals operating in the three largest automotive markets – Malaysia, Indonesia, and Thailand.

Currently over 11 million people visit an iCar Asia website to research, buy, or sell a car.















MALAYSIA

INDONESIA

THAILAND



ICAR ASIA MILESTONES





Over 1 million car transactions per year per country

Suitable set of acquisition targets as early stage vertical leaders



ICAR ASIA BOARD



GEORG CHMIEL DIRECTOR AND EXECUTIVE CHAIRMAN













PATRICK GROVE

NON-EXECUTIVE DIRECTOR





























BCG

SYED KHALIL IBRAHIM

INDEPENDENT,

NON-EXECUTIVE DIRECTOR,

CHAIR OF NOMINATION AND

REMUNERATION COMMITTEE





RICHARD KUO

INDEPENDENT, NON-EXECUTIVE DIRECTOR, CHAIR OF AUDIT AND RISK COMMITTEE







BÉLL POTTER





INDEPENDENT, NON-EXECUTIVE DIRECTOR











GROUP EXECUTIVES AND COUNTRY MANAGERS



HAMISH STONE

CHIEF EXECUTIVE OFFICER (JUNE 2016)













JOE DISCHE
CHIEF FINANCIAL OFFICER
(JUNE 2014)











JONATHAN ADAMS CHIEF MARKETING OFFICER (APRIL 2017)

UPFRONT













PEDRO STTAU
CHIEF INFORMATION OFFICER
(APRIL 2015)











JAMIE NG GROUP HEAD OF EVENTS (JULY 2017)







GAN KIAN YEH GROUP SALES DIRECTOR (MAY 2013)







BERNARD LEE MALAYSIA (JANUARY 2018)







PORNLADDA
DATHRATWIBUL (KUNG)
THAILAND
(JANUARY 2016)









REGIA GLAMOURIA INDONESIA (MAY 2013)









