## RIU EXPLORERS CONFERENCE

February 2020



ASX: AGS



## The Wilcherry Gold Project A Growing High Grade, Shallow Gold System



## Cautionary & Competent Persons Statements

ASX: AGS

#### **Cautionary and Forward Looking Statements**

This presentation has been prepared by Alliance Resources Limited ("Alliance"). The information contained in this presentation is of a general nature only and does not constitute an offer to issue, or to arrange an issue, of securities or financial products. The information contained in this presentation is not investment or financial product advice and is not intended to be used as the basis for making an investment decision. This presentation has been prepared without taking into account the investment objectives, financial situation or particular needs of any particular person.

Before making an investment decision on the basis of this presentation, the investor needs to consider, with or without the assistance of a financial advisor, whether the investment is appropriate with due regard for their particular investment needs, objectives and financial circumstances.

This announcement includes certain forward looking statements, including, without limitation, those concerning economic outlook for the mining industry, expectations regarding gold prices, exchange rates, production rates and costs and other operating results, growth prospects and the outlook for the Company's operations contain or comprise certain forward looking statements that involve various risks and uncertainties. Although the Company believes that the expectations reflected in such forward looking statements are reasonable at the date of the announcement, no assurances can be given that such statements will prove to have been correct.

To the maximum extent permitted by law, none of Alliance's directors, officers, employees, advisors or agents, accepts any liability, including, without limitation, any liability arising out of fault or negligence, for any loss or damage arising from the use of the information contained in this document nor is any obligation assumed to update such information. In particular, no representation or warranty, express or implied, is provided as to its accuracy, completeness or currency of the information contained in this document. To the maximum extent permitted by law and the ASX Listing Rules, the Company accepts no obligation to correct or update the information or statements contained therein.

#### **Competent Person's Statement**

The information in this report that relates to the Exploration Results is based on information compiled by Mr Anthony Gray and Mr Stephen Johnston. Mr Gray is a Member of the Australian Institute of Geoscientists and is a part-time contractor to Alliance Resources Ltd. Mr Johnston is a Member of the Australasian Institute of Mining and Metallurgy and is a director of Alliance Resources Ltd. Mr Gray and Mr Johnston have sufficient experience which is relevant to the style of mineralisation and type of deposit under consideration and to the activity which they are undertaking to qualify as Competent Persons as defined in the 2012 Edition of the 'Australasian Code for Reporting of Exploration Results, Mineral Resources and Ore Reserves'. Mr Gray and Mr Johnston consent to the inclusion in the report of the matters based on their information in the form and context in which it appears.

## **Corporate Overview**

**Capital Structure and Shareholders** 



CAPITAL STRUCTURE		<b>BOARD &amp; EXECUTIVE MANAGEMENT</b>		
Shares on Issue	154.0 M	Ian Gandel Chairman	Mining entrepreneur with 25+ years in the exploration and mining industry. Non-Executive Chairman, Alkane Resources Ltd	
Mkt Cap @ \$0.11	\$16.9 M	channan		
Cash @ 31 Dec 2019	\$ 1.4 M	Tony Lethlean Director	25+ years in underground mining, stockbroking and project finance, including CIBC World Markets. Non-Executive Director, Alkane Resources Ltd	
Listed Investments	\$ 0.2 M	Steve Johnston	38 years in exploration, mining, project management	
Enterprise Value	\$15.3 M	Director	& corporate administration. Previous roles include Exco, Croesus, Metana and Metals Exploration	
Options	12.4 M	Kevin Malaxos Managing Director	mining and project management. Providually relac	
MAJOR HOLDERS		Bob Tolliday	Chartered Accountant with 30+ years in accounting,	
Abbotsleigh	68.2 %	CFO & Co. Secretary	audit, corporate finance, including with KPMG and Pitcher Partners	
Sandon Capital	10.7 %	Anthony Gray	20+ years in exploration and mining geology. Previous roles with WMC, Barra Resources, Breakaway Resources and Octagonal Resources	
Top 20 holders	90.7 %	Exploration Manager		

## **ADVANCED GOLD PROJECT**

#### **Progressing Weednanna Towards Production**



ASX: AGS

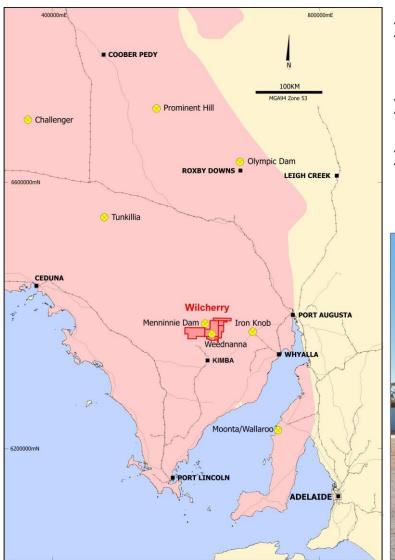


- High Grade, Shallow Gold System 181,000 oz @ 5.1 g/t gold (49% Indicated Resources)
- Scoping Study<sup>1</sup> very positive and supports a new 250,000 tpa gold plant on site
- Independent Technical Report<sup>2</sup> valued Weednanna at \$22.9M
- Further drilling planned to increase Indicated portion of resources to support Feas. Study
- Significant exploration upside at Weednanna and surrounds (Wilcherry Gold Camp)

2. Source: ASX announcement 10 September 2019

<sup>1.</sup> Source: ASX announcement 18 April 2019

# Wilcherry Project



- Located in the Gawler Craton, northern Eyre Peninsula, 40 km north of township of Kimba
- > Alliance (100%)
- Alliance owns an 80 person accommodation village on leasehold land in Kimba which will service construction workforce



ALLIANCE RESOURCES

ASX: AGS

LIMITED

Gold is the focus, but there is also magnetite (iron)...

Alliance drilling results     Alliance drilling result   60300mE     Historic drilling result   0	14m @ 36.1 g/t Au from 118m
Maximum Gold in Drilling   Si     0.0 - 0.2 gft Au   Si     0.2 - 0.5 gft Au   Si     0.5 - 1.0 gft Au   Si     5 - 10 gft Au   Si     > 10 gft Au   Si     Alliance RC drillhole collar   Si	3m @ 1.82 g/t Au   4m @ 1.12 g/t Au   3m @ 1.14 g/t Au   3m @ 3.1 g/t Au   3m @ 5.1 g/t Au   3m @ 5.5 g/t Au   7m @ 12.2 g/t Au
57300ml 49m @ 6.3 g/t Au from 45m	6m @ 3.3 g/t Au 6m @ 4.5 g/t Au 14m @ 5.7 g/t Au 5HOOT 2 7m @ 11.1 g/t Au 10m @ 6.8 g/t Au 1m @ 20.5 g/t Au
49m @ 5.3 git Au   7m @ 1.5 git Au   36m @ 5.3 git Au   (5m @ 1.7 git Au)   (15m @ 1.7 git Au)   (15m @ 1.2 git Au)   (15m @ 1.2 git Au)   (15m @ 1.2 git Au)   (15m @ 1.3 git Au)	2 m @ 61.1 g/t Au 14m @ 4.8 g/t Au 9m @ 9.5 g/t Au 2m @ 3.15 g/t Au 6m @ 13.63 g/t Au 6m @ 22 g/t Au 4m @ 3.9 g/t Au 4m @ 5.3 g/t Au 4m @ 5.3 g/t Au 4m @ 3.8 g/t Au 4m @ 2.1 g/t Au
Immediately fam Immediately fam   Immediately fam Immediately fam	16m @ 3.2 gt Au     4m @ 4.6 gt Au     4m @ 2.9 gt Au     4m @ 11.6 gt Au

- Bonanza High Grade Gold Shoots<sup>1</sup>:
  - 60m @ 5.7 g/t Au (Shoot 1)
  - 14m @ 36.1 g/t Au (Shoot 3)
  - 15m @ 18.2 g/t Au (Shoot 4)
  - 20m @ 12.4 g/t Au (Shoot 5)
  - 7m @ 16.6 g/t Au (Shoot 7)
- Majority of shoots open and potential for new shoots
- Metallurgical recovery >90% for Shoots 2, 3, and 4 with further work conducted on Shoot 1 (68%)

1. Alliance ASX announcements 3 April 2017, 10 April 2017, 28 August 2017, 30 November 2017, 17 January 2018, 4 April 2018, 16 July 2018, 29 November 2018 and 8 July 2019

#### Weednanna is also a magnetite (iron) deposit

- Weednanna and adjacent iron deposits were subject of mining studies by Ironclad, 2012-2014
- Tenement resources total 224 Mt @ 28.8% Fe<sup>2</sup> (incl. 11.2 Mt @ 41.97% Fe at Weednanna
- Iron ore price currently US\$85/t <sup>3</sup>

2. Ironclad Mining Ltd Annual Report 2014

3. NYMEX traded 62% Fe Ore Price US\$92 (31 Jan 20); 1 AUD 0.677 USD (31 Jan 20) = A\$126.87/t

ALLIANCE

ASX: AGS

IMITED

**Mineral Resource Estimate** 



The maiden Mineral Resource Estimate is classified as Indicated and Inferred in accordance with the JORC Code 2012 Edition, as follows:

Classification	Tonnes	Grade	Ounces	
Above Pit Shells (\$2,0	000 AUD) >0.5 g/t gold			
Indicated	488,000	3.8	59,000	
Inferred	209,000	2.8	19,000	
Sub-Total	697,000	3.5	78,000	
Below Pit Shells (\$2,0	00 AUD) >2.0 g/t gold - Un			
Indicated	102,000	8.8	29,000	
Inferred	298,000	7.8	74,000	
Sub-Total	400,000	8.0	103,000	8 g/t gold below pits
Total - Open Pit & Un	derground Potential (Rep			
Indicated	590,000	4.6	88,000	
Inferred	507,000	5.7	93,000	
TOTAL	1,097,000	5.1	181,000	

The reported Mineral Resource is that proportion of gold contained within \$2,000 AUD pit shells >0.5 g/t gold and underground potential >2.0 g/t gold

Optimisations were also run for \$1,600 AUD and \$1,800 AUD pit shells at the same open pit and underground cut-off grades, resulting in <u>only</u> a 4.5% and 0.5% reduction in contained gold, respectively

#### > A robust deposit with outstanding grades, economic potential <u>and</u> upside

#### Delivered < 2 years after project entry</p>

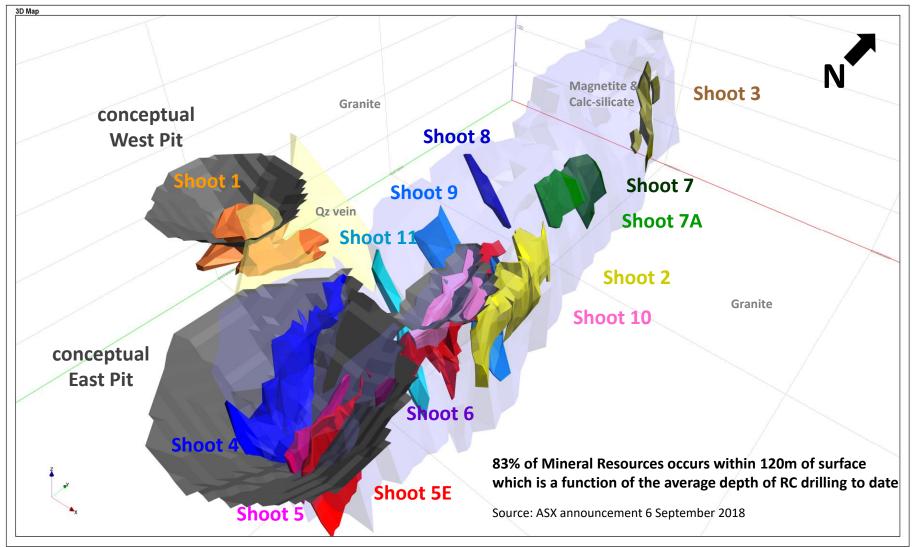
#### Source: ASX announcement 6 September 2018

Alliance is not aware of any new information or data that materially affects the above information included in this presentation and all material assumptions and technical parameters underpinning the above mentioned Mineral Resource Estimate continue to apply and have not materially changed

#### **3D Geological Model**



ASX: AGS



3D view down to northwest

- 1. Source: ASX announcement 18 April 2019
- All material assumptions underpinning the above mentioned financial information continue to apply and have not materially changed
- 3. ASX Listing Rules do not permit disclosure of production targets and financial forecasts where inferred mineral resources are a determining factor in project viability

**Scoping Study Outcomes** 

- Independent Scoping Study (Mining One)<sup>1, 2</sup>
  - Study positive and supports new 250 ktpa gold plant on site Ο
  - Based on 49% Indicated and 51% Inferred resources<sup>3</sup> Ο
  - Using gold price of A\$1,700/oz Ο
  - Total capital ~\$44 million Ο
    - New 250,000 tpa processing facility & TSF ~\$36 m
    - Open pit pre-strip ~\$8 m
  - Open pit followed by underground development Ο
  - The outcome has allowed Alliance to commence further drilling: 0
    - to extend the mineral resources, and
    - to infill the mineral resources in order to increase the ratio of Indicated to Inferred mineral resources





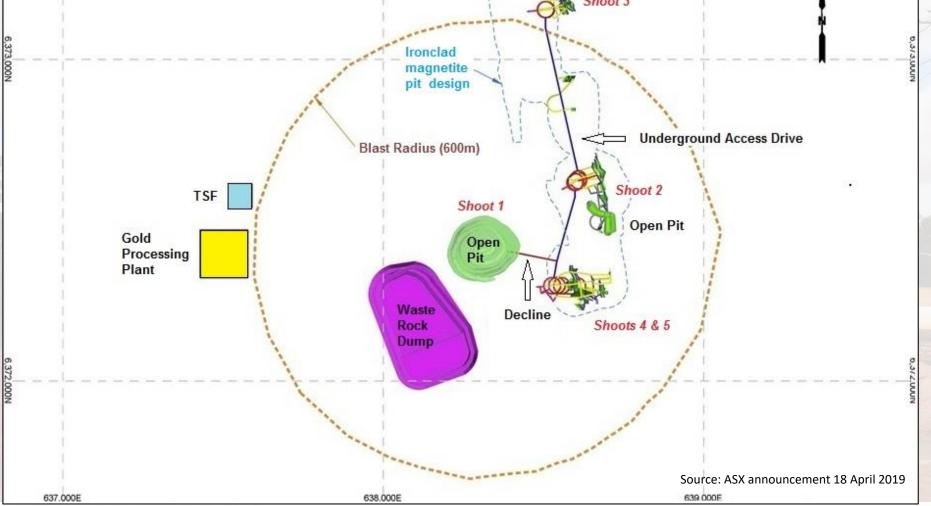
ASX: AGS

**Scoping Study – General Site Layout** 

1:10000

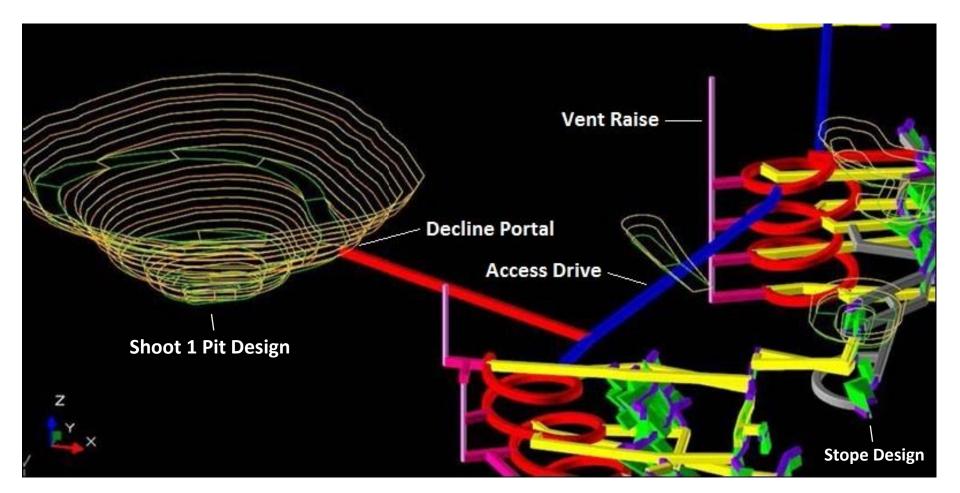






637,000E

**Scoping Study – Open Pit and Underground Mining Areas** 



Source: ASX announcement 18 April 2019

ALLIANCE

LIMITED

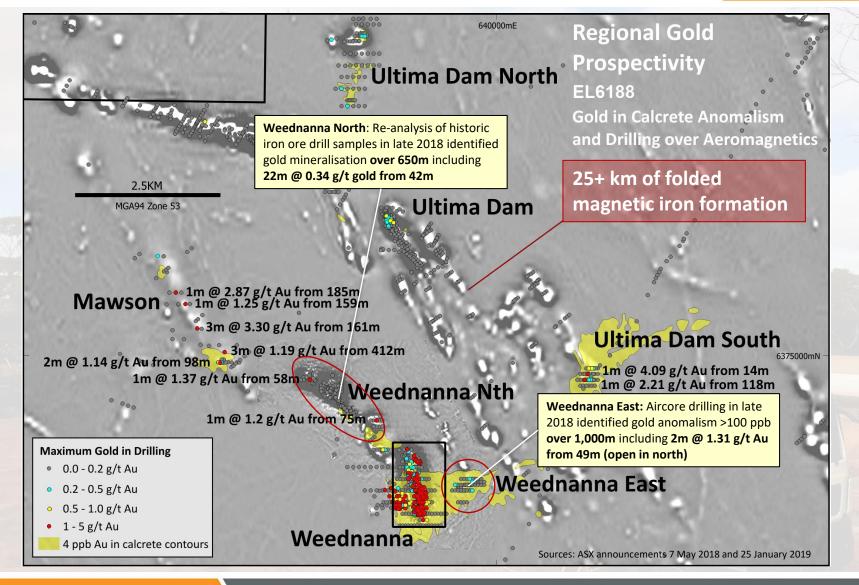
RESOURCES

## **Near-Regional Gold Potential**

Wilcherry Gold Camp – gold in iron skarns



ASX: AGS



## **Future Work**

#### CONTINUE WEEDNANNA GOLD EXPLORATION

- Infill and extend known mineralisation
- Revise mineral resource estimate (H1 2020)

#### CONTINUE PRE-FEASIBILITY STUDY WORKS

- Metallurgical testwork (1H 2020)
- Update existing baseline environmental studies (1H 2020)
- Regulatory approvals & project delivery schedule (2H 2020)

#### > CONTINUE REGIONAL GOLD EXPLORATION (2020/21)

- Define limits of Weednanna East gold in regolith anomaly
- Conceptual structural targeting using aeromagnetics
- Better define and assess surface geochemical targets
- Continue review of historic drilling data
- Drill test priority target areas

#### REVIEW IRON ORE POTENTIAL (2020)

"GOAL – BUILD A PROFITABLE GOLD MINE IN THE KIMBA DISTRICT"



ASX: AGS

### **Contact Details**



ASX: AGS

Kevin Malaxos Managing Director

Alliance Resources Limited Suite 3, 51-55 City Road Southbank Victoria 3006 T +61 3 9697 9090 F +61 3 9697 9091

Email: info@allianceresources.com.au Website: www.allianceresources.com.au

BULLION

allianceresources.com.au