#### **ASX Release**



#### 25 October 2021

# Presentation on Q1 September FY22 Quarterly Report and audio webcast

Mr Craig Jetson, Managing Director & CEO, will brief analysts and institutional investors on the Q1 September FY22 Quarterly Report at 11:00 am Australian Eastern Daylight Time (UTC + 11 hours) on Monday 25 October 2021.

#### Analysts and institutional investors

Analysts and institutional investors can register for the briefing at https://s1.c-conf.com/diamondpass/10016684-am98k1.html.

#### Shareholders and media

A live audio webcast of the briefing will be available on St Barbara's website at stbarbara.com.au/investors/webcast or by <u>clicking</u> <u>here</u>. The audio webcast is listen-only and does not enable questions. The audio webcast will subsequently be made available on the website.

#### For more information

#### **Investor Relations**

Mr Chris Maitland Head of Investor Relations

T+61 3 8660 1914

M +61 477 120 077

#### **Media Relations**

Mr Ben Wilson GRACosway

T+61 407 966 083

#### Authorised by

Craig Jetson

Managing Director & CEO 25 October 2021





Q1 September FY22 Quarterly Presentation

Craig Jetson
Managing Director and CEO
25 October 2021

# **Disclaimer**

This presentation has been prepared by St Barbara Limited ("Company"). The material contained in this presentation is for information purposes only. This presentation is not an offer or invitation for subscription or purchase of, or a recommendation in relation to, securities in the Company and neither this presentation nor anything contained in it shall form the basis of any contract or commitment.

This presentation may contain forward-looking statements that are subject to risk factors associated with exploring for, developing, mining, processing and the sale of gold. Forward-looking statements include those containing such words as anticipate, estimates, forecasts, should, will, expects, plans or similar expressions. Such forward-looking statements are not guarantees of future performance and involve known and unknown risks, uncertainties, assumptions and other important factors, many of which are beyond the control of the Company, and which could cause actual results or trends to differ materially from those expressed in this presentation. Actual results may vary from the information in this presentation. The Company does not make, and this presentation should not be relied upon as, any representation or warranty as to the accuracy, or reasonableness, of such statements or assumptions. Investors are cautioned not to place undue reliance on such statements.

This presentation has been prepared by the Company based on information available to it, including information from third parties, and has not been independently verified. No representation or warranty, express or implied, is made as to the fairness, accuracy or completeness of the information or opinions contained in this presentation.

The Company estimates its reserves and resources in accordance with the Australasian Code for Reporting of Identified Mineral Resources and Ore Reserves 2012 Edition ("JORC Code"), which governs such disclosures by companies listed on the Australian Securities Exchange.

Non-IFRS financial information: We supplement our financial information reporting determined under International Financial Reporting Standards ("IFRS") with certain non-IFRS financial measures, including cash operating costs. Details of these are set out in the Supplement.

Financial figures are in Australian dollars unless otherwise noted. Financial year is 1 July to 30 June. This presentation is not audited.

Unless otherwise noted, information in this report that relates to Mineral Resources or Ore Reserves is extracted from the report titled 'Ore Reserves and Mineral Resources Statements 30 June 2021' released to the ASX on 26 August 2021. Full details of recent exploration results in ASX release 25 October 2021 'Q1 September FY22 Quarterly Report'.

Australian Securities Exchange (ASX) Listing code "SBM" American Depositary Receipts (ADR OTC code "STBMY") through BNY Mellon, www.adrbnymellon.com/dr profile.jsp?cusip=852278100



# **Acknowledgement of Country**

We at St Barbara acknowledge the First Nations people of the ancestral lands on which we operate in Australia, Canada and Papua New Guinea. We pay our respects to all First Nations people, and to Elders past, present, and emerging.

We recognise the unique cultural heritage, beliefs and connection to these lands, waters and communities held by First Nations people. We also recognise the importance of the continued protection and preservation of cultural, spiritual and educational practices.

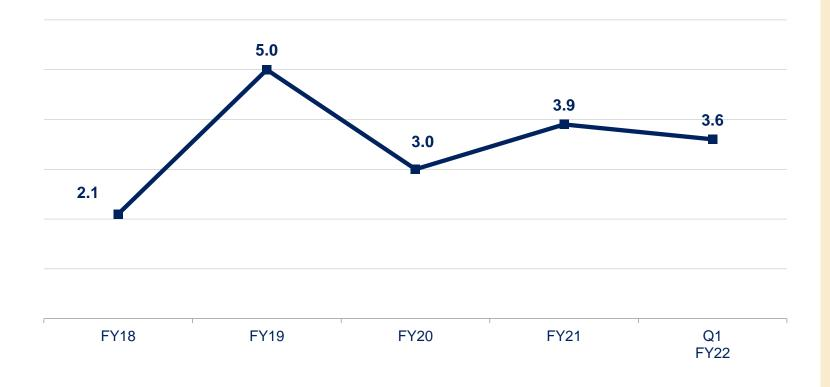
Because we value treating all people with respect, we are committed to building successful and mutually beneficial relationships with the First Nations peoples throughout our areas of operation.





# **Safety always**

#### TOTAL RECORDABLE INJURY FREQUENCY RATE (TRIFR)1





# Safety Always

Zero harm is always our target. Zero harm to all people as we responsibly operate our assets to their full potential. This focus on safety guides everything we do.



# **Key achievements Q1 FY22**

- 1. Group gold production of 67,000 ounces, with Leonora up 15% on Q4 June FY21
- 2. All-in Sustaining Costs<sup>1</sup> of A\$1,492/oz, down 8% q-on-q
- 3. Leonora Province drilling at Trevor Bore returned significant nearsurface results, with aspiration of a new open pit commencing in 2024
- 4. Simberi DSTP<sup>2</sup> pipeline replacement is on schedule for Q2 Dec FY22
- 5. Simberi Sulphide Project finalised offtake agreements and submitted addendums for Social and Environmental Impact Statement
- 6. Operational cash flow impacted by A\$24 M due to timing of shipment
- 7. Extended syndicated debt facility of A\$200 M and C\$100 M to July 2025





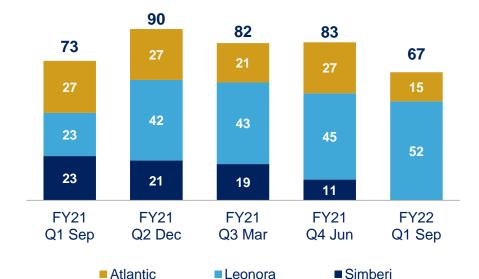
# **Consolidated Q1 FY22 Results**



#### **GOLD PRODUCTION**

Atlantic

(koz)



Leonora Figures displayed to nearest thousand ounces. Reported ounces in table in Appendix.

#### Q1 FY22 AISC

Consolidated A\$1,492/oz (Q4: A\$1,623/oz)

 Atlantic A\$1,504/oz (Q4: A\$1,011/oz)

A\$1,488/oz (Q4: A\$1,663/oz) Leonora

Simberi - (Q4: A\$2,964/oz)

#### **Q1 FY22 Production**

Consolidated 67 koz (Q4: 83 koz)

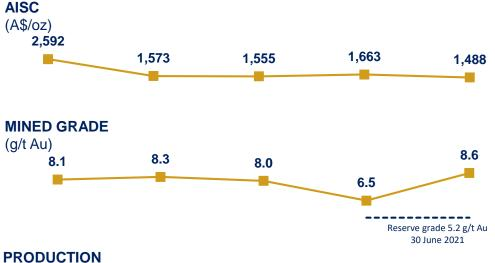
 Atlantic 15 koz (Q4: 27 koz)

52 koz (Q4: 45 koz) Leonora

- (Q4: 11 koz) Simberi



# Leonora Q1 FY22 Results



(koz)



# Q1 FY22 production

- 51,757 oz (Q4: 45,157 oz)
- AISC A\$1,488/oz (Q4: A\$1,663 /oz)
- Mined grade of 8.6 g/t Au (Q4: 6.5 g/t Au)

Production for quarter was up 15% compared to the prior quarter, driven by higher stope grades. Total material moved for the quarter was up 7%, with the waste movement the highest in two years.

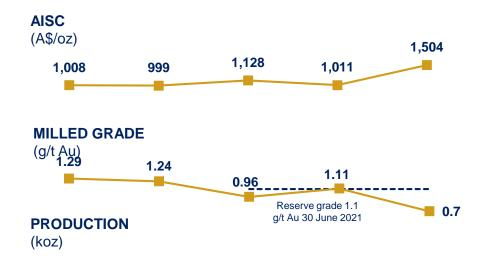
The number of development fronts is expected to increase to 28 by the end of FY22, at the end of Q1 there were 23 fronts.

#### **FY22 Guidance**

- Production of between 180 to 200 koz
- AISC of A\$1,605 to A\$1,720/oz
- Sustaining capex of A\$65 to A\$75 M
- Growth capex of A\$15 to A\$20 M



# **Atlantic Q1 FY22 Results**





### **Q1 FY22 production**

- 15,243 oz (Q4: 26,718 oz)
- AISC A\$1,504/oz (C\$1,392/oz) (Q4: A\$ 1,011/ oz (C\$956/ oz)

Production for the quarter was lower-than-expected due to ore sourced primarily from stockpiles, as mining focused on waste movement and re-establishing work areas in the pit.

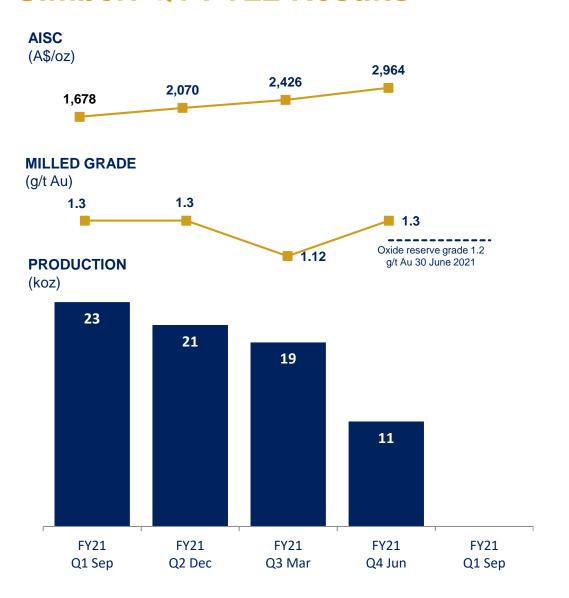
Additional requests were made by the regulators following the second round of information requests submitted in June 2021 for Beaver Dam. These requests are due for resubmission at the end of October 2021.

#### **FY22 Guidance**

- Production of between 65 to 85 koz
- AISC of A\$1,305 to A\$1,515/oz<sup>1</sup>
- Sustaining capex of A\$15 to A\$20 M
- Growth capex of A\$30 to A\$40 M
- 1. C\$1,240 to C\$1,440 per ounce at AUD/CAD of 0.95



# Simberi Q1 FY22 Results



# **Q1 FY22 production**

Mining continued during the quarter focusing on waste stripping and placing ore on stockpiles. The processing plant remained shut down as work continued to replace the deepsea tailings placement (DSTP) pipeline.

The DSTP installation contractor has mobilised to site and are proceeding with enabling works. Engineering and design works are nearing completion and all procurement has been completed. The restart of the processing plant remains on schedule for Q2 Dec FY22.

#### **FY22 Guidance**

- Production of between 60 to 70 koz
- AISC of A\$2,465 to A\$2,650/oz<sup>1</sup>
- Sustaining capex of A\$15 to A\$20 M
- Growth capex of A\$25 to A\$35 M



# **DSTP** update at Simberi

- Engineering and design works are nearing completion and all procurement has been completed, with critical deliveries due over the month of October
- The DSTP installation contractor has mobilised to site and are proceeding with enabling works
- Pipeline fabrication will continue through October with launch of the pipeline planned for November, followed by commissioning
- The restart of the processing plant remains on schedule for Q2 Dec FY22
- Recent outbreak of COVID-19 in the region continues to be a challenge on the site. This is being managed by limiting personnel onto site.





# - 18 months

# Building Brilliance at St Barbara and future brownfield growth

# **Delivered A\$23 M of savings in Q1 FY22**



# Uplift 1: Deliver Building Brilliance in operations and extend mine life

Reduce cost while increasing throughput and recovery through Building Brilliance program

Extend mine life of Simberi
Oxides and Touquoy through
near-mine exploration and mine
plan optimisation



8 months –

# Uplift 2: Execute brownfield expansion projects

Deliver Simberi Sulphide and Atlantic expansion projects ontime and within budget

Develop surrounding Leonora province to fill the mill with St Barbara mined ore



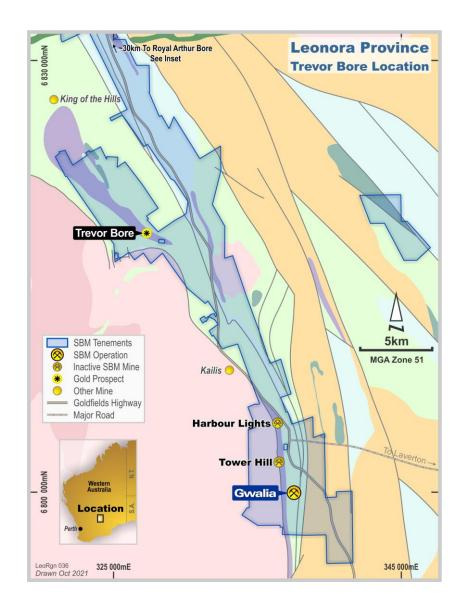
# **Building Brilliance – Improved operational performance**

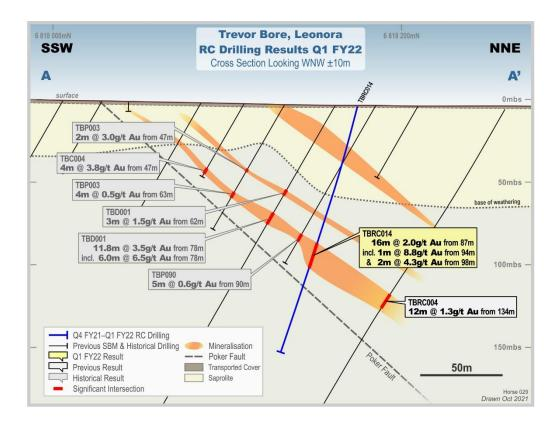
We are validating the success of our Building Brilliance initiatives by monitoring KPIs that drive business performance

<u> </u>	Key Performance Indicator	FY20	FY22 Q1
	Mill throughput (tph)	331	349
Atlantic	Mill availability (%)	90.9	95.7
	Recovery (%)	92.0	92.2
	Cost per tonne mined (\$/t)	160	133
Leonora	Development (m/day)	11.8	14.2
	Total material moved (kt/day)1	2.1	2.4



# Aspiration – New open pit at Trevor Bore by 2024

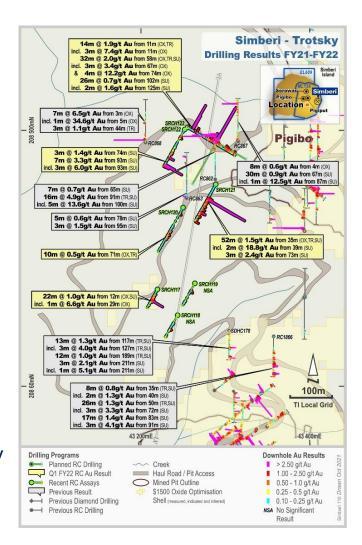


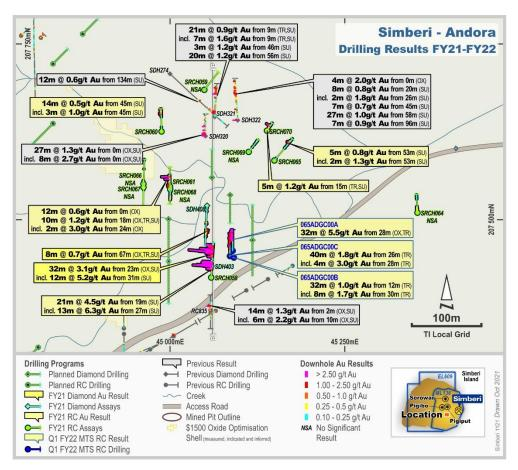




# Simberi Island – Additional Oxide mineralisation discovered

- Additional mineralisation intersected at Trotsky and Andora within ML136
- Trotsky:
  - 52 m at 1.5 g/t Au from 35 m (Ox/Tr/Su)<sup>1</sup>;
  - 32 m at 2.0 g/t Au from 58 m (Ox/Tr/Su)
- Andora:
  - 32 m at 5.5 g/t Au from 28 m (Ox/Tr); and
  - 40 m at 1.8 g/t Au from 26 m (Tr)
- Follow up drilling will continue through Q2 December FY22 at Trotsky and Andora







# **Solid Q1 Performance**

- Aspiration for a new open pit at Trevor Bore by 2024 high grade near surface results at Trevor Bore, with
  potential for a satellite open pit to provide ore to Gwalia mill
- Q1 production impacted by Atlantic, however Leonora production performance improved, with total material moved highest in 2 years and group AISC 8% lower
- Concentrate offtake agreements have been finalised with global trading companies for Simberi Sulphide Project
- Simberi DSTP engineering and design works are nearing completion and all procurement has been completed and remains on schedule for Q2 Dec FY22 restart of processing plant
- Balance sheet strengthened with extension of syndicated debt facility of A\$200 million and C\$100 million
- Delivered A\$23 M of Building Brilliance savings against the quarterly target of A\$15 million to A\$25 million



# Supplementary slides



# Consolidated production, costs and guidance summary

Production Sumi Consolidated	mary	Q1 Sep FY21	Q2 Dec FY21	Q3 Mar FY21	Q4 Jun FY21	Year FY21	Q1 Sep FY22	Guidance FY22	
St Barbara's financia 1 July to 30 June	l year is	Qtr to 30 Sep 2020	Qtr to 31 Dec 2020	Qtr to 31 Mar 2021	Qtr to 30 Jun 2021	Year to 30 June 2021	Qtr to 30 Sep 2021	Year to 30 June 2022	
Production									
Atlantic	OZ	27,226	26,693	20,606	26,718	3 101,243 15,243		65 to 85 koz	
Leonora	OZ	22,625	42,198	42,716	45,157	152,696	51,757	180 to 200 koz	
Simberi	OZ	23,139	20,779	18,981	10,824	73,723	-	60 to 70 koz	
Consolidated	oz	72,990	89,670	82,303	82,698	327,662	67,000	305 to 355 koz	
Mined Grade									
Atlantic	g/t	0.95	0.91	0.71	0.91	0.88	0.63		
Leonora	g/t	8.1	8.3	8.0	6.5	7.6	8.6		
Simberi	g/t	1.19	1.49	1.33	1.47	1.35	1.41		
Total Cash Opera	ating Costs	5							
Atlantic	A\$/oz	669	736	903	769	761	1,188	n/a	
Leonora	A\$/oz	1,560	1,037	1,044	1,271	1,185	1,033	n/a	
Simberi	A\$/oz	1,481	1817	2,032	2,835	1,912	-	n/a	
Consolidated	A\$/oz	1,203	1,128	1,237	1,314	1,218	1,071	n/a	
All-In Sustaining	Cost								
Atlantic	A\$/oz	1,008	999	1,128	1,011	1,027	1,504	1,305 to 1,515 <sup>2</sup>	
_eonora	A\$/oz	2,592	1,573	1,555	1,663	1,744	1,488	1,605 to 1,720	
Simberi	A\$/oz	1,678	2,070	2,426	2,964	2,162	-	2,465 to 2,650 <sup>3</sup>	
Consolidated	A\$/oz	1,711	1,517	1,649	1,623	1,616	1,492	1,710 to 1,860	



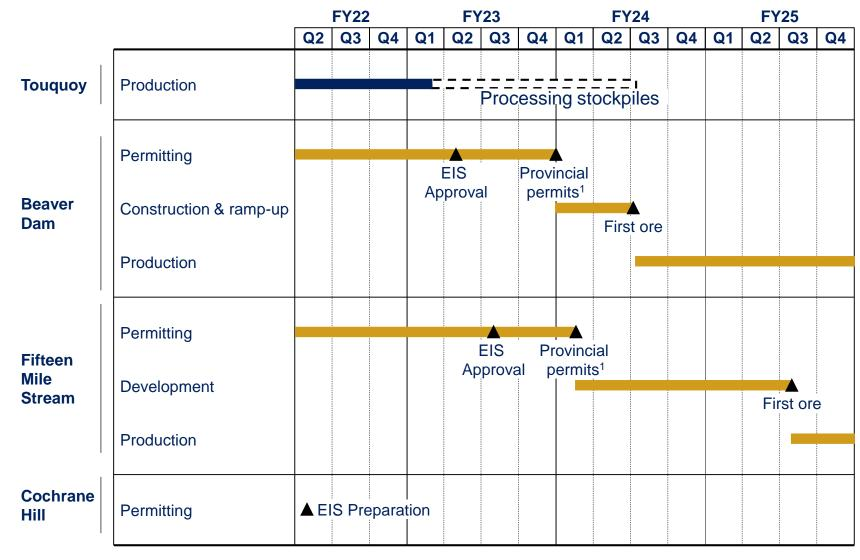
# Hedging summary as at 25 October 2021

Financial Year	Volume Ounces	Price \$/oz	Type	Delivery	Delivery schedule
Nov 21 to Dec 22	54,010	C\$2,050	European call options	Nov 2021 to Dec 2022	Monthly
Nov 21 to Jun 22	80,000	A\$2,465	Forwards	Nov 2021 to Jun 2022	Monthly



# **Atlantic Projects**

# Indicative timeline for development

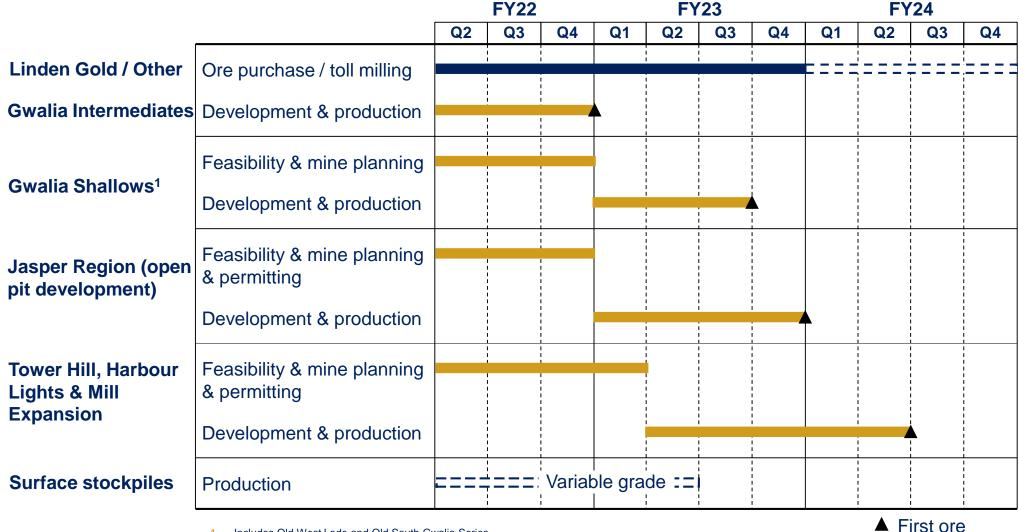




<sup>1.</sup> Provincial permits: Industrial Approval; Wetland Alteration; Water Withdrawal Authorization; Fisheries Authorization; Metal and Diamond Mining Effluent Regulations Schedule 2.

# **Leonora Province**

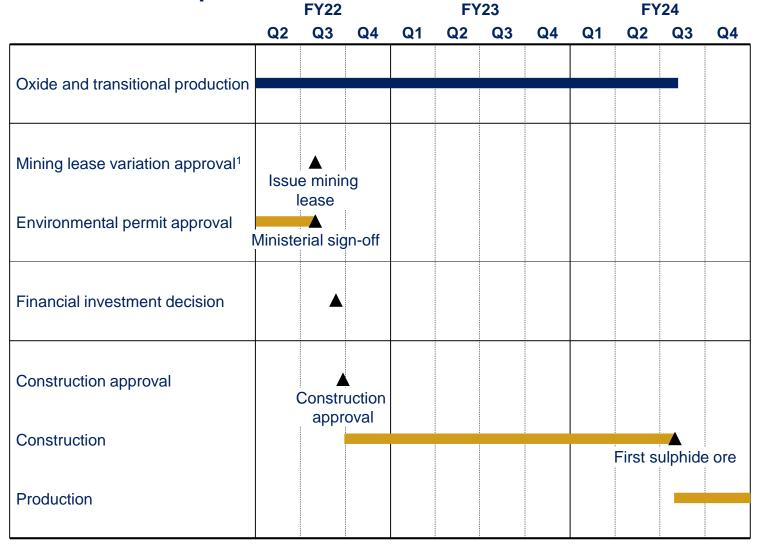
# Indicative timeline for development





# Simberi Sulphide Project

# Indicative timeline for development





**KEY** Canada

# **Project pipeline**

Papua New Guinea Regional Nova Scotia Australia **Equity Investments** Moose River Corridor Simberi Island (oxides) **Back Creek** Cochrane Hill Leonora Province Kin Mining<sup>1</sup> Fifteen Mile Stream **Touquoy Mine** Pinjin **Gwalia Shallows** (19%)**Peel Mining** Simberi Mine Lake Wells JV<sup>2</sup> Harbour Lights **Beaver Dam** (10%)Catalyst Metals Drummartin JV<sup>3</sup> **Tower Hill** Simberi Sulphides **Gwalia Mine** (13%)**Equity Investments Exploration Feasibility Permitting** Construction **Producing** 



Equity interest announced 14 July 2021

Earn-in and Joint Venture Agreement with Australian Potash announced 8 October 2018
 Earn-in and Joint Venture Agreement with Catalyst Metals announced 25 November 2020

# Ore Reserves summary at 30 June 2021

	Proved			Probable			Total		
Project	Tonnes ('000)	Gold (g/t)	Ounces ('000)	Tonnes ('000)	Gold (g/t)	Ounces ('000)	Tonnes ('000)	Gold (g/t)	Ounces ('000)
Gwalia, (WA)	1,631	7.0	368	11,677	4.9	1,853	13,308	5.2	2,221
Tower Hill, (WA)	-	-	-	2,572	3.7	306	2,572	3.7	306
Simberi Oxide, (PNG)	1,257	1.4	58	3,418	1.1	120	4,675	1.2	178
Simberi Transitional, (PNG)	1,416	1.7	77	4,963	1.6	230	6,378	1.5	307
Simberi Sulphide, (PNG)	1,255	2.0	81	22,755	2.0	1,483	24,010	2.0	1,563
Simberi Stockpiles, (PNG)	-	-	-	188	2.3	14	188	2.3	14
Atlantic Mining, (NS)	21,210	1.1	778	22,270	1.1	781	43,480	1.1	1,558
Atlantic Mining Stockpile, (NS)	6,400	0.5	97	-	-	-	6,400	0.5	97
Total All Projects	33,169	1.4	1,459	67,843	2.2	4,787	101,011	1.9	6,244

<sup>1.</sup> Ore Reserves are based on a gold price of: Gwalia (A\$2,000/oz), Tower Hill (A\$1,250/oz), Simberi (US\$1,500/oz) and Atlantic Gold (C\$1,948/oz for Touquoy & Beaver Dam and C\$1,688/oz for Fifteen Mile Stream & Cochrane Hill)



<sup>2.</sup> Mineral Resources are reported inclusive of Ore Reserves

<sup>3.</sup> Data is rounded to thousands of tonnes and thousands of ounces. Discrepancies in totals may occur due to rounding

# Mineral Resources summary at 30 June 2021

	Measur	ed		Indicated			Inferred			Total		
Project	Tonnes ('000)	Gold (g/t)	Ounces ('000)	Tonnes ('000)	Gold (g/t)	Ounces ('000)	Tonnes ('000)	Gold (g/t)	Ounces ('000)		Gold (g/t)	Ounces ('000)
Gwalia Deeps, (WA)	3,843	5.9	730	19,120	5.8	3,543	2,485	6.8	540	25,448	5.9	4,813
Gwalia Open Pit, (WA)	2,221	2.3	164	6,218	2.9	600	-	-	-	8,439	2.8	764
Harbour Lights, (WA)	-	-	-	12,268	1.4	569	616	1.7	33	12,884	1.5	602
Tower Hill, (WA)	-	-	-	4,604	3.9	574	489	3.3	51	5,093	3.8	625
Simberi Oxide, (PNG)	1,974	1.3	80	6,117	1.0	202	3,970	1.1	140	12,061	1.1	422
Simberi Transitional, (PNG)	2,665	1.2	104	11,044	1.1	389	3,315	1.1	113	17,023	1.1	605
Simberi Sulphide, (PNG)	1,941	1.6	98	41,916	1.7	2,238	17,166	1.5	828	61,023	1.6	3,164
Atlantic Operations, (NS)	23,471	1.1	838	30,196	1.0	1,004	7,026	1.1	249	60,693	1.1	2,091
Total All Projects  1. Mineral Resources are reported inclusive of	36,115 Ore Reserves	1.7	2,014	131,483	2.2	9,120	35,066	1.7	1,953	202,665	2.0	13,087

<sup>1.</sup> Mineral Resources are reported inclusive of Ore Reserves



<sup>2.</sup> Data is rounded to thousands of tonnes and thousands of ounces. Discrepancies in totals may occur due to rounding

Full details are contained in the ASX release dated 26 August 2021 'Ore Reserves and Mineral Resources Statements 30 June 2021' available at www.stbarbara.com.au

# **Competent persons statement**

#### **Exploration Results**

The information in this presentation that relates to Exploration Results is based on information compiled by Dr Roger Mustard, who is a Member of The Australasian Institute of Mining and Metallurgy. Dr Mustard is a full-time employee of St Barbara and has sufficient experience relevant to the style of mineralisation and type of deposit under consideration and to the activity which he is undertaking to qualify as a Competent Person as defined in the 2012 Edition of the 'Australasian Code for Reporting of Exploration Results, Mineral Resources and Ore Reserves'. Dr Mustard consents to the inclusion in the report of the matters based on his information in the form and context in which it appears.

#### **Mineral Resource and Ore Reserve Estimates**

The information in this presentation that relates to Mineral Resources or Ore Reserves for Gwalia, Harbour Lights, Tower Hill, Simberi and Atlantic is extracted from the report titled 'Ore Reserves and Mineral Resources Statements 30 June 2021' released to the Australian Securities Exchange (ASX) on 26 August 2021. The report is available to view at <a href="stbarbara.com.au">stbarbara.com.au</a>. The Company confirms that it is not aware of any new information or data that materially affects the estimates of Mineral Resources or Ore Reserves and that all material assumptions and technical parameters underpinning the estimates in the original ASX announcement continue to apply and have not materially changed. The Company confirms that the form and context in which the Competent Person's findings are presented have not been materially modified from the original ASX announcement.

Full details are contained in the ASX release dated 26 August 2021 'Ore Reserves and Mineral Resources Statements 30 June 2021' available at stbarbara.com.au.

#### **Non-IFRS** measures

We supplement our financial information reporting determined under International Financial Reporting Standards (IFRS) with certain non-IFRS financial measures, including cash operating costs. We believe that these measures provide meaningful information to assist management, investors and analysts in understanding our financial results and assessing our prospects for future performance.

All-In Sustaining Cost (AISC)	All-In Sustaining Cost is based on Cash Operating Costs, and adds items relevant to sustaining production. It includes some, but not all, of the components identified in World Gold Council's Guidance Note on Non-GAAP Metrics - All-In Sustaining Costs and All-In Costs (June 2013). Refer most recent quarterly report available at <a blue;"="" color:="" href="style=">style="color: blue;"&gt;style="color: blue;</a> (June 2013). Refer most recent quarterly report available at <a blue;"="" color:="" href="style=">style="color: blue;"&gt;style="color: blue</a>
Cash contribution	Cash flow from operations before finance costs, refer reconciliation of cash movement in the most recent quarterly report available at <a href="mailto:stbarbara.com.au">stbarbara.com.au</a>
Cash operating costs	Calculated according to common mining industry practice using The Gold Institute (USA) Production Cost Standard (1999 revision). Refer most recent quarterly report available at <a href="mailto:standard">stbarbara.com.au</a> for example



# **Investor Relations enquiries**

#### **Chris Maitland**

Head of Investor Relations

T: +61 3 8660 1914

M: +61 477 120 070

E: info@stbarbara.com.au

#### **Scheduled ASX Announcements**

27 October 2021 Annual General Meeting (Hybrid – Perth)

25 January 2022 Q2 December 2021 Quarterly Report



