

Disclaimer

Summary information

This presentation has been prepared by Incitec Pivot Limited ("IPL"). The information contained in this presentation is in summary form and is based on the businesses currently conducted by IPL, which may be subject to change, and is provided for information purposes only. The information does not purport to be complete, comprehensive, or to comprise all of the information that a shareholder or potential investor in IPL may require in order to determine whether to deal in IPL securities, or that would be required to be disclosed in a disclosure document under the Corporations Act 2001 (Cth) ("Act"). It is to be read in conjunction with IPL's other announcements released to ASX.

The information contained in this presentation is not investment, financial, legal, tax or other advice, nor is it an offer to sell or buy securities (or solicitation of such an offer) in any entity, and is not intended to be used as the basis for making an investment decision. This presentation has been prepared without taking into account the investment objectives, financial situation or particular needs of any particular person Before making any investment decision, you should consider, with or without the assistance of a financial adviser, whether an investment is appropriate in light of your particular investment needs, objectives and financial circumstances. Past performance is no guarantee of future performance.

Disclaimer

No representation or warranty, express or implied, is made as to the fairness, accuracy, completeness or correctness of the information, opinions and conclusions contained in this presentation. To the maximum extent permitted by law, none of IPL, its directors, employees, officers, advisers or agents, nor any other person accepts any liability in connection with this presentation, including, without limitation, any liability arising out of fault or negligence for any loss arising from the use of the information contained in this presentation.

Important Notice

Forward looking statements

This document contains certain "forward looking statements". Forward looking words such as "expect", "would", "could", "may", predict", "intend", "will", "believe", "estimate", "target" and "forecast" and other similar expressions are intended to identify forward looking statements. Indications of, and guidance on, future earnings, future financial position and performance, and the implementation of IPL's strategy, are also forward looking statements.

Forward looking statements, opinions and estimates provided in this document are based on assumptions and contingencies which are subject to change without notice, as are statements about market and industry trends, which are based on interpretations of current market conditions.

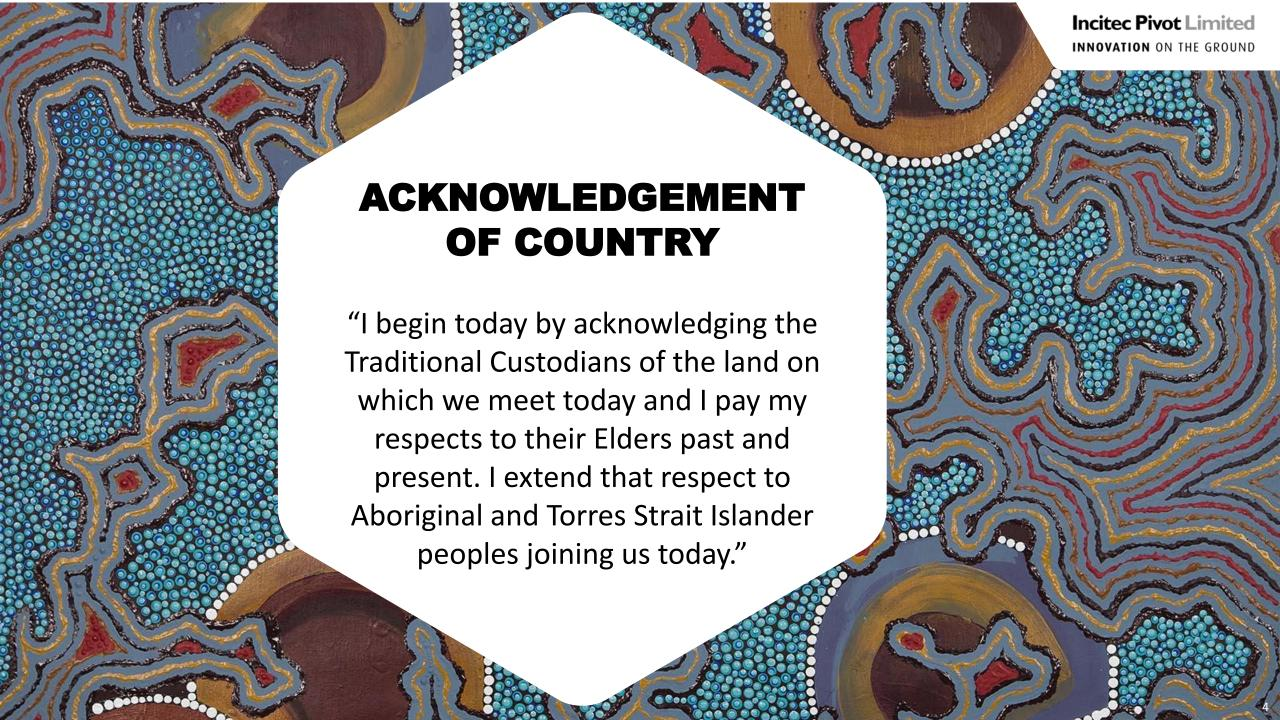
Forward looking statements, opinions and estimates are provided as a general guide only. They should not be relied upon as an indication or guarantee of future performance. This document contains such statements that are subject to risk factors associated with the markets in which IPL operates. It is believed that the expectations reflected in these statements are reasonable at this date of this document, but they may be affected by a range of variables which could cause actual results or trends to differ materially, and may involve subjective judgments.

Such forward looking statements only speak as at the date of this document, and are based on information, estimates, judgments and assumptions made by or available to IPL at that date. IPL assumes no obligation to update any such information. No representation or warranty is or will be made by any individual or legal person in relation the accuracy or completeness of all or part of this document, or the accuracy, likelihood of achievement, or reasonableness of any forecasts, prospects or returns contained in, or implied by, the information or any part of it.

To the full extent permitted by law, IPL disclaims any obligation or undertaking to release any updates or revisions to the information contained in this document to reflect any change in expectations or assumptions. Nothing contained in this document constitutes investment, legal, tax or other advice. You should make your own assessment and take independent professional advice in relation to the information and any action taken on the basis of the information.

The proposed separation referred to in this presentation is subject to final IPL Board, shareholder, regulatory, court and third party approvals, and there is no guarantee it will be implemented.

Incitec Pivot Limited ABN 42 004 080 264





Zero Harm

0.5

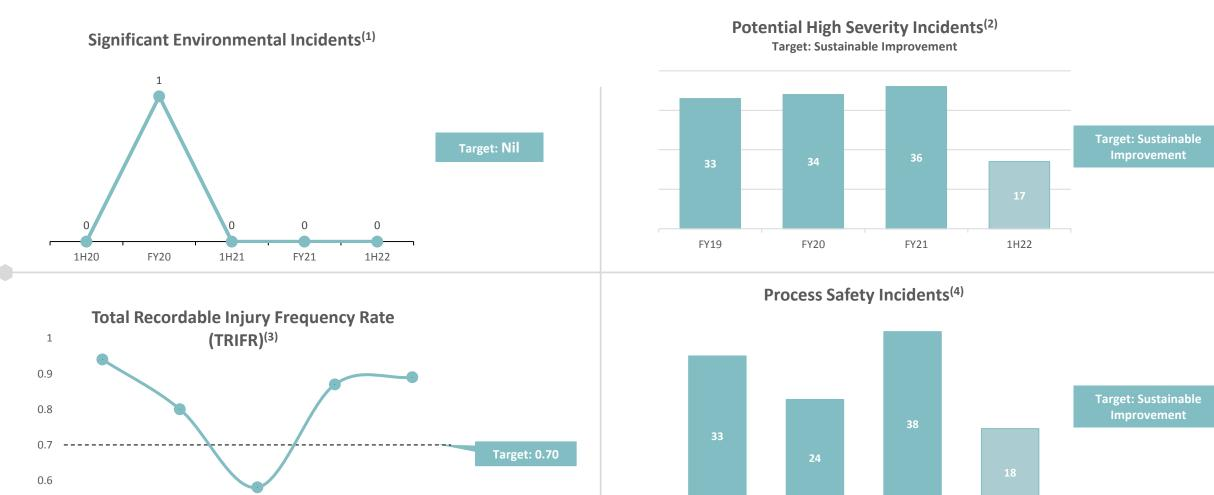
FY18

FY19

FY20

FY21

Safety refresh program to reverse negative trend and address COVID-19 impacts



FY19

FY20

FY21

1H22

1H22

⁽¹⁾ Significant Environmental Incidents as assessed against IPL's internal risk matrix with potential consequences of 5 or higher on a 6-level scale.

1H22 Overview

Record first half result

Earnings Before Interest & Tax (EBIT)

\$568M



Net Profit After Tax (NPAT)

\$384M



Dividend

10.0* cps⁽¹⁾

* Fully Franked

Improved from 1.0 cps⁽¹⁾ in 1H21

Operating cashflow

(\$79M)

Improved
from (\$103M) in 1H21

ROIC(2)

10.1%



Net Debt / EBITDA^(3,4)

1.0x



Strategy execution and favourable market conditions set platform for growth

^{.)} Cents per share. Interim dividend of 10.0cps to be paid in July 2022

⁾ Return on invested capital, calculated as 12 month rolling Net Operating Profit After Tax, excluding individually material items / 13 month rolling average operating fixed assets and intangible assets (including goodwill) and operating net working capital

³⁾ Net Debt comprises the net of interest-bearing liabilities, cash and cash equivalents, and the fair value of derivative instruments economically hedging the Group's interest-bearing liabilities and excludes lease liability.

Strong 1H22 strategy execution

Capturing value and progressing transformational initiatives



Capturing significant value through the cycle

- Captured positive commodity price & FX tailwinds in 1H22
- Strong market conditions supporting for 2H22 cash generation
- Inflationary pressure successfully managed to date
- Creating two separate companies to unlock significant shareholder value



Underlying business growth driven by category leading companies

- Business growth underpinning improvement to underlying returns
 - Dyno Nobel: Solid volume growth and outlook across global footprint
 - Fertilisers: Capturing value and positioned well for 2H22
- Transformational initiatives progressed across category leading companies
 - Titanobel transaction completed ahead of schedule consolidated from May 2022
 - ABF JV progressing to plan key management appointments made
 - Perdaman moving closer to final investment decision in FY22⁽¹⁾

Climate change remains a key focus



Pursuing options to advance projects and decrease operational emissions to align with the Paris agreement



Moranbah N2O abatement project Board sanctioned – targeting 2024 completion



Progressing green ammonia partnerships

Strong 1H22 strategy execution (cont.)

Completion of current turnaround cycle to deliver reliability improvements

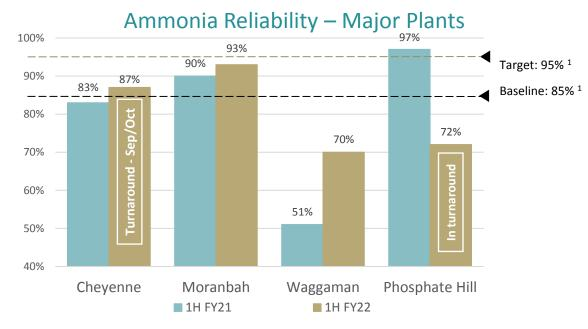


Early stage platform improvement as turnarounds near completion

- Transition to regional model is complete and functioning well
- WALA returned to full production within original forecast timeframe and operating at nameplate
- Early stage improvements in 1H22 vs. 1H21 driven by improved performance from US ammonium nitrate facilities

Waggaman

- Plant performed well through to incident in mid-February. No ongoing issues as a result of the outage
- Cooler performing well with minimal deterioration. Boiler and cooler replacement planned for FY23
- Insurance claim well progressed



- Manufacturing reliability target of 95% in FY23 onwards now in sight with finalisation of current turnaround cycle largely complete by FY22 / beginning of FY23
 - Phosphate Hill turnaround commenced in May and on track
 - Cheyenne turnaround scheduled for September/October 2022

(1) Opportunity for sustained incremental earnings uplift by FY23 of an estimated \$40M to \$50M, based on average volume uplift compared with historical baseline average production and FY18 product margins for Waggaman, Phosphate Hill, Cheyenne and Moranbah.

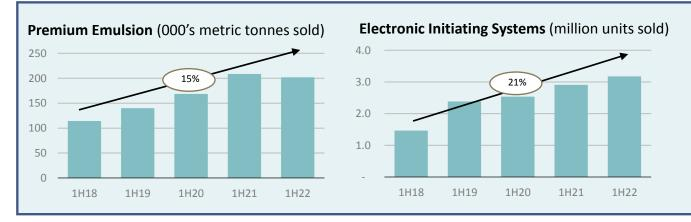
Strong 1H22 strategy execution (cont.)

Technology driven growth with our businesses executing on our strategy



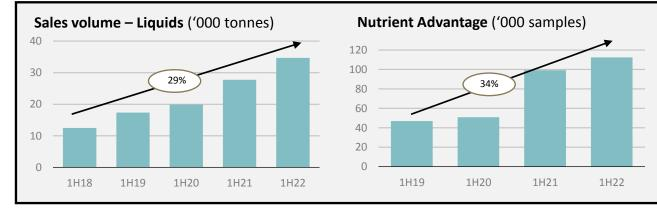
Progressing strategy of delivering technology led growth





- Dyno Nobel: Continued global growth from technology and commercialisation progress
 - Significant year-on-year growth in EDS⁽¹⁾ and premium emulsions since 2018
 - Cyberdet II set for communication trials in 2H22
 - Delta-E fleet growth of 11% per annum since 1H20 with 126 vehicles now in service





- Fertilisers: Investments driving in-roads
 - Liquid fertilisers up 25% on pcp
 - Lab tests up 13% on pcp

(1) Electronic detonator systems



Profit & Loss

Best first half earnings on record delivering strong shareholder returns

IPL Group ⁽¹⁾	1H22 A\$M	1H21 A\$M	Change
Revenue	2,548	1,724	48%
EBIT	568	110	416%
Net Borrowing Cost	(46)	(64)	29%
Tax Expense	(138)	(10)	nm
NPAT	384	36	955%
Earnings per share (cents)	19.8	1.9	958%
Dividend per share (cents)	10.0	1.0	900%
Return on Invested Capital (ROIC ⁽²⁾)	10.1%	3.2%	216%

nm = not meaningful.

- Capturing the commodity upswing
- Continued customer and margin growth

Net Borrowing Costs down \$18M to \$46M

 Reversal of one-off cost in 1H21 related to repurchase of higher cost long-term bonds. Payback ~2.9 years

Tax Expense up \$128M from pcp

○ Effective tax rate on operating profit of 26.5%

Dividend

 1H22 Interim dividend of 10.0cps, 100% franked, representing 51% of NPAT, in line with dividend policy. Increase in dividends reflects improved business performance

Return on Invested Capital⁽²⁾

 \bigcirc ROIC⁽²⁾ improved to 10%, up from 3% in 1H21

Best first half earnings on record

⁽¹⁾ Numbers subject to rounding (2) Return on invested capital, calculated as 12 month rolling Net Operating Profit After Tax, excluding individually material items / 13 month rolling average operating fixed assets and intangible assets (including goodwill) and operating net working capital

Cash Flows

Strong cash generation expected to be realised in second half

	1H22	1H21	Change
Cash flow	A\$M	A\$M	A\$M
EBITDA	751	286	465
Interest paid	(42)	(62)	20
Tax paid	(63)	(15)	(48)
Trade Working Capital	(685)	(323)	(362)
Net Other	(40)	11	(51)
Operating cash flow	(79)	(103)	24
Growth capital	(36)	(17)	(19)
Sustenance	(125)	(141)	16
Net Other	(1)	(3)	2
Investing cash flow	(162)	(161)	(1)
Dividends paid	(161)	-	(161)
Lease liability payments	(21)	(20)	(1)
Debt translation & derivatives	41	(20)	61
Financing Cash Flow	(141)	(40)	(101)
Change to Net Debt	(382)	(304)	(78)
Opening balance Net Debt	(1,004)	(1,029)	25
Closing balance Net Debt	(1,386)	(1,333)	(53)

EBITDA up 163% versus pcp

- Strong operational cashflows from:
 - Commodities
 - Customer & Technology growth
 - Partially offset by unplanned outages and investments in TWC
 - Seasonal cashflow skew to 2H to be more pronounced

Managing trade working capital (TWC) through the cycle is a priority

- Increase in TWC was largely due to higher commodity prices
- ⊇H22 TWC unwind will generate significant cash inflow

Maintaining and supporting capital light growth model

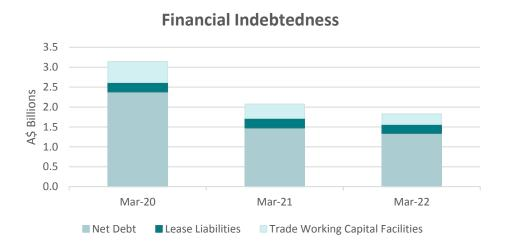
- Growth capex increased to support customer growth projects
- Portfolio optimisation mindset providing internal funding opportunities
- No major turnarounds in 1H22

Debt Translation & Derivatives

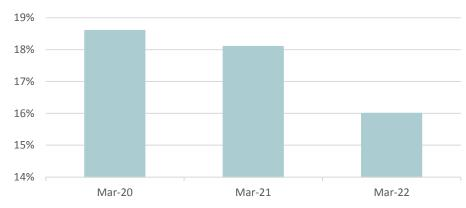
☐ Impact of favourable foreign exchange movement on USD debt

Focus on Balance Sheet Strength

Balance sheet deleveraging expected to continue in 2H22







Credit metrics	31 Mar 2022	31 Mar 2021	Change
Net debt / EBITDA ex IMIs (times) (1)	1.0	2.1	(1.1)
Interest Cover (times) (2)	18.1	6.0	12.1

Strengthening and simplification now complete – targeting maintenance of lower net debt

- Conservative Net Debt/EBITDA⁽¹⁾ of 1.0x
- Total financial indebtedness improved \$245m despite seasonal investments in TWC
- Significant interest coverage headroom with ratio now at 18.1x (improved from 6.0x in pcp)
- Increased TWC due to higher commodity prices. Underlying TWC as a % of sales improved to 16.0% (from 18.1% in pcp)
- No debt maturities until FY24
- Focus on cash discipline, existing allocation principals and minimising business disruption
- Managing capital to allow for a smooth transition and to provide capital structures that underpin the future success of both businesses

Summary of Segment Financial Performance

Strategy delivering excellent results in healthy market conditions

EBIT A\$ million	1H22	1H21	Change
Dyno Nobel Americas	252	31	221
Dyno Nobel Asia Pacific	79	70	9
Fertilisers Asia Pacific	257	20	237
Corporate & Eliminations	(20)	(11)	(9)
Total EBIT excl IMIs	568	110	458

Dyno Nobel America's EBIT Split

EBIT US\$ million	1H22	1H21	Change
DNA – Explosives	53	44	9
DNA – Waggaman	93	(18)	111
DNA – Ag&IC	36	(3)	39
Total EBIT excl IMIs	182	23	159

1H22 Performance Commentary

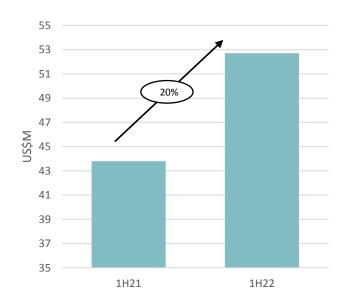
- **DNA Explosives** saw improved volumes across all sectors, with margins also moving higher. Manufacturing reliability improvements also contributed to the positive result
- Waggaman plant production and efficiency was strong through to the unexpected outage (Feb 2022). Since the restart, the plant has continued to perform well
- Ag&IC earnings were significantly higher on the back of higher commodity prices and improved manufacturing reliability
- DNAP's earnings improvement was underpinned by customer and technology growth (emulsions up 16% on pcp, EDS⁽¹⁾ up 20% on pcp)
- Fertilisers record first half result demonstrates the benefit of local manufacturing. In excess of \$60M profit expected to be realised in 2H22 from unsold manufactured product on hand at 31 March 2022
- Corporate costs increased principally due to costs associated with the pursuit of strategic projects and provisions related to legacy legal matters

Dyno Nobel Americas Explosives

Volumes, technology and margin improvement with inflation and supply chain disruptions being managed



EBIT



1H22 performance overview

- Volume growth across all sectors (vs. with pcp): Q&C up 9%, Metals up 2% and Coal up 17%
- EBIT margins up 1% on pcp
- Continued technology growth with increased EDS⁽¹⁾ sales and further Delta E uptake
- Improved reliability at two Ammonium Nitrate plants
- Staffing, supply chain and inflationary impacts successfully managed YTD

End market momentum

- Quarry & Construction (40% of 1H22 revenue): Market growth expected to continue into 2H22, infrastructure spending expected to keep non-residential levels elevated into FY23
- O Base & Precious Metals (39% of 1H22 revenue): Strong prices support low single digit volume growth in 2H22, gold and copper production driving growth
- Coal (21% of 1H22 revenue): Production rose 6% in the first half, with Powder River Basin up 9.5% in 1H22. Elevated natural gas prices point to coal production remaining elevated to meet customer demand in near term

(1) Electronic detonator systems.

Waggaman | Agriculture & Industrial Chemicals

Waggaman Operations

Revenue of US\$272M, ▲ 344% vs pcp

EBIT of US\$93M, ▲ from (US\$18M) loss in pcp

- Increase primarily due to improved realised ammonia prices (US\$742/mt vs US\$256/mt in pcp)
- Partially offset by higher realised gas costs (US\$5.66/mmbtu vs US\$2.79/mt in pcp)
- Production and sales volumes up 141kmt & 127kmt, respectively vs. pcp
- February incident resulted in 8 weeks of lost production, 6 weeks of which impacted the first half
- Insurance claim progressing
- Cooler performing well replacement expected in FY23 (planning to coordinate with boiler installation)
- Plant operating efficiently at nameplate

Agriculture & Industrial Chemicals (Ag & IC)

Revenue of US\$115M, ▲ 122% vs pcp

EBIT of US\$37M, ▲ from (US\$2M) loss in pcp

- Favourable Urea index pricing (US\$723/mt vs US\$315/mt in pcp) driving US\$36m EBIT improvement compared with pcp
- Improved reliability at St. Helens following the successful turnaround in FY21 contributed approximately US\$5m (excluding commodity price improvements)



St. Helens Urea manufacturing facility in Portland, Oregon

Dyno Nobel Asia Pacific

Solid volume and technology performance with international recovering



1H22 performance overview

- Strong growth in volumes (+7%) with revenue up across all markets
- © Excellent revenue growth from technology with EDS⁽¹⁾ +20% and premium emulsions +16%, on pcp
- Solid earnings growth from new customers in the technology intensive precious metals sector, and recovery in the international business
- End of WA contract losses (as previously disclosed in 2018) accounted for +\$4M earnings improvement
- Supply chain disruptions and inflation lagging US conditions

End market momentum

- **Metallurgical coal (46% of 1H22 revenue):** Production forecast to grow by ~4% CAGR to 2027⁽²⁾. China's ban having minimal impact as markets in India, Europe and South America replacing demand, conditions continue to support Moranbah's sold-out position
- Base & precious metals (42% of 1H22 revenue): Iron Ore production expected to steadily increase over the coming years, with continued benefits expected from higher technology take-up
- International (12% of 1H22 revenue): Slowly recovering from COVID downturns.

(1) Electronic detonator systems. (2) Wood Mackenzie 2022 Q1 dataset

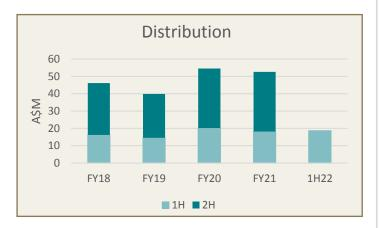
Fertilisers Asia Pacific

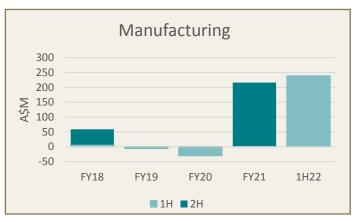
The need for efficient application is supportive of our precision agriculture offerings

EBIT of A\$257M,



\$237M vs pcp





1H22 performance overview

- Favourable prices captured in 1H22. In excess of \$60M EBIT expected to be realised in 2H22 from unsold manufactured product on hand
- O Solid Distribution earnings, margins impacted by timing and ongoing investment in distribution network
- Strong progress on soil health strategy:
 - Liquids volumes +25% on pcp and 29% CAGR since 2018
 - Nutrient Advantage samples +13% on pcp and 34% CAGR since 2019
- Heavy rains in NSW and Southern Queensland combined with high commodity prices delayed some fertiliser sales
- Gibson Island successfully uprated AdBlue production to support Australian transport industry
- Phosphate Hill produced slightly below expectations (86% v 90%) due to aged equipment to be replaced during turnaround. Turnaround commenced and on track

End market momentum

- Commodity conditions: Volatility to continue with geopolitical and supply chain issues to impact pricing going forward. Minimising trading length to manage price risk
- Agronomic conditions: Water availability excellent, but recent flooding delayed fertiliser application in some regions and compressed application windows. High fertiliser prices causing some caution, but favourable conditions and outlook for most produce supporting sensible fertiliser application



Outlook - 2H22

Two strong businesses – Positioned & strengthened for sustainable growth:

Dyno Nobel

- Favourable market conditions more than offsetting supply chain and inflation pressure
- Insurance proceeds from WALA incident expected to be received in 2H22
- Americas Well placed for continued earnings growth across all sectors in 2H22
- Asia Pacific Continued growth from technology expected

Fertilisers

- Investment in working capital and extensive distribution network create the platform to capture the commodity upcycle to deliver cash
- Continued growth from Precision Agriculture & favourable farming conditions
- Profit from Unsold Manufactured Product to be realised in 2H22

Manufacturing:

- Phosphate Hill expected to run at nameplate post the 8-week turnaround
- WALA expected to run at nameplate from the mid-April restart
- Progressing plans for Gibson Island closure at the end of the current gas contract (Dec 22)

1H22 Realised Price US\$/mt	Spot Price US\$/mt	Sensitivity
742	1,425 ⁽²⁾	+/-US\$5.3m ⁽⁶⁾
821	~1,020 ⁽³⁾	+/-A\$10.8m ⁽⁷⁾
767	~688(4)	+/-A\$3.9m ⁽⁷⁾
5.39	7.48 ⁽⁵⁾	+/-US\$1.8m ⁽⁸⁾
	742 821 767	Price US\$/mt 742 1,425 ⁽²⁾ 821 ~1,020 ⁽³⁾ 767 ~688 ⁽⁴⁾

Summary



Relentless focus on execution

- Strong progress against strategic agenda
 - 1. Safe & reliable operations
 - Capturing significant value for shareholders
 - Underlying business growth and momentum
 - Progressing technology driven growth
 - Evaluating sustainability projects to achieve Paris alignment remains a key focus
 - 6. Early stage platform improvement as turnarounds near completion
- Underlying improvement to shareholder returns



Outlook is strong

- Sustained underlying market growth
- Continued above market growth and margin improvement expected from our technology driven businesses – in excess of CPI which is being actively managed
- IPL set to continue to capture significant value for shareholders in the 2H22



2H22 priorities

- Continued focus on delivering strategy
- Minimise distraction to businesses
- Progressing sustainability projects
- Continued disciplined cash management and capital allocation in accordance with previous principals
- Investor Day 2022 (later in the year) to provide update across Dyno Nobel and Incitec Pivot Fertilisers
- Prepare to create two category leading businesses – set up for success







Group Result 1H22

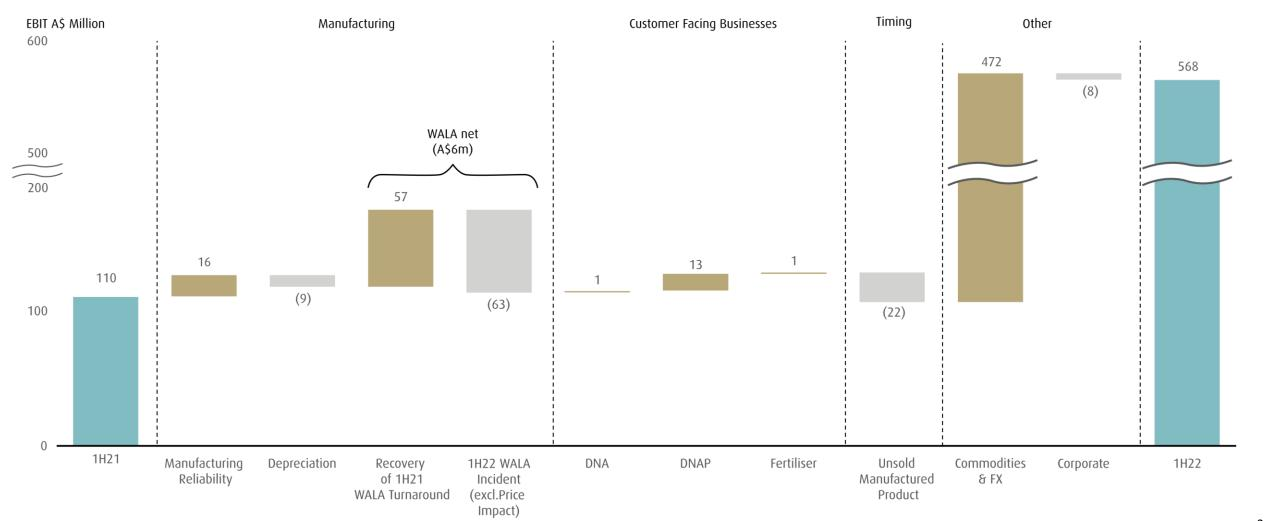
Incitec Pivot Limited
INNOVATION ON THE GROUND

Decrease Total

Increase

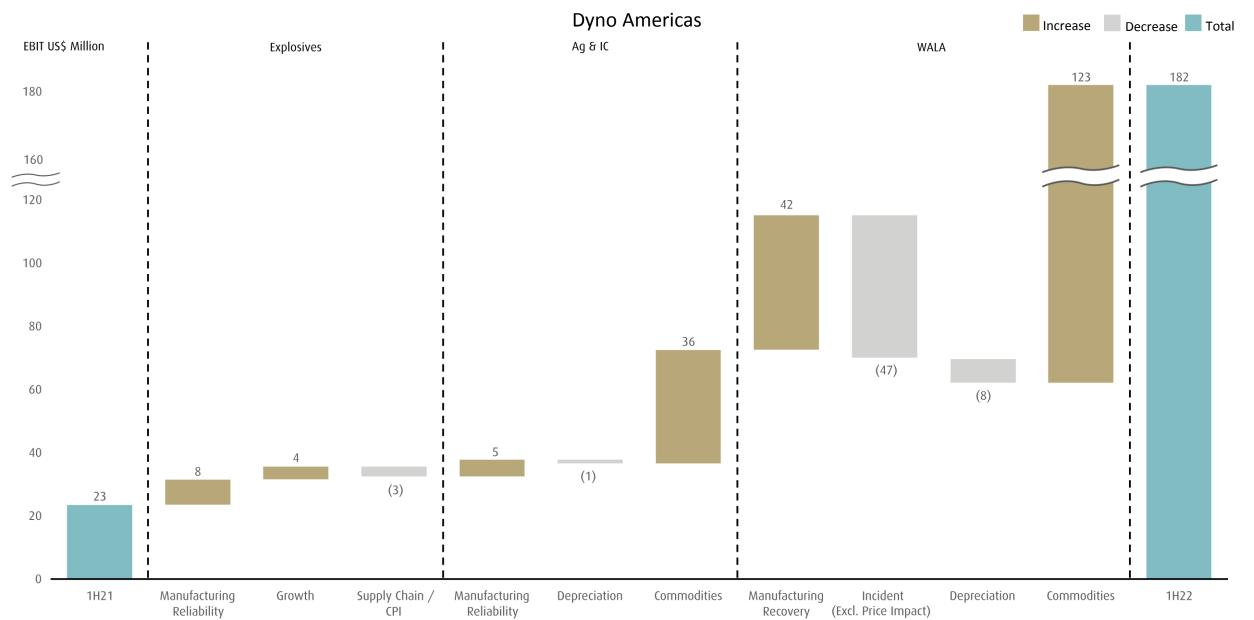
Group EBIT Movements (A\$m)





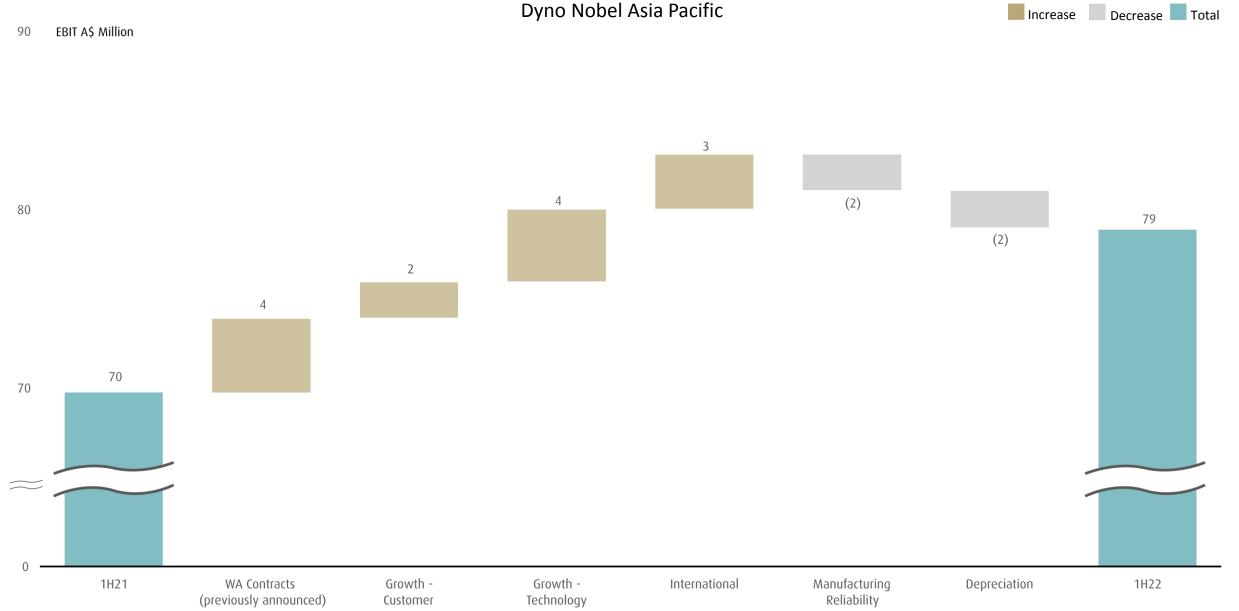
Incitec Pivot Limited INNOVATION ON THE GROUND

Dyno Nobel Americas – EBIT Waterfall



Dyno Nobel Asia Pacific – EBIT Waterfall

Incitec Pivot Limited
INNOVATION ON THE GROUND

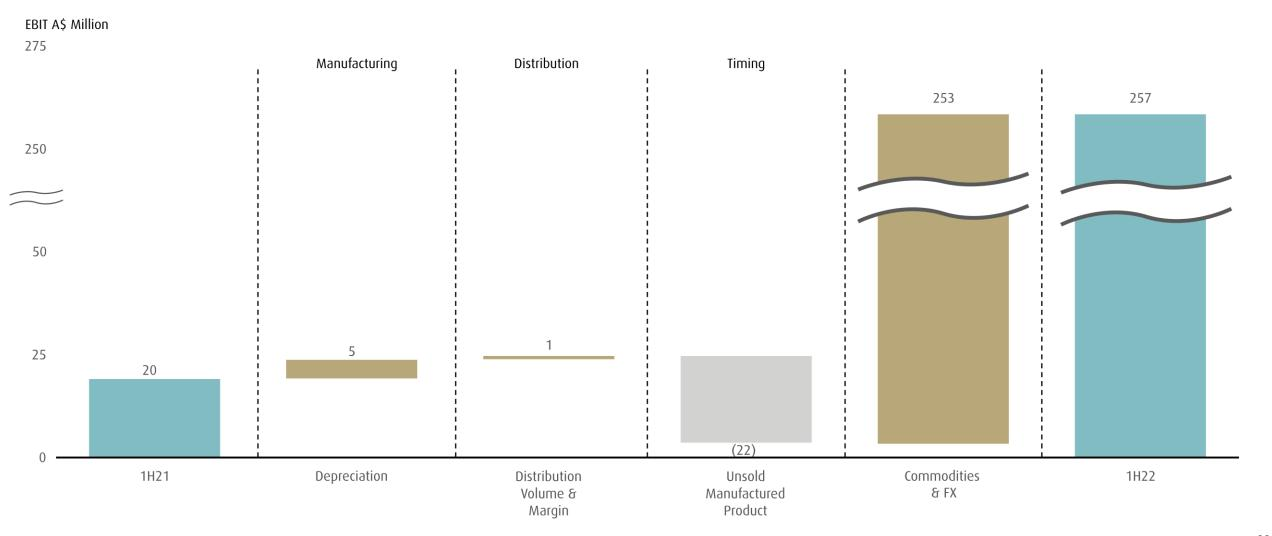


Fertilisers Asia Pacific - EBIT Waterfall

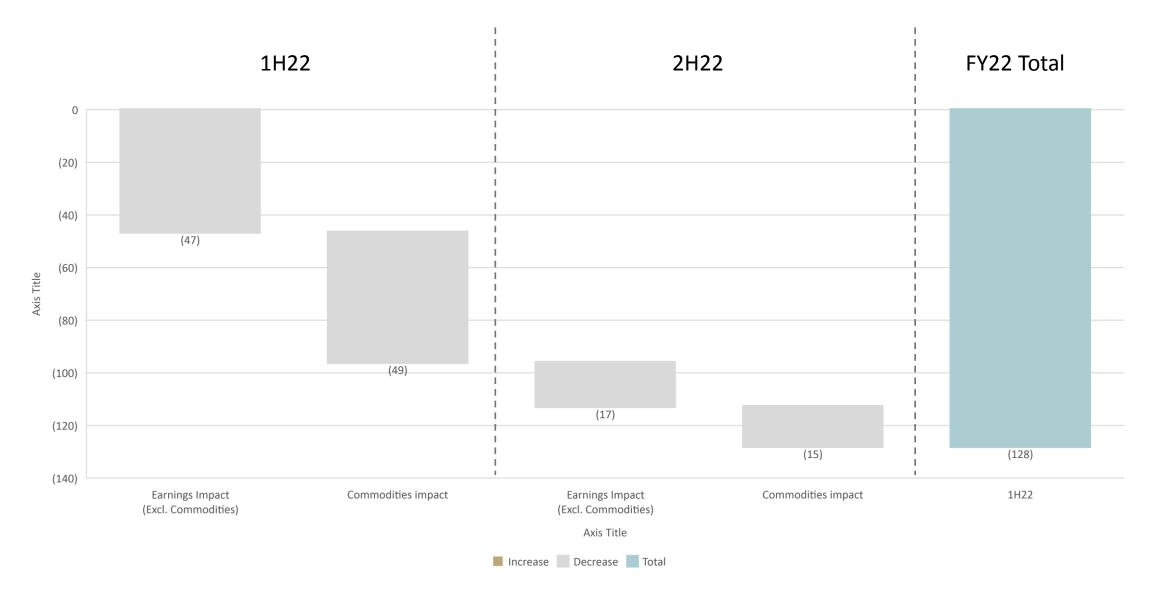
Incitec Pivot Limited
INNOVATION ON THE GROUND

Fertilisers Asia Pacific (A\$m)





WALA Incident Cost Analysis⁽¹⁾



End of Cycle Turnaround Schedule

Plant	FY22	FY23	FY24	FY25	FY26	FY27	FY28	FY29	FY30
Phosphate Hill, QLD									
Cheyenne, WY	11								
Moranbah, QLD									
St, Helens									
Waggaman, LA									