# ACORN CAPITAL INVESTMENT FUND

**INVESTMENT UPDATE** NOVEMBER 2023

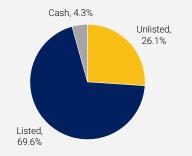
## Acorn Capital Investment Fund Limited ACN 167 595 897

# Net Tangible Asset Per Ordinary Share

as at 30 November 2023 (all figures unaudited)				
NTA before all taxes		0.9739		
NTA after taxes and before taxes on unrealised gains		1.0111		
NTA after taxes including taxes on unrealised gains		1.0356		
ASX Code	ACQ			

Date of Listing	1 May 2014
Shares on Issue	88,270,273
Share Price	\$0.945
Market Cap \$m	\$83.4m
Number of Stocks	72
Dividends	8.5c <sup>^</sup> (fully franked)
Dividend Yield	9.0%*
^ Ordinary over the past 12 m * Implied on share price	onths

#### **Investment Split**



## Top 10 Stocks as at 30 November 2023

Company	Weight %		
Ramelius Resources Limited	4.6%		
Marketplacer (UL)	4.2%		
Splend Holdings Ltd (UL)	3.9%		
Impedimed Limited	3.1%		
Elenium Automation (UL)	3.0%		
Red 5 Limited	3.0%		
Aroa Biosurgery Limited	2.8%		
Meteoric Resources NI	2.7%		
MX51 Group (UL)	2.5%		
Metals Acquisition LTD	2.2%		
Total	32.1%		

UL = Unlisted investment

#### Ratings\*

Lonsec "Recommended"



info@acorncapital.com.au | +61 3 9639 0522 Level 4, 2 Russell Street, Melbourne VIC 3000 Australia acqfund.com.au

### Performance as at 30 November 2023 (all figures unaudited)

	1 mth %	3 mths %	1 year %	3 years % p.a.	5 years % p.a.	Since incept. % p.a.
ACQ <sup>1</sup>	-0.3%	-6.0%	-6.6%	-4.3%	6.8%	7.4%
S&P/ASX Small Ords Acc Index	7.0%	-2.9%	-3.2%	-0.5%	4.0%	5.6%

<sup>1</sup> Calculated as the movement in NTA before tax, post management fees, performance fees and operating costs. Includes dividends paid and payable but has not been grossed-up for franking credits received by shareholders. All figures are unaudited, and unlisted valuations are performed by Acorn Capital in accordance with ACQ Board approved policies.

## Acorn Capital - Investment Update

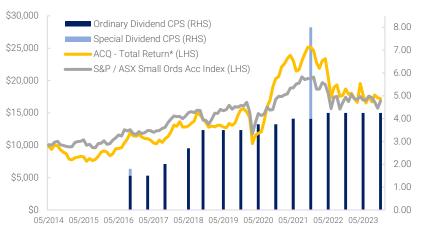
"Australian equities were up strongly during the month of November after falling for three consecutive months, as global markets began to factor in a peak in interest rates as inflation showed signs of slowing, driving a sharp drop in bond yields.

The Small Ordinaries Index outperformed the broader market for the month, returning 7%. The rally was broad based, with all industry sectors except Energy (-3.3%) yielding strong positive returns. The strongest contributor was Healthcare (+16.6%), followed by Information Technology (+12.1%) and Financials -ex REITS (+11.2%).

ACQ paid a 4.25c fully franked dividend on 27 November 2023."

ACQ manager – Acorn Capital Limited

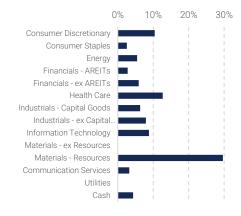




\*Total shareholder return assuming dividends reinvested, includes special dividends



Sector Exposures





\*Total shareholder return assum Market Cap Bands 0% 10% 20% \$0-\$100M



# ACQ Objective

The Objective is to create a diversified portfolio of listed microcap companies and then to invest opportunistically in unlisted entities that offer better relative value. The performance objective for ACQ is to outperform the S&P/ASX Small Ordinaries Accumulation Index over the medium to long term.

#### **Dividend Intention**

Acorn Capital Investment Fund Limited intends to pay annual dividends targeting at least 5% of closing post-tax NTA for each financial year, franked to the highest extent possible and without the Company incurring a liability.

Where the Company accumulates franking credits that the Board determines are in excess to its requirements it is the intent to distribute those excess credits by way of special dividends. This is subject to the Company having sufficient profit and cash flow to make such payments

## **Investment Philosophy**

The investment philosophy is based on a belief that there are pricing inefficiencies amongst emerging or microcap companies due to a lack of readily available external research conducted on such entities.

Acorn Capital believes that through a research driven investment process the pricing inefficiencies that exist in both listed microcaps and unlisted microcaps can be exploited to earn returns superior to those available in the broader market.

Unlisted microcap opportunities must be of better relative value on a risk-adjusted basis to displace existing listed portfolio investments in the corresponding sector.

## **Investment Strategy**

- Research-driven stock selection
- Economic sector diversified
- Style agnostic
- Long term investor
- Create diversified portfolios to reduce volatility

### Investment Manager profile

Acorn Capital was established in 1998 as a specialist investment manager in emerging Australian companies.

Acorn Capital distinguishes itself through its relatively large research and investment team with expertise across all industries as well as its provision of expansion capital to developing companies.

Through its strategies Acorn Capital can provide Investors with efficient off-index exposure to both public and private emerging companies.

\*The rating issued 09/2022 is published by Lonsec Research Pty Ltd ABN 11 151 658 561 AFSL 421 445 (Lonsec). Ratings are general advice only, and have been prepared without taking account of your objectives, financial situation or needs. Consider your personal circumstances, read the product disclosure statement and seek independent financial advice before investing. The rating is not a recommendation to purchase, sell or hold any product. Past performance information is not indicative of future performance. Ratings are subject to change without notice and Lonsec assumes no obligation to update. Lonsec uses objective criteria and receives a fee from the Fund Manager. Visit lonsec.com.au for ratings information and to access the full report. © 2022 Lonsec. All rights reserved.

