




FY24 Results Presentation



SMARTER

MODULAR

CLOUD NATIVE

CLINICIAN CENTRIC

BASED ON FHIR STANDARD

LIBERATING DATA FOR SAFER CARE



Alcidion Group Limited (ASX: ALC) was founded with one simple belief:

Smart technology can drive meaningful change

Alcidion is delivering smarter solutions for clinicians and enabling our clients to harness the power of their data.

Alcidion's platform, Miya Precision, delivers real-time interoperable data to support digitally enabled care.

Miya Precision delivers efficiencies in clinical decision making, and realtime health informatics which contributes directly to the safer delivery of healthcare.

Alcidion offers a fully integrated digital patient care platform including Patient Flow Management, a Clinical Decision Support (CDS) system, Electronic Patient Record (EPR) and Patient Administration System (PAS).

About Alcidion

Alcidion is a healthcare software and informatics company providing an innovative technology platform to improve the efficiency and quality of patient care

Our flagship platform, Miya Precision, is a modular platform flexible to customer priorities & budgets

Miya Precision liberates and aggregates data, using Al to enable a proactive approach to patient care

400+ hospitals across 95 healthcare organisations using our solutions – strong, referenceable customer base

Strong technical services capability (integration, training, consultancy) complements range of software products

FY24 Revenue \$37.1M (74% recurring) Gross margins of 86%+

Founders and management own ~20%

40 Clients132 Hospitals

33 Clients
237 Hospitals

12 Clients
32 Hospitals





Miya Precision... smarter solutions for clinicians



Device Agnostic

Mobile enabled delivery supporting the next generation of clinicians and digital workflow



Intuitive Interfaces and Dashboards

Easy to receive, read and action whilst on the move, digitising the task list



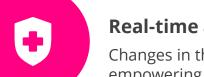
Clinical Decision Support

Supporting clinical workflow and accelerated decision making to enhance care journeys



Predictive Analytics

Health system data is continuously assessed for better decision making



Real-time alerts

Changes in the patient condition triggers alerts empowering early intervention

Smarter Solutions for Clinicians





Powering Smarter Care

At the core of Alcidion's solutions is our FHIRbased interoperability platform for smarter decision support



Miya Precision Platform
Data to FHIR,
Ontology Mapping,
CDS Engine



Patient Flow

Industry leading digital patient flow journey boards



Virtual Care

Virtual care and remote patient management



Operations Centre

Integrated Operations Centre enablement



Specialised Care

Emergency Department and Specialised Care



Data & Analytics

Real-time data replication, insights and predictive analytics



Integrated Care Record

Longitudinal patient health record



Modern Modular EPR

Modular cloud-native EPR and PAS



Clinical Workflow

NLP enabled noting, assistive workflow tasking, clinical comms, and mobility

A sample of our customers . . .





Alfred Health

Journey Boards & IOC Collaboration



South Tees NHS Trust *Miya EPR*



Western Health
Patient Flow, Command Capability



Australian Defence Force
Longitudinal Health Record



NT Health
Patient Flow & Command Capability



Dartford & Gravesham NHS *Miya EPR*

FY24 Highlights

FY24 - Executive Summary



Revenue	\$37.1M \$8% ¹	Operating Cashflow (FY24)	(\$7.1M)
Gross Margin	86.1%	Operating Cashflow (H2 FY24)	\$4.3M
Underlying EBITDA ² (FY24)	(\$3.4M) \$2.2M	New FY24 TCV ^{3,4} Sales	\$35.3M
Underlying EBITDA (H2 FY24)	(\$0.6M)	Cash	\$11.8M

^{1.} Comparisons are to prior corresponding period (FY23)

^{2.} Underlying EBITDA = EBITDA (excluding one-off restructure costs incurred in H2 FY24 and share based payments)

^{3.} Total Contract Value and

^{4.} Includes both contracted and scheduled renewals

FY24 - Executive Summary (cont.)



New / Expanded Contracts

- North Cumbria NHS Trust¹ (UK): Preferred supplier for new EPR² solution; TCV expected in range of A\$30-40M over 10 years
- Hume Rural Health Alliance (AUS): Partnership using Miya Precision as an enterprise digital platform; \$4M TCV over 5 years
- South Tees NHS Trust (UK): \$23.3M extension to 2033 for Miya Precision EPR. Further options to extend to 2038 + add new modules; up to \$54M TCV over the next 15 years
- Dartford & Gravesham (UK): Extended Miya Precision contract (first Miya Precision site in UK); TCV of \$3.4M over 3 years

Operations

- Implemented material cost savings in late Q2 and Q3 resulting in annualised cost saving of \$6.4M
- Impacts of cost saving initiatives realised in Q4 with cash staff costs of \$6.3M compared to \$8.5M & \$7.9M in Q1 & Q2, respectively
- 'Live' at Hampshire Hospitals (UK) with new Emergency module of Miya Precision; notably milestone as highlights ability to innovate new modules and then commercialise with customers; also expands footprint into new trust in same ICS as UHS
- 'Live' at Bolton NHS with Miya Precision (three modules) replacing ExtraMed solution

Outlook

- As of August 2024, \$28.0M of contracted and renewal revenue expected to be recognised in FY25 (excludes any potential revenue from North Cumbria which would be material); contracted revenue is expected to grow further during the year
- Run-rate EBITDA breakeven revenue of approximately \$36M³, targeting EBITDA positive in FY25
- ~\$130M of contract and renewal revenue able to be recognized from FY25 to FY29, representing significant long-term value (excluding upside expansion from existing contracts or impact of preferred supplier contract with North Cumbria)
- Cash balance of \$11.8m and no debt as of 30 June 2024
- North Cumbria Integrated Care NHS Foundation Trust
- 2 Flectronic Patient Record
- 3. Approximate EBITDA breakeven point based on Q4 exit run-rate fixed cost base assuming gross profit margin of ~90% (refer Profit and Loss slide relating to increased margin moving forward)

FY24 Financials

Profit & Loss



Annually recurring product revenue increasing, underpinning confidence in future profitability despite a decrease in total revenue

Profit & loss (A\$000)	FY23	FY24	% change
Recurring			
Product - M&S + Annual licences	24,655	26,196	6%
Product - Capital licenses	3,445	1,082	(69%)
Non-Recurring			
Product implementation	10,025	7,496	(25%)
Technical services	2,275	2,283	0%
Total revenue	40,400	37,057	(8%)
Direct costs	(5,629)	(5,137)	(9%)
Gross profit	34,771	31,920	(8%)
Gross profit %	86.1%	86.1%	
Salaries & wages	(29,943)	(29,236)	(2%)
Professional fees	(977)	(941)	(4%)
Marketing	(840)	(928)	10%
Other operating expenses	(4,163)	(4,209)	1%
Operating expenses	(35,923)	(35,314)	(2%)
Underlying EBITDA	(1,152)	(3,394)	na
Restructure & related costs	-	(1,033)	na
Share based payments	(387)	(152)	(61%)
EBITDA	(1,539)	(4,579)	na

- 1 Product revenue of \$26.2M (proxy for ARR), up 6% on pcp, includes:
 - Annual Maintenance & Support (M&S);
 - Annual recurring licence fee; or
 - Annual subscription fee (bundled M&S + licence fee).
- 2 Capital licenses includes revenue received for licence fees which are recognised upfront that cover a multi-year period
 - Typically, a feature of UK contracts due to the funding structures
 - Upfront revenue and cashflow are typically aligned
 - License fees will reoccur again upon contract renewal (another capital license or bundled as an annual subscription fee)
- 3 In FY25 gross profit margin expected to increase to ~90%, due to restructure of one material Australian contract (not Leidos). ALC will now only invoice for services they provide (at high margins) versus currently reselling other vendor products (at lower margins)
 - Immaterial change to gross profit, however net revenue from that contract will reduce by ~\$2.1M in FY25 compared to FY24
- 4 Tightened cost base throughout FY24 in H2 which resulted in ~\$6.4m of annualised savings, predominantly related to staffing

^{1.} Prior corresponding period (pcp)

Profit & Loss (H1 vs H2 FY24)



Significant impact of cost saving initiatives implemented in H2; Alcidion on clear path to profitability

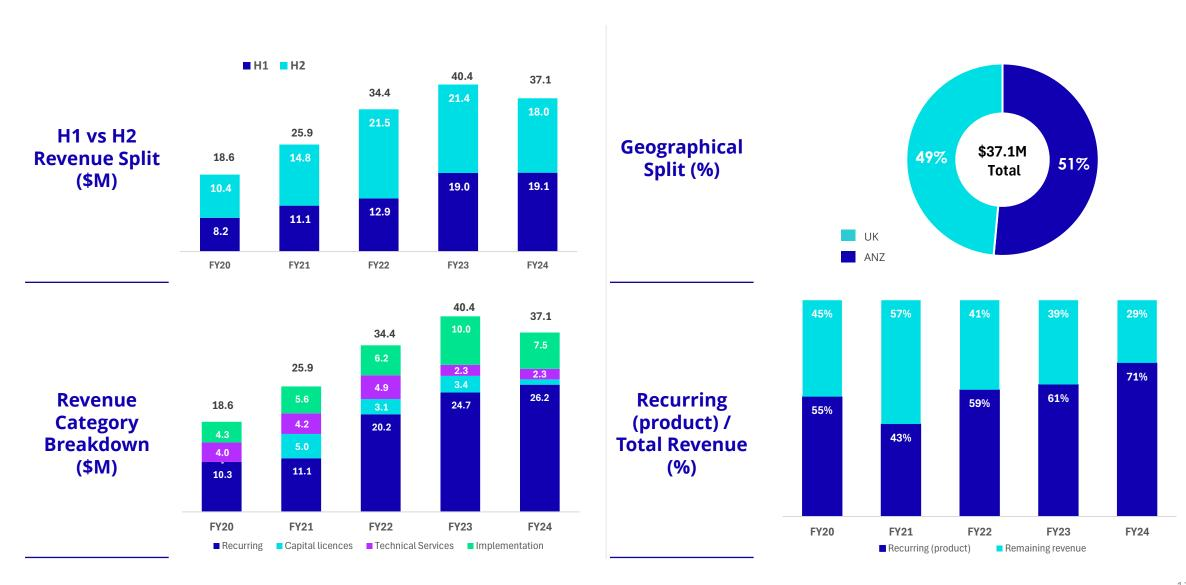
Profit & loss (A\$000)	H1'24	H2'24	% change
Total revenue	19,059	17,998	(6%)
Direct costs	(2,322)	(2,815)	21%
Gross profit	16,737	15,183	(9%)
Gross profit %	87.8%	84.4%	
Salaries & wages	(16,137)	(13,099)	(19%)
Professional fees	(541)	(400)	(26%)
Marketing	(456)	(472)	4%
Other operating expenses 2	(2,391)	(1,818)	(24%)
Operating expenses	(19,525)	(15,789)	(19%)
Underlying EBITDA 3	(2,788)	(606)	na
Restructure & related costs	-	(1,033)	
Share based payments	(136)	(16)	na
EBITDA	(2,924)	(1,655)	na

- 1 19% reduction in staff costs in H2 vs H1
 - Due to timing of cost initiatives being implemented, H2 includes \$0.9M of staff costs that will not be incurred in future periods
 - Q4 exit run-rate staff costs were approximately \$6.2M
- 2 24% reduction in other operating expenses in H2 vs H1
- 3 Improvement of \$2.2M in half-on-half Underlying EBITDA
 - with H2 EBITDA loss of \$0.6M

^{1.} Prior corresponding period (pcp)

Revenue Dashboard

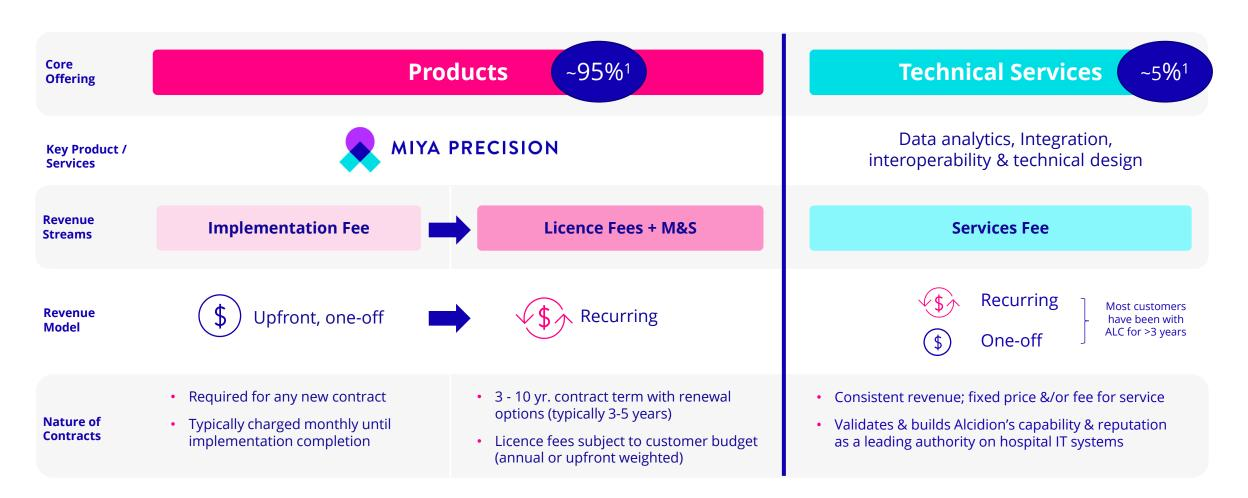




Our revenue model and breakdown...



Licence fees + Maintenance & Support (M&S) recurring revenue will underpin future sustainable and increasingly profitable growth



1. Approximate percentage of FY24 revenue; may vary quarter to quarter

Balance Sheet



Balance sheet (\$000)	FY23	FY24
Cash & cash equivalents	14,641	11,798
Trade & other receivables	4,735	5,214
Other assets	1,602	1,527
Current assets	20,978	18,539
Plant & equipment	729	384
Intangible assets	96,833	93,951
ROU assets	2,144	1,586
Total assets	120,684	114,460
Trade & other payables	4 5,874	3,233
Employee provisions	2,989	2,316
Unearned revenue	5 11,609	12,826
Income tax payable	108	134
Lease liabilities	693	697
Total current liabilities	21,273	19,206
Provisions	577	591
Lease liabilities	1,462	998
Deferred tax liabilities	7,207	6,725
Total liabilities	30,519	27,520
Net assets	90,165	86,940
Issued capital	110,511	115,515
SBP / Other	1,257	1,445
Accum losses	(21,603)	(30,020)
Total Equity	90,165	86,940

- 1 \$11.8m cash and no debt as of 30 June 2024
- 2 Trade receivables up on prior year; provide improved foundation heading into softer Q1 billing period
- 3 Relates primarily to the acquired intangibles from the ExtraMed and Silverlink acquisitions
- 4 Trade & other payables end the year down by \$2.6m on pcp
- 5 Unearned revenue \$12.8M, reflects revenue invoiced in advance of products / services being delivered
 - Revenue is recognised in accordance with AASB 15 (revenue from contracts with customers)

Cash Flow



Cash flow (\$000)	FY23	FY24
Receipts from customers	46,901	43,881
Payments to suppliers & employees	(46,728)	(51,004)
Interest received	111	83
Finance costs	(115)	(89)
Cash from operating activities	169	(7,129)
Payment for PP&E	(454)	(53)
Acquisition of business, net of cash acquired	(2,687)	-
Net Cash (used) for investing activities	(3,141)	(53)
Net proceeds for issues of equity securities	-	5,004
Payment for principal portion of lease liabilities	(616)	(662)
Net Cash (outflows)/inflows from financing activities	(616)	4,342
Cash & cash equivalents opening balance	17,339	14,641
Net (decrease) in cash & cash equivalents	(3,588)	(2,840)
Effects of exchange rate changes	890	(3)
Cash & cash equivalents closing balance	14,641	11,798

- Generated positive operating cash flow in H2 of \$4.3m compared to \$11.4m outflow in H1
 - H2 receipts \$28.8m marginally up on pcp receipts of \$28.1m
 - Material cost base savings implemented in Q3
 - Payments include ~\$1.3m in relation to H2 restructure
- Alcidion does not capitalise internal development costs (staff)
- Cashflow is consistent with the Q4 Appendix 4C

FY24 Operations

EPR Validation: North Cumbria



Selected as Preferred Supplier by North Cumbria Integrated Care NHS Foundation Trust (NCIC) for new EPR platform solution

Preferred Supplier - Overview

- Selected following a competitive tender process
- Deploy Miya Precision encompassing full suite offering incl. Silverlink PCS
 - NCIC is an existing Alcidion customer utilising Silverlink PCS PAS
- Solution will provide clinicians real-time access to patient records while streamlining patient flow & improving clinical decision-making processes

Anticipated Contract Terms

10 years

Contract duration

A\$30-40M

Total Contract Value (TCV) under negotiation

Q3 FY25

Targeted deployment

Traction in UK EPR Market

- 2nd UK EPR contract following 10 year \$23m extension of South Tees contract signed in Dec-23.
 - Optionality for additional modules; if selected would add TCV of \$10m+ and thus similar size to NCIC
- NCIC and South Tees provides two good reference points as to the shape and size of various EPR contracts



NCIC - Overview

- Provides care for approx. half a million people in the North of the UK
- Hospital & community care provided across:
 - 2 acute care hospitals
 - 8 community-based hospitals
 - 8 Integrated Care Communities (ICC)

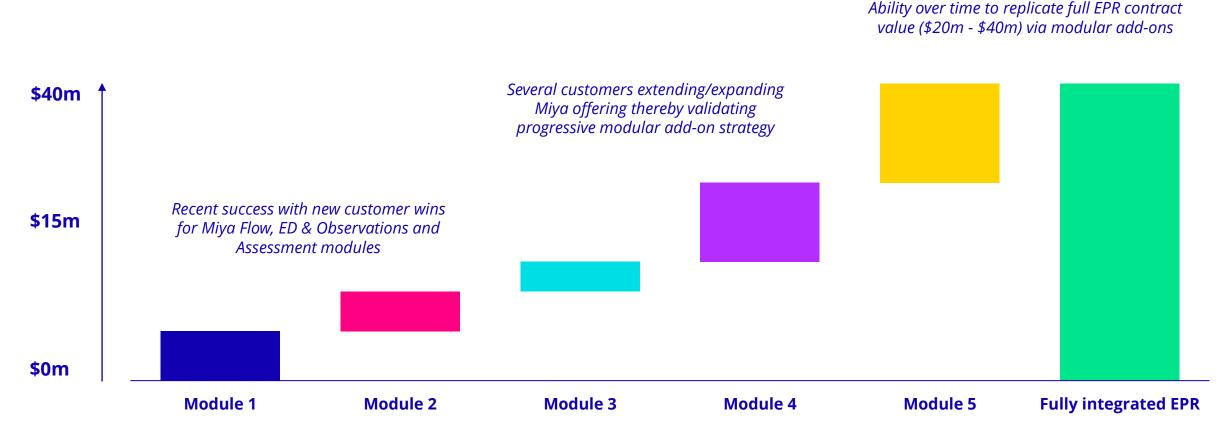


Our sales strategy: Modular sales driving TCV uplift



Miya Precision's modular design supports a 'land & expand' strategy to support automation and digitalization in healthcare

*For illustrative purposes only



Notable Contract Wins & Renewals



New contracts reinforce modular strategy, catering to needs of customers as they enhance their digital maturity



Hume Rural Health Alliance (AUS)

- TCV of \$4.0m over 5 years
- Miya Precision deployed as an enterprise digital platform across multiple sites in regional Victoria with a focus on patient flow and virtual care
- Potential for module expansion in future periods



South Tees NHS Trust (UK):

- Signed \$23.3M contract extension for an additional 8 years (to 2033 with 2 years remaining on current contract) for Miya Precision Electronic Patient Record (EPR)
- Further options to extend out to 2038 and add further Alcidion modules which if taken would result in a total TCV of up to \$54M over the next 15 years



Dartford & Gravesham NHS (UK)

- TCV of \$3.4m over 3 years
- Renewed Miya Precision contract building upon existing 5 years relationship
- D&G was first Miya Precision site in UK
- Success of modular approach strategy positions D&G well for future enhancements



Tameside and Glossop Integrated Care NHS Foundation Trust (UK)

- 3 year initial term with the option to extend for 2 years
- The Contract provides the trust with a licence for Miya Observations and Assessments in inpatient settings
- Across Adults, Maternity, and Paediatric areas, Assessments, and integration to Tameside PAS

Successful Deployments in FY24



Product Implementation and technical services have always been a strength of the Alcidion business



Herefordshire and Worcestershire NHS (UK)

- First deployment of Miya Precision for Flow and Bed Management into community and mental health trust
- Provides reference site for new market segment





Hampshire Hospitals NHS (UK)

- 1st site using Miya Emergency (ED) module
- 2,700+ docs created across 3 locations in the first 12 hours demonstrating Miya's ability to support high demand healthcare services
- Highlight's ability to innovate and commercialise new functionality
- Expands footprint within same ICS as UHS



Bolton NHS (UK)

- 'Live' with Flow, Access and Command modules
- Replaced the Extramed solution and created another new Miya Precision site in the UK
- Validation of progressive strategy to upgrade ExtraMed sites to Miya Precision





Calvary Health (AUS)

- Our data and analytics team worked with Calvary Health to deliver the Calvary Data Hub
- Currently encompassing 28 live dashboards and ingesting 38 data sources, across 7 years of data
- Providing a centralised view as a single source of truth across Calvary Health

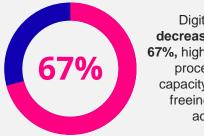
Alfred Health - Independent Study on Miya Precision Benefits



In 2023, Alfred Health introduced electronic patient journey boards (EPJBs) to 38 inpatient wards at The Alfred, Caufield and Sandringham hospitals. As part of the deployment, the Digital Health CRC & Monash University were engaged to conduct a study on the benefits of EPJBs. The study was conducted over 12 months capturing a series of baseline metrics to compare and evaluate impact.

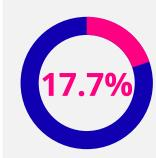
1. Efficiency in bed allocation

4. Reductions in length of stay



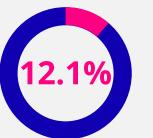
Digital bed allocation decreased call duration by 67%, highlighting transparency, process simplification, capacity improvements and freeing up resources for additional tasks.

2. Reduction in outliers



The study identified a
17.7% reduction in the
number of outliers at the point
of admission, indicating
improved availability of beds
and visibility of both incoming
patient demand and bed
capacity in target wards.

5. Discharge planning improvement



During the course of the study, a consistent decline in patient length of stay (LoS) was observed, decreasing by 12.1% over an 18-month period from 3.15 days to 2.77 days.



Changes to EDDs require a reason, aiding analysis of discharge forecast accuracy and continuous improvement.

3. Real-time patient information



100% Alignment of Patient Information
FHIR-based two-way real-time integration eliminated a 25-40% discrepancy between EMR data and traditional whiteboards, enhancing patient safety and streamlining clinical updates.

6. Consistency in ways of working



To 9 variations of EPJB tailored to the clinical workflow (with 80% commonality)



Outlook



Increased procurement activity to continue into H1'25, with re-aligned cost base positioning business well for profitability

- As of August 2024, \$28.0M of contracted and renewal revenue expected to be recognised in FY25 (which the Company would expect to further build upon as the year progresses); noting the following key items:
 - Excludes any potential revenue from NCIC (North Cumbria) which would be material depending on final structure of contract
 - Assumes minimal implementation revenue from Leidos Australia in FY25 in-line with project completion (contributed ~\$5.1M in FY24)
 - Assumes net ~\$2.1M recurring revenue reduction from Australian contract which was restructured in FY24 (NB: immaterial change to gross profit contribution however with group gross profit margin now increasing to ~90%); refer further commentary on Profit & Loss slide
 - Assumes ~\$1.5M recurring revenue reduction from two UK Silverlink PCS customers who have now gone live with their EPR deployments
 after several years of implementation (this eventual transition away from PCS was known to Alcidion at the time of acquisition)
- Run-rate EBITDA breakeven revenue of approximately \$36.0M¹
- Targeting EBITDA positive in FY25
- Increased market activity over the past 6 months with several opportunities progressing into the selection stage of the procurement cycle
 - Alcidion able to demonstrate referenceabilty across our core products in all our key markets; important role in the selection criteria
- ~\$130M of contract and renewal revenue able to be recognized from FY25 to FY29, representing significant long-term value (excluding upside expansion from existing contracts or impact of preferred supplier contract with North Cumbria)
- Cash balance of \$11.8m and no debt as of 30 June 2024

1. Approximate EBITDA breakeven point based on Q4 exit run-rate fixed cost base assuming gross profit margin of ~90%

New Board Appointment



- Will Smart appointed as Non-Executive Director from 1 October 2024
- Will is a global digital health leader at both an operational and non-executive level having recently stepped down as the Global Director of External Relations, Dedalus Group, a global digital health company. Based in the United Kingdom, Will is currently Digital Non-Executive Director, Great Western Hospitals NHS Foundation Trust and was previously the CIO for Health and Social Care for England
- Simon Chamberlain, current Non-Executive Director will step down from this role at the AGM in October
- Simon will continue as an NED until his retirement at the Company's Annual General Meeting in October. This will allow a smooth transition to support Will's onboarding. Mr Daniel Sharp will assume the role of Chair of the Remuneration and Nominations Committee from 1 October 2024

Investment Highlights



Large Addressable Market

- 146 Acute UK NHS Trusts; ALC with foothold in only ~27%
- Focus on management of patient flow creating increasing opportunities in ANZ
- AUS opportunity in private hospital and virtual care setting
- Geographical expansion on radar

Product Offering

- Cloud native, modern modular platform improving hospital efficiencies and clinical decision-making
- Highly interoperable and built on open standards
- Designed to be an active participant in health care rather than passive data store

Strong Financial Profile

- ~71% recurring product revenue, supported by multi-year contracts
- Gross profit margins 90%+
- Run-rate EBITDA breakeven revenue of approximately \$36M
- \$28.0M contracted/renewal revenue in FY24

Long-term Contracts

- Long-term customer contracts (typically 3-5 years) with ongoing options for renewal
- Critical nature of software results in negligible churn
- Enterprise healthcare organisations (NHS Trusts, State health, private health)

Marquee Customers

- Selected as preferred supplier for new EPR to North Cumbria; TCV \$30-40m over 10 yrs
- \$31.7M over 5.5 years with Leidos (Aus) to assist Australian Defence Force with health record
- \$23M over 10 years (to 2033) with South Tees NHS (UK) for full Miya Precision suite

Market Tailwinds

- Health systems stretched with limited bed availability & under-resourced clinical staff seeking improved tech solutions for efficiency
- UK Government remaining committed to their pursuit of modernising the NHS, significant funding being allocated

Disclaimer



The information contained in this document ("Document") has been prepared by Alcidion Group Limited ACN 143 142 410 (referred to as "Alcidion" or "Company"). This Document is current as at the date of this Document and should be read in conjunction with other Alcidion periodic and continuous disclosure announcements filed with the Australian Securities Exchange (ASX), available at www.asx.com.au.

The information in this Document is not intended to form the basis of any investment decision in relation to the Company or its assets and should not be considered as a recommendation to the Recipient to acquire securities in the Company. This Document is not a prospectus, profile statement or disclosure document and does not constitute an offer or invitation to acquire securities or otherwise invest in the Company, and no agreement to subscribe for securities will be entered into on the basis of this Document.

No representation or warranty, expressed or implied, is or will be made, and no responsibility or liability is or will be accepted by the Company, any of their respective officers, servants, agents or advisers (collectively "Limited Parties") as to or in relation to the accuracy, reasonableness, completeness or reliability of the information in this Document or any other written or oral information made available to any Recipients or their advisers. Any liability therefore is hereby expressly disclaimed. In particular, no representation or warranty is given as to the achievability or reasonableness of any future projections, management estimates or plans, prospects, returns or forecasts.

To the fullest extent permitted by law, the Limited Parties will not have any responsibility or liability for any loss or damage (whether foreseeable or not), however arising (including as a result of negligence), in relation to or in connection with the provision of this Document, the Recipient's or any other person's purported reliance on this Document, the failure to provide information of which any of the Limited Parties becomes aware or any errors in or omissions from this Document.

None of the Limited Parties makes or gives any representation, warranty or guarantee, express or implied, that the information in this Document is accurate, current, reliable or complete, has been or will be audited or independently verified, or that reasonable care has been taken in compiling, preparing or furnishing it. Various statements in this Document constitute statements relating to intentions, future acts and events including forecast financial information ("Forward Looking Statements"). Forward Looking Statements involve subjective judgment and analysis, known and unknown risks, uncertainties and other important factors that may cause those future acts, events and circumstances to differ from the way or manner in which they are expressor implied, portrayed herein. The Limited Parties do not make or give any representation, warranty or guarantee, express or implied, that any Forward Looking Statements will be achieved or proven correct, or that any assumptions or projections on which the Forward Looking Statements are based are reasonable. No historical financial information, forecast financial information, estimates or projections contained in this Document or any other financial information derived from that information, can be relied upon as a promise or representation, as to the past, present or the future. Past performance is not necessarily a guide to future likelihood of achievement or reasonableness of any Forward Looking Statement, forecast financial information or other forecast.

The Limited Parties do not undertake any obligation to (and expressly disclaim any obligation to) provide the Recipients with access to any additional information or to correct any inaccuracies herein which may become apparent or to disseminate any updates or revisions to any Forward Looking Statements in this Document to reflect any change in expectations in relation to any such statements or any change in expectations or circumstances on which any such statement is based.

This document also contains statistics, data and other information relating to markets, market shares, market shares, market positions and other industry data pertaining to the Alcidion's business and markets. Such information is generally based on independent market and industry data or research. The Alcidion has not independently verified, and cannot give any assurances as to the accuracy and completeness of the information sourced from market and industry data or research contained herein. Accordingly, the accuracy and completeness of such information is not guaranteed. There is no assurance that any of the forecasts or projections contained in the independent market and industry data or research will be achieved. Forecasts and projections involve risks and uncertainties and are subject to change based on various factors. You should note that market data and statistics are inherently predictive and subject to uncertainty and not necessarily reflective of actual market conditions.

Neither the receipt of this Document by any person nor any information contained in it or supplied with it or subsequently communicated to any person in connection with a proposed investment in the Company constitutes, or is to be taken as constituting, the giving of investment or financial product advice (or any other advice) to any such person. Each such person should make their own independent assessment of the merits or otherwise of investing in the Company and should seek their own professional advice in respect of any future investment opportunity and not act on the basis of any matter contained in this Document. In providing this Document, the Company has not considered the objectives, financial position, taxation situation or other needs of any particular Recipient.

The distribution of this document in jurisdictions outside Australia may be restricted by law. Persons who come into possession of this document who are not in Australia, should seek advice on and observe any such restrictions. Any failure to comply with such restrictions may constitute a violation of applicable securities laws. In particular, this document does not constitute an offer to buy, any securities in the United States.

Financial data

All financial amounts contained in this presentation are expressed in Australian dollars (unless otherwise stated). Any discrepancies between totals and sums of components in tables, figures and body content contained in this presentation have not been amended by ALC to correct immaterial summation differences that may arise from this rounding convention.

Investors should also be aware that certain financial data included in this presentation including underlying NPAT and underlying EBIT/EBITDA and measures described as "pro-forma", are "non-IFRS financial information" under ASIC regulatory Guide 230 (disclosing non-IFRS financial information). The non-IFRS financial information financial measures do not have a standardised meaning prescribed by Australian International Reporting Standards (AIFRS) and, therefore, may not be comparable to similarly titled measures presented by other companies, nor should they be construed as an alternative to other measures determined in accordance with AIFRS. Investors are cautioned, therefore, not to place undue reliance on any non-IFRS financial measures included in this presentation.



ALCIDION