



Talga Resources Ltd Investor Presentation

Shaw Stockbroking Graphite Conference



Cover; Nunasvaara graphene sample and graphene schematic.

Forward Looking Statements and Disclaimer:

This presentation has been prepared by Talga Resources Limited (ACN 138 405 419) ("Issuer") for the sole purpose of providing an overview of its current prospects and proposed exploration and development strategy to recipients ("Recipient"). This presentation and its contents are provided to the Recipient in confidence and may not be reproduced or disclosed in whole or in part to any other person, without the written consent of the Issuer.

The presentation is based on information available to the Issuer as at the date of the presentation. The information contained in this presentation has not been verified by the Issuer nor has the Issuer conducted any due diligence in relation to that information. The presentation contains selected information and does not purport to be all inclusive or to contain all information that may be relevant to the Recipient. The Recipient acknowledges that circumstances may change and this presentation may become outdated as a result. The Issuer accepts no obligation to update or correct this presentation.

This document includes forward-looking statements. When used in this document, the words such as "could," "plan," "estimate," "expect," "intend," "may," "potential," "should," and similar expressions are forward-looking statements. Although the Issuer believes that the expectations reflected in these forward-looking statements are reasonable, such statements involve risks and uncertainties, and no assurance can be given that actual results will be consistent with these forward-looking statements. Statements.

No representation or warranty, express or implied, is made as to the fairness, accuracy, completeness or correctness of the information, opinions and conclusions contained in this presentation. To the maximum extent permitted by law, none of the Issuer, its directors, employees or agents, advisers, nor any other person accepts any liability for any loss arising from the use of this presentation or its contents or otherwise arising in connection with it, including, without limitation, any liability arising from fault or negligence on the part of the Issuer or its directors, employees or agents. Nothing in this Presentation is a promise or representation as to the future. Statements or assumptions in this presentation as to future matters may prove to be incorrect and differences may be material. The Issuer does not make any representation or warranty as to the accuracy of such statements or assumptions.

The information in this presentation does not take into account the investment objectives, financial situation and particular needs of any Recipient. The Recipient should not make an investment decision on the basis of this presentation alone and the Recipient should conduct its own independent investigation and assessment of the content of this presentation. Nothing in this presentation constitute financial product, investment, legal, tax or other advice. Nothing in this presentation should be construed as a solicitation to buy or sell any security or to engage or refrain from engaging in any dealing in any security.

Photographs, maps, charts, diagrams and schematic drawings appearing in this presentation are owned by and have been prepared by or commissioned by the Issuer, unless otherwise stated. Maps and diagrams used in the presentation are illustrative only and may not be drawn to scale. Unless otherwise stated, all data contained in charts, graphs and tables is based on information available at the date of this presentation. By accepting this presentation the Recipient agrees to be bound by the foregoing statements.





Executive Summary

- Talga Resources Ltd ("Talga") ASX:TLG is developing multiple graphite deposits in Sweden including the world's highest grade graphite mineral resource¹.
- In recent tests Talga has demonstrated a world-first ability to produce high quality graphene direct from its raw (uncrushed/unpurified) graphite ore which provides Talga with **unique economic advantages** compared to global graphene peers.
- This new low cost and abundant supply potential is a paradigm shift in the production outlook for bulk graphene, a new material with huge growth potential.
- Talga has defined two JORC¹ resources to date and is ramping up its low-cost development to focus on becoming a global graphite and graphene supplier with industry leading margins.
- The Company is currently drilling potential extensions of it's flagship Nunasvaara deposit, scoping study utilising dual graphite/graphene production expected by months end, moving towards further commercial/sales agreements and bulk sample/ pilot plant processing in 2015.







¹ See appendices for details of JORC (2004) resources and <u>www.techmetalsresearch.com</u> for world graphite resources grade comparison.

Talga Resources Corporate Overview

Board of Directors			
Keith Coughlan	Non-executive Chairman		
Mark Thompson	Managing Director		
Grant Mooney	Non-executive Director		

Share Price last 12 months ASX:TLG



¹ As at 29 August 2014



Capitalisation Summary at 30 June 2014	
ASX:TLG Ordinary Shares	124.6N
ASX:TLGO Options (exp 30 Nov 2015 at 35c)	7.75N
Unlisted Options ¹	7.85N
Cash \$AUD	\$4.3N
Market Capitalisation (undiluted @ \$0.45)	\$56.1N

Top Shareholders (+3%) at 29 August 2014		
Lateral Minerals Pty Ltd (Mark Thompson)	11.4%	
Gregorach Pty Ltd	6.3%	
Two Tops Pty Ltd	3.8%	
UBS Nominees	3.2%	
Yandal Investments Pty Ltd	3.1%	





Talga's Graphite Project Pipeline

100% ownership of five graphite projects in Sweden with multiple deposits offering the full range of market size specifications. Two advanced stage projects in the development pipeline. These are drilled to JORC¹ Indicated status and preliminary economic studies are underway on one of the deposits.



JORC¹ Indicated and Inferred 7.6Mt @ 24.4% Cg containing 1.85Mt graphite, flake size <75µm and graphene nanosheets, suit powder and graphene/tech market. Scoping study u/way.

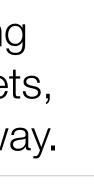
JORC¹ Indicated and Inferred 4.3Mt @ 7.1% Cg containing 0.35Mt graphite, 87% coarse flake size (49% >200µm), suit refractory and spherical market.

First pass drilling highlights include 45m @ 19.4% Cg, 9m @ 35.0% Cg, 51m @ 15.4% Cg and 26m @ 27.7% Cg. Flake size $<75\mu m$ to $>200\mu m$. Graphene. Drilling planned.

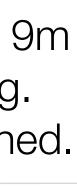
First pass drilling highlights include 8m @ 30.2% Cg, 20m @ 7.5% Cg, 5m @ 39.9% Cg. Flake size <75µm to >400µm Jumbo. Graphene and spherical market.

First pass drilling highlights grade 2.7-8.9% Cg. Flake size 80% >300µm Jumbo. Suit spherical market. New tenements pegged over extensions.

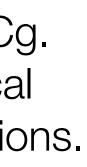














Established mining district with extensive milling and transport infrastructure











Ranked No.1 mining jurisdiction in world by Fraser Institute 2013-14 Corporate tax rate 22%, Mineral Production tax 0.2% Established bulk commodity infrastructure with open access rail, road and ports Low cost power from hydroelectricity and nuclear grid Well established mining province with highly skilled workforce and support industries Hosts world-class mineral deposits but remains under-explored relative to peers as foreign mineral ownership only allowed since 1992

The 'Aitik' Cu-Au mine, northern Sweden. Owner; Boliden. Milling 36Mt annum ore.



Logistics Advantages

- EU consumes **20%** of global natural graphite and **imports 95%** of its needs (vast majority from China). Graphite is EU classified "critical raw material".
- Talga's projects located proximal to high quality sealed roads and open-access heavy haulage railway with direct link to Europe markets. No shipping required.
- Major cost advantage on delivery compared to shipments from other jurisdictions.



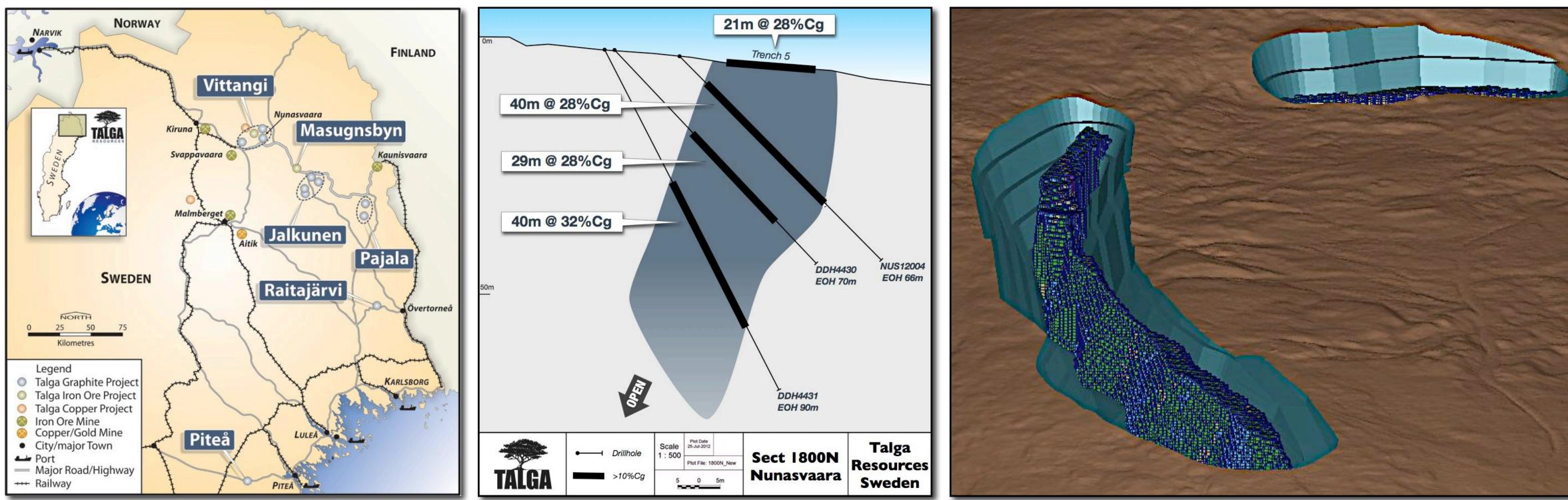
Öresund Bridge road/rail tunnel linking Sweden to mainland Europe





Vittangi Project - Nunasvaara Graphite Deposit

- (see appendix).
- and bulk graphene market.
- Mineralogy supports demonstrated one stage dual graphite / graphene processing method



World's highest grade JORC/NI43-101 resource¹ of (ASX:TLG 8 Nov 2012) 7.6Mt @ 24.4% graphite ("Cg")

Mineralisation from surface to 165m depth and remains open. Average true width 20m over 1.2km strike and remains open at depth and strike. Graphite unit hosted within volcanic greenstone belt. Robust outcropping high grade resource makes low-cost potential in both ultrafine to fine graphite

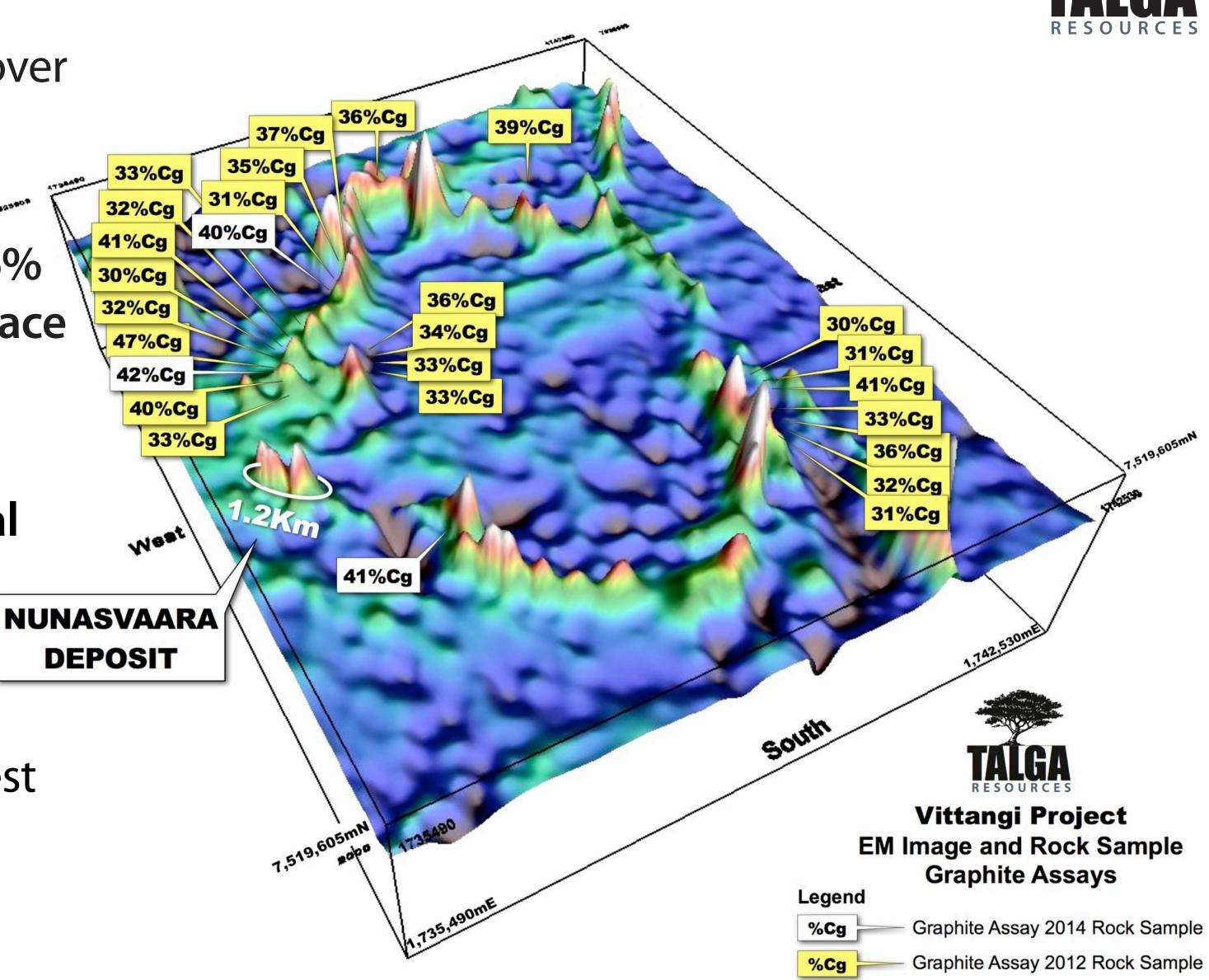






Nunasvaara strike potential and logistics advantages

- Graphite is mapped in outcrop and EM over at least 15km strike. 100% owned TLG.
- Development advantages of exceptional grade, open-pit mining, low-cost grid power and nearby transport options (3km to road, 25km to rail).
- Drilling commenced in September to test five sites over 7km of strike around Nunasvaara deposit (see ASX:TLG 4 September 2014).

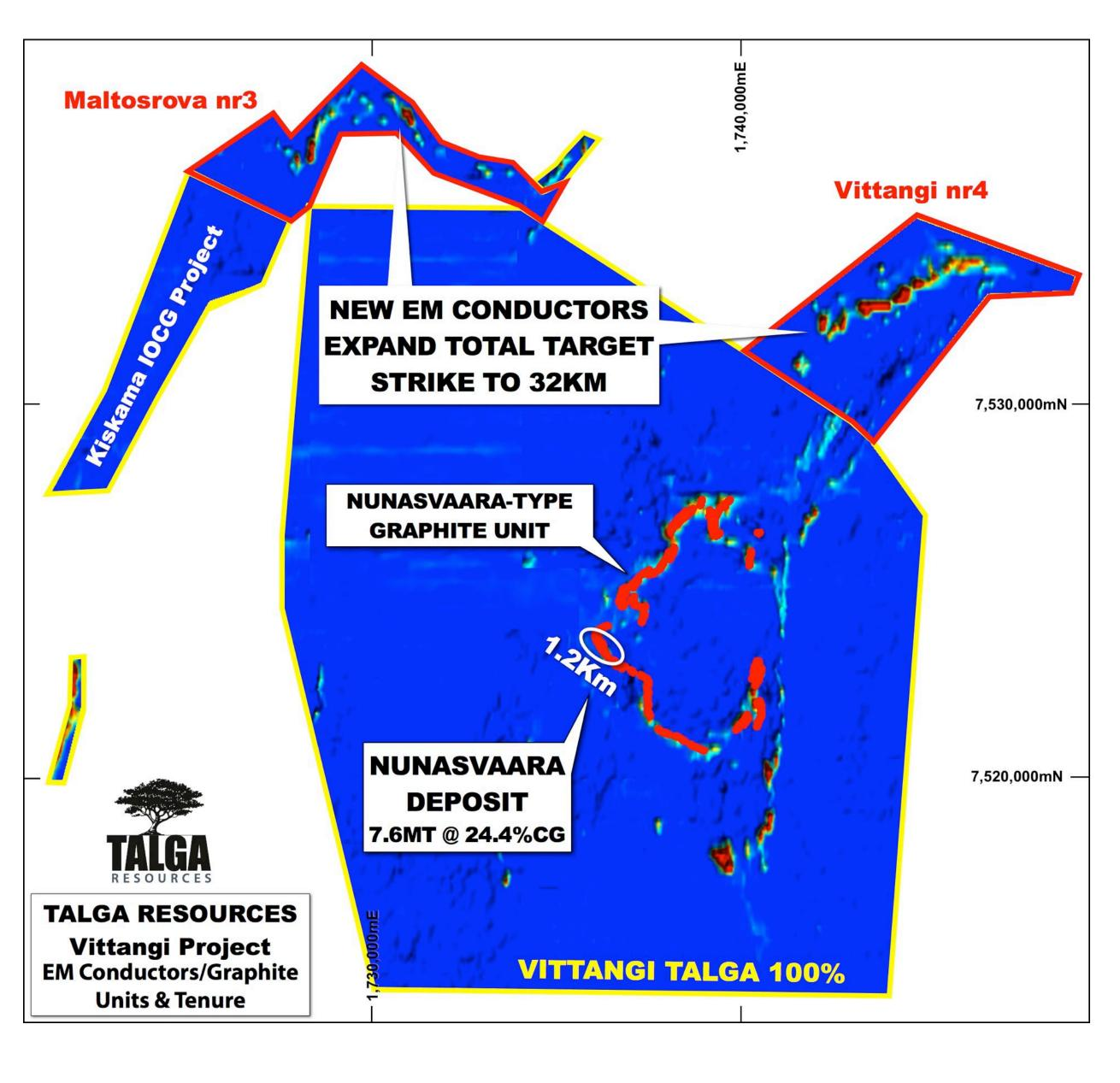






Vittangi Project - New Tenements Extend Strike

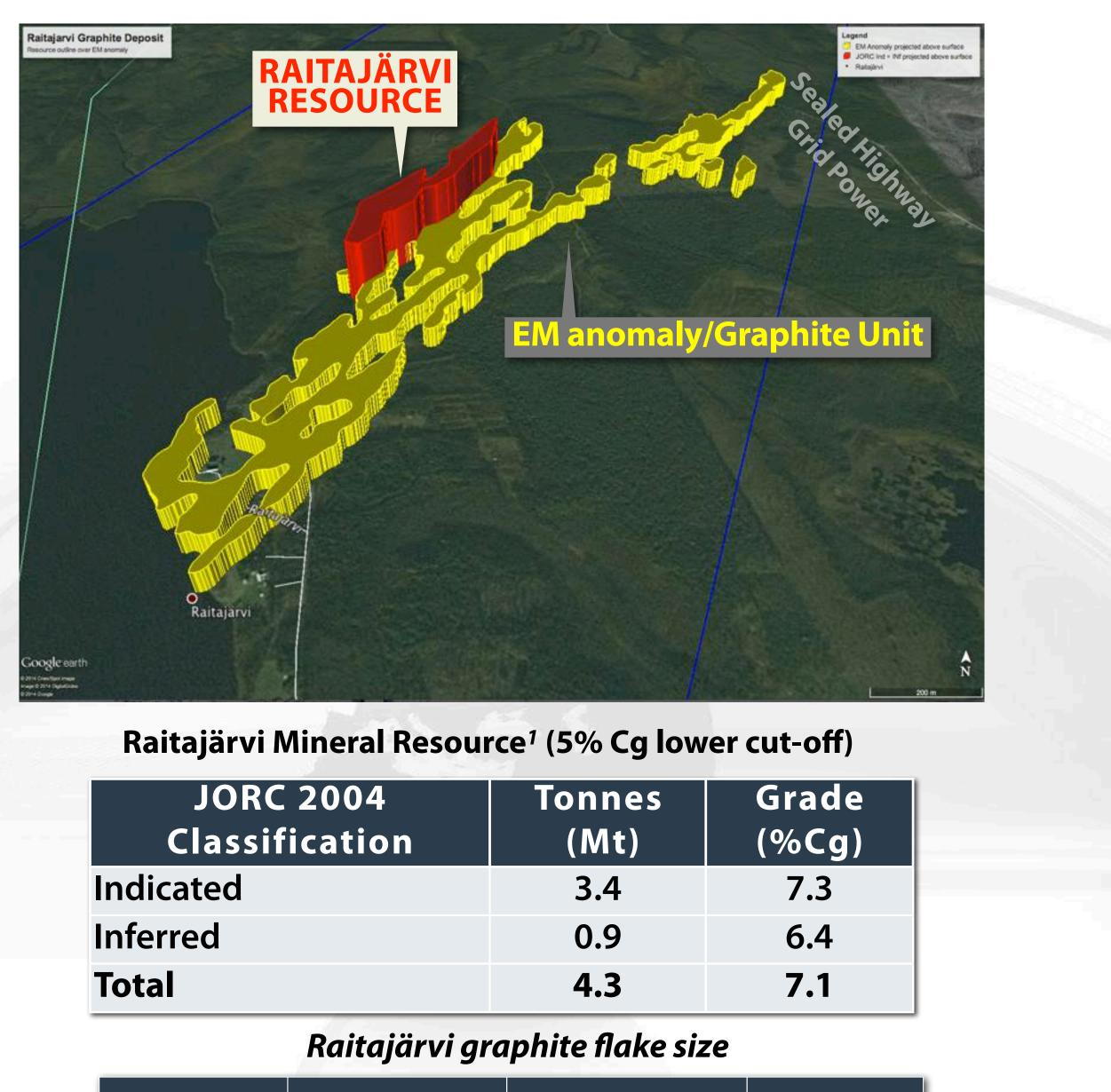
- Further EM conductors (interpreted to be similar to Nunasvaara-type graphite) identified extending outside the previous project area.
- Talga's tenement applications over these conductors have now been granted which doubles the total strike of graphite targets in the Vittangi project from approximately 15km to 32km strike.
- The Vittangi graphite project area now totals 347km².
- Fieldwork and geophysical results support confidence in the overall large scale and high grade tenor of the greater Vittangi project. Estimation of JORC compliant exploration targets over whole project underway.



11

Other Graphite Projects -Raitajärvi

- Indicated and Inferred 4.3 Million tonnes @ 7.1% Cg, JORC 2004 resource¹ open at depth and along strike.
- Near-surface deposit contains 87% coarse crystalline flake graphite with previous metallurgical work demonstrating up to 99.0%C purity concentrate.
- Significant portion 'large' and 'jumbo' size flake graphite in favor for production of lithium-ion battery electrodes.
- Advantageously located 2km from the Överkalix -Övertorneå Highway and grid power, 25km to town and railway.
- Capable of being 10-20,000t/annum output as second producer for Talga but excellent potential for size increase as remains open in all directions and less than 25% of the deposit's electromagnetic signature drill tested to date.



JORC 2004	Tonnes	Grade
Classification	(Mt)	(%Cg)
Indicated	3.4	7.3
Inferred	0.9	6.4
Total	4.3	7.1

< 100µm	100-200µm	200-400µm	>400µm
13%	38%	38%	11%

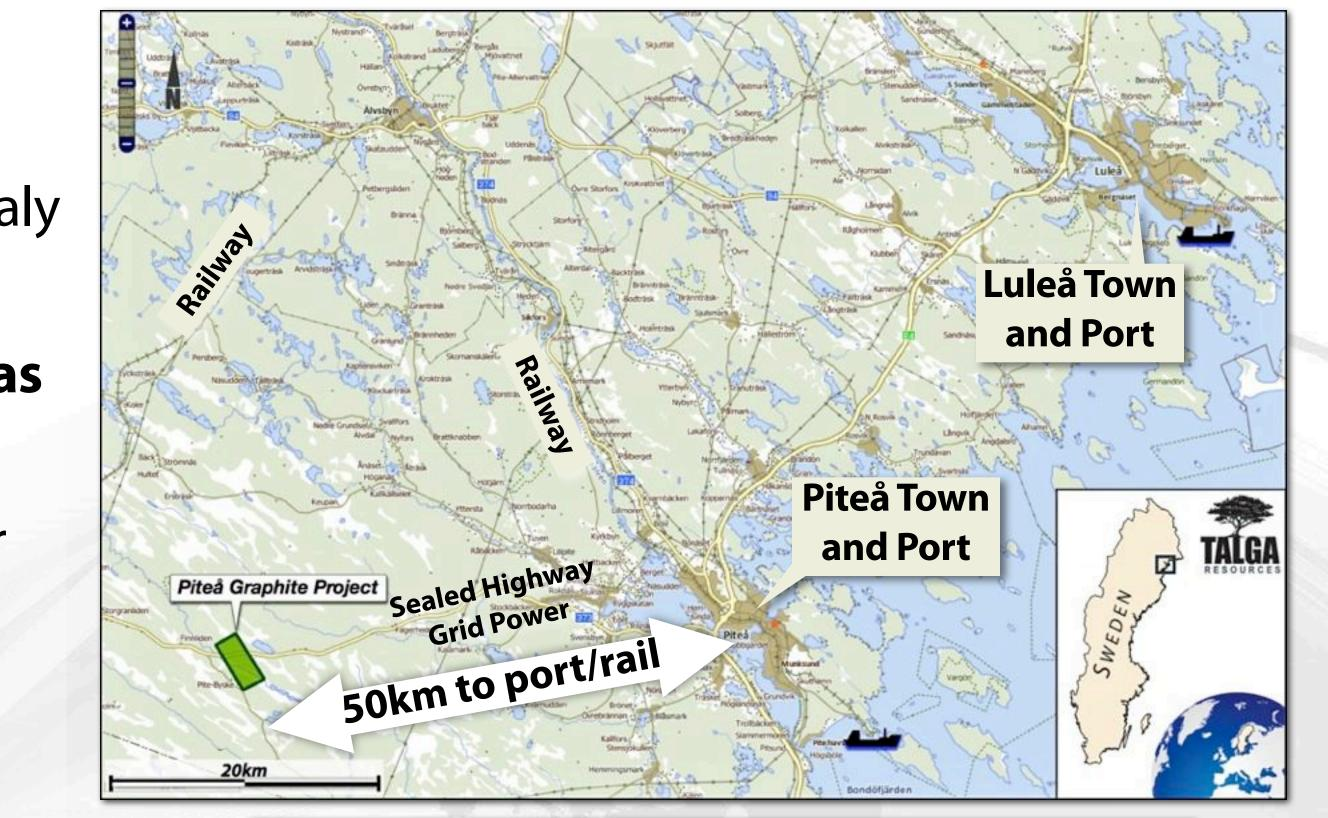
12

Piteå Project

- **Coarse flake** graphite within a 4 x 1km EM anomaly intercepted to date by 3 historic drillholes.
- Very large average flake size; >80% reported as 'jumbo' 300 μm (+50 mesh).
- Such large flake graphite is premium product for spherical graphite production and commands higher prices.
- Located on sealed road 50km from port of Piteå and adjacent to grid power.
- Adjacent EM anomalies pegged. Fieldwork to expand target zone and confirm drill targets after grant in 2015 for stage 2 drill testing.

< 100µm	100-300µm	300-600µm	>600µm
0%	45%	64%	18%

Piteå average graphite flake size




Coarse flake graphite present in historic drill core from the Piteå project stored at the SGU. Hole ÖNU89001, 44.2m depth.



Graphite versus Graphene?

- Graphite (the mineral) consists of parallel sheets of carbon atoms in a hexagonal lattice, which when one or few atoms in thickness, are called graphene.
- Graphite therefore *IS* made from graphene sheets. There are about 3 million layers of graphene in 1mm of graphite.
- Graphene is everywhere you find graphite. But separating graphite to a few atoms thick is expensive and hard to scale up.
- Main factors delaying uptake include:
 - production methods are not scalable enough supply large ● quantities for commercial uptake
 - graphene production is prohibitively expensive
 - lower cost scalable production exists however quality limits • applications/markets.
- Oil is a good analogy to graphene omnipresent however fundamentals required for commercial success.





Carbon atoms crystallising to form a graphene sheet



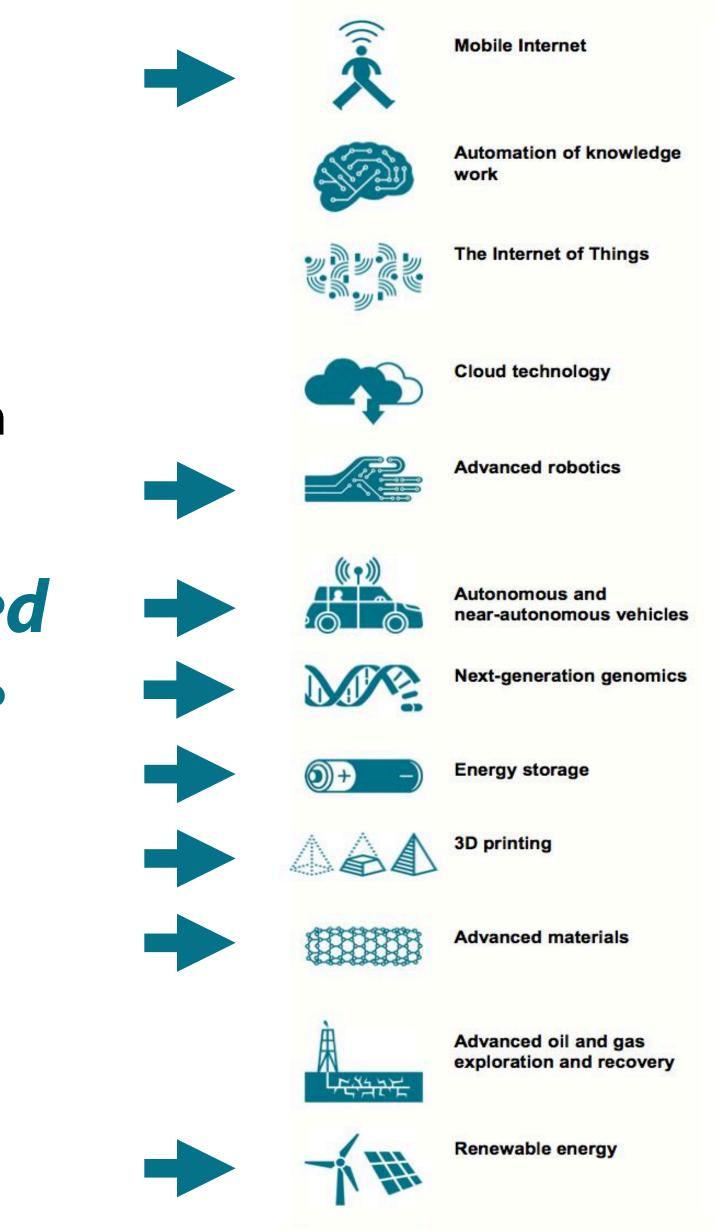
Graphene - Disruptive Potential Across Multiple Markets

"Graphene, which is composed of one-atom-thick sheets of carbon hexagons, is being produced today, but only in limited quantities and at high cost.

When this material can be mass-produced cost-effectively, its impact could be quite disruptive."

McKinsey Global Institute, May 2013 "Disruptive Technologies: Advances that will transform life, business and the global economy."

Exhibit E1 Twelve potentially economically disruptive technologies




SOURCE: McKinsey Global Institute analysis



15

Graphene; What is it & the buzz out of Manchester



Video: Courtesy The University of Manchester



Graphene Market Commercialisation is here

- While the media is excited by future 'hi-tech' applications, and graphene-enhanced products are becoming available (tennis racquets, riding helmets) the main driver of near term graphene commoditisation may well be additives.
- Small amounts of graphene platelets (0.05-2%) added to common bulk materials² can impart *exponential* increases in strength e.g. cement (global consumption 3,300Mt/ann), and aluminium allowing less material/lighter builds. Similar additions of graphene to steel coatings can impart anti-corrosion properties and conductive properties to plastics. Conductive and 3-D printing inks are commercialising rapidly.
- Talga can sell graphene it produces during development phases; metallurgical to pilot plant, from processing drillcores. First sale of graphene completed July 2014 to German group Microdrop Technologies.

Global consumption of potential graphene additive materials

Concrete 3,300 million tonnes annum

Steel 1,606

Plastics 288







Graphene from Graphite Graphite ore-to-graphene requires multi-stage expensive processes


- The problem with scalable natural graphite sources though is they require multiple stages of crushing, milling and flotation to form a concentrate for further stages of purification commonly involving oxidation and reduction, sonication, electrode forming etc to reach graphene stage. The multiple stages increase costs and can decrease quality of the graphene.
- Other simple processes have either such low yields (eg, 'Blender' method) or require high purity (expensive) source material they are not commercial or cannot generate significantly lower cost of graphene supply.
- As graphite ores already contain 'natural graphene' an ultra-low cost path considering energy and commerciality is a single stage process where raw graphite ore can be processed to graphene without multiple steps.





Talga one-step processing

- processing or purification that imparts complexity and costs.
- The deposit is unique, not the process.
- Graphene is a **byproduct** of the graphite processing. This shows strong potential for Talga to enjoy a vastly different production and capital cost structure compared to other producers globally, and represents a paradigm shift in the production outlook for **bulk** graphene cost and scale.




• Because of the unique characteristics of Nunasvaara, both graphite and graphene can be liberated from the deposit in a single step process. This means no expensive multiple stage



Talga's Graphene Status

- The highly homogenous nature of the raw ore has enabled production of consistent quality 1-5 layer graphene. High potential for further optimisation and additional functionalisation.
- CSIRO is co-funding a research program on Talga's graphite ore and graphene.
- An initial sale of graphene has been made to a German 3-D printer manufacturer
- Process pathway has been demonstrated at benchtop scale and upscaling tests are underway to design a 5 tonne/hr pilot plant to be operational in north Sweden mid 2015. The pilot plant will be designed to supply 100-200 tonnes graphene samples over few year test period.
- A scoping study underway will include potential for production scenarios 10x this level.







Milestones on path to production

- Scoping study expected end of September with dual graphene/graphite production.
- Permitting underway for bulk sample and pilot plant to be built for operation mid-2015. Bulk sample permit application for 2,000m³ test mining.
- Metallurgical testwork in Australia produces graphene products for analyses and commercial purposes, until Pilot plant to be developed for installation near Nunasvaara.
- Exploitation permit applications will follow scoping study with fullscale production targeting circa 2016.
- Bulk sample program can be duplicated annually to continue producting test graphene and graphite products prior to full scale development.





Investment Highlights

- Highest grade JORC/NI43-101 graphite resource in world.
- Demonstrated ability to produce high quality graphene direct from its raw ore provides robust margin potential compared to peers.
- Low cost capex and bottom of production cost curve expected.
- Advanced down the path to production.
- Massive resource growth profile; dominant land position on drilled EU graphite deposits. Exposure to high growth materials and energy markets - CAGR75% to 2025 Located on road and rail routes to major markets, in highly ranked low-risk mining and
- corporate jurisdiction, Sweden.

To get further information or register interest contact:

Mark Thompson - Managing Director 1st Floor, 2 Richardson St West Perth WA 6005 Australia Tel +61 89481 6667 email admin@talgaresources.com

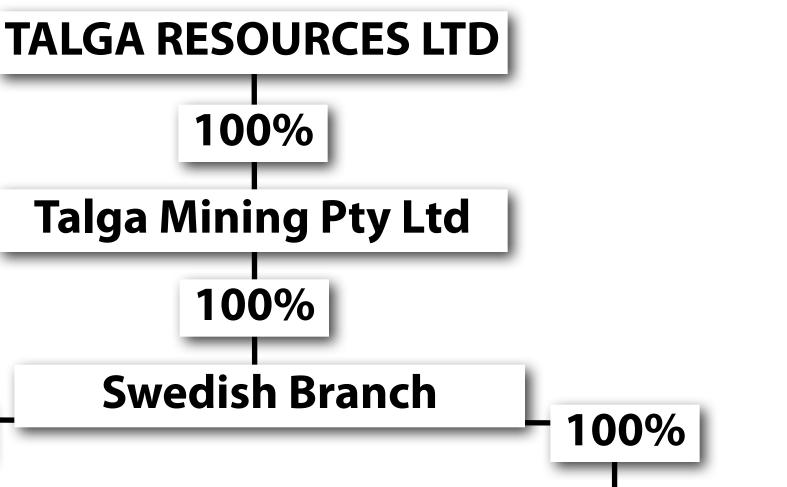




Appendices **Talga Asset Structure and JORC** (2004) Resources*

1 Note: This information was prepared and first disclosed under the JORC code 2004. It has not been updated since to comply with the JORC code 2012 on the basis that the information has not materially changed since it was last reported. The Company is not aware of any new information or data that materially affects the information included in the previous announcement and that all of the previous assumptions and technical parameters underpinning the estimates in the previous announcement have not materially changed.

100%





Nunasvaara Graphite Mineral Resource @ 10% Cg lower cut-off Nov 2012

Classification	Tonnes	Graphite
	(Mt)	(%Cg)
Indicated	5.6	24.6
Inferred	2.0	24.0
Total	7.6	24.4

Raitajärvi Graphite Mineral Resource @ 5% Cg lower cut-off Aug 2013

Classification	Tonnes	Graphite
	(Mt)	(%Cg)
Indicated	3.4	7.3
Inferred	0.9	6.4
Total	4.3	7.1





Iron Mineral Resources @ 20% Fe lower cut-off July 2013

Deposit	Tonnes	Grade	
	(Mt)	%Fe	JORC Categ
Vathanvaara	51.2	36.0	Inferred Reso
Kuusi Nunasvaara	46.1	28.7	Inferred Reso
Mänty Vathanvaara	16.3	31.0	Inferred Reso
Sorvivuoma	5.5	38.3	Inferred Reso
Jänkkä	4.5	33.0	Inferred Resc
Masugnsbyn	87.0	28.3	Indicated Res
Masugnsbyn	25.0	29.5	Inferred Resc
Total	235.6	30.7	





References & Qualified Persons

1 Resource Note: All Talga owned resources referred to in this report are based on information prepared and first disclosed under the JORC code 2004. They have not been updated since to comply with the JORC code 2012 on the basis that the information has not materially changed since it was last reported. The Company is not aware of any new information or data that materially affects the information included in the previous announcement and that all of the previous assumptions and technical parameters underpinning the estimates in the previous announcement have not materially changed.

2 Research references

Graphene in concrete "Materials Genome for Graphene-Cement Nanocomposites for Infrastructure Applications"; Hunain Alkhateb et al Department of Civil Engineering, University of Mississippi USA plus see http://www.monash.edu.au/assets/pdf/industry/graphene-oxide-reinforced-concrete.pdf Graphene in aluminium "Reinforcement with graphene nanosheets in aluminum matrix composites". Wang, J et al (2012). Scripta Materialia, 66 (8).

Graphene in plastics "Graphene Nanoplatelets: A Multi-functional Nanomaterial Additive for Polymers and Composites" (2013) Lawrence T. Drzal, Chief Scientist XG Sciences, Inc. Professor, Chem Engin and Materials Science Michigan State University Graphene on iron/steel "Hybrid nanocomposite coatings for corrosion protection of low carbon steel: A substrate-integrated and scalable active-passive approach," (2011) G.K. Rout et al, J. Mater. Res., 26, 837–44 and see http://www.steeltimesint.com/news/view/tata-partners-with-epsrc-to-developgraphene-coated-steels.

Competent Person's Statement

The information in this report that relates to Exploration Results is based on information compiled and reviewed by Mr Mark Thompson, who is a member of the Australian Institute of Geoscientists. Mr Thompson, an employee of the Company, has sufficient experience which is relevant to the activity which is being undertaken to qualify as a "Competent Person" as defined in the 2012 Edition of the "Australasian Code for Reporting of Exploration Results, Mineral Resources and Ore Reserves" ("JORC Code"). Mr Thompson consents to the inclusion in the report of the matters based on this information in the form and context in which it appears.

The information in this report that relates to Resource Estimation is based on information compiled and reviewed by Mr Simon Coxhell of CoxsRocks Pty Ltd. Mr Coxhell is a consultant to the Company and a member of the Australian Institute of Mining and Metallurgy. Mr Coxhell has sufficient experience relevant to the styles of mineralisation and types of deposits which are covered in this document and to the activity which he is undertaking to qualify as a Competent Person as defined in the 2012 edition of the "Australasian Code for Reporting of Exploration Results, Mineral Resources and Ore Reserves" ("JORC Code"). Mr Coxhell consents to the inclusion in this report of the matters based on this information in the form and context in which it appears.

