



Tesoro to present at Australian Energy and Minerals Investor Conference

2.45pm Qld Time, Thursday, 18 March 2021

Tesoro Resources Limited (Tesoro or **the Company)** (ASX:TSO) is pleased to provide an opportunity for shareholders and investors to view a virtual presentation by the Managing Director, Zeff Reeves, who will present at the Australian Energy and Minerals Investor Conference at 2.45pm Qld time, Thursday, 18 March, 2021.

The Company provides an updated Presentation (attached) and Mr Reeves will discuss the recent drilling and planned activities to progress the Company's El Zorro Gold Project in Chile, South America.

Event: Australian Energy and Minerals Investor Conference

Presenting: Zeff Reeves, Managing Director

Time: Thursday, 18 March 2021, 12.45pm WST/ 2.45pm Qld time

Investors can register online here:

www.australianenergyconference.com.au/

The presentation can be downloaded from:

www.tesororesources.com.au/announcement-category/presentations/

This ASX Announcement has been approved for release by Zeff Reeves, Managing Director

For more information, please contact:

Zeff Reeves Peter Taylor
Managing Director Investor Relations

zeff.reeves@tesororesources.com.au Peter@nwrcommunications.com.au

0412 036 231

About Tesoro Resources

Tesoro Resources Limited was established with a strategy of acquiring, exploring, and developing mining projects in the Coastal Cordillera region of Chile. The Coastal Cordillera region is host to multiple world class copper and gold mines, has well established infrastructure, service providers and an experienced mining workforce. Large areas of the Coastal Cordillera remain unexplored due to the unconsolidated nature of mining concession ownership, but Tesoro, via its in-country network and experience has been able secure rights to a district scale gold project in-line with the Company's strategy. Tesoro currently owns 70% of the El Zorro Gold Project.



El Zorro Gold Project Presentation March 2021 ASX:TSO

DISCLAIMER

This presentation and any accompanying verbal presentation (together the Presentation) are confidential and have been prepared by Tesoro Resources Limited (Tesoro or the Company) and approved by the Board of the Company. The information contained in the Presentation (Information) is summary only and should be read in conjunction with any other documents provided to you by the Company. The Information is current as at 15 March 2021 and the Company does not undertake to provide any additional or update information, whether as a result of new information, future events or results or otherwise. By receiving the Presentation, you acknowledge and represent to the Company that you have read, understood and accepted the terms of this disclaimer.

The Company has prepared the Presentation based on information available to it at the time of preparation. No representation or warranty, express or implied, is made as to the currency, accuracy, reliability, completeness or fairness of the information, opinions and conclusions contained in this Presentation. Tesoro, or related bodies corporate, shareholders or affiliates, nor any of their respective officers, directors, employees, affiliates, agents or advisers (Agents) guarantee or make any representations or warranties, express or implied, as to or take responsibility for, the currency, accuracy, reliability, completeness or fairness of the information, opinions and conclusions contained in this Presentation. Tesoro does not represent or warrant that this Presentation is complete or that it contains all material information about Tesoro or which a prospective investor or purchaser may require in evaluating a possible investment in Tesoro or acquisition of shares. To the maximum extent permitted by law, Tesoro and its Agents expressly disclaim any and all liability, including, without limitation, any liability arising out of fault or negligence, for any loss arising from the use of information contained in this Presentation, or otherwise arising in connection with it.

Any forward-looking statements in this Presentation, including projections, forecasts and estimates, are provided as a general guide only and should not be relied on as an indication or guarantee of future performance and involve known and unknown risks, uncertainties, assumptions, contingencies and other important factors, many of which are outside the control of Tesoro and which are subject to change without notice and could cause the actual results, performance or achievements of Tesoro to be materially different from the future results, performance or achievements expressed or implied by such statements. Past performance is not necessarily a guide to future performance and recipients of this Presentation are cautioned not to place undue reliance on such forward-looking statements.

The information contained in this Presentation is for information purposes only, does not constitute investment or financial product advice (nor taxation, accounting or legal advice) and is not intended to be used as the basis for making an investment decision. In providing this Presentation, Tesoro has not considered the objectives, financial position or needs of any particular recipients. Before making an investment decision prospective investors should consider the appropriateness of the information in this Presentation having regard to their own objectives, financial situation and needs, and seek legal, taxation and financial advice appropriate to their jurisdiction and circumstances.

This Presentation is not a prospectus, product disclosure statement or other offer document under Australian law or any other law (and will not be lodged with the Australian Securities and Investments Commission or any other foreign regulator) and is not, and does not constitute, an invitation or offer of securities for subscription, purchase or sale in any jurisdiction. In particular, this Presentation does not constitute an invitation or offer of securities for subscription, purchase or sale in the United States or any other jurisdiction in which such an offer would be illegal. The securities referred to in this Presentation have not been, and will not be, registered under the U.S. Securities Act of 1933 as amended or the securities laws of any state or other jurisdiction of the United States and may not be offered or sold, directly or indirectly in the United States.

The information in this Presentation is strictly confidential. It may not be disclosed, reproduced, disseminated, quoted or referred to, in whole or in part, without the express consent of Tesoro.

Competent Person's Statements

The information in this Presentation that relates to Exploration Results is based on information compiled by Mr Zeffron Reeves (B App Sc (Hons) Applied Geology) MBA, MAIG). Mr Reeves is a member of the Australian Institute of Geoscientists and Managing Director and major shareholder of the Company. Mr Reeves has sufficient experience that is relevant to the style of mineralisation and type of deposit under consideration and to the activity which he is undertaking to qualify as a Competent Person as defined in the 2012 Edition of the Australasian Code for Reporting of Exploration Results, Mineral Resources and Ore Reserves. Mr Reeves consents to the inclusion in this Presentation of the matters based on this information in the form and context in which it appears.

The information in this report that relates to Geophysical Results is based on information compiled by Dr Jayson Meyers who is a Fellow of the Australian Institute of Geoscientists. Dr Meyers is a consultant to Tesoro Resources Limited and has sufficient experience which is relevant to the style of mineralisation and type of deposit under consideration and to the activity which he is undertaking to qualify as a Competent Person as defined in the 2012 Edition of the Australasian Code for Reporting of Exploration Results, Mineral Resources and Ore Reserves.

The Company has released all material information that relates to Exploration Results for the El Zorro Gold Project, on a continuous basis to the ASX and in compliance with JORC 2012. The Company confirms that it is not aware of any new information that materially affects the content of this ASX release. A list of all Material ASX releases referred to in this announcement are listed at Appendix 3 of this release.



TESORO RESOURCES – CORPORATE SNAPSHOT



Corporate Structure

Shares (ASX:TSO)	555.9m
Performance rights	146.2m
Share Price (15 March 2021)	A\$0.19
Market Capitalisation	\$A105m
Cash (31 Dec 2020)	\$A19.4m

Shareholders

Top 20	46%
Top 50	57%
Board & Management	11%
Institutional, HNW & Family Office	29%
Other	60%



TESORO RESOURCES – AN EXPERIENCED TEAM

BOARD & MANAGMENT



John Toll - Chairman

John is a Partner at Azure Capital Limited & has >15 years of experience in corporate advisory, focusing mainly on equity financing transactions across a range of industries including mining, technology, general industrials, biotech & infrastructure.



Zeffron Reeves - Managing Director

Geologist with >20 years of experience in the resources sector on resource projects from greenfields exploration, discovery, definition & feasibility, construction, production to closure. Zeff previously Managing Director of ASX listed Metallum Ltd which had a number of development & operational projects in Chile. He has also held senior management positions with companies developing projects in Brazil. He has had previous exploration success identifying & delineating new gold districts in Brazil and Chile.



Geoff McNamara - Non-Executive Director

>25 years of international resource sector experience as a Geologist, Project Manager & Fund Manager. Previously worked in Private Equity (FUM USD800 million) & as a Director of Societe General's Mining Finance Team in New York. Operational roles include Project Manager, Senior Mine Geologist & Mine Geologist for Ivanhoe Mines, Lion Ore International & Western Mining Corporation.



Sergio Uribe - Country Manager, Chile

Administrative, management & development professional with experience in Chile. He has worked on numerous resource projects from greenfields exploration, discovery, production, closure, retreatment & tailings reclamation. Part of the development team with Fortescue Metals Group during development of its Pilbara mining operations, he has 10 years of resource sector experience. Sergio has represented numerous foreign companies investing into resource projects in Chile & was Commercial Manager of Metallum Chile Ltd. where he was involved in the acquisition & development of their operation in Chile. Prior to this he was General Manager of Acorn Mining Chile Ltd & Country Manager for Cleveland Mining Chile Ltd. Sergio has a Business Management degree from Universidad del Desarrollo & is a member of the civil police & a military reserve officer.




Shannon Coates - Company Secretary

Qualified lawyer with >20 years' experience in corporate law & compliance. She is currently Non-Executive Director of ASX listed companies Vmoto Limited, Bellevue Gold Limited & Company Secretary to a number of public unlisted & listed companies.



12 MONTHS ON THE ASX

MANAGEMENT FOCUSED ON RAPIDLY ADVANCING THE EL ZORRO GOLD PROJECT





- A\$31.6M Raised Since March 2020 ASX Listing
- >85% of Capital has gone into the Ground



- >35km of Diamond Drilling completed
- Currently 4 Rigs Drilling 24/7



- Ternera Mineralised Footprint Grown by >300%
- Regionally Dominant ~555 km² Ground Position



- 5 New Gold Targets Identified
- Multiple Untested Ternera Analogues

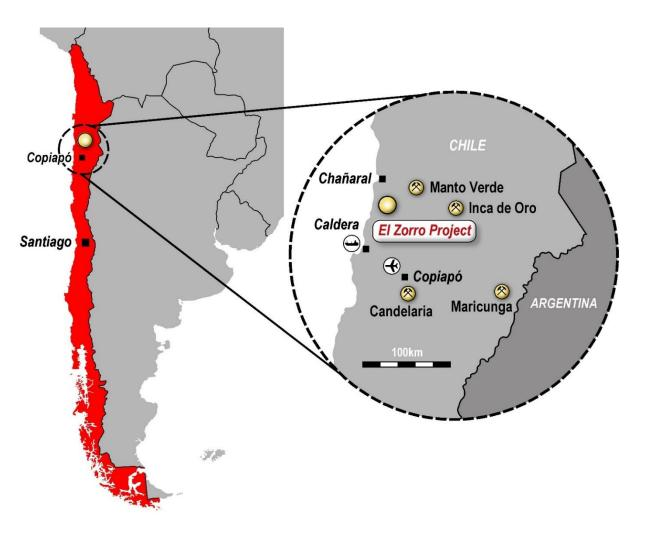


Funded & Poised for Growth in 2021



Tesoro Resources Corporate Presentation March 2021

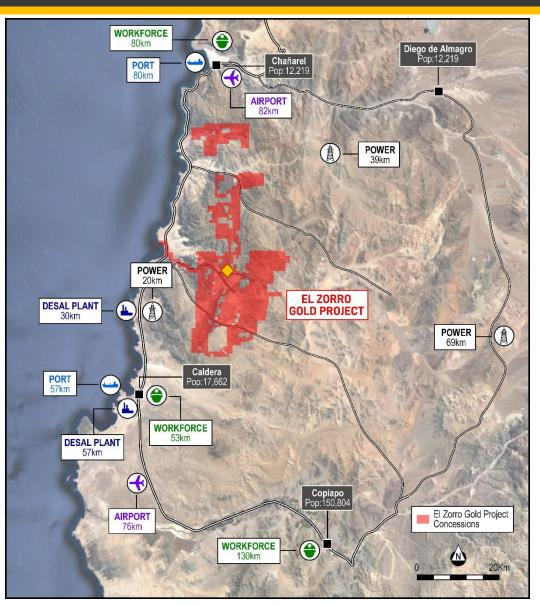
EL ZORRO GOLD PROJECT LOCATION



- Tesoro owns 70% of El Zorro
- Fully diluting JV structure commenced on 11 March 2021
- ~555 km² Project Area
- El Zorro Identified as an Intrusive Related Gold System (IRGS)
- Mineralisation Identified to date has a Strike Length >5km
- Open in All Directions
- World Class Mining Region
- Candelaria (Lundin Mining), Inca de Oro (Codelco),
 Mantoverde (Mitsubishi) & Maricunga (Kinross) 90km radius



EL ZORRO GOLD PROJECT – LEVERAGING EXISTING INFRASTRUCTURE



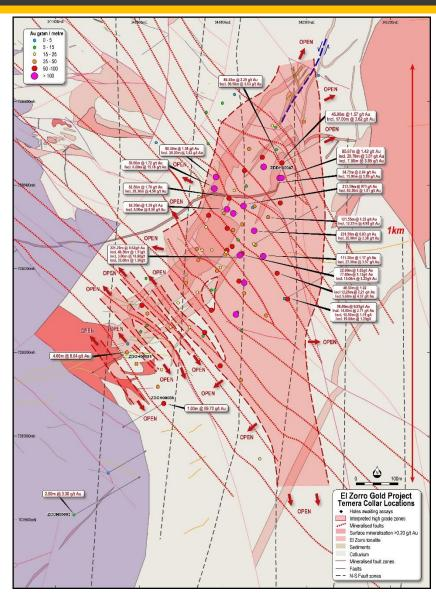
- Regionally Dominant Concession Holding
- Region III (Atacama Desert), Chile
- Low Altitude 600m to 1,600m ASL
- Pan American Highway 10km
- Pacific Ocean (processing H₂O) 10km
- Caldera Port 57km
- Atacama Airport 76km
- Copiapo City 130km
- Multiple Power, H₂O & Transport Options within 60km

El Zorro Gold Project Concession area 555 km² of an emerging IRG Region

Yellow diamond – Ternera Deposit



TERNERA – DEFINING A MAJOR GOLD SYSTEM



- Tesoro has Drilled >35.000m at Ternera
- Gold Mineralisation Associated with Multiple, Parallel, Elongate Tonalite Intrusions
- To Date Mineralisation Identified over a Large Area
 - ~1,000m North-South
 - ~550m East-West
 - Outcropping at Surface to >400m depth
- Mineralisation Open in all Directions, Large Extensions to North East, results include:

ZDDH00017	86.54m @ 2.29g/t Au from 167.55m including;
-----------------------------	---

55.50m @ 3.63g/t Au from 182.70m

ZDDH00025 121.55m @ 1.32g/t Au from 49.00m including;

12.27m @ 4.98g/t Au from 148.00m

ZDDH00049 111.50m @ 1.17g/t Au from 124.00m including;

27.50m @ 3.57g/t Au from 154.00m

ZDDH00057 22.00m @ 1.03g/t Au from 22.00m and;

77.00m @ 1.13g/t Au from 274.00m

ZDDH00069
 267.00m @ 1.12g/t Au from 147.00m including;

45.00m @ 4.02g/t Au from 292.00m

ZDDH00075 220.00m @ 0.86g/t Au from 76.00m including;

39.00m @ 2.73g/t Au from 270.00m

To date 13 holes have returned >100 gm drill intercepts*

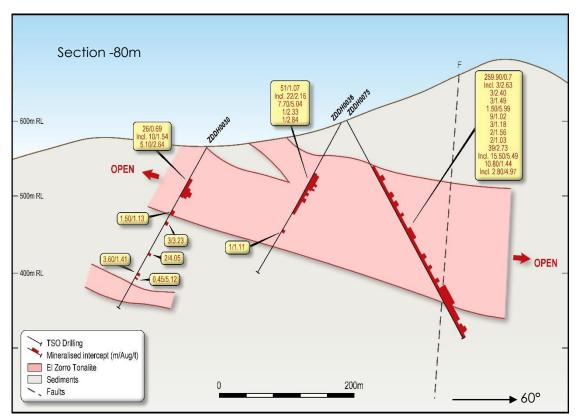
Ternera Prospect

>1000m strike drilled
Drilled to >400m depth
>750m strike surface mineralisation
Multiple high grade fault zones

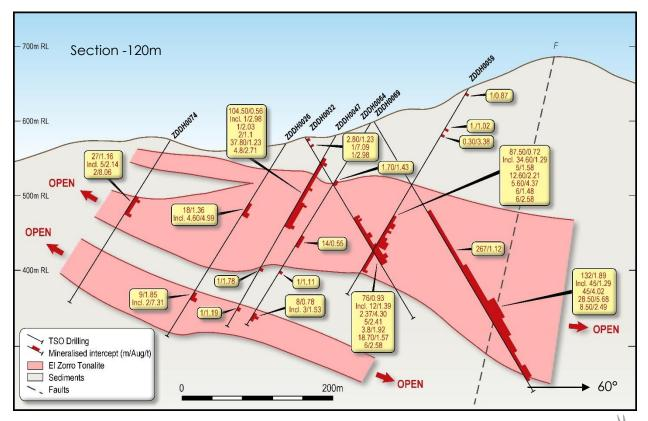


TERNERA – DEFINING A MAJOR GOLD SYSTEM

- Additional Data has Refined the Model
- Majority of Mineralisation Tonalite Hosted
- Cross Cutting CC Faults Concentrate Gold



- Parallel Ore Zones Linked by Faults
- CC Faults Mineralise Tonalites & Sedimentary Country Rocks

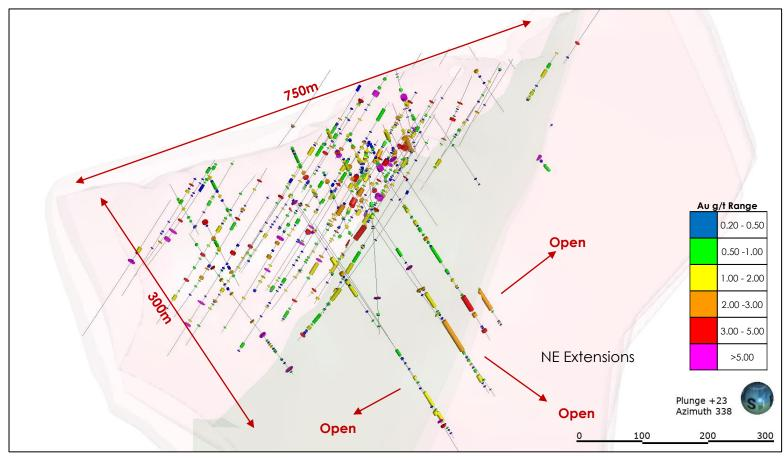


Ternera Prospect Sections Looking NW

For additional sections and section locations refer to Appendix 2



MODELLING HAS DISCOVERED MAJOR NORTH EAST EXTENSIONS



- 3D Modelling has Defined Multiple Extensions
- New North East Extension
- Multiple Drill Results >100m @ >1.00g/t Au
- High Grade Zones 30 to 70m @ 2.00g/t to >4.00g/t
 Au
- North East Zone Drilled >400m strike
- Open in all Directions
- Ternera Central well Defined Mineralisation within Tonalites & Fault Zones
- High Grade Core Emerging >2.50g/t Au

Ternera 3D Model - Looking NNW

- Modelled El Zorro Tonalite Host Rock Pink
- N-S Master Fault Green



EL ZORRO GOLD PROJECT SYSTEMATIC EXPLORATION DEFINING A MAJOR GOLD SYSTEM

- Surface Mapping & Sampling has Defined New Targets
- Tesoro has only Scratched the Surface
- Outcropping Mineralisation at Drone Hill, Toro Blanco, Ternera North, Toro Gordo & Buzzard
- Surface Channel Sampling includes:
 - Ternera North 16.60m @ 1.33g/t Au
 - Toro Gordo 17.00m @ 1.48g/t Au, including 1.00m @ 22.30g/t Au;

23.00m @ 2.16g/t Au, including 1.00m @ 42.70g/t Au;

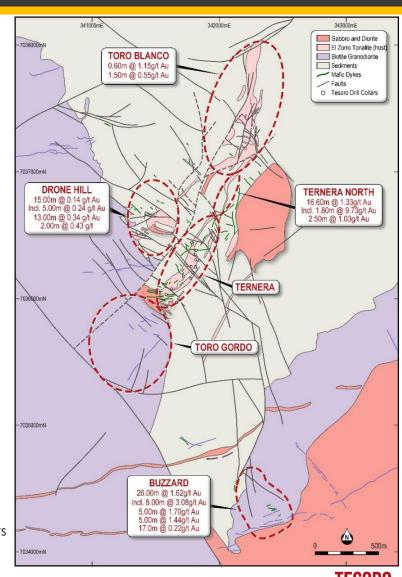
40.00m @ 1.23g/t Au, including 8.00m @ 3.14g/t Au;

18.00m @ 1.23g/t Au, including 4.00m @ 3.97g/t Au.

■ **Buzzard** – 26.00m @ 1.62g/t Au including 8.00m @ 3.08g/t Au.

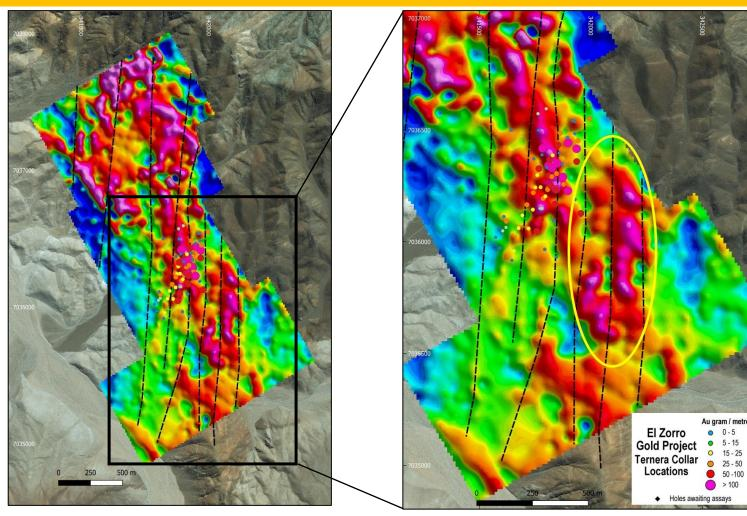


El Zorro Project District map showing surface sampling highlights at new prospects



RESOURCES

EL ZORRO GOLD PROJECT — GEOPHYSICS HIGHLIGHTS TARGETS & DEMONSTRATES SCALE



Ternera ProspectGradient Array IP Chargeability Image and Drilling

Ternera ProspectPotential Ternera repeat IP Anomaly in yellow circle

- IP Anomalies Correlate well to Drilling Results*
- Multiple Untested IP Targets Identified
- Potential Ternera Repeat 300m East
- Surface Sampling, Drilling & Geophysics Define System
- Untested Regional Potential
- Rapidly Growing Large Scale Gold Project




EL ZORRO GOLD PROJECT STUDIES & DEVELOPMENT

El Zorro is Ideally Located to Leverage off Existing Infrastructure & Support Services

- Order of Magnitude Conceptual Studies & Long Lead Activities Commenced:
 - Metallurgy, Environment, Surface Easement Corridors, Infrastructure Access & Options;
 - Initial Metallurgical Studies from Ternera:
 - Free Milling Material;
 - Gold Recoveries up to 99%;
 - Amenable to Gravity Concentration up to 75% Gravity Recovery; and
 - Initial Testwork Indicates Conventional Gravity Concentration with CIL.

Tesoro Focused & Well Positioned to Progress El Zorro through Development





TESORO POISED FOR GROWTH



CONTINUED GROWTH BY EXECUTING THE STRATEGY

- Continue to Deploy Capital Efficiently into the El Zorro Gold Project
- Grow Ternera for a Maiden Resource Estimate
- Demonstrate Resource Potential at Ternera in 2021
- Emerging Gold District with Multiple Untested Drill Targets
- Build In-house Capability to Deliver a Robust Project
- Rapidly Progress El Zorro through Development
- Tesoro is Focused on Delivering El Zorro into Production
- District Scale Land Position with Multiple Untested Targets



Tesoro Resources Corporate Presentation March 2021

CONTACT DETAILS

Zeffron Reeves, Managing Director



Email: info@tesororesources.com.au



Phone: +61 8 9322 1587



Web: www.tesororesources.com.au



Address: Suite 5 | 62 Ord Street | West Perth | WA 6005



15

APPENDIX 1 EL ZORRO GOLD PROJECT SIGNIFICANT INTERCEPTS TABLE

Hole_ID	From (m)	To (m)	Interval	Au (g/t)	Comments
ZDDH0001	5.00	119.00	114.00	0.35	
ZDDH0001	5.00	15.00	10.00	0.55	including
ZDDH0001	5.00	51.30	46.30	0.45	including
ZDDH0001	12.00	13.00	1.00	1.64	including
ZDDH0001	14.30	15.00	0.70	2.35	including
ZDDH0001	33.64	39.00	5.36	0.97	including
ZDDH0001	44.30	51.30	7.00	0.67	including
ZDDH0001	64.00	65.00	1.00	2.50	including
ZDDH0001	75.50	79.00	3.50	0.89	including
ZDDH0001	75.50	76.00	0.50	4.82	including
ZDDH0001	107.00	112.00	5.00	1.11	including
ZDDH0001	117.00	119.00	2.00	2.05	including
ZDDH0002	5.70	68.00	62.30	0.54	iricloding
ZDDH0002	8.80	24.30	15.50	1.15	including
ZDDH0002	8.80	14.00	5.20	1.96	including
ZDDH0002	51.70	68.00	16.30	0.78	in aludin a
	58.00				including
ZDDH0002		61.00	3.00	3.62	including
ZDDH0003	21.00	77.30	56.30	0.50	in aludia a
ZDDH0003	21.00	27.00	6.00	1.96	including
ZDDH0003	21.00	22.83	1.83	5.24	including
ZDDH0003	37.20	43.00	5.80	1.27	including
ZDDH0003	47.30	48.00	0.70	2.00	including
ZDDH0003	64.00	77.30	13.30	0.41	including
ZDDH0003	90.00	91.00	1.00	1.53	
ZDDH0004	5.00	66.00	61.00	0.97	
ZDDH0004	56.00	66.00	10.00	4.53	including
ZDDH0004	57.00	61.00	4.00	9.60	including
ZDDH0005	4.00	42.65	38.65	0.65	
ZDDH0005	4.00	32.00	28.00	0.84	including
ZDDH0005	9.80	28.00	18.20	1.17	including
ZDDH0005	9.80	10.15	0.35	20.10	including
ZDDH0005	51.60	52.00	0.40	2.03	
ZDDH0005	65.00	67.00	2.00	1.03	
ZDDH0005	72.00	85.90	13.90	0.52	
ZDDH0005	72.00	75.00	3.00	1.90	including
ZDDH0005	72.00	73.00	1.00	4.32	including
ZDDH0005	100.60	102.00	1.40	2.07	
ZDDH0005	130.00	132.60	2.60	0.66	
ZDDH0005	135.80	136.80	1.00	12.20	
ZDDH0005	0.00	88.00	88.00	0.15	
ZDDH0006	2.40	3.00	0.60	0.75	including
ZDDH0006	22.60	25.95	3.35	2.14	including
ZDDH0006	24.00	25.00	1.00	6.10	including
ZDDH0006	46.70	50.30	3.60	0.32	including
ZDDH0006	61.10	64.02	2.92	0.42	including
ZDDH0006	108.30	116.00	7.70	0.30	including
ZDDH0006	133.50	135.60	2.10	1.30	including
ZDDH0006	148.00	151.80	3.80	0.59	including
ZDDH0006	180.10	244.00	63.90	0.23	including
ZDDH0006	180.10	181.10	1.00	0.55	including
ZDDH0006	184.00	186.00	2.00	1.06	including
ZDDH0006	207.00	212.00	5.00	0.77	including
ZDDH0006	226.00	227.00	1.00	0.55	including
ZDDH0006	236.00	244.00	8.00	0.66	including
ZDDH0007	1.00	4.00	3.00	4.75	c.caig
ZDDH0007	39.00	66.20	27.20	0.70	
ZDDH0007	39.00	58.00	19.00	0.80	including
ZDDH0007	104.85	110.00	5.15	0.34	cioding
ZDDH0007	117.40	118.00	0.60	2.75	
ZDDH0008	35.00	41.10	6.10	0.28	
ZDDH0008	58.00	59.00	1.00	1.43	
200110000	50.00	57.00	1.00	1.40	

Hole_ID	From (m)	To (m)	Interval	Au (g/t)	Comments
DDH0009	4.00	6.00	2.00	1.39	
DDH0009	12.55	38.00	25.45	0.51	
DDH0009	21.00	26.00	5.00	1.09	including
DDH0009	48.00	48.50	0.50	2.19	
DDH0009	78.00	83.00	5.00	0.59	
DDH0010	31.00	33.00	2.00	2.47	
DDH0010	60.00	61.00	1.00	1.16	
DDH0010	66.00	67.00	1.00	1.04	
DDH0010	75.00	159.30	84.30	1.30	
DDH0010	75.00	104.00	29.00	2.95	including
	82.50	86.45	3.95	4.97	including
DDH0010	91.00	102.00	11.00	4.70	including
DDH0010	93.00	97.00	4.00	8.50	including
DDH0010	120.00	126.00	6.00	1.11	including
DDH0010	149.00	159.00	10.00	1.07	including
DDH0010	176.00	274.30	98.30	1.58	inclouing
DDH0011	181.70	212.00	30.30	3.03	including
DDH0011	196.40	212.00	15.60	3.87	including
DDH0011	203.00	203.70	0.70	21.70	including
	203.00	212.00	9.00	5.07	
DDH0011					including
DDH0011	217.00 246.60	222.00 256.40	5.00 9.80	4.13 2.28	including
DDH0011 DDH0012					including
	1.70	58.80 22.00	58.80	1.70 4.50	in aludia -
DDH0012	1.70				including
DDH0012		8.40	6.70	12.21	including
DDH0012	2.30	4.70	2.40	33.35	including
DDH0012	17.60	22.00	4.40	2.00	including
DDH0012	17.60	20.00	2.40	2.82	including
DDH0012	53.20	58.80	5.60	0.95	la a bratta
DDH0012	53.20	56.00	2.80	1.42	including
DDH0012	151.80	152.20	0.40	2.29	
DDH0013	0.00	3.00	3.00	0.83	
DDH0013	9.00	14.30	5.30	0.41	
DDH0013	25.00	29.80	4.80	0.72	. ,
DDH0013	28.55	29.80	1.25	2.14	including
DDH0013	46.30	70.00	23.70	0.85	
DDH0013	46.30	51.50	5.20	1.24	including
DDH0013	51.25	65.35	14.10	1.08	including
DDH0013	58.00	65.35	7.35	1.65	including
DDH0013	102.00	104.00	2.00	0.79	
DDH0013	136.00	137.30	1.30	4.97	
DDH0013	165.00	173.60	8.60	1.60	
DDH0013	170.40	173.00	2.60	2.80	including
DDH0014	15.30	70.60	55.30	1.01	
DDH0014	15.30	34.00	18.70	2.19	including
DDH0014	15.30	26.30	11.00	3.40	including
DDH0014	23.00	26.30	3.30	6.18	including
DDH0014	64.60	70.60	6.00	2.03	including
DDH0014	64.60	67.35	2.75	5.00	including
DDH0014	112.00	122.50	10.50	0.52	
DDH0014	115.00	117.00	2.00	1.75	including
DDH0014	177.20	179.00	1.80	2.37	
DH0015	37.90	39.70	1.80	1.11	
DDH0015	91.90	132.70	40.80	0.37	
DH0015	91.90	94.60	2.70	1.64	including
DH0015	112.00	116.00	4.00	1.13	including
DDH0015	240.60	242.00	1.40	8.46	
DDH0015	265.90	269.00	3.10	0.64	
DDH0016	125.00	131.72	6.72	1.47	
DDH0016	152.00	204.60	52.60	0.62	
DDH0016	188.10	194.00	5.90	3.30	including
DDH0016	188.58	188.90	0.32	31.30	including
DDH0016	203.60	204.60	1.00	3.00	including
DDH0016	281.00	290.00	9.00	0.36	,g
DDI IOO: 1	007.50	000.00	0.50	0.77	

Hole_ID	From (m)	To (m)	Interval	Au (g/t)	Comments
ZDDH0017	44.00	74.00	30.00	0.94	
ZDDH0017	44.00	60.10	16.10	1.05	including
ZDDH0017	44.00	47.00	3.00	4.27	including
ZDDH0017	70.00	74.00	4.00	4.26	including
ZDDH0017	103.46	105.60	2.14	1.76	
ZDDH0017	167.55	254.00	86.45	2.29	including
ZDDH0017	182.70	233.20	50.50	3.63	including
ZDDH0017	183.22	206.22	23.00	7.20	including
ZDDH0017	190.00	205.00	15.00	10.82	including
ZDDH0017	197.00	202.30	5.30	25.31	including
ZDDH0017	200.00	202.30	2.30	46.41	including
ZDDH0018	187.27	222.00	34.73	2.94	, i
ZDDH0018	187.27	211.00	23.73	4.09	including
ZDDH0018	197.00	199.70	2.70	22.21	including
ZDDH0018	189.00	204.00	15.00	5.99	including
ZDDH0019	21.00	89.52	68.52	0.47	Ĭ
ZDDH0019	36.00	45.00	9.00	1.34	including
ZDDH0019	74.00	79.00	5.00	1.23	including
ZDDH0020	87.30	87.60	0.30	3.33	Ĭ
ZDDH0021	100.92	116.50	15.58	0.95	
ZDDH0021	107.50	112.00	4.50	1.24	including
ZDDH0021	100.92	101.70	0.78	8.44	including
ZDDH0021	189.25	208.50	19.25	2.86	open downho
ZDDH0021	189.25	201.30	12.05	4.25	including
ZDDH0021	189.25	195.40	6.15	7.37	including
ZDDH0021	193.90	195.40	1.50	20.82	including
ZDDH0022	30.00	31.00	1.00	3.16	
ZDDH0022	78.00	119.17	41.17	1.38	
ZDDH0022	94.40	95.45	1.05	2.98	including
ZDDH0022	105.00	119.17	14.17	3.25	including
ZDDH0022	105.00	110.32	5.32	6.54	including
ZDDH0023	146.70	151.00	4.30	7.25	
ZDDH0023	146.70	149.00	2.30	13.30	including
ZDDH0023	273.00	277.00	4.00	1.06	
ZDDH0023	276.00	277.00	1.00	3.32	including
ZDDH0024	6.00	9.00	3.00	1.63	e.eeg
ZDDH0024	41.00	78.00	37.00	0.86	
ZDDH0024	41.00	45.50	4.50	2.12	including
ZDDH0024	44.10	45.50	1.40	5.93	including
ZDDH0024	54.50	57.00	2.50	1.87	includina
ZDDH0024	56.50	69.50	13.00	1.12	including
ZDDH0024	66.00	69.50	3.50	2.53	including
ZDDH0024	155.00	169.00	14.00	3.06	
ZDDH0024	162.20	163.50	1.30	19.72	including
ZDDH0024	161.80	167.00	5.20	6.97	including
ZDDH0025	49.00	170.55	121.55	1.32	incloding
ZDDH0025	73.10	84.00	10.90	4.57	including
ZDDH0025	75.00	82.00	7.00	6.14	including
ZDDH0025	104.00	118.00	14.00	1.63	including
ZDDH0025	110.00	113.60	3.60	4.97	including
ZDDH0025	148.00	160.27	12.27	4.98	including
ZDDH0025	148.00	170.55	22.55	2.98	including
ZDDH0025	155.20	159.90	4.70	10.69	including
ZDDH0025	92.00	110.00	18.00	1.36	clourig
ZDDH0026	105.40	110.00	4.60	4.99	including
ZDDH0026	233.00	242.00	9.00	1.85	clouing
ZDDH0026	240.00	242.00	2.00	7.31	including
7 P D I 100 Z 0	176.00	206.50	30.50	0.40	inclouing
7000000		200.00			
ZDDH0027		202.00	24 00	0.44	including
ZDDH0027 ZDDH0027 ZDDH0027	176.00 176.00	202.00	26.00	0.44	including including

Hole_ID	From (m)	To (m)	Interval	Aυ (g/t)	Comments
ZDDH0028	14.00	14.75	0.75	3.23	
ZDDH0028	21.00	28.00	7.00	0.85	
ZDDH0028	25.00	25.90	0.90	5.03	including
ZDDH0028	42.00	49.00	7.00	0.61	
ZDDH0028	43.90	45.00	1.10	1.10	including
ZDDH0029	29.50	243.00	213.50	0.73	
ZDDH0029	29.50	93.00	63.50	1.81	including
ZDDH0029	29.50	31.20	1.70	1.20	including
ZDDH0029	43.00	48.00	5.00	2.76	including
ZDDH0029	56.64	61.84	5.20	3.36	including
ZDDH0029	72.00	80.00	8.00	1.24	including
ZDDH0029	91.00	93.00	2.00	33.00	including
ZDDH0029	121.00	130.70	9.70	0.53	
ZDDH0029	121.00	122.00	1.00	3.20	including
ZDDH0029	166.30	195.00	28.70	0.82	
ZDDH0029	180.00	195.00	15.00	1.33	including
ZDDH0030	5.20	6.40	1.20	0.74	incloding
ZDDH0030	50.00	76.00	26.00	0.69	
ZDDH0030	66.00	76.00	10.00	1.54	in alualia a
ZDDH0030 ZDDH0030	66.00	71.10	5.10	2.64	including
					including
ZDDH0030	66.00	67.00	1.00	6.89	including
ZDDH0030	70.00	71.10	1.10	5.73	including
ZDDH0030	101.00	102.50	1.50	1.13	
ZDDH0030	117.00	120.00	3.00	3.23	
ZDDH0030	117.00	119.13	2.13	4.15	including
ZDDH0030	165.00	167.00	2.00	4.05	
ZDDH0030	195.40	199.00	3.60	1.41	open downhole
ZDDH0030	202.95	203.90	0.95	5.12	open downhole
ZDDH0031	72.00	303.00	231.00	0.83	
ZDDH0031	72.00	126.00	54.00	1.69	
ZDDH0031	72.00	75.60	3.60	1.27	including
ZDDH0031	100.00	104.44	4.44	1.04	including
ZDDH0031	100.00	125.00	25.00	3.36	including
ZDDH0031	118.30	125.00	6.70	11.57	including
ZDDH0031	146.40	154.00	7.60	0.79	including
ZDDH0031	171.60	173.00	1.40	1.40	including
ZDDH0031	193.30	217.60	24.30	2.43	including
ZDDH0031	193.30	208.00	14.70	3.77	including
ZDDH0031	193.30	197.00	3.70	4.16	including
ZDDH0031	204.34	217.60	13.26	3.25	including
ZDDH0031	204.34	208.00	3.66	10.76	
					including
ZDDH0031 ZDDH0031	228.00 248.00	229.00	1.00	2.17	including
		263.90	15.90	1.04	including
ZDDH0031	291.00	295.00	4.00	1.00	including
ZDDH0032	3.20	6.00	2.80	1.23	
ZDDH0032	17.30	18.30	1.00	7.09	
ZDDH0032	43.50	44.00	0.50	5.70	
ZDDH0032	75.00	76.00	1.00	5.02	
ZDDH0032	128.00	204.00	76.00	0.93	
ZDDH0032	128.00	140.00	12.00	1.39	including
ZDDH0032	132.63	135.00	2.37	4.30	including
ZDDH0032	157.00	162.00	5.00	2.41	including
ZDDH0032	171.00	174.80	3.80	1.92	including
ZDDH0032	178.30	197.00	18.70	1.57	including
ZDDH0032	178.30	179.40	1.10	5.15	including
ZDDH0032	191.00	197.00	6.00	2.58	including
ZDDH0033	40.00	68.00	28.00	1.22	
ZDDH0033	57.00	67.00	10.00	3.17	including
ZDDH0033	59.00	63.00	4.00	5.96	including
ZDDH0033	100.00	104.00	4.00	1.51	
ZDDH0033	134.70	137.00	2.30	1.27	

Hole_ID	From (m)	To (m)	Interval	Au (g/t)	Comment
DDH0034	17.00	28.00	11.00	0.79	in cludic ~
ZDDH0034 ZDDH0034	23.00	24.00	1.00	4.59 1.77	including
ZDDH0034 ZDDH0034	27.00 62.22	28.00 63.34	1.00	2.85	including
2DDH0034 2DDH0034	87.00	92.84	5.84	1.12	-
ZDDH0034 ZDDH0034	89.00	91.00	2.00	2.45	+
DDH0034	105.40	106.00	0.60	1.15	1
ZDDH0034	116.00	117.00	1.00	1.17	1
ZDDH0034	172.00	173.00	1.00	1.68	1
ZDDH0034	180.40	181.50	1.10	6.58	
ZDDH0034	193.00	194.00	1.00	2.73	
ZDDH0034	202.00	203.00	1.00	2.12	
ZDDH0035	67.00	68.00	1.00	2.67	
ZDDH0035	81.10	110.34	29.24	1.05	1
ZDDH0035	89.00	94.00	5.00	4.11	including
ZDDH0035	84.00	106.00	22.00	1.34	includina
ZDDH0035	144.00	155.00	11.00	1.15	
ZDDH0035	153.00	155.00	2.00	4.41	including
DDH0035	162.00	164.00	2.00	1.03	
ZDDH0035	199.00	200.00	1.00	1.76	
ZDDH0035	192.00	238.00	46.00	0.72	
ZDDH0035	224.00	238.00	14.00	1.86	including
ZDDH0035	224.00	233.00	9.00	2.59	including
ZDDH0035	277.00	278.00	1.00	1.63	
ZDDH0036	74.00	125.00	51.00	1.07	
ZDDH0036	74.00	96.00	22.00	2.16	including
ZDDH0036	88.30	96.00	7.70	5.04	including
ZDDH0036	104.00	105.00	1.00	2.33	including
ZDDH0036	114.00	115.00	1.00	2.84	including
ZDDH0036	165.00	166.00	1.00	1.11	Ť
ZDDH0036	215.00	216.00	1.00	1.60	
ZDDH0037	42.00	65.00	23.00	0.40	
ZDDH0037	42.00	42.68	0.68	1.55	including
ZDDH0037	56.00	65.00	9.00	0.70	including
ZDDH0037	56.00	57.00	1.00	2.47	including
ZDDH0037	62.00	64.00	2.00	1.32	including
ZDDH0037	149.00	172.00	23.00	0.82	T T
ZDDH0037	149.00	154.00	5.00	1.47	including
ZDDH0037	162.00	172.00	10.00	0.92	including
ZDDH0037	162.00	168.00	6.00	1.04	including
ZDDH0038	23.00	24.00	1.00	3.12	
ZDDH0038	74.20	113.00	38.80	0.49	
ZDDH0038	74.20	77.00	2.80	2.06	including
ZDDH0038	92.00	93.00	1.00	4.39	including
ZDDH0038	105.00	106.00	1.00	2.11	including
ZDDH0038	148.00	152.00	4.00	1.17	including
ZDDH0038	178.00	186.00	8.00	0.50	
ZDDH0038	185.00	186.00	1.00	2.48	including
ZDDH0038	200.00	208.10	8.10	1.12	including
ZDDH0038	202.00	204.00	2.00	3.72	including
ZDDH0039	2.50	5.60	3.10	0.39	1
DDH0039	78.70	81.00	2.30	1.43	
DDH0039	188.00	252.50	64.50	0.47	
DDH0039	212.00	232.00	20.00	0.84	including
ZDDH0039	212.00	218.00	6.00	1.49	including
ZDDH0039	226.00	227.00	1.00	3.86	including
ZDDH0039	237.00	238.00	1.00	2.30	including
DDH0039	268.00	269.00	1.00	1.62	including
ZDDH0040	136.00	197.00	61.00	0.75	
DDH0040	136.00	152.00	16.00	1.96	including
DDH0040	136.00	146.00	10.00	2.61	including
DDH0040	142.00	146.00	4.00	5.34	including
ZDDH0040	160.00	164.00	4.00	0.95	including
ZDDH0040	161.00	162.00	1.00	2.84	including
ZDDH0040	182.00	188.00	6.00	0.72	including
ZDDH0040	195.00	197.00	2.00	2.75	including
ZDDH0040	288.00	291.00	3.00	1.24	including
ZDDH0040	2.00	12.00	10.00	0.55	uii
ZDDH0041	6.00	8.00	2.00	1.33	including
ZDDH0041	23.50	52.00	28.50	0.38	u
ZDDH0041	23.50	32.00	8.50	0.48	including
		02.00	0.00	0.70	ciodii19



APPENDIX 1 - CONT'D EL ZORRO GOLD PROJECT SIGNIFICANT INTERCEPTS TABLE

	rom (m)	To (m)	Interval	Au (g/t)	Comments
DDH0041 4	10.00	46.00	6.00	0.61	
	06.20	108.00	1.80	3.49	
	27.50 40.00	128.00 145.00	0.50	29.90 5.91	
	41.65	143.50	5.00 1.85	15.22	including
	12.00	127.00	15.00	0.68	incloding
	26.00	127.00	1.00	5.64	including
	5.30	56.00	50.70	0.45	incloding
	5.30	22.50	17.20	0.94	including
	2.50	13.00	3.50	3.44	including
	30.00	105.00	25.00	0.41	in croding
	31.00	85.00	4.00	0.87	including
	03.00	105.00	2.00	1.60	including
	241.00	242.00	1.00	1.02	
	04.00	107.00	3.00	0.92	
	04.00	105.00	1.00	2.25	including
	23.00	50.00	27.00	0.59	
	36.00	46.20	10.20	1.07	including
	36.00	40.00	4.00	1.80	including
	7.00	98.00	1.00	1.91	
DDH0045 1	96.30	203.00	6.70	1.10	
	97.00	198.50	1.50	3.21	including
	96.30	199.00	2.70	2.70	including
	7.60	39.00	21.40	1.17 3.75	la alcalla a
	26.00	31.00	5.00	5.71	including
	28.00	31.00	3.00 1.00	1.11	including
	80.00 223.00	181.00 224.00	1.00	1.11	
	248.60	250.00	1.40	1.45	
	248.60 30.00	134.50	1.40	0.56	
	35.00	36.00	1.00	2.98	including
	74.00	75.00	1.00	2.03	including
	7.00	134.80	37.80	1.23	including
	7.00	109.00	12.00	2.68	including
	7.00	99.00	2.00	11.00	including
	30.00	134.80	4.80	2.71	including
	210.00	211.00	1.00	1.78	
	288.00	289.00	1.00	1.19	1
	15.00	90.00	45.00	0.54	
DDH0048 5	3.50	54.50	1.00	3.15	including
	17.00	55.00	8.00	1.02	including
	30.00	83.00	3.00	4.18	including
	24.00	235.50	111.50	1.25	
	24.00	182.00	58.00	2.04	including
	54.00	181.50	27.50	3.57	including
	24.00	141.00	17.00	1.11	including
	24.00	125.00	1.00	10.25	including
	59.00	172.00	13.00	5.32	including
	59.00	165.00	6.00	4.17	including
	77.00	182.00	5.00	5.14	including
	213.00	235.50	22.50	0.89	including
	215.00	218.00	3.00	1.39	including
	227.00 231.00	235.50 235.50	8.50	1.81 3.07	including
	245.00	246.00	4.50 1.00	1.66	including
	285.00		1.00	3.81	
	290.00	286.00 291.00	1.00	1.12	
	5.00	16.00	10.00	1.56	
	7.00	8.00	1.00	10.65	including
	2.00	93.00	1.00	2.55	irciounig
	57.00	222.00	65.00	0.84	
	83.00	185.00	2.00	2.02	including
	92.00	193.00	1.00	2.35	including
	202.00	209.00	7.00	5.84	including
	205.00	207.50	2.50	15.92	including
	220.00	221.00	1.00	1.27	including
DDH0054 9	1.00	110.00	19.00	0.46	
	04.00	108.00	4.00	1.48	including
DDH0054 1	18.50	119.20	0.70	1.72	
	252.00	253.00	1.00	1.23 8.75	
DDH0054 2	280.00	281.00	1.00		
DDH0054 3	36.00	337.00	1.00	1.23	

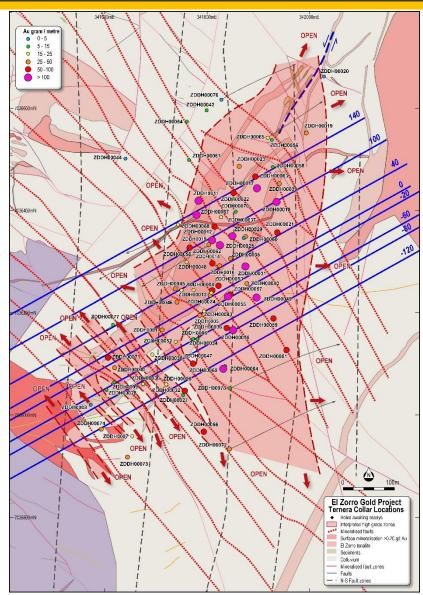
Hole_ID	From (m)	To (m)	Interval	Au (g/t)	Comments	Н
ZDDH0055	20.00	241.20	221.20	0.62		Z
DDH0055	21.00	22.00	1.00	3.19	including	Z
DDH0055	48.00 48.00	122.00 88.50	74.00 40.50	1.05	including	Z
DDH0055 DDH0055	48.00	60.12	12.12	1.51	including including	Z
DDH0055	77.00	80.00	3.00	16.88	including	Z
DDH0055	105.00	109.00	4.00	3.04	including	Z
ZDDH0055	168.00	169.00	1.00	2.00	including	Z
ZDDH0055	200.00	241.20	41.20	1.13	including	Z
ZDDH0055	200.00	233.00	33.00	1.36	including	Z
DDH0055	200.00	201.00	1.00	2.83	including	Z
DDH0055 DDH0055	207.00 217.00	208.00	1.00	6.51 2.03	including	Z
DDH0055	223.00	231.00	8.00	2.64	including including	Z
DDH0055	282.00	326.00	44.00	0.48	incloding	Z
DDH0055	282.00	283.00	1.00	3.91	including	Z
ZDDH0055	302.00	308.00	6.00	1.97	including	Z
ZDDH0055	319.00	320.00	1.00	1.51	including	Z
ZDDH0055	325.00	326.00	1.00	3.77	including	Z
DDH0056	232.00	236.70	4.70 0.70	0.70		Z
ZDDH0056 ZDDH0057	236.00	236.70 44.00	22.00	1.03		Z
2DDH0037	22.00	23.00	1.00	10.20	including	Z
DDH0057	22.00	30.00	8.00	1.61	including	Z
DDH0057	216.00	233.00	17.00	0.55	microamig	Z
ZDDH0057	225.00	228.00	3.00	1.93	including	Z
ZDDH0057	274.00	351.00	77.00	1.13		Z
ZDDH0057	279.00	321.00	42.00	1.97	including	Z
ZDDH0057	279.00	311.00	32.00	2.32	including	Z
DDH0057	283.00	298.00	15.00	3.25	including	ZI
DDH0057	318.00 34.00	321.00 35.00	3.00 1.00	2.75 1.29	including	Z
DDH0058	237.00	250.00	13.00	0.47		ZI
DDH0058	237.00	241.00	4.00	0.47	including	ZI
DDH0058	248.00	250.00	2.00	1.49	including	ZI
ZDDH0059	61.00	62.00	1.00	1.02		ZI
ZDDH0059	194.50	282.00	87.50	0.72		Z
ZDDH0059	196.00	244.50	48.50	1.02	including	Z
ZDDH0059	207.00	241.60	34.60	1.29	including	Z
DDH0059	229.00	241.60	12.60	2.21	including	ZI
ZDDH0059 ZDDH0059	196.00 207.00	198.00 212.00	2.00 5.00	1.76	including including	Z
2DDH0039	236.00	241.60	5.60	4.37	including	ZI
DDH0059	276.00	282.00	6.00	1.48	meroamig	ZI
DDH0060	156.00	168.00	12.00	0.44		ZI
2DDH0060	163.00	166.00	3.00	0.78	including	ZI
2DDH0060	215.00	220.95	5.95	0.37		Z
ZDDH0061	157.00	158.00	1.00	2.31		Z
ZDDH0061	194.00	195.00	1.00	0.83		Z
DDH0062	8.00	70.00	62.00 23.00	0.46	to a tradition or	Z
DDH0062	8.00	21.50	13.50	1.12	including including	Z
DDH0062	13.00	15.50	2.50	2.01	including	ZI
DDH0062	18.00	21.50	3.50	1.94	including	Z
ZDDH0062	68.00	70.00	2.00	2.40	including	Z
ZDDH0062	110.00	111.00	1.00	1.18		ZI
ZDDH0062	119.00	120.00	1.00	2.36		Z
DDH0062	108.00	201.00	93.00	0.37		Z
DDH0062	129.00	173.00	44.00	0.53	including	Z
DDH0062 DDH0062	134.00 162.20	141.00 172.00	7.00 9.80	1.30	including including	Z
DDH0062	225.00	226.00	1.00	1.40	ii reiouirig	Z
DDH0062	256.00	280.00	24.00	0.66		Z
DDH0062	256.00	261.00	5.00	2.29	including	Z
2DDH0063	0.00	3.00	3.00	2.26		Z
ZDDH0063	166.00	332.00	166.00	0.57		Z
ZDDH0063	169.00	171.00	2.00	1.20	including	Z
ZDDH0063	180.00	210.00	30.00	0.90	including	Z
DDH0063	180.00	182.00	2.00	7.52 0.75	including	Z
2DDH0063 2DDH0063	197.00 277.00	210.00	13.00 39.00	1.22	including including	Z
2DDH0063	300.00	316.00	16.00	2.96	including	Z
20110003	500.00	010.00	10.00	2.70	iouiiiy	I 1

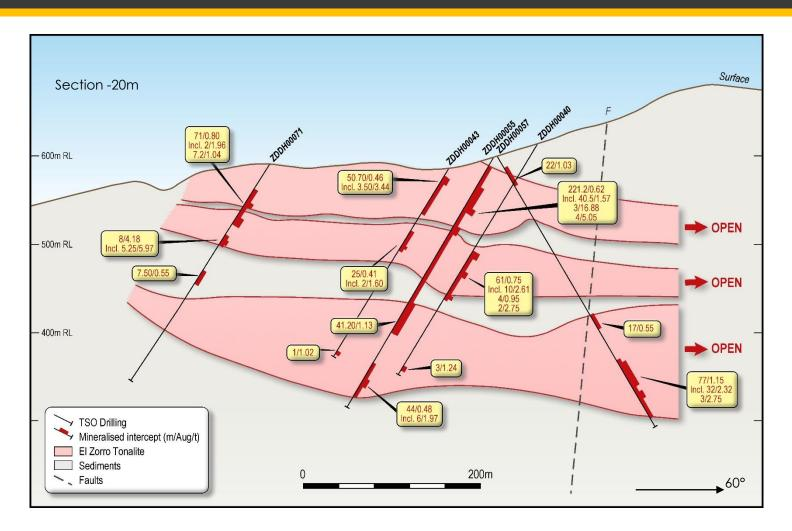
Hole_ID	From (m)	To (m)	Interval	Au (g/t)	Comments
ZDDH0064	102.00	103.70	1.70	1.43	
ZDDH0064	188.00	202.00	14.00	0.55	
ZDDH0064	192.00	196.00	4.00	1.33	including
ZDDH0064	243.00	244.00	1.00	1.11	
ZDDH0064	309.00	317.00	8.00	0.78	
ZDDH0064	311.00	314.00	3.00	1.53	
ZDDH0065	25.00	27.00	2.00	1.25	
ZDDH0065	56.40	58.80	2.40	0.78	
ZDDH0065	155.00	167.00	12.00	1.72	
ZDDH0066	306.00	465.00	159.00	0.46	including
ZDDH0066	306.00	443.00	137.00	0.51	including
ZDDH0066	389.00	436.00	47.00	1.00	including
ZDDH0066	308.00	310.00	2.00	1.98	including
ZDDH0066	357.00	362.00	5.00	1.10	including
ZDDH0066	357.50	361.00	3.50	1.43	including
ZDDH0066	389.00	412.00	23.00	1.09	including
ZDDH0066	389.00	401.00	12.00	1.59	including
ZDDH0066	389.00	392.00	3.00	2.97	including
ZDDH0066	424.00	443.00	19.00	1.24	including
ZDDH0066	427.00	436.00	9.00	2.14	
ZDDH0066 ZDDH0067	5.00	64.00	59.00	1.72	including
ZDDH0067 ZDDH0067	5.00	37.40	32.40	3.05	in alredia a
					including
ZDDH0067	31.00	37.00	6.00	15.18	including
ZDDH0067	81.00	82.00	1.00	1.87	
ZDDH0067	91.00	96.00	5.00	0.53	
ZDDH0067	107.00	121.00	14.00	0.47	
ZDDH0067	108.00	109.00	1.00	1.27	including
ZDDH0067	119.00	121.00	2.00	1.17	including
ZDDH0067	136.00	139.00	3.00	2.13	
ZDDH0068	0.00	7.00	7.00	0.45	
ZDDH0068	56.00	117.70	61.70	0.30	
ZDDH0068	60.00	83.00	23.00	0.46	including
ZDDH0068	60.00	61.00	1.00	2.43	including
ZDDH0068	74.00	75.00	1.00	1.14	including
ZDDH0068	114.90	117.70	2.80	0.84	including
ZDDH0068	143.00	154.00	11.00	0.62	
ZDDH0068	152.00	153.00	1.00	1.59	including
ZDDH0068	185.00	186.00	1.00	1.84	
ZDDH0068	189.00	190.00	1.00	1.37	
ZDDH0068	200.00	201.00	1.00	2.03	
ZDDH0068	209.00	210.00	1.00	4.42	
ZDDH0068	225.00	226.00	1.00	1.53	
ZDDH0068	303.00	303.93	0.93	1.14	
ZDDH0069	147.00	414.00	267.00	1.12	
ZDDH0069	221.00	414.00	193.00	1.47	including
ZDDH0069	224.00	404.00	180.00	1.57	including
ZDDH0069	234.00	366.00	132.00	1.89	including
	147.00				
ZDDH0069 ZDDH0069	147.00	162.00	15.00	0.68	including
	184.00	184.50	0.50		including
ZDDH0069				8.69	including
ZDDH0069	234.00	258.00	24.00	1.72	including
ZDDH0069	244.00	248.00	4.00	4.94	including
ZDDH0069	289.00	345.00	56.00	3.49	including
ZDDH0069	292.00	337.00	45.00	4.02	including
ZDDH0069	289.00	322.00	33.00	5.07	including
ZDDH0069	292.00	320.50	28.50	5.68	including
ZDDH0069	314.00	320.50	6.50	7.28	including
ZDDH0069	292.00	303.00	11.00	7.73	including
ZDDH0069	392.50	401.00	8.50	2.49	including
ZDDH0069	398.00	400.00	2.00	7.89	including
ZDDH0070	1.50	24.00	22.50	0.34	
ZDDH0070	10.95	24.00	13.05	0.50	including
ZDDH0070	18.00	21.50	3.50	0.98	including
ZDDH0070	155.00	156.00	1.00	2.28	
ZDDH0071	25.00	96.00	71.00	0.80	
ZDDH0071	41.00	43.00	2.00	1.96	including
ZDDH0071	62.79	70.00	7.21	1.04	including
ZDDH0071	67.00	70.00	3.00	1.98	including
ZDDH0071	88.00	96.00	8.00	4.18	including
ZDDH0071	89.75	95.00	5.25	5.97	including
ZDDH0071	133.00	149.50	16.50	0.36	cioding
ZDDH0071	139.00	146.50	7.50	0.55	including
	255.00	255.50	0.50	2.69	rerouling

Hole_ID	From (m)	To (m)	Interval	Au (g/t)	Comments
ZDDH0072	356.00	396.00	40.00	0.69	
ZDDH0072	366.20	372.20	6.00	1.89	including
ZDDH0072	366.20	368.00	1.80	5.50	including
ZDDH0072	383.00	384.00	1.00	5.01	including
ZDDH0072	393.00	394.00	1.00	8.39	including
ZDDH0073	21.40	23.00	1.60	0.62	
ZDDH0073	69.00	70.00	1.00	3.33	
ZDDH0073	93.00	95.00	2.00	2.04	
ZDDH0073	179.00	180.00	1.00	2.73	
ZDDH0073	207.00	285.00	78.00	0.41	
ZDDH0073	207.00	209.00	2.00	7.42	including
ZDDH0073	207.00	232.06	25.06	0.74	including
ZDDH0073	279.00	279.50	0.50	13.80	including
ZDDH0074	89.00	116.00	27.00	1.16	
ZDDH0074	89.00	94.00	5.00	2.15	including
ZDDH0074	114.00	116.00	2.00	8.06	including
ZDDH0075	76.00	335.90	259.90	0.70	
ZDDH0075	89.00	309.00	220.00	0.86	including
ZDDH0075	97.00	100.00	3.00	2.63	including
ZDDH0075	124.00	127.00	3.00	2.40	including
ZDDH0075	137.00	140.00	3.00	1.49	including
ZDDH0075	153.50	155.00	1.50	5.99	including
ZDDH0075	178.00	187.00	9.00	1.02	including
ZDDH0075	217.00	220.00	3.00	1.18	including
ZDDH0075	236.00	238.00	2.00	1.56	including
ZDDH0075	249.00	251.00	2.00	1.03	including
ZDDH0075	270.00	309.00	39.00	2.73	including
ZDDH0075	270.00	296.00	26.00	3.54	including
ZDDH0075	270.00	285.50	15.50	5.49	including
ZDDH0075	304.00	309.00	5.00	2.72	including
ZDDH0075	328.00	338.80	10.80	1.44	including
ZDDH0075	336.00	338.80	2.80	4.97	including
ZDDH0076	145.00	146.00	1.00	0.57	
ZDDH0077	65.00	82.00	17.00	0.54	
ZDDH0077	74.00	78.00	4.00	1.13	including
ZDDH0077	69.60	70.60	1.00	1.91	including
ZDDH0077	121.70	122.50	0.80	1.56	
ZDDH0078	214.00	225.00	11.00	0.67	
ZDDH0078	214.33	216.00	1.67	3.46	including
ZDDH0078	263.00	265.00	2.00	1.54	
ZDDH0078	391.00	393.00	2.00	0.92	



APPENDIX 2 - TERNERA SELECTED SECTIONS



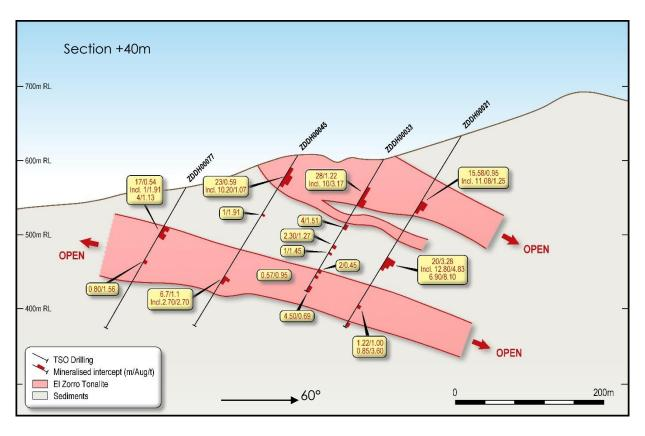


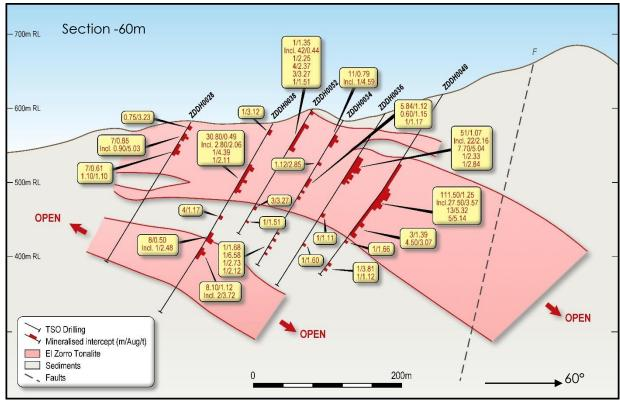
Ternera Prospect

Surface geology and drill collars Blue Lines show section locations



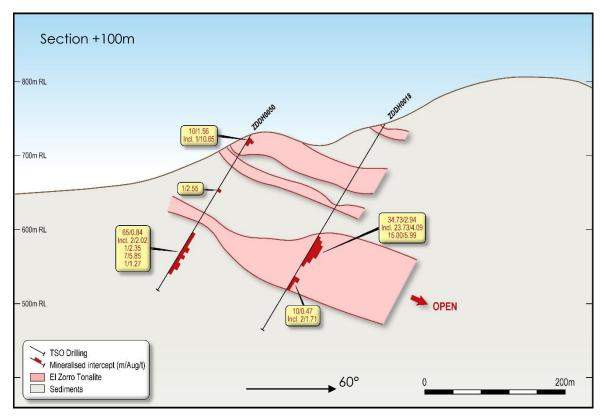
APPENDIX 2 - TERNERA SELECTED SECTIONS

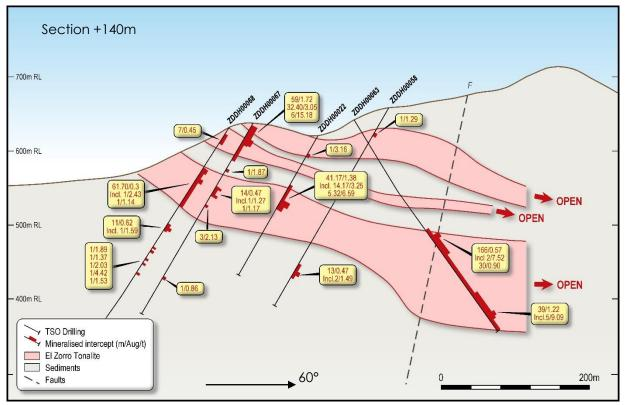






APPENDIX 2 - TERNERA SELECTED SECTIONS







APPENDIX 3 – MATERIAL ASX ANNOUNCEMENTS ASX:TSO

Date	Description	Date	Description
27/01/2021	Drilling continues to extend Ternera deposit	25/06/2020	Extensive gold bearing vein system identified at Buzzard
11/01/2021	Drilling continues to expand scale at El Zorro	12/06/2020	Capital raising for accelerated exploration program
22/12/2020	300g/m intercept confirms El Zorro large-scale potential	10/06/2020	Drilling results continue to expand scale of El Zorro
16/12/2020	El Zorro drilling continues to expand Ternera	9/06/2020	Excellent metallurgical testwork results from El Zorro
10/12/2020	Large surface gold target defined by trenching at Toro Gordo	29/05/2020	Termination of Espina Option Agreement
1/12/2020	Geophysical survey identifies potential Ternera repeat	27/05/2020	El Zorro drill results continue to expand mineralisation
24/11/2020	El Zorro drilling returns multiple thick gold intercepts	13/05/2020	El Zorro's Coquetas gold system extended 750m south
17/11/2020	Drilling success continues at El Zorro	6/05/2020	Further wide high-grade gold intercepts at El Zorro
4/11/2020	Wide high-grade gold intercept at El Zorro	27/04/2020	Wide high-grade gold intercept at El Zorro
23/10/2020	Infill drilling continues to intercept gold bearing zones	22/04/2020	Additional channel sampling at El Zorro expands surface gold
9/10/2020	Wide gold zones defined at El Zorro	17/04/2020	Widespread surface gold mineralisation at El Zorro
17/09/2020	Wide interval of visible gold in drilling at El Zorro	6/04/2020	Espina surface sampling confirms large scale gold potential
4/09/2020	Intercept confirms large scale potential at El Zorro	26/03/2020	Company Update
26/08/2020	Drilling results demonstrate wide gold zones at El Zorro	23/03/2020	Tesoro to accelerate to 70% ownership of El Zorro
10/08/2020	El Zorro geophysical survey highlights gold mineralisation	12/03/2020	Additional assays extend gold zone at El Zorro
4/08/2020	El Zorro exploration update	6/03/2020	Exceptional gold assays for first drill hole at El Zorro
31/07/2020	Tesoro increases El Zorro land position by 360%	17/02/2020	First Drill Hole Completed of Program, at El Zorro
3/07/2020	Infill and extensional drill program commences at El Zorro	7/02/2020	Drilling commences at El Zorro Gold Project
	·	30/10/2019	Plukka Ltd Prospectus
			•



CHILE A PROVEN MINING JURISDICTION AND MOST DEVELOPED SOUTH AMERICAN ECONOMY

