

Disclaimer

Forward Looking Statements

This document contains forward looking statements concerning Galaxy. Statements concerning mining reserves and resources may also be deemed to be forward looking statements in that they involve estimates based on specific assumptions.

Forward-looking statements are not statements of historical fact and actual events and results may differ materially from those described in the forward-looking statements as a result of a variety of risks, uncertainties and other factors. Forward-looking statements are inherently subject to business, economic, competitive, political and social uncertainties and contingencies. Many factors could cause the Company's actual results to differ materially from those expressed or implied in any forward-looking information provided by the Company, or on behalf of the Company. Such factors include, among other things, risks relating to additional funding requirements, metal prices, exploration, development and operating risks, competition, production risks, regulatory restrictions, including environmental regulation and liability and potential title disputes.

Forward looking statements in this document are based on Galaxy's beliefs, opinions and estimates of Galaxy as of the dates the forward-looking statements are made and no obligation is assumed to update forward looking statements if these beliefs, opinions and estimates should change or to reflect other future developments. There can be no assurance that Galaxy's plans for development of its mineral properties will proceed as currently expected. There can also be no assurance that Galaxy will be able to confirm the presence of additional mineral deposits, that any mineralization will prove to be economic or that a mine will successfully be developed on any of Galaxy's mineral properties. Circumstances or management's estimates or opinions could change. The reader is cautioned not to place undue reliance on forward-looking statements. Data and amounts shown in this document relating to capital costs, operating costs, potential or estimated cashflow and project timelines are internally generated best estimates only. All such information and data is currently under review as part of Galaxy's ongoing operational, development and feasibility studies. Accordingly, Galaxy makes no representation as to the accuracy and/or completeness of the figures or data included in the document.

This presentation does not constitute an offer to sell, or a solicitation of an offer to buy, any securities in the United States or any other jurisdiction

This release was authorised by Mr Simon Hay, Chief Executive Officer of Galaxy Resources Limited

Investor Relations Galaxy Resources Limited

Phoebe Lee T: +61 (8) 9215 1700 E: info@gxy.com

Media Enquiries (Australia)
Cannings Strategic Communications

Scott Rochfort **T:** +61 435 878 614 <u>E: srochfort@canningscomms.com.au</u>

Contact Information

Level 4 / 21 Kintail Road,
Applecross, Western Australia 6153
PO Box 1337, Canning Bridge LPO
Applecross WA 6953
T: +61 8 9215 1700
E: info@gxy.com



Clear Growth Strategy

Galaxy is steadily advancing its world class growth assets towards production



Proven Operator

Mt Cattlin is a stable and mature operation producing high quality spodumene concentrate



Sal de Vida a Tier 1 asset

Steadily advancing with project update in April Potentially one of the lowest cost lithium producers globally



James Bay strategically located

James Bay is well positioned to supply into the emerging European and North American EV growth surge



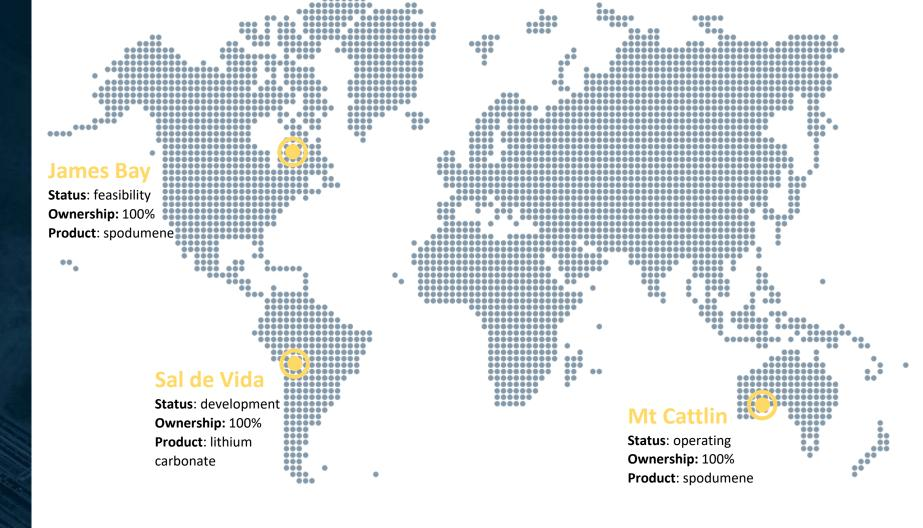
Strong Balance Sheet

Provides flexibility to invest in growth at the cycle trough



Successful board and management

Proven track record in developing and operating minerals assets



Creating a sustainable, large scale, global lithium chemicals business to power the future

Mt Cattlin

A mature and stable operation

- High quality spodumene producer
- Offtake contracted for life of mine
- Product accepted in supply chains globally
- Reliably producing to target since restart in late 2016

2020 production targets & record quarterly sales achieved

- Annual production settings moderated to 50-55% of nameplate capacity
- Successfully operated in campaign mode
- Ore sorter circuit enabled consumption of low-grade stockpiled ore



Mt Cattlin – Sustainability



Prioritising health and safety, hiring and sourcing locally and supporting the community



Health and Safety

- TRIFR for 2020 was 10.75, a 31% improvement from 2019
- Enhanced safety measures implemented including positive lead indicators
- 1 Lost Time injury since restart in late 2016



People Focus

- Hire Local over 76% employees live locally
- Source Local 22% of suppliers are local & 19% of procurement spend is local



Community Engagement

- Community Consultation Group quarterly meetings
- Community Investment "Pitch your Project", over last 3 years has supported over 40 community projects with a total contribution of over \$250,000
- Afternoon with Galaxy community event with site tours and entertainment



Environment

Partnered with local District High School to grow tube stock for the waste stockpile rehabilitation program



Mt Cattlin – 2021 Outlook



Ramp up activities on track & annual guidance upgraded to meet customer demand and preference

Ramp up and production update

- Mining rates have increased, 324k BCM /month moved in February
- Plant switched to continuous operation in late January smoothly with no issues
- Product grade target now 5.6-5.8% Li₂O in line with customer requirements
- Predicted increase in recovery is apparent with Feb-Mar at >60%
- Mining a high grade ore zone also assisting production
- Estimated production for Q1 is 45-48 kt

Market outlook

- Demand indications remain very strong and pricing momentum continues
- All long-term, contracted and spot customers have requested shipments in Q2
- Pricing to continue on spot basis throughout 2021
- Q2 shipments to be contracted in April
- Clear customer preference for lithium units over grade evident
- Customers have agreed to lower concentrate grade of 5.6-5.8% Li₂O as they will receive more volume
- Significant benefits for Galaxy as price discount is minor and volume & recovery uplifts more than compensate

	Units	2021 Previous Forecast ¹	2021 Forecast Production Metrics
Mining			Control of the second
Total material mined	bcm	2.3m – 2.6m	2.3m – 2.6m
Processing			
Ore processed	wmt	1.5m – 1.75m	1.5m – 1.75m
Grade of ore processed	% Li ₂ O	1.08 - 1.2	1.08 – 1.2
Mass yield	%		-
Recovery	%	55-58	58-62
Concentrate produced	dmt	162,000 – 175,000	185,000- 200,000
Grade of concentrate produced	% Li ₂ O	6.0	5.6-5.8
Production Costs			
	US\$/t		
Cash cost per tonne produced	FOB	360-390	360-390
	man and the second		


Announced in the December Quarterly Activities Report

Mt Cattlin – Resource and Reserves



At 31 December 2020

- The 2SE Pit was depleted on plan at the end of 2020
- Mt Cattlin Resource based on clean profile of NE and NW Pit
- Mining has commenced at 2NE and will continue for 15 months
- Optimisation work undertaken to ensure best outcome for 2NW
- 2NW development drilling underway and concludes in early Q2



Mt Cattlin Mineral Resource (0.4% reporting cut-off)¹

Category		Tonnage Mt	Grade % Li₂O	Grade ppm Ta₂O₅	Contained Metal ('000) t Li₂O	Contained metal lbs Ta ₂ O ₅
Measured	In-situ	0.5	1.5	232	7.5	256,000
Indicated	In-situ	4.4	1.5	157	67.3	1,523,000
	Stockpiles	3.0	0.8	123	23.7	814,000
Inferred	In-situ	4.1	1.3	147	53.3	1,329,000
Total		12.0	1.3	149	152.4	3,942,000

Mt Cattlin Ore Reserve (0.4 reporting cut-off)¹

Category		Tonnage Mt	Grade % Li ₂ O	Grade ppm Ta₂O₅	Contained metal ('000) t Li ₂ O	Contained metal lbs Ta ₂ O ₅
Proven	In-situ	0.6	1.3	201	7.6	258,000
Probable	In-situ	4.4	1.3	142	58.6	1,367,000
	Stockpiles	3.0	0.8	123	23.7	814,000
Total		8.0	1.1	139	89.9	2,433,000

^{1.} Refer to Appendix for Resource & Reserves Table

Mt Cattlin – Mining

2NE ramp-up to full rate by Q2 2021

- Mining volume increased from 200k
 BCM/month in 2020 to 324kBCM/month in Feb 2021
 - No additional equipment deployed to ramp up mining volume
 - Night shift load, haul drill and blast
- Unit mining costs declined from \$14.64 /BCM over 2020 to \$10.42/BCM in February 2021
 - Cost savings from short haul distances and improved drill & blast parameters



Mining Operations



Johnex - down the hole explosive service



Dynamic drill and blast - drill and blasting service



Lucas - load and haul service

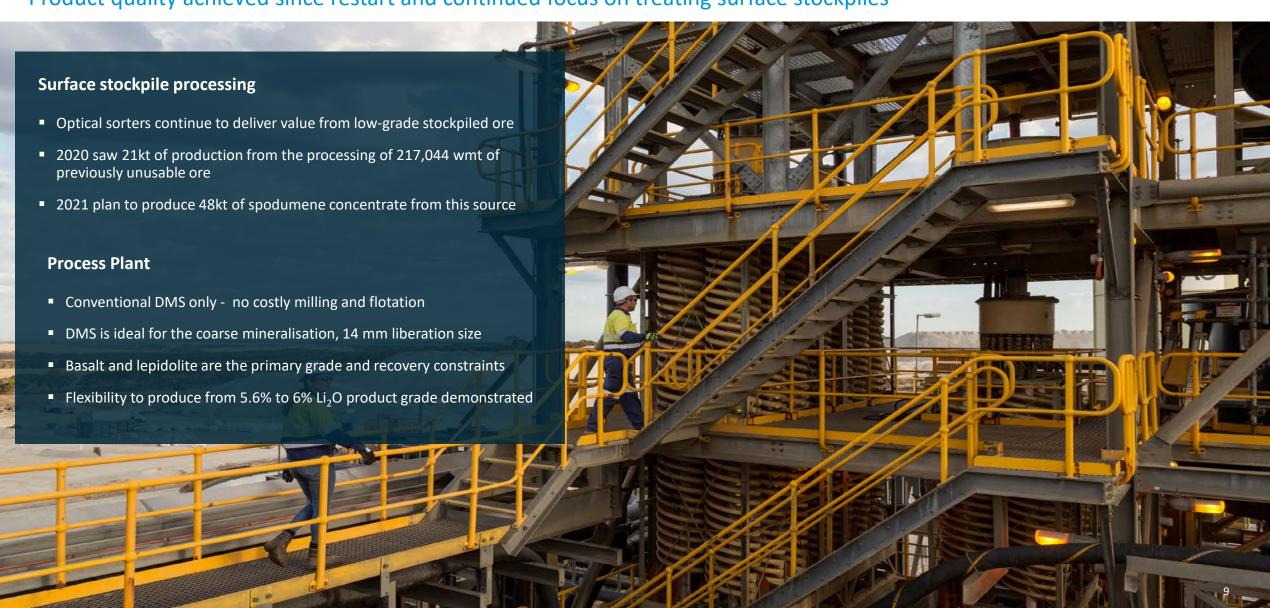


Main Mining Fleet	No.
120t Excavator	1
200t Excavator	2
Cat 777 Dump Truck	7
D10 Dozer	2
D9 Dozer	1
Grader (16H)	1
Watercart	1
Front End Loader	1
Main Drill Fleet	No.
D65	1
T45	2

Mt Cattlin – Processing



Product quality achieved since restart and continued focus on treating surface stockpiles



Mt Cattlin – 2NW optimisation plan

Work is underway to optimise the mine plan

Characteristics

- Relatively deeper and higher-grade mineralisation with low-contaminate pegmatite
- Reduced mining dilution expected due to thicker pegmatite seams
- 2NW provides remaining ore and is on the mine plan after 2NE

Optimisation work

- Resource definition infill drilling completed in Q1, awaiting assay results
- Geological modelling in progress and awaiting final geochemical results
- Metallurgical diamond core drilling completed and test-work in progress
- Geotechnical diamond core drilling is underway
- Results to date are positive and will lead to an optimised mine plan

Mining Activities

- Flexibility to commence pre-strip in late 2021 or early 2022
- 2NW LoM at full capacity is ~ 4 years including blending with surface stockpiles





Mt Cattlin – Future opportunities

GALAXY

Monetise surface stockpiles of tailings and other materials

- 1.3Mt of unprocessed tailings and a further 900kt of future tailings
- Average grade of tailings approximately 1% Li₂O
- Strong demand in China has prompted activities to examine sales of tailings and low-grade stockpiles and/or reprocess
- DSO demand and process capability is apparent in China

Option 1 - Low grade DSO

Investigating shipping mineralised tailings to customers in China

Option 2 - Conversion of DSO to a low-grade Concentrate

- Partially process tailings to produce a 2-4% Li₂O concentrate
- Project scoping underway simple flowsheet and processing units
- 6-9 months to design and construct is current high-level view
- Production could start in early 2022 pending full project analysis



- Other byproducts, such as basalt and primary floats, have potential as aggregates for civil construction, earthworks and landscaping
- Discussions and small-scale sales with various parties is underway



James Bay PEA Results

Key Physicals (LOM)

330ktpaSpodumene production

~18 year 71% Mine Life Recovery

3.7 : 1 Strip ratio

1.4% Li₂OResource grade

5.6% Li₂O

Product grade

Financial Summary

US\$244 millionDevelopment capital

US\$ 290/ tonne
FOB Montreal cash operating costs

US\$560 million
Pre-tax NPV (8% discount rate)

39.6% Pre-tax IRR

2.2 yearsPre-tax pay back period

Galaxy's spodumene expertise to be applied at James Bay

- ✓ Galaxy is in a unique position as James Bay is it's second spodumene asset
- ✓ Applying internal knowhow from Mt Cattlin to James Bay development
- √ Key technical personnel overseeing design works in mine and plant
- ✓ Successful optimisations at Mt Cattlin to be built into James Bay design from the start
 - ✓ Drill & blast planning and powder factor optimisation
 - ✓ Mine planning, resource to reserve conversion for pegmatite
 - ✓ DMS-centric processing and the potential for ultra-fines DMS
 - ✓ Concentrate grade/recovery tradeoffs and determining economic sweet spot
 - ✓ Ability to commission, ramp up and operate in campaign mode if necessary
 - ✓ Mine planning, drill & blast design, metallurgical accounting and maintenance systems
 - ✓ In depth knowledge of spodumene conversion industry and downstream sectors



Direct Synergies between Mt Cattlin and James Bay



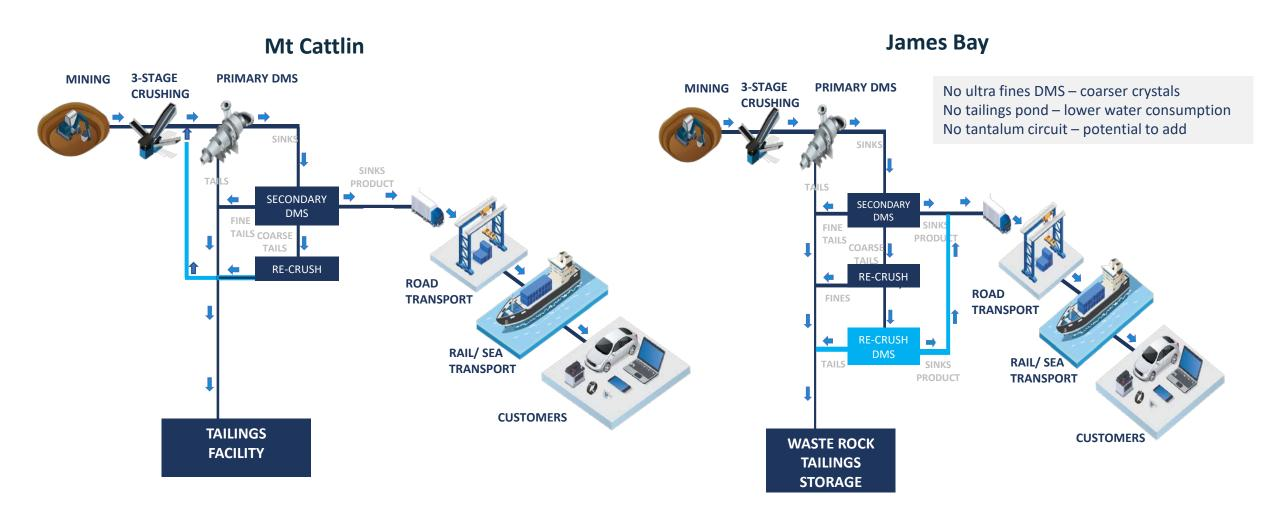
Galaxy provides deep knowledge of design and operability to James Bay, differentiating it from its peers

	Mt Cattlin	James Bay	Comparison
Ownership Galaxy	100%	100%	-
Resource grade (% Li ₂ O)	1.2	1.4	✓
Resource volume (Mt)	14.6	40.3	✓
Ore body orientation	Lenses	Subvertical dykes	<u>-</u>
Initial Life of Mine (yrs)	8	18	✓
Ore contaminants (density)	Basalt (2.9)	Metasediments (2.6)	✓
Strip ratio (x:1)	6.5	3.7	✓
Mining approach	Drill & blast, open cut	Drill & blast, open cut	_
Plant recovery at 5.6% Li ₂ O product grade	58-62%	71%	✓
Separation	Crush, DMS	Crush, DMS	_
Product description	inhomogeneous coarse	Homogeneous Coarse	1
Development capital	Standard	Winterisation	X
Offtake (Potential)	Asian market	North America & Europe	

Processing



Mt Cattlin provides a design basis for James Bay, both flowsheets are similar due to the coarse mineralisation



Mt Cattlin: Mineral Resource & Reserve

GALAXY

Table 1: Mt Cattlin Mineral Resource as at 31 December 2020

Category		Tonnage Mt	Grade % Li ₂ O	Grade ppm Ta ₂ O₅	Contained Metal ('000) t Li ₂ O	Contained metal Ibs Ta ₂ O ₅
Measured	In-situ	0.5	1.5	232	7.5	256,000
Indicated	In-situ	4.4	1.5	157	67.3	1,523,000
	Stockpiles	3.0	0.8	123	23.7	814,000
Inferred	In-situ	4.1	1.3	147	53.3	1,329,000
Total		12.0	1.3	149	152.4	3,942,000

Notes: Depleted Mineral Resource – December 2020. Fresh unaltered rock reported at cut-off grade of 0.4% Li2O. Transitional partly weathered rock reported at cut-off grade of 0.6% Li2O. The preceding statements of Mineral Resources conforms to the Australasian Code for Reporting of Exploration Results, Mineral Resources and Ore Reserves (JORC Code) 2012 edition. All tonnages reported are dry metric tonnes. Excludes mineralisation classified as oxide. Minor discrepancies may occur due to rounding to appropriate significant figures.

Table 2: Mt Cattlin Ore Reserve as at 31 December 2020

Category		Tonnage Mt	Grade % Li2O	Grade ppm Ta2O5	Contained metal ('000) t Li2O	
Proven	In-situ	0.6	1.3	201	7.6	258,000
Probable	In-situ	4.4	1.3	142	58.6	1,367,000
	Stockpiles	3.0	0.8	123	23.7	814,000
Total		8.0	1.1	139	89.9	2,433,000

Notes: Reported at cut-off grade of 0.4 % Li2O. The preceding statements of Ore Reserves conforms to the Australasian Code for Reporting of Exploration Results, Mineral Resources and Ore Reserves (JORC Code) 2012 edition. All tonnages reported are dry metric tonnes. Excludes oxide. Transitional mineralisation included at cut-off grade 0.6 % Li2O. Reported with 17% dilution and 97% mining recovery. Revenue factor US\$650/tonne applied. Minor discrepancies may occur due to rounding to appropriate significant figures.

James Bay: Mineral Resource



Table 3: James Bay Mineral Resource

Category	Tonnage Mt	Grade % Li₂O	Contained Metal ('000) t Li ₂ O
Indicated	40.30	1.40	564.2
Total	40.30	1.40	564.2

Notes to Table 1: Reported at a cut-off grade of 0.62 percent Li₂O inside conceptual pit shells optimised using spodumene concentrate price of US\$905 per tonne containing 6.0% Li₂O, metallurgical and process recovery of 70%, overall mining and processing costs of US\$55 per tonne milled and overall pit slope of 50 degrees. All figures rounded to reflect the relative accuracy of the estimates.

Competent Persons Statement

Any information in this release that relates to Mt Cattlin Mineral Resources and Ore Reserves is extracted from the report entitled "2020 Resource and Reserve Update" created on 17 March 2021 which is available to view on www.gxy.com and www.asx.com.au. The Company confirms that it is not aware of any new information or data that materially affects the information included in the original market announcement and that all material assumptions and technical parameters underpinning the Mineral Resources and Ore Reserves estimates in the relevant market announcement continue to apply and have not materially changed. The Company confirms that the form and context in which the Competent Person's findings are presented have not been materially modified from the original market announcement.

Any information in this release that relates to James Bay Mineral Resources is extracted from the ASX announcement, entitled "James Bay Resource Update" dated 4 December 2017 which is available to view on www.gxy.com and www.asx.com.au. The Company confirms that it is not aware of any new information or data that materially affects the information included in the original market announcement and that all material assumptions and technical parameters underpinning the Mineral Resources in the relevant market announcement continue to apply and have not materially changed. The Company confirms that the form and context in which the Competent Person's findings are presented have not been materially modified from the original market announcement.

Any information in this release relating to a James Bay production target, or forecast financial information derived from a production target, is extracted from the ASX Announcement entitled "James Bay Development Plan" dated 9 March 2021 which is available to view on www.gxy.com and www.asx.com.au. The Company confirms that all the material assumptions underpinning the production target, and the forecast financial information derived from a production target, in the original market announcement continue to apply and have not materially changed.

Technical information relating to the Company's James Bay project contained in this release is derived from, and in some instances is an extract from, the technical report entitled "Preliminary Economic Assessment - James Bay Lithium Project" prepared in accordance with National Instrument 43-101 Technical Report. The Technical Report will be filed within 45 days of this release and will be available for review under the Company's profile on SEDAR at www.sedar.com and on the Company's website at www.gxy.com.