



# **Corporate Presentation**

May 2022

### Disclaimer



The purpose of this presentation is to provide an update of the business of PYC Therapeutics Limited (ASX:PYC) ['PYC']. These slides have been prepared as a presentation aid only and the information they contain may require further explanation and/or clarification. Accordingly, these slides and the information they contain should be read in conjunction with past and future announcements made by PYC Therapeutics and should not be relied upon as an independent source of information. Please contact PYC and/or refer to the Company's website for further information.

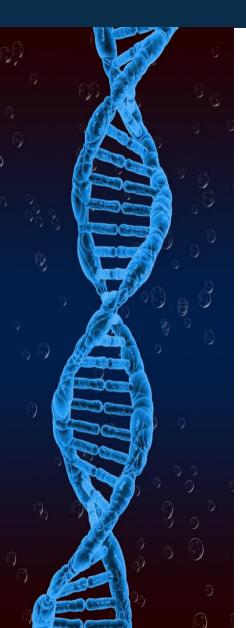
The views expressed in this presentation contain information derived from publicly available sources that have not been independently verified. No representation or warranty is made as to the accuracy, completeness or reliability of the information.

Any forward looking statements in this presentation have been prepared on the basis of a number of assumptions which may prove incorrect and the current intentions, plans, expectations and beliefs about future events are subject to risks, uncertainties and other factors, many of which are outside PYC's control. Important factors that could cause actual results to differ materially from assumptions or expectations expressed or implied in this presentation include known and unknown risks. Because actual results could differ materially to assumptions made and PYC's current intentions, plans, expectations and beliefs about the future, you are urged to view all forward looking statements contained in this presentation with caution.

This presentation should not be relied on as a recommendation or forecast by PYC. Nothing in this presentation should be construed as either an offer to sell or a solicitation of an offer to buy or sell shares in any jurisdiction.

### **Company Overview**





#### **PYC Therapeutics:**

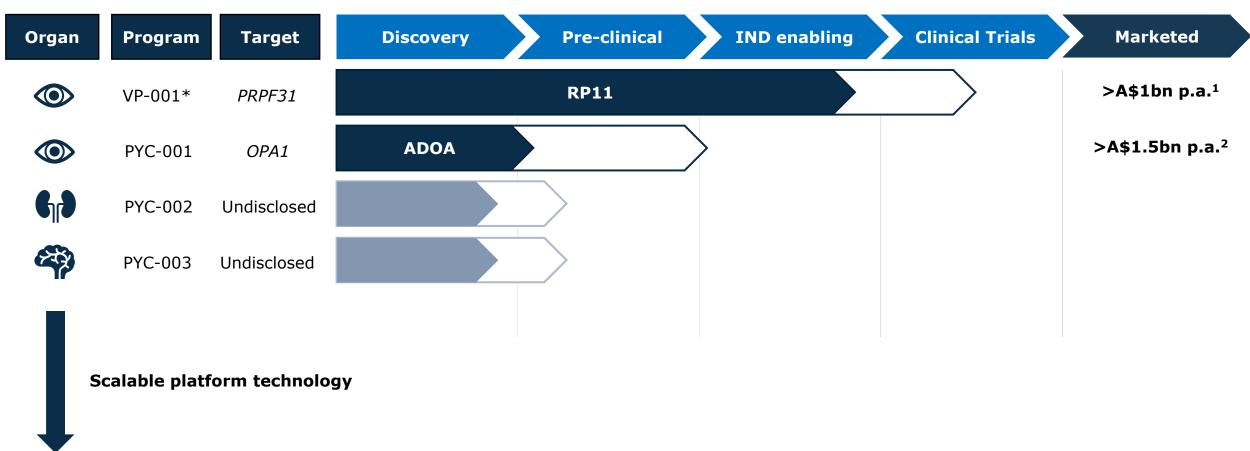
- Designs and develops precision RNA therapies for patients with genetic diseases who currently have no treatment options available
- Overcomes the major challenge in the precision medicine field (getting enough drug to the target) through its proprietary drug delivery platform
- Is progressing multiple programs built on this platform technology into clinical development in the area with the highest prospect of success in the industry (monogenic diseases)<sup>1</sup>

1 Refer addendum

# PYC strives to change patient lives in markets estimated to be worth > A\$1 billion p.a. each



#### **Estimated market opportunity**



PYC 93.5% ownership of VP-001 (6.5% ownership by Lions Eye Institute, Australia) and 100% ownership of all other pipeline programs

<sup>1.</sup> refer footnote slide 8

<sup>2.</sup> refer footnote slide 14

# PYC operates within a specific domain and with a clear competitive advantage



PYC's probability of successful market entry is higher than the industry average and the Company benefits from the potential of a rapid path to market in the unmet needs it is addressing

A	
X	

Orphan Drug

**Estimated >\$1bn p.a. market** for each of the Company's programs - Target orphan (rare) diseases (patient populations < 200,000 in US)



Monogenic diseases

**5x greater success rate** in clinical trials compared to polygenic diseases<sup>1</sup> - PYC focuses on monogenic diseases with high target validation



**Delivery Platform** 

**100x more drug to the target** via patented delivery technology compared to current industry methods



Rapid path to market

Targeted diseases have no current treatments available – potentially reducing the time taken in the **path to market** 



Focus on blindness

Initially targeting eye diseases due to the major unmet patient need and controlled delivery environment

# PYC's RNA technology outperforms the 'industry standard' ('naked' RNA technology) by >100x in animal models

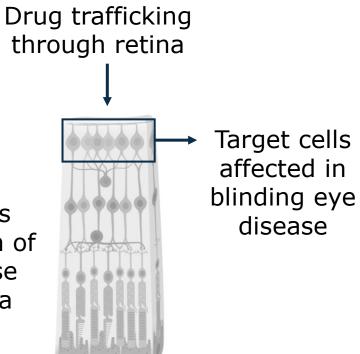


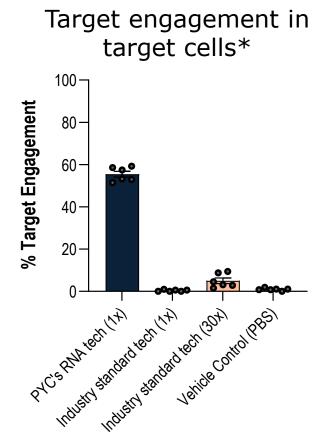


- PYC's RNA tech versus
- Industry standard tech



Cross section of mouse retina



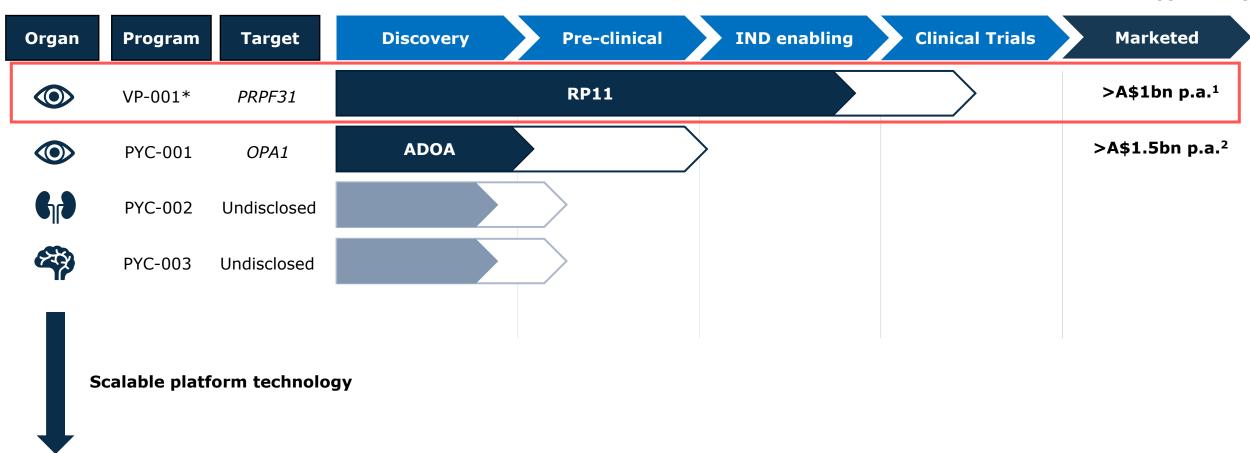


<sup>\*</sup>BaseScope analysis of mouse retina harvested 7 days after administration of PYC's RNA technology PPMO (24mer PMO skips Smn m7A; 1x: 3.2ug/64uM) versus industry standard 2'MOE (24mer skips Smn m7A;1x: 2.7ug/64uM or 30x: 82ug/1910uM). Data points represent 3 eyes (2 images/eye). Statistical significance p<0.0001 for PYC's RNA tech compared to both doses of 'Industry standard tech'/2'MOE oligo on one-way ANOVA.

# PYC's co-lead program for a blinding eye disease is set to enter clinical trials in 1H 2023



#### **Estimated market opportunity**



PYC 93.5% ownership of VP-001 (6.5% ownership by Lions Eye Institute, Australia) and 100% ownership of all other pipeline programs

<sup>1.</sup> refer footnote slide 8

<sup>2.</sup> refer footnote slide 14


# Retinitis Pigmentosa Type 11 (RP11 Program)



# Degenerative sight of RP11 patient

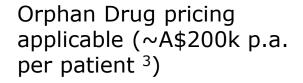






- Onset from early childhood with sight deteriorating through adolescence and ultimately leading to blindness
- Estimated 4k-8k addressable patients in the western world<sup>2</sup>
- No current treatment options for patients nor any treatments in clinical development that address the underlying cause of the disease
- PYC's RP11 program restores levels of the deficient PRPF31 protein in RP11 patients to stop the deterioration of their sight







Addressable market: Revenue >A\$1.0b p.a.^



Expected to enter phase 1/2 clinical trials 1Q23

Refer addendum

Refer addendur


<sup>4. ^</sup>assumed orphan pricing (A\$200k) multiplied by addressable population midpoint (6k patients)

# The impact of PYC's next generation RP11 therapeutic is clearly visible in patient-derived 'retina in a dish' models




#### Retinal pigmented epithelium (RPE) cells in a:

#### 1. Healthy individual

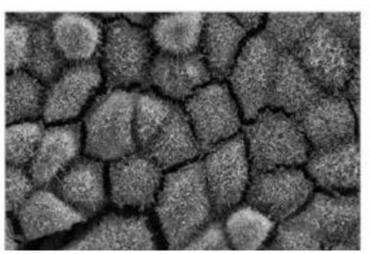


2. Patient with RP11

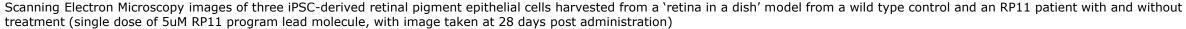


3. Patient with RP11 after

a single dose of PYC's precision therapy







# PYC's initial focus is on developing precision therapies for blinding eye diseases



# PYC's novel precision medicine modality is ideally suited to the treatment of blinding diseases of the retina

D	imens	sion	of	drua	profil	le
			<b>U</b> I	uiug	PIOII	

#### Effective

Safe

Durable

Specific

Route of administration advantage

### **Evidence supporting**

Functional improvement in patient-derived models and substantial amounts of drug present in Non-Human Primate (NHP) retinas\*

The RP11 drug candidate is well tolerated at relevant doses in NHPs^

PK studies in NHPs suggest patients likely require 3-4 doses per year ensuring a long dosing interval preferred by patients

Not detectable in plasma following dosing and minimal drug distribution to the anterior segment (front) of the eye in NHPs\*

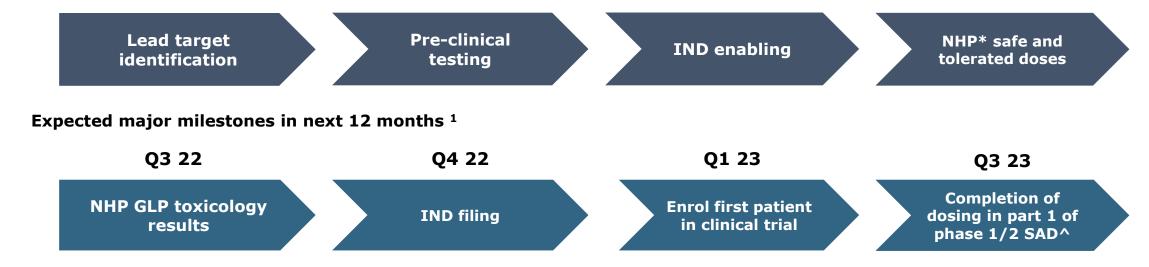
Able to be dosed by intravitreal injection (simple, short outpatient procedure)

# PYC is set to become a clinical-stage company with the progression of the RP11 program into a combined phase 1/2 study in 1H 2023



# RP11 is well progressed through non-clinical testing and is on track to enter phase 1/2 clinical trials in human patients in 1H 2023

#### **Achievements to date**



<sup>\*</sup>NHP - Non-Human Primate.

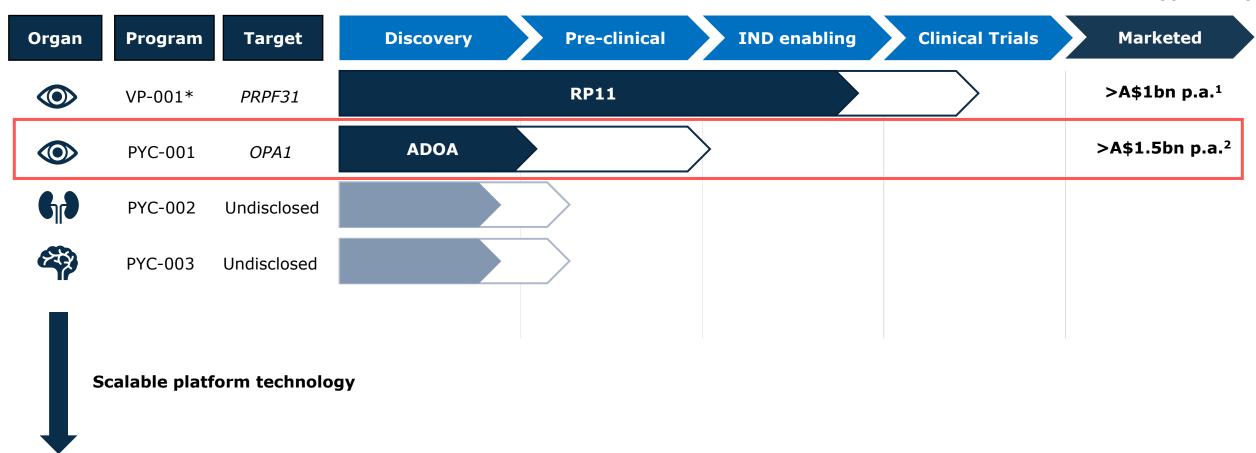
<sup>^</sup> Single Ascending Dose study in humans

<sup>1.</sup> Management's current estimate on timing of upcoming major milestones.

# PYC's precision therapy for a second blinding eye disease addresses a larger patient population than the RP11 program



#### **Estimated market opportunity**



PYC 93.5% ownership of VP-001 (6.5% ownership by Lions Eye Institute, Australia) and 100% ownership of all other pipeline programs

<sup>1.</sup> refer footnote slide 8

<sup>2.</sup> refer footnote slide 14

### ADOA (OPA1 program)



# Autosomal dominant optic atrophy (ADOA) is a genetic disease causing progressive blindness

- The majority of ADOA cases are caused by mutations in the OPA1 gene leading to haploinsufficiency of the OPA1 protein<sup>1</sup>
- Characteristics of OPA1 ADOA are:
  - Severe, progressive blinding eye disease
  - Onset between the ages of 5 and 20
  - Primarily affects central vision
  - Leads to blindness between 40-50 years of age
- There are no approved drugs for treatment of these patients

PYC's OPA1 program aims to return the level of OPA1 protein in ADOA patients back to "normal" levels and stop the degeneration of patient sight.







## Autosomal Dominant Optic Atrophy (ADOA Program)



1:30,000



Prevalence of 1 in 30,000 people in the western world<sup>4,5</sup>

Estimated addressable population of 9k-16k patients

Addressable market: Revenue >A\$1.5bn p.a.\*







Primarily a pediatric disease with patients usually diagnosed between the ages 4-6

Orphan Drug pricing applicable (~A\$200k p.a. per patient³)

Currently expected to enter clinical development in 2024

<sup>3.</sup> Refer addendum

<sup>4.</sup> Refer addendum

<sup>5.</sup> Refer addendum

<sup>\*</sup>assumed orphan pricing (A\$200k) multiplied by estimated population low point (9k patients)

### PYC's team has the knowledge and experience required to deliver



#### **Board**

**Alan Tribe** Chairman





Experience commercialising Australian technology in US markets, and managing and leading growth companies across technology, resources and retail

#### **Dr Michael Rosenblatt** Director



Senior Partner with Flagship Pioneering, previously EVP and Chief Medical Officer at Merck. Deep experience in leading numerous drug development programs, and guiding strategies at biopharma and academic institutions

Jason Haddock Director



Over 20 years' experience in finance, operations and commercialisation of biotechnology companies including at Array BioPharma and Bristol Myers Squibb

#### **Executive**

**Dr Rohan Hockings** Chief Executive Officer



Dual-trained in medicine and law with experience across both disciplines in addition to roles in strategy consulting and private equity

**Prof Sue Fletcher** Chief Scientific Officer



Leading global expert and pioneer in RNA therapeutics with over 30 years experience developing RNA drugs. Co-inventor of Exondys-51, Vyondys-53, and Amondys-45 and VP-001

Dr Glenn Noronha Chief Development Officer



Over 20 years experience leading drug development programs, including 6 ocular programs from discovery to clinical development and approval. Previous C-suite and leadership roles at Clearside, Foresight, BridgeBio, and Alcon

**Andrew Taylor** Chief Financial Officer





Held senior finance positions in ASX listed organisations. Completed multiple equity raisings, debt refinances and M&A transactions.

#### **Advisory Board**

**Prof Ian Constable** Scientific Ad. Board



Renowned Ophthalmologist for over 50 years. Founding Managing Director and now the Patron of the Lions Eye Institute Western Australia. Pioneered first in man gene therapy for macular degeneration

A/Prof Fred Chen Scientific Ad. Board



Ophthalmologist at Lions Eye Institute (LEI), Royal Perth Hospital and Perth Children's Hospital Western Australia. Performed over 800 vitrectomy surgeries. Lead Research Scientist LEI's Ocular Tissue **Engineering Laboratory** 

**Dr Mark Pennesi** Scientific Ad. Board





Professor of Ophthalmology at Oregon Health & Science School of Medicine, PI & co-PI on numerous clinical trials and investigator for Antisense Oligonucleotide therapies

### The next 12 months are transformational for PYC



	Timeline				
Domain	Q3 22	Q4 22	Q1 23	Q2 23	
RP11	GLP tox studies	IND submission	Phase 1/2 study commences in RP11 patients to establish safety of VP-001 with secondary efficacy read-outs		
ADOA			Dose Range Finding (rabbits)	Pharmacokinetic studies (large animal)	
Pipeline	Additional program (outside the eye) added to the pipeline				
Implication	PYC becomes a multi-asset company demonstrating the potential of its platform technology beyond the eye as a target organ		PYC becomes a clinical-stage company with multiple assets heading towards clinical efficacy read-outs in high patient-impact settings (>\$1billion p.a. each¹)		

<sup>1</sup> Refer addendum

### Addendum



- 1. Advancing Human Genetics Research and Drug Discovery through Exome Sequencing of the UK Biobank. doi: <a href="https://doi.org/10.1101/2020.11.02.20222232">https://doi.org/10.1101/2020.11.02.20222232</a>
- 2. Sullivan LS, Bowne SJ, Seaman CR, Blanton SH, Lewis RA, Heckenlively JR, et al. Genomic rearrangements of the PRPF31 gene account for 2.5% of autosomal dominant retinitis pigmentosa. Invest Ophthalmol Vis Sci. 2006;47(10):4579-88.
- 3. Input assumptions include 2019 mean orphan drug pricing of US\$150,854 (EvaluatePharma: https://www.evaluate.com/sites/default/files/media/download-files/EvaluatePharma\_Orphan\_Drug\_Report\_2019.pdf) applying throughout the Western World and addressable patient populations exceeding 5,000 in each indication consistent with Sullivan et al. for Retinitis Pigmentosa type 11 (Sullivan LS, Bowne SJ, Seaman CR, Blanton SH, Lewis RA, Heckenlively JR, et al. Genomic rearrangements of the PRPF31 gene account for 2.5% of autosomal dominant retinitis pigmentosa. Invest Ophthalmol Vis Sci. 2006;47(10):4579-88) and Yu-Wai-Man et al. for Autosomal Dominant Optic Atrophy (P. Yu-Wai-Man, P. G. Griffiths, A. Burke, P. W. Sellar, M. P. Clarke, L. Gnanaraj, et al. Ophthalmology. 2010;117(8):1538-46 doi: 10.1016/j.ophtha.2009.12.038)
- 4. P. Yu-Wai-Man, P. G. Griffiths, A. Burke, P. W. Sellar, M. P. Clarke, L. Gnanaraj, et al. Ophthalmology. 2010;117(8):1538-46 doi: 10.1016/j.ophtha.2009.12.038
- 5. Amati-Bonneau, P. et al. OPA1-associated disorders: phenotypes and pathophysiology. The international journal of biochemistry & cell biology, 2009;41(10), 1855–1865. doi: 10.1016/j.biocel.2009.04.012





# Thank you