

1 August 2022

ASX ANNOUNCEMENT (ASX:TGM)

QUARTERLY REPORT

1 April 2022 to 30 June 2022

Theta Gold Mines Limited ("**Theta Gold"** or "Company") (ASX: TGM | OTC: TGMGF) is pleased to report on its activities for the period from 1 April 2022 to 30 June 2022.

HIGHLIGHTS

DURING THE JUNE 2022 QUARTER:

• At the end of June 2022, the TGME Underground Definitive Feasibility Study (DFS) was close to completion undergoing final internal and external reviews and approvals and was subsequently released on 27 July 2022¹, after quarter end.

Key features of Feasibility Study (FS) include:

TGME Feasibility Study delivers 1.24Moz contained gold, underpinning an initial 12.9year mine life.

Strong financial return (based on LOM Plan), including (at a gold price of A\$2,189/oz, with first production targeted for 2024², including:

- Undiscounted free cash flows of US\$508m, (A\$678m), pre-tax US\$717, (A\$956m);
- NPV (at a 10% discount rate) of US\$219m, (A\$292m), pre-tax US\$324m, (A\$432m);
- Capital payback period of 31 months;
- Pre-tax IRR of 65%;
- Combined Underground Projects have an AISC of US\$834/oz, (A\$1,112/oz); and
- Peak Capital requirement is US\$77m, (A\$103m), total capital requirements US\$174m, (A\$232m).
- Front-End Engineering Design (FEED) of the TGME gold plant was completed, forming an important input towards the finalisation of the Definitive Feasibility Study (DFS) of the TGME underground project³.

www.thetagoldmines.com

¹ Refer to ASX release dated 27 July 2022 titled "Theta's TGME Project FS confirms NPV10% of A\$432 Million at US\$1,642 / Oz Gold Price".

² First gold production will be subject to securing financing and permitting approvals.

³ Refer to ASX release dated 20 June 2022 titled "TGME Gold Project Update"

Theta Gold Mines Limited ABN 30 131 758 177

Suite 80, Level 35 (Servcorp), International Tower One, 100 Barangaroo Avenue, Sydney NSW 2000 Tel: +61 2 8046 7584 Email: <u>info@thetagoldmines.com</u>

- The Final Environmental Impact Assessment Report and Environmental Management Programme (EIA/EMPr) were submitted to the Department of Mineral Resources and Energy (DMRE) and the final technical documents for the integrated water use license application to the Department of Water and Sanitation (DWS) for final decision.
- The outcome of the decisions from the DMRE and DWS on the applications for MR 83 are expected in Q4 of 2022, followed by a 90-day review period.
- An application for an Atmospheric Emissions License was submitted to the Department of Forestry, Fisheries, and the Environment. The application is currently available for public comments for a 30-day period that will end on 10 August 2022. A final decision on the application is expected by the end of Q3 of 2022.
- The Frankfort Mine Water Use License application registered with the Department of Water and Sanitation ('DWS') final decision expected in Q3 of 2022.
- A positive decision from DWS will mean Frankfort Mine is fully permitted.
- TGM completed a capital raise of A\$1.4 million (before costs) through a private placement, from a majority of existing institutional, professional and sophisticated investors during the June 2022 quarter.
- The Company entered into an agreement to extend the maturity date for the outstanding A\$6 million Secured Bond Facility (Secured Bond) it currently holds with 2Invest AG and its associates for a further 12 months.

POST JUNE 2022 QUARTER UPDATE:

- TGME Underground Feasibility Study (FS) released underpinning a 12.9-year mine life with a NPV(10%) of A\$432m (pre-tax).⁴
- TGM remains in advanced discussions with Financial Institutions to complete a capital raising through the issue of New Shares . Final terms of the issue are expected to be announced shortly.

Theta Chairman Mr Bill Guy stated: "The definative feasibility study (DFS) was completed and released at the end of July 2022 and marks a trumendous achievement for the Company. The Company has been able to demonstrate that it has a project that can deliver low-cost, sustainable mining from a 12.9-years of mine life from the first 4 mines of the TGME Underground Gold Project. The first phase which includes Beta, Rietfontein, CDM and Frankfurt mines, gives us access of up to 1.24Moz's of contained gold creating robust returns to investors along with prosperity and economic benefits to the surrounding regions of the mine"

OPERATIONS AND DEVELOPMENT UPDATE SUMMARY

Feasibility Study for the TGME Underground Gold Mine Project

The Feasiblity Study ('FS') for the TGME Underground Gold Mine Project was delivered on 27 July 2022, confirming Theta Gold's potential to be a significant near-term, high-margin gold production project, with opportunities for future growth. Based on the FS results, the Project will

⁴ NPV of A\$432m (pre-tax), under the Base Case results released to the ASX on 27 July 2022.

provide robust, financial returns from a long-life, large underground mining operation, for a modest capital investment given the scale of operations envisaged.

The TGME Project LOM will initially comprise a 12.9-year mining operation starting in Q1, 2023⁵ and delivering Life-of-Mine (LOM) production of 1.24Moz's of contained gold. The estimated peak development capital ("CAPEX") is A\$103 million, with the Project forecast to generate a pre-tax NPV_{10%} of A\$432 million and pre-tax internal Rate of Return (IRR) of 65% at a forecast average gold price of A\$2,189 / oz. Based on these metrics, the Project has a projected capital payback period of 31 months.

The FS paves the way for a Final Investment Decision ('FID') by the Theta Gold Board in respect to debt funding negotiations and on-going discussions with Financiers to respect to full debt or partial debt and equity funding options. Theta Gold has appointed debt funding advisors to assist it through this important process and will provide updates in due course.

Description	Units	Base Case	Reserve Plan
Project Start Date	Qtr/Year-yyyy	Q1 2023	Q1 2023
Commercial Production Start Date	Qtr/Year-yyyy	Q2 2024	Q2 2024
Production build up period	Months	14	14
Life of mine	years	12.9	7.3
Underground ore mined (LOM)	Mt	6.46	2.85
Mined Grade	g/t	5.95	6.09
Gold Mined (LOM)	Moz	1.24	0.56
Production Rate	Kt/a	540	540
Production Rate	Kt/m	45	45
Grind size	μ	106	106
Gold recovered (average LOM)	%	87	87
Gold recovered (LOM)	Moz	1.08	0.49

Table 1: Key Project Metrics

Project economics below shows the sensivities to the various gold price estimates and demonstrates the robust financial returns of the Project.

⁵ Start time will be dependent on securing necessary funding and permitting approvals.

Project Economics at gold price	Unit	Forecast (USD1,642/ oz Avg)	USD1,500/ oz	USD1,600/ oz	USD1,800/ oz	USD2,000/ oz	USD2,200/ oz
NPV @ 10% (real) Pre-tax	AUDm	432	339	405	536	669	802
NPV @ 10% (real) Post- tax	AUDm	292	232	274	359	447	533
IRR (%) Pre-tax	%	65%	57%	64%	77%	90%	102%
IRR (%) Post-tax	%	57%	50%	56%	67%	78%	87%
AISC	AUD/oz	1,112	1,096	1,107	1,129	1,149	1,167
EBITDA annual average	AUDm	92	77	87	107	128	148
EBIT annual average	AUDm	80	66	76	96	116	136
Free Cash Flow (Pre-tax)	AUDm	956	768	897	1,158	1,421	1,686
Free Cash Flow (Post-tax)	AUDm	678	550	638	814	996	1,175
Development Capital – Peak Funding	AUDm	102	102	102	102	102	102
Capital Sustaining	AUDm	49	49	49	49	49	49
Payback post-tax	Months	31	33	31	28	25	24
Capital Efficiency (Pre-Tax NPV/Dev Capital	%	422%	332%	395%	524%	653%	783%
Capital Efficiency (Post- Tax NPV/Dev Capital	%	285%	226%	268%	351%	437%	521%

Table 2: Project Economics at Various Gold Prices – Base Case (AUD)

NOTES:

1. Converted to AUD from USD using AUD:USD exchange rate of 1.333.

2. Due to rounding, numbers presented throughout this document may not add up precisely to the totals, provided and percentages may not precisely reflect the absolute figures.

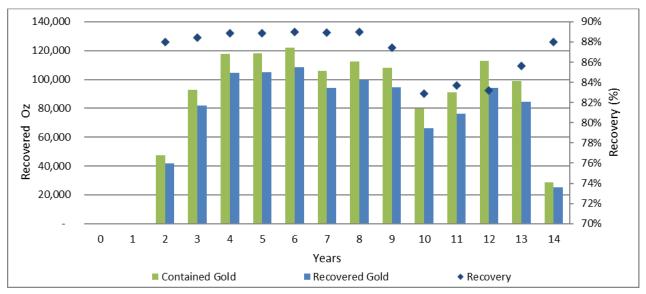


Figure 1: Annual Gold Production – Base Case

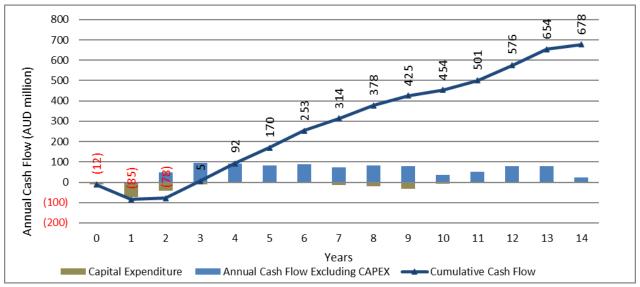


Figure 2: Annual and Cumulative Cash Flow (Post-Tax) – Base Case (AUD)

NOTES:-

1. Forecast Prices averaging USD1,642/oz over LOM.

2. Converted to AUD from USD at exchange rate of 1.333 AUD:USD.

The TGM Underground Project aims to restart historical underground gold mines located in a historically prolific gold mining region in the Mpumalanga Province of South Africa. The Project Areas are centred on the town of Pilgrims Rest, some 370 km due northeast of Johannesburg, and ownership has always been vested in TGM or its partners.

The Project targets the Beta (including the Beta North, Beta Central and Beta South sections), Rietfontein, Frankfort and Clewer-Dukes Hill-Morgenzon ("CDM") Mines. A significant amount of gold resources remain underground which were not mined historically due to technological limitations, or limiting ore characteristics.

Beta is scheduled as the first operation to commence production, followed by Rietfontein, and finally CDM and Frankfort simultaneously. In comparison to CDM and Frankfort, Beta and Rietfontein are higher-grade mines.

A metallurgical plant, which acts as the central processing plant for all the historical operations, is situated in close proximity with a maximum distance to operations of ~40km. A new facility will be established on this footprint and will treat all the ore from the underground operations.

Two scheduling strategies have been investigated in the FS. The Base Case considers a life of mine ("LOM") plan targeting the total Mineral Resources (Measured, Indicated and Inferred). The Ore Reserve Plan considers a LOM plan targeting only Measured and Indicated Mineral Resources.

This FS demonstrates the ability to achieve optimised cash flows by scheduling production from the operations. The mine designs and associated costs per operational element feed into a combined operations financial model. The Ore Reserve Plan supports the declaration of compliant JORC Code 2012 Ore Reserves.

TGME Underground Gold Mine Development

As part of the preparation for the installation of the first phase new gold plant, TGME had appointed the services of Jet Demolition to remove the redundant plant equipment. The process started in the 2nd week of January 2022. Specialised equipment is utilised for demolition, after which it is reduced in size and made ready for transport to scrap merchants. The project to remove the old plant is now complete⁶.

Met63 was contracted to do a detailed design and costing of a processing plant designed for a feed capacity of 45 ktpm which is equivalent to 67 tph at 92% availability. A flow schematic is shown in Figure 3.

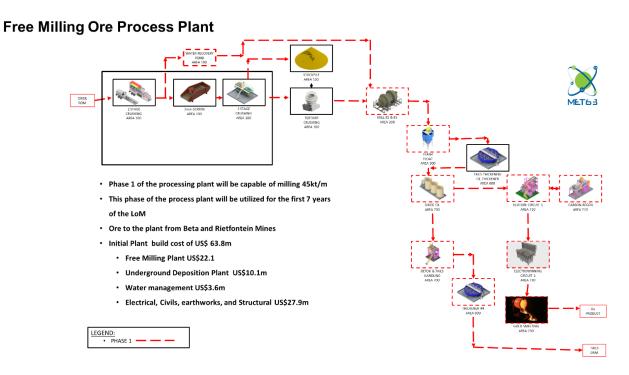


Figure 3: Process Flow Schematic Phase 1

The feasibility study has been split into three phases, allowing for various processing scenarios aligned with the mining development program. The design of each phase is based on a stand-alone processing facility aligned with the mining plan of the ore body.

• *Phase 1 – Carbon-in-Leach Plant (*Free milling ore is process for the first 7 Years figure 23).

The design and costing of a 45 ktpm oxide ore processing plant including crushing, milling, CIL and elution with doré produced on site. Testwork undertaken on various "free-milling" ores has indicated high undissolved gold losses, indicating the presence of small amounts of sulphidic constituents.

This was particularly evident when completing standard cyanidation bottle roll trials on Dukes and Morgenzon samples. Subsequent additional testwork supports this. As a result, the Phase 1 circuit will include a flash flotation stage, post milling to remove

⁶ Ref to ASX release dated 4 March 2022 titled "DFS Update and High-Grade Ore Sweeped from New Historical Mines".

sulphide associated material before conventional cyanidation. This flotation mass pull will join the concentrator product from Phase 2.

• Phase 2 – Gold Concentrator Plant

The design and cost of a 20 ktpm concentrating plant including crushing, milling, DMS and flotation. The final products consist of a combined carbon and sulphide flotation concentrate. The carbon flotation concentrate being processed through the CIL 3 plant and the sulphide flotation concentrate is processed through the CIL 1 plant.

• Phase 3 – Oxidative Leaching of Sulphide Concentrate

The Phase 3 plant includes a 45 ktpm Leach-ox process plant that was designed and costed, including crushing, milling and carbon/sulphide flotation. The phase 3 plant consists of both the gold concentrator plant as well as the CIL plant as described in Phase 1 and Phase 2. The carbon flotation concentrate processed in a dedicated CIL circuit (CIL 3), sulphide flotation concentrate oxidised under atmospheric conditions with liquid oxygen injection and high shear reactors. Oxidised product to be treated in a separate batch CIL process (CIL 1) with the tails treated in a large CIL (CIL 2), that also processes the flotation tails as well as "free-milling" ore feed. This option allows for all recovered gold to be produced as doré on-site with no concentrate produced.

Although there are some shared infrastructure and processing equipment between the phases, for the purposes of this FS the phase One plant will be constructed first to treat CDM, Rietfontein and Beta ore with phase three being constructed at a later stage before mining of Frankfort ore commences.

The plant will be developed by an Engineering, Procurement and Construction (EPC) contractor. The Company will run a tender process to evaluate contracts for the construction and upgrade of existing infrastructure including detailed engineering for the plant, procurement, fabrication and delivery to site of plant, equipment and materials and construction of the process plant facilities.

Project Finance

Theta Gold has engaged with debt funding advisors to assist in negotiations for the required Capital requirements of the A\$103 million peak capital. The Company is expected to complete negotiations with debt financing in the coming months.

Project Permits and Approvals

The Company announced in July 2022⁷ that the final Environmental Impact Assessment Report and Environmental Management Programme (EIA/EMPr) have been submitted to the Department of Mineral Resources and Energy (DMRE) and the final technical documents for the

⁷ Ref to ASX release dated 18 July 2022 titled "Permitting Update TGME Underground Gold Mine"

integrated water use license application to the Department of Water and Sanitation (DWS) for final decision.

The outcome of the decisions from the DMRE and DWS on the applications are expected in Q4 of 2022 with an additional 90-day review and objection period. A positive decision from the Competent Authorities will enable the Company to commence with its MR83 underground project.

Over 20 studies have been completed as part of the Environmental Impact Assessment (EIA) process. The findings from the EIA/EMPr and specialist studies have not identified any fatal flaw, unaddressed objection, or significantly high impact ratings. The requisite mitigation measures are all imminently feasible and this should give all interested and affected parties the confidence that the impacts of our proposed activities will not threaten the environment.

A comprehensive stakeholder engagement process was undertaken before the submission of the applications. A very successful open day was held in Pilgrims Rest on 28 May 2022. Feedback from the open day was very positive and the community is very excited about the job opportunities and economic upliftment that will be created by the project. With the good turnout at the open day and various other stakeholder meetings it can be concluded that the procedural requirement to consult during the EIA phase is satisfied.

An application for an Atmospheric Emissions License was also submitted to the Department of Forestry, Fisheries and the Environment during June 2022. The application is currently available for public comments for a 30-day period that will end on 10 August 2022. A final decision on the application is expected by the end of Q3 of 2022. This license will allow the operation of the processing plant.

It has been advised that the Department of Forestry, Fisheries and the Environment ("DFFE") is currently conducting interdepartmental consultations on the Company's request for Ministerial conditions for continued mining in certain sections of Morgenzon Forest Nature Reserve ("FNR") that was declared in October 2021.

The Company is confident that it can successfully implement its mining operations to better protect the strategic water source and biodiversity area. It is of great concern to the local community and downstream farmers that environmental degradation is accelerating in this catchment area. A positive resonse on the request to the Minister will therefore be welcomed by stakeholders in the light of current challenges in the catchment, the manageable environmental impacts from the proposed MR83 underground project, and the significant value offering of the proposed Ecological Compansation Programme to support DFFE's wider environmental, social and governance ("ESG") objectives in the region.

Gold Plant Front-End Engineering Design (Feed) Complete

Front-End Engineering Design (FEED) of the TGME gold plant has been completed, forming an important input towards the finalisation of the Feasibility Study (FS) of the TGME underground project.

Theta Gold provide an update on the MR 83 gold processing plant advising that it had appointed MET63, which specialises in the design and construction of advanced modular processing plants,

to undertake and complete the plant design, based on a thorough metallurgical testwork program, and with multi-tier internal and independent oversight.

Key Features of the Gold Process Plant:

- The new gold process plant is designed to have a milling capacity of 540,000 tons per annum. The plant design consists of two individual processing streams, capable of processing free-milling and sulphide ore separately.
- The new gold processing plant is designed to fit into the current plant footprint which forms part of the Mining Right MR83, therefore no additional environmental permitting will be required.
- The new processing plant components include three-stage crushing, milling, reagent, flotation, CIL, elution, and gold room sections as indicated in figure 4 & 5.
- The gold plant will produce dore gold bars.
- Engineering and costing have been completed to the required level of accuracy for the DFS.
- The completed design includes water and power reticulation with the scope to increase the capacity with modular units for future plant expansions, consistent with the Company's strategy to reach its gold production target of 160koz/a within five years.
- The latest proven available automation technologies were incorporated into the gold processing plant design which will reduce labour requirements and enhance productivity levels.
- The tailings disposal will be onto the existing tailings storage facility located some 150m from the plant.
- Some existing plant infrastructures were incorporated into the new gold processing plant.

A 3D rendering of the processing plant is illustrated in Figure 4

Figure 4: 3D Plant Rendering Final design Phase 1-3.



Figure 5: New TGME Plant Layout

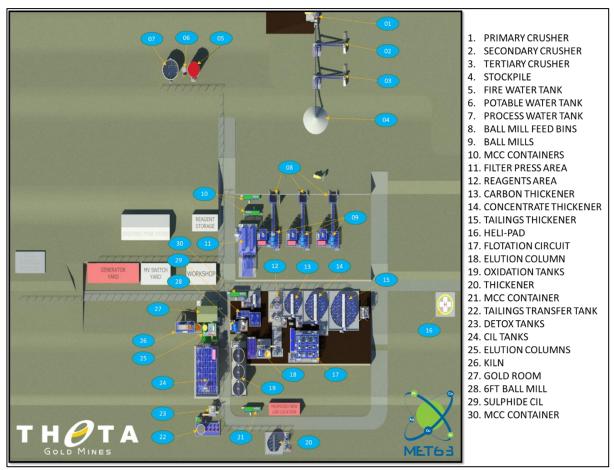


Figure 6: Existing Plant Drone View (post demolition of old sections)



Changes to the Senior Management Team

The Company advised recently that it will be making changes to the management and corporate structure as it prepares to bring the TGME Underground Gold Project into development, construction and production. The Company also announced that its in-country CEO was no long with the Company and that role will be restructured in coming months.

This may include further changes to its Senior Management team and additions as well as changes to its board make-up. Theta Gold recognises that its important to have member with the necessary experience and expertise to bring this trumentous project on-line in the most efficient and effective manner.

CORPORATE UPDATE SUMMARY

Completion of Capital Riase via a Private Placement

On 4 May 2022⁸, TGM announced it had completed a capital raise of \$1.4 million (before costs) through a private placement from a majority of existing institutional, professional and sophisticated investors.

The Company issued 12,350,000 new TGM Ordinary Shares at the issue price of A\$0.12⁹ cents per share, using the Company's existing placement capacity pursuant to Listing Rule 7.1.

⁸ Ref to ASX Release dated 4 May 2022 titled "Funds Raised to Support TGME Underground Gold Mine Project"
⁹ Shares issue price of \$0.12 cents has been calculated on the 10 day VWAP just prior to completion of the capital raising.

Use of funds raised from the share placement as follows:

- a) Project expenditure including permitting, underground trial mining and completion Definitive Feasibility Study ('DFS');
- b) Progress towards Environmental Impact Assessment ('EIA') and Environmental Management Program ('EMPr'); and
- c) General working capital and corporate overheads.

Option to Extend Secured Bond Facility for a further 12 months

On the 13 May 2022¹⁰, the Company announced it has entered into an agreement to extend the maturity date for the outstanding A\$6 million Secured Bond Facility **(Secured Bond)**¹¹ it currently holds with 2Invest AG and its associates for a further 12 months, if required.

The maturity date and repayment of the A\$6 million Secured Bond is currently 23 January 2023 which may be extended for a further 12 months to 23 January 2024, at the discretion of the Board.

All other existing terms and conditions of the Secured Bond remain unchanged.

As part of the agreement, the Company issued 15 million¹² unlisted Series C Options to 2Invest AG with an exercise price of \$0.17 and expiry date on or before the 16 January 2024. Unlisted options will be issued pursuant to the Company's existing capacity under Listing Rule 7.1.

Cash Position and Funding

As at 30 June 2022, the Group had US\$21,000 in cash.

TGM is currently finalising the terms of a capital raising with the issues of New Shares to professional and sophisticated investors including existing shareholders. The funding transaction is expected to be completed shortly with final terms and pricing to be announced to the market.

As announced on 25 March 2021, the Company entered into an At-The-Market Subscription Deed ("ATM") with Acuity Capital. The ATM provides the Company with up to AU\$15 million of standby equity capital with the expiry of the ATM being 31 July 2023. There are no requirements on the Company to utilise the ATM and the Company may terminate the ATM at any time, without cost or penalty. As security for the ATM, the Company has issued 24 million Theta Gold shares to be held by Acuity Capital. As of the date of this report, this position remains unchanged.

¹⁰ Refer to ASX Release dated, 13 May 2022 titled "Option to Extend Bond Facility Maturity Date and Issue of New Call Options"

¹¹ Refer to ASX Release dated, 30 July 2021 titled "Over \$10m New Funding Package Secured, Led by German Investors to Accelerate the TGME Gold Project Development"

¹² Refer to Notification to issue un-quoted securities dated, 16 May 2022.

In accordance with ASX Listing Rules 5.3.1 and 5.3.2, the Company provides the following summary of expenditure incurred during the Quarter:

Mining exploration costs (incl exploration labour)	US	\$406,734
Mining Production and Development Costs (incl trial mining)	US	\$117,690
Licence to Operate Costs	US	\$230,364
Total	US	\$754,788

The Company's Quarterly Appendix 5B reported US\$181,000 payments to related parties and their associates; as noted on the Appendix 5B this payment was for directors fees and consulting fees (includes payments relating to current and prior quarters).

Capital Structure

The current capital structure of the Company is as follows:

	Number
Fully paid ordinary shares (ASX: TGM OTC: TGMGF)	550,227,337
Unlisted options, performance rights and bonds (see "Annexure C")	66,431,433

The Company issued 12,350,000 new shares during the quarter relating to the completion of a private placement and issued 15,000,000 unlisted options to 2InvestAG as part of negoitations to extend the secured bond for a further 12 months.

The market capitalisation of TGM was US\$23¹³ million (AU\$33 million) as at 30 June 2022.

This announcement was authorised for release by the Board of Directors.

For more information, please visit <u>www.thetagoldmines.com</u> or contact:

Bill Guy, Chairman Theta Gold Mines Limited T: +61 2 8046 7584 billg@thetagoldmines.com

Investor Relations Australia: Ben Jarvis, Six Degrees Investor Relations: +61 (0) 431 271 538



https://twitter.com/ThetaGoldMines

https://www.linkedin.com/company/thetagoldmines/

¹³ Calculated as 550,227,337 fully-paid ordinary shares on issue at the closing price of AU\$0.06 cents per share as at 30 June 2022 converted at the RBA exchange rate of AUD:USD of 0.6889.

Competent Persons Statement

Mineral Resources and Ore Reserves

The information in this report relating to mineral resources and ore reserves is based on, and fairly reflects, the information and supporting documentation compiled by Mr Uwe Engelmann (BSc (Zoo. & Bot.), BSc Hons (Geol.), Pr.Sci.Nat. No. 400058/08, MGSSA), a director of Minxcon (Pty) Ltd and a member of the South African Council for Natural Scientific Professions and Mr Daniel van Heerden (B.Ing (Mining M.Com (Business Management), member of Engineering Council of South Africa (Pr.Eng. Reg. No. 20050318)), a director of Minxcon (Pty) Ltd and a fellow of the South African Institute of Mining and Metallurgy (FSAIMM Reg. No. 37309).

Metallurgical results

The information in this report relating to exploration results is based on, and fairly reflects, the information and supporting documentation compiled by Mr Phil Bentley (MSc (Geol), MSc (MinEx), Pr.Sci.Nat. No. 400208/05, FGSSA), a consultant to the Company and a member of the South African Council for Natural Scientific Professions.

The original reports titled "Theta Gold Increases Mineral Resource to over 6Moz" dated 16 May 2019, "Optimised Mine Schedule for Theta Open Pit Starter Project Delivers Significant Improvements" dated 20 April 2020, "Excellent Bulk Metallurgical Results Provides Confidence For Underground PFS" and "Initial Maiden Underground Mining Reserve 419,000 oz Gold" dated 8 April 2021 were released to the Australian Securities Exchange (ASX) on those dates. The Company confirms that:

- it is not aware of any new information or data that materially affects the information included in the ASX announcements; and
- all material assumptions and technical parameters underpinning the estimates in the ASX announcements continue to apply and have not materially changed.

ABOUT THETA GOLD MINES LIMITED

Theta Gold Mines Limited (ASX: TGM | OTC: TGMGF) is a gold mining development company that holds a range of prospective gold assets in a world-renowned South African gold mining region. These assets include several surface and near-surface high-grade gold projects which provide cost advantages relative to other gold producers in the region.

Theta Gold's core project is located next to the historical gold mining town of Pilgrim's Rest, in Mpumalanga Province, some 370km northeast of Johannesburg by road or 95km north of Nelspruit (Capital City of Mpumalanga Province). Following small scale production from 2011 – 2015, the Company is currently focussing on the construction of a new gold processing plant within its approved footprint at the TGME plant, and for the processing of the Theta Open Pit oxide gold ore. Nearby surface and underground mines and prospects are being evaluated.

The Company aims to build a solid production platform to over 160 kozpa based primarily around shallow, open-cut or adit-entry hard rock mining sources. Theta Gold has access to over 43 historical mines and prospect areas that can be accessed and explored, with over 6.7Moz of historical production recorded.

Theta Gold holds 100% issued capital of its South African subsidiary, Theta Gold SA (Pty) Ltd ("SGSA"). SGSA holds a 74% shareholding in both Transvaal Gold Mining Estates Limited ("TGME") and Sabie Mines (Pty) Ltd ("Sabie Mines"). The balance of shareholding is held by Black Economic Empowerment ("BEE") entities. The BEE shareholding in TGME and Sabie Mines is comprised of a combination of local community trusts, an employee trust and a strategic entrepreneurial partner.



DISCLAIMER

This announcement has been prepared by and issued by Theta Gold Mines Limited to assist in informing interested parties about the Company and should not be considered as an offer or invitation to subscribe for or purchase any securities in the Company or as an inducement to make an offer or invitation with respect to those securities. No agreement to subscribe for securities in the Company will be entered into on the basis of this announcement.

This announcement may contain forward looking statements. Whilst Theta Gold has no reason to believe that any such statements and projections are either false, misleading or incorrect, it does not warrant or guarantee such statements. Nothing contained in this announcement constitutes investment, legal, tax or other advice. This overview of Theta Gold does not purport to be all inclusive or to contain all information which its recipients may require in order to make an informed assessment of the Company's prospects. Before making an investment decision, you should consult your professional adviser, and perform your own analysis prior to making any investment decision. To the maximum extent permitted by law, the Company makes no representation and gives no assurance, guarantee or warranty, express or implied, as to, and take no responsibility and assume no liability for, the authenticity, validity, accuracy, suitability or completeness of, or any errors in or omissions, from any information, statement or opinion contained in this announcement. This announcement contains information, ideas and analysis which are proprietary to Theta Gold.

FORWARD LOOKING AND CAUTIONARY STATEMENTS

This announcement may refer to the intention of Theta Gold regarding estimates or future events which could be considered forward looking statements. Forward looking statements are typically preceded by words such as "Forecast", "Planned", "Expected", "Intends", "Potential", "Conceptual", "Believes", "Anticipates", "Predicted", "Estimated" or similar expressions. Forward looking statements, opinions and estimates included in this announcement are based on assumptions and contingencies which are subject to change without notice, and may be influenced by such factors as funding availability, market-related forces (commodity prices, exchange rates, stock market indices and the like) and political or economic events (including government or community issues, global or systemic events). Forward looking statements are provided as a general reflection of the intention of the Company as at the date of release of the document, however are subject to change without notice, and at any time. Future events are subject to risks and uncertainties, and as such results, performance and achievements may in fact differ from those referred to in this announcement. Mining, by its nature, and related activities including mineral exploration, are subject to a large number of variables and risks, many of which cannot be adequately addressed, or be expected to be assessed, in this document. Work contained within or referenced in this report may contain incorrect statements, errors, miscalculations, omissions and other mistakes. For this reason, any conclusions, inferences, judgments, opinions, recommendations or other interpretations either contained in this announcement, or referencing this announcement, cannot be relied upon. There can be no assurance that future results or events will be consistent with any such opinions, forecasts or estimates. The Company believes it has a reasonable basis for making the forward looking statements contained in this document, with respect to any production targets, resource statements or financial estimates, however further work to define Mineral Resources or Reserves, technical studies including feasibilities, and related investigations are required prior to commencement of mining. No liability is accepted for any loss, cost or damage suffered or incurred by the reliance on the sufficiency or completeness of the information, opinions or beliefs contained in this announcement.

The Feasibility Study referred to in this announcement is based on technical and economic assessments to support the estimation of Ore Reserves. There is no assurance that the intended development referred to will proceed as described, and will rely on access to future funding to implement. Theta Gold believes it has reasonable grounds the results of the Feasibility Study. At this stage there is no guarantee that funding will be available, and investors are to be aware of any potential dilution of existing issued capital. The production targets and forward looking statements referred to are based on information available to the Company at the time of release, and should not be solely relied upon by investors when making investment decisions. Theta Gold cautions that mining and exploration are high risk, and subject to change based on new information or interpretation, commodity prices or foreign exchange rates. Actual results may differ materially from the results or production targets contained in this release. Further evaluation is required prior to a decision to conduct mining being made. The estimated Mineral Resources quoted in this release have been prepared by Competent Persons as required under the JORC Code (2012). Material assumptions and other important information are contained in this release.

ANNEXURE A

Mineral Resource and Mining Reserves

Operation	Grade	Tonnes	Au Cont	ent
	g/t	kt	kg	koz
Beta	6.51	1,662	10,822	347.94
Frankfort	4.13	319	1,317	42.33
CDM	2.31	385	889	28.58
Open Pit (MR83)	2.74	2,164	4,996	160.61
Total	3.98	4,530	18,023	579.46

Table 2: Combined Underground and Open Pit Ore Reserves as at 1 February 2021

Notes:

1. The information pertaining to the Ore Reserve estimation is detailed in the notes of the Ore Reserve tabulation for the individual operations.

Table 3: Combined Miner	al Resource as at 1 February 2021
-------------------------	-----------------------------------

Resource			Combined Min	eral Resource		
Classification	Type of Operation	Tonnage	Gold Grade	Gold C	ontent	
		Mt	g/t	Kg	koz	
	Underground	0.091	5.37	489	15.7	
Measured	Open pit					
	Tailings					
Total Measured		0.091	5.37	489	15.7	
	Underground	4.774	6.21	29 661	953.7	
Indicated	Open Pit	8.109	2.14	17 364	558.2	
	Tailings	5.244	0.83	4 373	140.6	
Total Indicated		18.128	2.84	51 398	1652.5	
	Underground	21.452	5.22	111 880	3597.0	
lus forma d	Open pit	4.907	5.11	25 057	805.6	
Inferred	Tailings	0.023	0.57	13	0.4	
	Rock Dump	0.885	1.20	1 059	34.0	
Total Inferred		27.267	5.06	138 009	4 437.0	
Grand Total		45.485	4.17	189 896	6 105.2	

Notes:

- 2. Gold price used for the cut-off calculations is USD1,500/oz.
- 3. UG Mineral Resources are reported at a cut-off of 160 cm.g/t, open pit at 0.5 g/t and 0.35 g/t, tailings and rock dumps at 0.35 g/t.
- 4. Fault losses of 5% for Measured and Indicated, 10% for Inferred Mineral Resources.
- 5. Mineral Resources are stated as inclusive of Ore Reserves.
- 6. Mineral Resources are reported as total Mineral Resources and are not attributed.

Table 4: Beta Underground Ore Reserve as at 1 February 2021

Ore Recerve Category	Grade	Tonnes	Au Cont	ent
Ore Reserve Category	g/t	kt	kg	koz
Probable	6.51	1,662	10,822	347.94
Total	6.51	1,662	10,822	347.94

Notes:

7. An Ore Reserve cut-off of 170 cm.g/t has been applied.

8. A gold price of USD 1,465 / oz and exchange rate of 16 ZAR / USD was used for the cut-off calculation.

9. Ore Reserves are reported as total Mineral Reserves and are not attributed.

^{1.} Columns may not add up due to rounding.

Table 5: Frankfort Underground Ore Reserve as at 1 February 2021

Ore Becerive Cetegory	Grade	Tonnes	Au Cont	ent
Ore Reserve Category	g/t	kt	kg	koz
Proved	4.24	60	254	8.16
Probable	4.11	259	1,063	34.16
Total	4.13	319	1,317	42.33

Notes:

1. An Ore Reserve cut-off of 150 cm.g/t has been applied.

2. A gold price of USD 1,465 / oz and exchange rate of 16 ZAR / USD was used for the cut-off calculation.

3. Ore Reserves are reported as total Ore Reserves and are not attributed.

Table 6. CDA	Inderground	Ora Pasarva	as at 1	February 2021
TUDIE D. CDN	1 Under ground	Ore Reserve	us ut i	rebiuuiy 2021

Ore Reserve Category	Grade	Tonnes	Au Content		
Ore Reserve Calegory	g/t	kt	kg	koz	
Probable	2.31	385	889	28.58	
Total	2.31	385	889	28.58	

Notes:

An Ore Reserve cut-off of 121 cm.g/t has been applied. 1.

2. A gold price of USD 1,465 / oz and exchange rate of 16 ZAR / USD was used for the cut-off calculation.

Ore Reserves are reported as total Ore Reserves and are not attributed. 3.

Table 7: Ore Reserves for the Open pit Operations as at 1 February 2021

Ore Reserve Category	Pit	Grade	Reef Tonnes	Au Con	tent
in LoM Plan	РК	g/t	kt	kg	koz
Probable	Browns Hill	2.61	279	728	23
Probable	lota	2.43	1,490	3,628	117
Probable	Theta Hill	1.62	395	640	21
Total		2.31	2,164	4,996	161

Notes:

An Ore Reserve cut – off of 0.4 g/t was applied. 1.

2. A gold price of USD 1,300 / oz was used for the cut - off calculation.

3. Ore Reserves are reported as total Ore Reserves and are not attributed.

Resource Classification	Open Pit Mine	Reef	Reef Grade	Reef Width	Content	Reef Tonnes	Au Conte	ent
Classification			g/t	cm	cmgt	Mt	Kg	koz
	Theta & Browns Hill	Shale	1.02	200	204	0.397	404	13.0
	Theta & Browns Hill	Bevett's	1.08	223	241	0.856	925	29.7
	Theta & Browns Hill	Upper Theta	2.41	100	241	0.651	1 571	50.5
	Theta & Browns Hill	Lower Theta	3.79	100	379	0.839	3 178	102.2
Indicated	Theta & Browns Hill	Beta	2.51	100	251	0.373	938	30.1
	Columbia Hill	Bevett's	2.98	114	340	0.108	323	10.4
	Columbia Hill	Upper Rho	2.33	402	937	0.897	2 090	67.2
	Columbia Hill	Lower Rho	2.51	520	1306	0.981	2 464	79.2
	Columbia Hill	Upper Theta	1.06	114	121	0.163	173	5.6
Total Indicated	Total Indicated			258	591	5.267	12 066	387.9

Table 7: Total Theta Project - Mineral Resources, 1 February 2021

Resource Classification	Open Pit Mine	Reef	Reef Grade	Reef Width	Content	Reef Tonnes	Au Conte	ent
Classification			g/t	cm	cmgt	Mt	Kg	koz
Inferred	Theta & Browns Hill	Shale	1.12	215	240	0.600	668	21.5
	Theta & Browns Hill	Bevett's	1.17	217	254	0.451	528	17.0
	Theta & Browns Hill	Upper Theta	1.86	100	186	0.948	1 762	56.6

	Theta & Browns Hill	Lower Theta	8.06	100	806	1.384	11 153	358.6
	Theta & Browns Hill	Beta	2.17	100	217	0.778	1 686	54.2
	Columbia Hill	Upper Rho	5.12	134	687	0.131	673	21.6
Total Inferred			3.84	129	497	4.292	16 470	529.5

Resource Classification	Open Pit Mine	Reef	Reef Grade	Reef Width	Content	Reef Tonnes	Au Cont	ent
Classification	g/		g/t	cm	cmgt	Mt	Kg	koz
Indicated	Total Theta Project	All	2.29	258	591	5.3	12 066	387.9
Inferred	Total Theta Project	All	3.84	129	497	4.3	16 470	529.5
Total Indicated and Inferred			2.99	200	598	9.6	28 535	917.4

Notes:

1. Theta Project (Theta Hill, Browns Hill and Iota) cut-off is 0.35 g/t;

2. The gold price used for the cut-off calculations is USD 1,500 / oz;

3. Geological losses applied are 10% for inferred and 5% for Indicated and Measured;

4. Theta Hill and Browns Hill - Upper Theta Reef, Lower Theta Reef and Beta Reef are diluted grades over 100cm;

5. Historical mine voids have been depleted from the Mineral Resource;

6. The inferred Mineral Resources have a high degree of uncertainty and it should not be assumed that all or a portion thereof will be converted to Ore Reserves;

7. Mineral Resources fall within the mining right 83MR and 341MR.

ANNEXURE B

Mining Rights and Applications for Mining Rights

MR No	Description	Farms	Effective Date	Expiry Date	Remarks
NORTHERN T	ENEMENTS (MR83,	MR330, MR340, MR341, MR10167)			
MR 83	Greater TGME	Portions 1, 2, 3, 4, 5 and the Remaining Extent of Frankfort 509KT, Krugers Hoop 527 KT, Portions 1, 2 and the Remaining Extent of Morgenzon 525 KT, Peach Tree 544 KT, Portions 18, 42, 43, 44 and Remaining Extent of Ponieskrans 543 KT and Portion 1 and the Remaining Extent of Van der Merwes Reef 526 KT	16-Oct-13	15-Oct-23	Amendment application pending to include open cut mining
MR 330	Beta Re- Development & Grootfontein Cluster	Portions 1, 2, 3 and the Remaining Extent of Grootfonteinberg 561 KT and Remaining Extent of Grootfontein 562 KT	Refer Note 1	Refer Note 1	Granted
MR 340	Hermansburg	Portion of the Remaining Extent of Hermansburg 495 KT	10-Jul-13	09-July-23	Granted
MR 341	PTD's	Portions 1 and 2 and a Portion of the Remainder Extent of Grootfontein 562KT	25-Sep-19	16-Feb-22	Granted
MR 10167	TGME	Desire 563KT, RE and Ptn 1, 2, 3, 12, 14, 15, 17, 18, 19, 20, 22 and 23 of Doornhoek 545KT, RE and Ptn 1, 2 and 3 Rotunda Greek 510KT, Vaalhoek 474KT, Buffelsfontein 452KT, RE and Ptn 1 of Willemsoord 476KT, Sacramento 492KT, Granite Hill 477KT, Blackhill 528KT, Manx 475KT, Klondyke 493KT, Hermansburg 495KT	Refer Note 1	Refer Note 1	Consolidation of Prospecting Rights 10255PR, 10404PR, 10254PR Granted
SOUTHERN T	ENEMENTS (MR198	, MR358, MR433, MR10161)			I
MR198	Elandsdrift Heap Leach Pad	Portions 1 and 2 of Elandsdrift 220 JT	18-Mar-08	17-Mar-09	Renewal submitted
MR 358	Rietfontein	Portion of the Remaining Extent and Portion 2 and 3 of the farm Spitskop 195 JT, Portion of Portion 16 of Waterval 168 JT and Portion of the Remaining Extent of Maliveld Vallei 192 JT	05-Jun-13	04-Jun-28	Amendment application pending to incorporate portions of Portions 1, 4 and 6 of the farm Rietfontein 193 JT
MR 433	Glynn's Lydenburg	Portion 5 of Grootfontein 196 JT and Remaining Extent of Olifantsgeraamte 198 JT	12-Nov-13	11-Nov-23	Granted
MR 10161	Sabie	Spitzkop 195JT, Ptns of the RE and Ptn 1 of Hendriksdal 216JT, Grootfontein 196JT, Waterval 168JT, Sheba 219JT, Vertroosting 218JT, Olifants Geraamte 198JT, Rietfontein 193JT	Refer Note 1	Refer Note 1	Consolidation of Prospecting Rights 10005PR, 660PR, 10252PR

Note 1: The period of grant of the mining right will be determined upon execution thereof. In the South African context, mining rights may be granted for up to 30 years and are renewable thereafter.

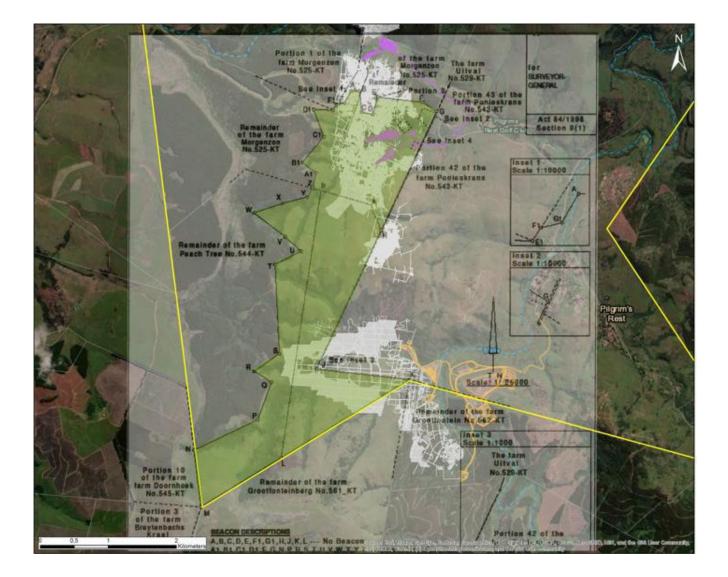
ANNEXURE C

Unlisted Options and Performance Rights

Number	Performance Hurdle/Vesting Date (if applicable)	Exercise Price	Expiry Date
OPTIONS			•
7,500,000	NA	\$0.275	31 Jul
			2023
18,571,433	NA	\$0.40	30 Sep
			2023
800,000	Options will vest on 1 October 2021	\$0.30	30 Sep
			2022
400,000	Options will vest on 3 and 4 January 2022	\$0.30	31 Dec
	Options will vest on 5 and 4 January 2022		2022
15,000,000	NA	\$0.17	16 Jan
			2024
3,200,000	NA	\$.40	30 Sept
			2025
640,000	NA	\$.50	30 Sept
			2025
1,900,000	NA	\$0.50	31 Dec
			2025
48,011,433	TOTAL OPTIONS		
PERFORMANCE RIGH			
			T
50,000	All systems, licences, insurances, regulatory and statutory	Nil	27 Jun 2024
	compliance in place to meet South Africa Mining regulations,		
	laws, Mining Charter 111, commercial contacts. (Mine ready).		
2,200,000	Achieving annualised production of 50,000 ounces of gold per	Nil	27 Jun 2024
	annum over a consecutive period of 3 months.		
	This performance hurdle must be achieved on or before 27		
	Sep 2022.		
2,510,000	Achieving annualised production of 100,000 ounces of gold	Nil	27 Jun 2024
	per annum over a consecutive period of 3 months.		
	This performance hurdle must be achieved on or before 27		
	Mar 2024.		
1,200,000		\$0.40	30 Sep
	Decision to Mine		2025
800,000		\$0.40	30 Sep
	Production Commencement	<i>,</i>	2025
1,200,000	3 months production (ounces) on schedule as per Theta	\$0.40	30 Sep
	Project Optimised Feasibility Study or from underground mine	çerie	2025
	production, or the combination thereof, at AISC of US\$855/oz		
	(+/- 10%)		
640,000	12 months production (ounces) on schedule as per Theta	Nil	30 Sep
040,000	Project Optimised Feasibility Study or from underground mine		2025
	production, or the combination thereof, at AISC of US\$855/oz		2025
	(+/- 10%)		
320,000	Production of over 25,000 ounces of gold over a consecutive	\$0.50	30 Sep
320,000	period of 3 months	JU.JU	2025
640,000	Production of over 25,000 ounces of gold over a consecutive	Nil	
040,000	_	INII	30 Sep
220.000	period of 3 months	60 F0	2025
320,000	Production of over 37,500 ounces of gold over a consecutive	\$0.50	30 Sep
<i></i>	period of 3 months		2025
640,000	Production of over 37,500 ounces of gold over a consecutive	Nil	30 Sep
	period of 3 months		2025

66,431,433	TOTAL OPTIONS, PERFORMANCE RIGHTS/OPTIONS AND BOND NOTE		
6,000,000	20% Bearer Bond Note		2021- 2023
12,420,000	TOTAL PERFORMANCE RIGHTS/OPTIONS		
	period of 3 months		2025
800,000	Production of over 37,500 ounces of gold over a consecutive	\$0.50	31 Dec
	period of 3 months		2025
600,000	Production of over 25,000 ounces of gold over a consecutive	\$0.50	31 Dec
	period of 3 months		2025
500,000	Production of over 12,500 ounces of gold over a consecutive	\$0.50	31 Dec

Annexure D The forest nature reserve declared area overlaid with the underground mine plan is shown below.



Appendix 5B

Mining exploration entity or oil and gas exploration entity quarterly cash flow report

Name of entity

THETA GOLD MINES LIMITED

ABN

_ _ _ _

Quarter ended ("current quarter")

30 131 758 177

30 June 2022

Con	solidated statement of cash flows	Current quarter \$US'000	Year to date (12 months) \$US'000
1.	Cash flows from operating activities		
1.1	Receipts from customers		
1.2	Payments for		
	(a) exploration & evaluation	(332)	(1,153)
	(a) development	-	-
	(b) production	-	-
	(c) staff costs	(192)	(586)
	(d) administration and corporate costs	(207)	(2,645)
1.3	Dividends received (see note 3)	-	-
1.4	Interest received	3	38
1.5	Interest and other costs of finance paid	(20)	(528)
1.6	Income taxes paid	-	-
1.7	Government grants and tax incentives	-	-
1.8	Other (provide details if material)	-	-
1.9	Net cash from / (used in) operating activities	(748)	(4,874)

2.	Cash flows from investing activities		
2.1	Payments to acquire or for:		
	(a) entities	-	-
	(a) tenements	-	-
	(b) property, plant and equipment	64	(525)
	(c) exploration & evaluation	(549)	(2,186)
	(d) investments	-	(615)
	(e) other non-current assets	-	-

Con	solidated statement of cash flows	Current quarter \$US'000	Year to date (12 months) \$US'000
2.2	Proceeds from the disposal of:		
	entities		
	(a) tenements	-	-
	(b) property, plant and equipment	(1)	20
	(c) investments	-	-
	(d) other non-current assets	-	-
2.3	Cash flows from loans to other entities	-	-
2.4	Dividends received (see note 3)	-	-
2.5	Other (provide details if material)	-	-
2.6	Net cash from / (used in) investing activities	(486)	(3,306)

3.	Cash flows from financing activities		
3.1	Proceeds from issues of equity securities (excluding convertible debt securities)	966	3,832
3.2	Proceeds from issue of convertible debt securities	-	-
3.3	Proceeds from exercise of options	-	-
3.4	Transaction costs related to issues of equity securities or convertible debt securities	(57)	(209)
3.5	Proceeds from borrowings	234	4,586
3.6	Repayment of borrowings	(14)	(208)
3.7	Transaction costs related to loans and borrowings	-	-
3.8	Dividends paid	-	-
3.9	Other (provide details if material)	-	-
3.10	Net cash from / (used in) financing activities	1,129	8,001

4.	Net increase / (decrease) in cash and cash equivalents for the period		
4.1	Cash and cash equivalents at beginning of period	126	200
4.2	Net cash from / (used in) operating activities (item 1.9 above)	(748)	(4,874)
4.3	Net cash from / (used in) investing activities (item 2.6 above)	(486)	(3,306)
4.4	Net cash from / (used in) financing activities (item 3.10 above)	1,129	8,001

Consolidated statement of cash flows		Current quarter \$US'000	Year to date (12 months) \$US'000
4.5	Effect of movement in exchange rates on cash held	-	-
4.6	Cash and cash equivalents at end of period	21	21

5.	Reconciliation of cash and cash equivalents at the end of the quarter (as shown in the consolidated statement of cash flows) to the related items in the accounts	Current quarter \$US'000	Previous quarter \$US'000
5.1	Bank balances	21	126
5.2	Call deposits	-	-
5.3	Bank overdrafts	-	-
5.4	Other (provide details)	-	-
5.5	Cash and cash equivalents at end of quarter (should equal item 4.6 above)	21	126

6.	Payments to related parties of the entity and their associates	Current quarter \$US'000
6.1	Aggregate amount of payments to related parties and their associates included in item 1	181 ⁽¹⁾
6.2	Aggregate amount of payments to related parties and their associates included in item 2	-
	f any amounts are shown in items 6.1 or 6.2, your quarterly activity report must includ ation for, such payments.	le a description of, and an

7.	Financing facilities Note: the term "facility" includes all forms of financing arrangements available to the entity. Add notes as necessary for an understanding of the sources of finance available to the entity.	Total facility amount at quarter end \$US'000	Amount drawn at quarter end \$US'000
7.1	Loan facilities	11,786	11,786
7.2	Credit standby arrangements	-	-
7.3	Other (please specify)	10,337	-
7.4	Total financing facilities	22,123	11,786
7.5	Unused financing facilities available at qu	larter end	10,337
7.6	Include in the box below a description of each facility above, including the lender, interest rate, maturity date and whether it is secured or unsecured. If any additional financing facilities have been entered into or are proposed to be entered into after quarter end, include a note providing details of those facilities as well.		
	 Finance Facilities: Details of loan facilities booked to 30 June 2022 in the un-audited financial reports, converted at the 30 June 2022 exchange rate of 0.6891 AUD:USD. Includes a short-term loan of \$234,294 provided by a shareholder as at 30 June 2022. Loan terms are for 3 months, with a once of set-up fee of \$6,891. On 25 March 2021 the Company announced a At-the-Market Subscription Deed with Acuity Capital for \$10.337m (A\$15m) standby equity capital facility whereby 		
	24,000,000 TGM shares were issued date.		

8.	Estimated cash available for future operating activities	\$US'000
8.1	Net cash from / (used in) operating activities (item 1.9)	(748)
8.2	(Payments for exploration & evaluation classified as investing activities) (item 2.1(c))	(549)
8.3	Total relevant outgoings (item 8.1 + item 8.2)	(1,297)
8.4	Cash and cash equivalents at quarter end (item 4.6)	21
8.5	Unused finance facilities available at quarter end (item 7.5)	10,337
8.6	Total available funding (item 8.4 + item 8.5)	10,358
8.7	Estimated quarters of funding available (item 8.6 divided by item 8.3)	7.99
	Note: if the entity has reported positive relevant outgoings (ie a net cash inflow) in item 8. Otherwise, a figure for the estimated quarters of funding available must be included in it	
8.8	.8 If item 8.7 is less than 2 quarters, please provide answers to the following questi	
	8.8.1 Does the entity expect that it will continue to have the current I cash flows for the time being and, if not, why not?	evel of net operating
	Answer: Yes	

8.8.2 Has the entity taken any steps, or does it propose to take any steps, to raise further cash to fund its operations and, if so, what are those steps and how likely does it believe that they will be successful?

believe that they will be successful?
Answer:
Subsequent to Quarter end, the Company had commenced discussions with institutional, professional and sophisticated investors, along with various existing shareholders with respect to providing additional funding for the pre-development expenditure costs for the TGME Gold Mine Projects and general working capital in the form of both debt / equity placements. Those discussion are at an advanced stage and the Company is expected to release an update to shareholders on the outcome of these funding negotiations shortly.
In addition, as noted above and (as per ASX Release dated 25 March 2021), the Company has entered into an At-The-Market Subscription Deed ("ATM") with Acuity Capital. The ATM provides the Company the opportunity to draw-down up to A\$15 million of standby equity capital with the expiry of the ATM being 31 July 2023.(Note: converted using a 30 June 2022 exchange rate of 0.6891 for AUD:USD)
8.8.3 Does the entity expect to be able to continue its operations and to meet its business objectives and, if so, on what basis?
Answer: Yes.
The Company has completed and released a Definitive Feasibility Study (DFS) to the ASX on 27 July 2022 ¹ with an NPV10%, A\$432 million and an initial Life-of-Mine (LOM) of 12.9 years from 1.08 Moz of recovered gold. The DFS used an average gold price of US\$1,642, (A\$2,189 ²) with an AISC of US\$834/Oz.
Trial mining work was also been completed during the March 2022 quarter as part of the (DFS) report.
Funding discussions/negotiations are currently underway and the Company has appointed debt advisors to assist with the capital required to fund planned project development costs and working capital requirements for the Project. The Company will update the market when term-sheets are concluded.
Furthermore, the group's large tenement holding in South Africa is potentially very prospective and remains largely unexplored using modern technology. The Theta Project, potential underground mines development and the prospective tenement holding should underpin the company's ability to raise funds for its business needs.

Note: where item 8.7 is less than 2 quarters, all of questions 8.8.1, 8.8.2 and 8.8.3 above must be answered.

¹ Refer to ASX release dated 27 July 2022, titled "Theta's TGME Project DFS Study Confirms NPV10% of \$432 Million at US\$1,642/Oz Gold Price"

² USD to AUD converted at an exchange rate of 1.333

Compliance statement

- 1 This statement has been prepared in accordance with accounting standards and policies which comply with Listing Rule 19.11A.
- 2 This statement gives a true and fair view of the matters disclosed.

1 August 2022

Date:

Board of Directors

Notes

- This quarterly cash flow report and the accompanying activity report provide a basis for informing the market about the entity's activities for the past quarter, how they have been financed and the effect this has had on its cash position. An entity that wishes to disclose additional information over and above the minimum required under the Listing Rules is encouraged to do so.
- 2. If this quarterly cash flow report has been prepared in accordance with Australian Accounting Standards, the definitions in, and provisions of, AASB 6: Exploration for and Evaluation of Mineral Resources and AASB 107: Statement of Cash Flows apply to this report. If this quarterly cash flow report has been prepared in accordance with other accounting standards agreed by ASX pursuant to Listing Rule 19.11A, the corresponding equivalent standards apply to this report.
- 3. Dividends received may be classified either as cash flows from operating activities or cash flows from investing activities, depending on the accounting policy of the entity.
- 4. If this report has been authorised for release to the market by your board of directors, you can insert here: "By the board". If it has been authorised for release to the market by a committee of your board of directors, you can insert here: "By the [name of board committee – eg Audit and Risk Committee]". If it has been authorised for release to the market by a disclosure committee, you can insert here: "By the Disclosure Committee".
- 5. If this report has been authorised for release to the market by your board of directors and you wish to hold yourself out as complying with recommendation 4.2 of the ASX Corporate Governance Council's Corporate Governance Principles and Recommendations, the board should have received a declaration from its CEO and CFO that, in their opinion, the financial records of the entity have been properly maintained, that this report complies with the appropriate accounting standards and gives a true and fair view of the cash flows of the entity, and that their opinion has been formed on the basis of a sound system of risk management and internal control which is operating effectively.