

2022 Annual Report

For the Year Ended 30th June 2022

Constellation Resources Limited

ABN: 57 153 144 211

Corporate Directory

DIRECTORS

Mr Ian Middlemas

Chairman

Mr Peter Woodman

Managing Director

Mr Peter Muccilli

Technical Director

Mr Robert Behets

Non-Executive Director

Mr Mark Pearce

Non-Executive Director

COMPANY SECRETARY

Mr Lachlan Lynch

REGISTERED AND PRINCIPAL OFFICE

Level 9, 28 The Esplanade, Perth WA 6000

Tel: +61 8 9322 6322 Fax: +61 8 9322 6558

AUDITOR

William Buck Audit (WA) Pty Ltd

SOLICITORS

Thomson Geer

BANKERS

National Australia Bank

Australia and New Zealand Banking Group Limited

STOCK EXCHANGE LISTING

Australian Securities Exchange

Fully Paid Ordinary Shares

(ASX Code: CR1)

SHARE REGISTER

Automic Registry Services

Level 5, 191 St Georges Terrace, Perth WA 6000, AUSTRALIA

Tel: 1300 288 664

Contents

| Directors' Report | 1 |
|--|----|
| Auditor's Independence Declaration | 17 |
| Statement of Profit or Loss and Other Comprehensive Income | 18 |
| Statement of Financial Position | 19 |
| Statement of Changes in Equity | 20 |
| Statement of Cash Flows | 21 |
| Notes to the Financial Statements | 22 |
| Directors' Declaration | 39 |
| Independent Auditor's Report | 40 |
| Corporate Governance Statement | 44 |
| ASX Additional Information | 45 |
| | |



The Directors of Constellation Resources Limited present their report on the Company (the "Company" or "Constellation Resources") for the year ended 30 June 2022.

DIRECTORS

The names and details of the Company's directors in office at any time during, or since the end of, the financial year are:

Current Directors

Mr Ian Middlemas Chairman

Mr Peter Woodman
Mr Peter Muccilli
Mr Robert Behets
Mr Mark Pearce
Mr Mark Pearce
Mr Mark Pearce
Mr Mark Pearce
Mn Managing Director
Technical Director
Non-Executive Director

Unless otherwise stated, Directors held their office from 1 July 2021 until the date of this report.

CURRENT DIRECTORS AND OFFICERS

Mr Ian Middlemas B.Com, CA

Chairman

Mr Middlemas is a Chartered Accountant and holds a Bachelor of Commerce degree. He worked for a large international Chartered Accounting firm before joining the Normandy Mining Group where he was a senior group executive for approximately 10 years. He has had extensive corporate and management experience, and is currently a director with a number of publicly listed companies in the resources sector.

Mr Middlemas was appointed a Director of the Company on 17 November 2017. During the three year period to the end of the financial year, Mr Middlemas has held directorships in Apollo Minerals Limited (July 2016 – present), GCX Metals Limited (October 2013 – present), Berkeley Energia Limited (April 2012 – present), GreenX Metals Limited (August 2011 – present), Salt Lake Potash Limited (January 2010 – present), Equatorial Resources Limited (November 2009 – present), Sovereign Metals Limited (July 2006 – present), Odyssey Gold Limited (September 2005 – present), Piedmont Lithium Limited (September 2009 – December 2020), Peregrine Gold Limited (September 2020 – February 2022) and Cradle Resources Limited (May 2016 – July 2019).

Mr Peter Woodman B.Sc. (Geology), MAusIMM

Managing Director

Mr Woodman is a geologist with over 25 years' experience in exploration, development and operations in the resource sector. He is a graduate of the Australian National University and is a corporate member of the Australian Institute of Mining and Metallurgy. Mr Woodman has worked for a number of mining companies during his extensive career in the resources sector and has been influential in major project acquisition and discovery. He has a strong background in management, exploration planning and execution, resource development and mining operations both in Australia and overseas.

Mr Woodman most recently held the position of Chief Geologist at Regis Resources Limited where he oversaw exploration and resource development activities for its WA and NSW Projects. Prior to his role with Regis Resources Limited, he held positions with Papillon Resources Limited, Sovereign Metals Limited, WCP Resources Limited (now named Piedmont Lithium Limited), Samantha Gold NL, Ranger Minerals NL, Hellman & Schofield Pty Ltd, Centamin Egypt Limited and Kingsgate Consolidated Limited.

Mr Woodman was appointed as Managing Director of the Company on 9 April 2018. During the three year period to the end of the financial year, Mr Woodman has held directorships in Peregrine Gold Limited (September 2020 – March 2022).

(Continued)



Mr Peter Muccilli B.Sc. (Geology), MAusIMM

Technical Director

Mr Muccilli is a Geologist with over 28 years of extensive exploration, development and operational experience in the resources sector, particularly nickel, gold, zinc and lead. Mr Muccilli was the former Managing Director and Chief Executive Officer for Mincor Resources NL ("Mincor"). During his 14 years at Mincor, Mr Muccilli also held the role of Kambalda Exploration Manager where he led the team that was responsible for much of Mincor's nickel exploration success, including the high-grade greenfield Cassini discovery.

Mr Muccilli has also previously worked for Samantha Gold NL and Resolute Mining Ltd with experience in mine geology, exploration and resource estimation. He has worked at various gold and base metals projects across Australia including being the Commissioning Mine Geologist at a number of operations including the Chalice Gold mine and the Pillara Lead-Zinc mine.

Mr Muccilli was appointed as Technical Director of the Company on 22 July 2020. During the three year period to the end of the financial year, Mr Muccilli has held directorships in Poseidon Nickel Limited (August 2020 – present).

Mr Robert Behets B.Sc(Hons), FAusIMM, MAIG

Non-Executive Director

Mr Behets is a geologist with 30 years' experience in the mineral exploration and mining industry in Australia and internationally. He has had extensive corporate and management experience and has been Director of a number of ASX-listed companies in the resources sector including Mantra Resources Limited ("Mantra"), Papillon Resources Limited and Berkeley Energia Limited. Mr Behets was instrumental in the founding, growth and development of Mantra, an African-focussed uranium company, through to its acquisition by ARMZ for approximately A\$1 billion in 2011. Prior to Mantra, he held various senior management positions during a long career with WMC Resources Limited.

Mr Behets has a strong combination of technical, commercial and managerial skills and extensive experience in exploration, mineral resource and ore reserve estimation, feasibility studies and operations across a range of commodities, including uranium, gold and base metals. He is a Fellow of The Australasian Institute of Mining and Metallurgy, a Member of the Australian Institute of Geoscientists and was previously a member of the Australasian Joint Ore Reserve Committee ("JORC").

Mr Behets was appointed a Director of the Company on 30 June 2017. During the three year period to the end of the financial year, Mr Behets has held directorships in Apollo Minerals Limited (October 2016 – present), Equatorial Resources Limited (February 2016 – present), Berkeley Energia Limited (April 2012 - present) and Odyssey Gold Limited (August 2020 – present).

Mr Mark Pearce B.Bus, CA, FCIS, FFin

Non-Executive Director

Mr Pearce is a Chartered Accountant and is currently a director of several listed companies that operate in the resources sector. He has had considerable experience in the formation and development of listed resource companies and has worked for several large international Chartered Accounting firms. Mr Pearce is also a Fellow of the Governance Institute of Australia and a Fellow of the Financial Services Institute of Australasia.

Mr Pearce was appointed a Director of the Company on 29 July 2016. During the three year period to the end of the financial year, Mr Pearce has held directorships in GreenX Limited (August 2011 – present), Equatorial Resources Limited (November 2009 – present), GCX Metals Limited (June 2022 – present), Sovereign Metals Limited (July 2006 – present), Apollo Minerals Limited (July 2016 – February 2021), Salt Lake Potash Limited (August 2014 – October 2020), Odyssey Gold Limited (September 2005 – August 2020) and Peregrine Gold Limited (September 2020 – February 2022).

Mr Lachlan Lynch B.Com, CA, AGIA

Company Secretary

Mr Lynch is a Chartered Accountant and Chartered Secretary who commenced his career at a large international Chartered Accounting firm and is currently a Financial Controller for the Apollo Group which is involved in a number of listed companies that operate in the resources sector. Mr Lynch was appointed as Company Secretary of Constellation Resources Limited on 24 October 2018.

(Continued)



PRINCIPAL ACTIVITIES

The principal activity of the Company during the year consisted of the exploration for minerals, including the Orpheus Project.

OPERATING AND FINANCIAL REVIEW

Operations

Orpheus Project – Fraser Range

The Company manages the Orpheus Project (Figure 1), comprising six tenements covering approximately 443km² in the Fraser Range province of Western Australia. In the Fraser Range, certain Proterozoic mafic/ultramafic intrusion suites are prospective to host nickel-copper sulphide mineralisation. The region has high levels of exploration activity for nickel following the Nova, Silver Knight and Mawson discoveries.

The Orpheus Project includes a 70% interest in three mineral exploration licences (E28/2403, E63/1281 and E63/1282) and one mineral exploration licence application (E63/1695). The granted exploration licences form part of a joint venture between the Company (70%) and Enterprise Metals Limited ("Enterprise") (30%, ASX: ENT). Pursuant to the joint venture agreement, the Company is responsible for sole funding all joint venture activities on the tenements, which form part of the joint venture, up to completion of a bankable feasibility study.

Additionally, the Company has further 100% interests in two exploration licences (E28/2738 and E28/2957).

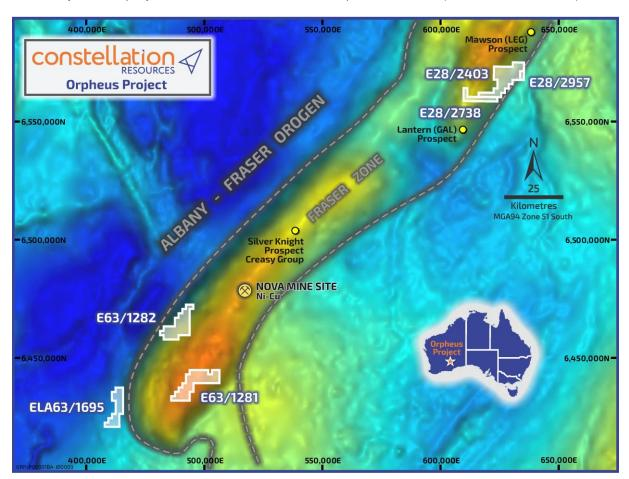


Figure 1: Tenement Plan - Orpheus Project.



OPERATING AND FINANCIAL REVIEW (Continued)

Key activities during and subsequent to the end of the financial year include:

- Greenfields drilling programs have been focussed within the Company's Fraser Range tenement E28/2403 targeting magmatic nickel sulphides hosted in mafic intrusive intrusions that are concealed undercover. Air-Core ("AC") drilling results to date have defined three prospective nickel-copper-cobalt-PGE ("Ni-Cu-Co-PGE") geochemical targets that warrant further evaluation which include the extensive "Eyre Anomaly", "Wylie Anomaly" and an emerging anomaly located over Geophysical Target 2. Optical mineralogy has confirmed the presence of magmatic nickel sulphides hosted in olivine bearing host rocks beneath the Eyre and Wylie Anomalies. The link supports the prospectivity of anomalies as a pathfinder to nickel sulphides and the fertility of the basement intrusive in the area.
- Completion of a number of AC drilling programs in FY2022, totalling 60 drill holes for circa 6,365 metres over tenement E28/2403 and three diamonds holes for 948 metres.
- Several opportunities have been reviewed during the financial year, and the Company will continue in its efforts to identify and acquire suitable new business opportunities in the resources sector, both domestically and overseas. However, no agreements have been reached or licences granted and the Directors are not able to assess the likelihood or timing of a successful acquisition or grant of any opportunities.
- The Company raising \$2.8 million through the issue of 13,847,906 shares upon the exercise of options.

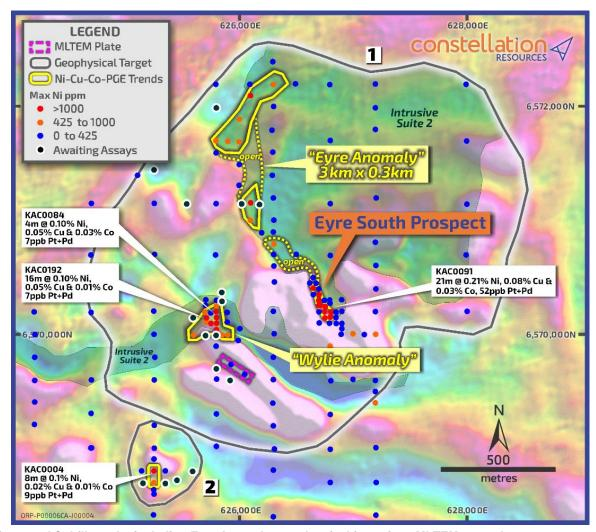


Figure 2: AC drill results including Eyre Anomaly, geochemical footprints, MLTEM anomaly over aeromagnetics.

(Continued)



OPERATING AND FINANCIAL REVIEW (Continued)

Aircore Drilling Programs

To date, the Company has completed a number of reconnaissance AC drilling programs totalling 213 drill holes for circa 24,500 metres across E28/2403. The programs have led to the identification of three prospective Ni-Cu-Co-PGE geochemical targets.

Optical petrology from selected holes beneath the Eyre and Wylie Anomalies has identified the presence of trace levels of magmatic Ni-Cu sulphides hosted in fertile olivine bearing intrusive units. The link between nickel sulphides with associated pathfinder geochemistry underscore the nickel sulphide fertility of the intrusions and its prospectivity to potentially host an economically viable deposit in the tenement area.

Eyre and Wylie Anomalies

The Eyre Anomaly is interpreted to be over three kilometres in strike and up to 400 metres wide at the base of an interpreted intrusive suite. The Eyre South Prospect is located within the greater Eyre Anomaly at its southernmost point. The Eyre South Prospect has a drill density locally to 50 metre centres and anchored by drillhole KAC0091 returning 21m @ 0.21% Ni, 0.08%Cu, 0.03% Co, 52 ppb Pt+Pd. Two diamond holes were completed to designed depths at the Eyre South Prospect during the financial year. Although the diamond holes had encountered a thick unit of olivine peridotite with trace levels of magmatic nickel and copper sulphides over several intervals, no significant assay results were returned. Down hole electromagnetic survey did not identify any conductors nearby. No further work is planned at the Eyre South Prospect at this stage.

AC drilling undertaken in late FY2022 aimed to progress a number of geochemical and geophysical targets. At the Eyre Anomaly, AC drilling was undertaken to infill around drillhole KAC0147. Additional holes were drilled to the west of KAC0147 to evaluate areas with magnetic low signatures, which were not drill tested in the original regional wide spaced AC programs.

At the Wylie Anomaly, the AC drilling program both infilled around drillhole KAC0192 (previously returned 16m @ 0.11% Ni, 0.05% Cu, 0.01% Co and 7 ppb Pt+Pd and aimed to extend the open-ended anomaly to the southwest.

Once assay results from the FY2022 AC program have been received, the results will help design the next phase of drilling to either infill the drill density down to fifty metres and/or further extend the anomalism footprint.

Corporate

During the financial year, the Company raised \$2.8 million via the issue of 13,847,906 shares upon the exercise of options.

Results of Operations

The net loss of the Company for the year ended 30 June 2022 was \$1,929,903 (2021: \$1,681,070). This loss is predominately comprised of exploration and evaluation expenditure and is attributable to the Company's accounting policy of expensing exploration and evaluation expenditure (other than expenditures incurred in the acquisition of the rights to explore) incurred by the Company. In the current financial year, the net loss also includes share based payments expenses totalling \$18,318 (2021: \$124,138) relating to incentive options. The fair value of the incentive options is recognised over the vesting period of the option.

Financial Position

As at 30 June 2022, the Company had a net current asset surplus of \$3,612,082 (2021: \$2,765,807). At 30 June 2022, the Company had cash reserves of \$3,671,576 (2021: \$2,937,105) and borrowings of nil (2021: \$nil). At 30 June 2022, the Company had net assets of \$4,007,907 (2021: \$3,121,137).

(Continued)



Business Strategies and Prospects for Future Financial Years

The objective of the Company is to create long-term shareholder value through the discovery, development and acquisition of technically and economically viable mineral deposits. To date, the Company has not commenced production of any minerals, nor has it identified a Mineral Resource in accordance with the JORC Code. To achieve its objective, the Company currently intends over the medium term to conduct further exploration activities including field work to follow up targets identified at the Orpheus Project. These activities are inherently risky and the Board is unable to provide certainty of the expected results of these activities, or that any or all of these likely developments will be achieved. The material business risks faced by the Company that could have an effect on the Company's future prospects, and how the Company manages these risks include:

- The Company's exploration programmes may not identify an economic deposit The Orpheus Project is at an early stage of exploration and current/potential investors should understand that mineral exploration, development and mining are high-risk enterprises, only occasionally providing high rewards. The success of the Company depends, among other things, on successful exploration and/or acquisition of reserves, securing and maintaining title to tenements and consents, successful design, construction, commissioning and operating of mining and processing facilities, successful development and production in accordance with forecasts and successful management of the operations. Exploration and mining activities may also be hampered by force majeure circumstances, land claims and unforeseen mining problems. There is no assurance that exploration and development of the mineral interests owned by the Company, or any other projects that may be acquired in the future, will result in the discovery of mineral deposits which are capable of being exploited economically. Even if an apparently viable deposit is identified, there is no guarantee that it can be profitably exploited. If such commercial viability is never attained, the Company may seek to transfer its property interests or otherwise realise value, or the Company may even be required to abandon its business and fail as a "going concern";
- The Company's operations may be adversely affected by the COVID-19 pandemic The global economic outlook is facing uncertainty due to the current COVID-19 pandemic, which has been having, and will likely continue to have, a significant impact on global capital markets, commodity prices and foreign exchange. To date, the COVID-19 pandemic has not had any material impact on the Company's operations, however, any infections occurring on site at the Company's projects could result in the Company's operations being suspended and otherwise disrupted for an unknown period of time, which may have an adverse impact on the Company's operations as well as adverse implications on the Company's future cash flows, profitability and financial condition. Supply chain disruptions resulting from the COVID-19 pandemic and measures implemented by governmental authorities around the world to limit the transmission of the virus (such as travel bans and quarantining) may, in addition to the general level of economic uncertainty caused by the COVID-19 pandemic, also adversely impact the Company's operations, financial position and prospects. Governmental or industry measures taken in response to COVID-19 may materially adversely impact the Company's operations and are likely to be beyond the control of the Company. To date, the measures imposed by Government or industry, including the restrictions in place as at the date of this report, have not had a material adverse impact on the Company's operations. However, future measures imposed by Government or industry may affect the Company's ability to freely move people and equipment to and from exploration projects, which may cause delays or cost increases;
- The Company's exploration activities being delayed due to lack of available equipment and services The exploration activities of the Company requires the involvement of a number of third parties, including drilling contractors, assay laboratories, consultants, other contractors and suppliers. Demand for drilling equipment and exploration related services in Western Australia is currently very high and has resulted in higher exploration costs, delays in completing the Company's exploration activities, and delays in the assessment and reporting of the results. Should there continue to be high demand for exploration equipment and related services, there may be further delays in undertaking exploration activities, which may result in increased exploration costs and/or increased working capital requirements for the Company and may have a material impact on the Company's operations and performance;
- The Company's operations will require further capital the exploration and any development of the Company's exploration properties will require substantial additional financing. Failure to obtain sufficient financing may result in delaying, or the indefinite postponement of, exploration and any development of the Company's properties or even a loss of property interest. There can be no assurance that additional capital or other types of financing will be available if needed or that, if available, the terms of such financing will be favourable to the Company;
- The Company may be adversely affected by fluctuations in commodity prices the price of commodities fluctuate widely and are affected by numerous factors beyond the control of the Company. Future production, if any, from the Company's mineral properties will be dependent upon the price of commodities being adequate to make these properties economic. The Company currently does not engage in any hedging or derivative transactions to manage commodity price risk. As the Company's operations change, this policy will be reviewed periodically going forward; and
- Global financial conditions may adversely affect the Company's growth and profitability many industries, including the mineral resource industry, are impacted by these market conditions. Some of the key impacts include contraction in credit markets resulting in a widening of credit risk, devaluations and high volatility in global equity, commodity, foreign exchange and precious metal markets, and a lack of market liquidity. Due to the current nature of the Company's activities, a slowdown in the financial markets or other economic conditions may adversely affect the Company's growth and ability to finance its activities.

(Continued)



Dividends

No dividends were paid or declared since the start of the financial year. No recommendation for payment of dividends has been made.

EARNINGS PER SHARE

| | 2022 \$ | 2021 \$ |
|---|------------|------------|
| Basic and diluted loss per share (\$ per share) | (0.04) | (0.05) |

ENVIRONMENTAL REGULATION AND PERFORMANCE

The Company's operations are subject to various environmental laws and regulations under the relevant government's legislation. Full compliance with these laws and regulations is regarded as a minimum standard for all operations to achieve.

Instances of environmental non-compliance by an operation are identified either by external compliance audits or inspections by relevant government authorities. There have been no known breaches of environmental laws and regulations by the Company during the financial year.

SIGNIFICANT CHANGES IN THE STATE OF AFFAIRS

There were no significant changes in the state of affairs of the Company during the year ended 30 June 2022 not otherwise disclosed.

SIGNIFICANT EVENTS AFTER THE REPORTING DATE

As at the date of this report, other than previously stated, there are no other matters or circumstances which have arisen since 30 June 2022 that have significantly affected or may significantly affect:

- the operations, in financial years subsequent to 30 June 2022, of the Company;
- the results of those operations, in financial years subsequent to 30 June 2022, of the Company; or
- the state of affairs, in financial years subsequent to 30 June 2022, of the Company.

SHARE OPTIONS

At the date of this report the following options have been issued over unissued Ordinary Shares of the Company:

- 433,333 Unlisted Options exercisable at \$0.40 each on or before 30 June 2023;
- 433,333 Unlisted Options exercisable at \$0.50 each on or before 30 June 2023; and
- 433,334 Unlisted Options exercisable at \$0.60 each on or before 30 June 2023.

During the year ended 30 June 2022, 13,847,906 ordinary shares were issued as a result of the exercise of options. Subsequent to year end and until the date of this report, no ordinary shares have been issued as a result of the exercise of options.

(Continued)



REMUNERATION REPORT - AUDITED

This Remuneration Report, which forms part of the Directors' Report, sets out information about the remuneration of Key Management Personnel ("KMP") of the Company.

Details of Key Management Personnel

The KMP of the Company during or since the end of the financial year were as follows:

Directors

Mr Ian Middlemas Chairman

Mr Peter Woodman
Mr Peter Muccilli
Mr Robert Behets
Mr Mark Pearce
Mr Mark Pearce
Mr Mark Pearce
Mn Managing Director
Technical Director
Non-Executive Director

Other KMP

Mr Lachlan Lynch Company Secretary

Unless otherwise disclosed, the KMP held their position from 1 July 2021 until the date of this report.

Remuneration Policy

The Company's remuneration policy for its KMP has been developed by the Board taking into account the size of the Company, the size of the management team for the Company, the nature and stage of development of the Company's current operations, and market conditions and comparable salary levels for companies of a similar size and operating in similar sectors. In addition to considering the above general factors, the Board has also placed emphasis on the following specific issues in determining the remuneration policy for KMP:

- (a) the Company is currently focussed on undertaking exploration, appraisal and development activities;
- (b) risks associated with small cap resource companies whilst exploring and developing projects; and
- (c) other than profit which may be generated from asset sales, the Company does not expect to be undertaking profitable operations until sometime after the commencement of commercial production of the project.

Remuneration Policy for Executives

The Company's remuneration policy is to provide a fixed remuneration component and a performance based component (short term incentive and long term incentive). The Board believes that this remuneration policy is appropriate given the considerations discussed in the section above and is appropriate in aligning executives' objectives with shareholder and business objectives.

Fixed Remuneration

Fixed remuneration consists of base salary, as well as employer contributions to superannuation funds and other non-cash benefits. Fixed remuneration is reviewed annually by the Board. The process consists of a review of Company and individual performance, relevant comparative remuneration externally and internally and, where appropriate, external advice on policies and practices.

Performance Based Remuneration - Short Term Incentive

Some executives are entitled to an annual cash incentive payment upon achieving various key performance indicators ("KPI's"), as set by the Board. Having regard to the current size, nature and opportunities of the Company, the Board has determined that these KPI's will include measures such as successful commencement and/or completion of exploration activities (e.g. commencement/completion of exploration programs within budgeted timeframes and costs), establishment of government relationships (e.g. establish and maintain sound working relationships with government and officialdom), development activities (e.g. completion of infrastructure studies and commercial agreements), corporate activities (e.g. recruitment of key personnel and representation of the company at international conferences) and business development activities (e.g. corporate transactions and capital raisings).

These measures were chosen as the Board believes they represent the key drivers in the short and medium term success of the Project's development. On an annual basis, subsequent to year end, the Board assesses performance against each individual executive's KPI criteria. During the 2022 financial year, no bonuses (2021: \$90,000) were approved, paid, or are payable.

(Continued)



Performance Based Remuneration - Long Term Incentive

The Board has or may issue incentive securities to some executives (if applicable) as a key component of the incentive portion of their remuneration, in order to attract and retain the services of any executives and to provide an incentive linked to the performance of the Company. The Board considers that for each executive who has or may receive securities in the future, their experience in the resources industry will greatly assist the Company in progressing its projects to the next stage of development and the identification of new projects. As such, the Board believes that the number of incentive securities to be granted to any executives will be commensurate to their value to the Company.

The Board has a policy of granting incentive securities to executives (if applicable) with exercise prices at and/or above market share price (at the time of agreement). As such, incentive securities granted to executives will generally only be of benefit if the executives perform to the level whereby the value of the Company increases sufficiently to warrant exercising the incentive securities granted.

Other than service-based vesting conditions, there are not expected to be additional performance criteria if incentive securities are granted to executives, as given the speculative nature of the Company's activities and the small management team responsible for its running, it is considered the performance of the executives and the performance and value of the Company are closely related. If other forms of incentive securities are issued, then performance milestones may be applied. The Company's Securities Trading Policy prohibits KMP from entering into arrangements to limit their exposure to Incentive Securities granted as part of their remuneration package.

During the year ended 30 June 2022, no unlisted incentive options were issued to KMP (30 June 2021: 1,050,000), 300,000 incentive options previously issued to KMP were exercised with 300,000 shares issued (30 June 2021: 300,000) and 400,000 incentive options previously issued to KMP expired (30 June 2021: nil).

Remuneration Policy for Non-Executive Directors

The Board policy is to remunerate Non-Executive Directors at or below market rates for comparable companies for time, commitment and responsibilities. Given the current size, nature and risks of the Company, incentive securities may be used to attract and retain Non-Executive Directors. The Board determines payments to the Non-Executive Directors and reviews their remuneration annually, based on market practice, duties and accountability. Independent external advice is sought when required.

The maximum aggregate amount of fees that can be paid to Non-Executive Directors is subject to approval by shareholders at a General Meeting. Total Directors' fees paid to all Non-Executive Directors are not to exceed \$250,000 per annum. Director's fees paid to Non-Executive Directors accrue on a daily basis. Fees for Non-Executive Directors are not linked to the performance of the entity. However, to align Directors' interests with shareholder interests, the Directors are encouraged to hold shares in the Company and Non-Executive Directors may in limited circumstances receive incentive securities in order to secure their services.

Fees for the Chairman are presently \$36,000 and fees for other Non-Executive Directors are \$20,000 per annum plus superannuation. These fees cover main board activities only. Non-Executive Directors may receive additional remuneration for other services provided to the Company.

Relationship between Remuneration of KMP and Shareholder Wealth

During the Company's project identification, acquisition, exploration and development phases of its business, the Board anticipates that the Company will retain earnings (if any) and other cash resources for the exploration and development of its resource projects. Accordingly the Company does not currently have a policy with respect to the payment of dividends and returns of capital. Therefore there is no relationship between the Board's policy for determining the nature and amount of remuneration of KMP and dividends paid and returns of capital by the Company during the current and previous financial years.

The Board did not determine the nature and amount of remuneration of the KMP by reference to changes in the price at which shares in the Company traded between the beginning and end of the current financial year. Discretionary annual cash bonuses, when applicable, will be based on achieving various non-financial key performance indicators to be determined by the Board. However, as noted above, KMP's may receive Incentive Securities which generally will only be of value should the value of the Company's shares increase sufficiently to warrant exercising the Incentive Securities.

(Continued)



Relationship between Remuneration of KMP and Earnings

As discussed above, the Company is currently undertaking new project acquisition, exploration and development activities, and does not expect to be undertaking profitable operations (other than by way of material asset sales, none of which are currently planned) until sometime after the successful commercialisation, production and sales of commodities from one or more of its projects. Accordingly the Board does not consider earnings during the current and previous financial years when determining the nature and amount of remuneration of KMP.

In addition to a focus on operating activities, the Board is also focussed on finding and completing new business and other corporate opportunities. The Board considers that the prospects of the Company and resulting impact on shareholder wealth will be enhanced by this approach. Accordingly, a bonus may be paid upon the successful completion of a new business or corporate transaction. No bonuses were declared or paid to KMP in the current financial year (2021: \$90.000).

Where required, KMP receive superannuation contributions, currently equal to 10% of their salary, and do not receive any other retirement benefit. This amount will be increased to 10.5% beginning 1 July 2022.

All remuneration provided to KMP is valued at cost to the company and expensed. Incentive securities are valued using the Black Scholes option or Binomial valuation methodology as appropriate. The value of these incentive securities is expensed over the vesting period.

Employment Contracts with Key Management Personnel

Mr Peter Woodman, Managing Director, has a letter of appointment confirming the terms and conditions of his appointment as Managing Director dated 9 April 2018. Mr Woodman receives a salary of \$240,000 per annum plus superannuation. Mr Woodman's appointment is on a rolling annual basis and can be terminated by the Company by giving notice no less than 3 months prior to the end of each annual period. In the event of termination by the Company, Mr Woodman is entitled to receive his salary and benefits for a maximum period of 3 months. Subject to the satisfaction of key performance indicators set by the Board, Mr Woodman will be entitled to a discretionary performance cash bonus of up to \$60,000 per annum. Given the current nature, size and opportunities of the Company, these key performance indicators may include measures such as successful completion of exploration activities (i.e. within budgeted timeframes and costs), development activities (such as completion of technical assessments and technical studies), corporate activities and business development activities.

Mr Peter Muccilli, Technical Director, has a letter of appointment confirming the terms and conditions of his appointment as Technical Director dated 18 July 2020. Mr Muccilli receives a salary of \$180,000 per annum plus superannuation which was increased to \$225,000 per annum plus superannuation effective 1 July 2021. Mr Muccilli's appointment is on a rolling annual basis and can be terminated by the Company by giving notice no less than 3 months prior to the end of each annual period. In the event of termination by the Company, Mr Muccilli is entitled to receive his salary and benefits for a maximum period of 3 months. Subject to the satisfaction of key performance indicators set by the Board, Mr Muccilli will be entitled to a discretionary performance cash bonus of up to \$45,000 per annum. Given the current nature, size and opportunities of the Company, these key performance indicators may include measures such as successful completion of exploration activities (i.e. within budgeted timeframes and costs), development activities (such as completion of technical assessments and technical studies), corporate activities and business development activities.

All Directors have a letter of appointment confirming the terms and conditions of their appointment as Director of the Company.

(Continued)



REMUNERATION REPORT – AUDITED (CONTINUED)

Remuneration of Key Management Personnel

Details of the nature and amount of each element of the remuneration of each director and KMP of the Company for the years ended 30 June 2022 and 30 June 2021 are as follows:

| | Short-term | | Post- employment | Share based Payments | Total | Performance Related |
|-------------------------------|------------------|-------|---------------------------------|------------------------------------|---------|------------------------|
| | Salary & Fees | Other | Super- annuation benefits | Value of Unlisted Securities | | |
| 2022 | \$ | \$ | \$ | \$ | \$ | % |
| Directors | | | | | | |
| Mr Ian Middlemas | 36,000 | - | 3,600 | - | 39,600 | - |
| Mr Peter Woodman | 240,000 | - | 24,000 | - | 264,000 | - |
| Mr Peter Muccilli | 225,000 | - | 22,500 | 13,738 | 261,238 | 5 |
| Mr Robert Behets | 20,000 | - | 2,000 | - | 22,000 | - |
| Mr Mark Pearce | 20,000 | - | 2,000 | - | 22,000 | - |
| Other KMP | | | | | | |
| Mr Lachlan Lynch ³ | - | - | - | - | = | - |
| Total | 541,000 | - | 54,100 | 13,738 | 608,838 | |

| | Short-t | Short-term | | Share based Payments | Total | Performance Related |
|--------------------------------|------------------|------------|---------------------------------|------------------------------------|---------|------------------------|
| | Salary & Fees | Other | Super- annuation benefits | Value of Unlisted Securities | | |
| 2021 | \$ | \$ | \$ | \$ | \$ | % |
| Directors | | | | | | |
| Mr Ian Middlemas | 36,000 | - | - | - | 36,000 | - |
| Mr Peter Woodman | 240,000 | $45,000^2$ | 22,800 | - | 307,800 | 15 |
| Mr Peter Muccilli ¹ | 170,538 | $45,000^2$ | 16,201 | 68,280 | 300,019 | 38 |
| Mr Robert Behets | 20,000 | - | 1,900 | - | 21,900 | - |
| Mr Mark Pearce | 20,000 | - | 1,900 | - | 21,900 | - |
| Other KMP | | | | | | |
| Mr Lachlan Lynch ³ | - | - | - | 33,039 | 33,039 | 100 |
| Total | 486,538 | 90,000 | 42,801 | 101,319 | 720,658 | |

Notes:

Appointed 22 July 2020.

2. Represents 75% and 100% of total discretionary bonus for Mr Woodman and Mr Muccilli respectively.

^{3.} Mr Lynch provides services as the Company Secretary through a services agreement with Apollo Group Pty Ltd ('Apollo'). Apollo is paid A\$240,000 (30 June 2021: \$150,000) per annum for the provision of serviced office facilities and administrative, accounting and company secretarial services to the Company.

(Continued)



Ordinary Shareholdings of Key Management Personnel

Details of the ordinary shares held by each director and KMP of the Company for the year ended 30 June 2022 are as follows:

| | Held at 1 July 2021 | Granted as Remuneration | Purchases | Net Change Other | Held at 30 June 2022 |
|-------------------|------------------------|----------------------------|-----------|---------------------|-------------------------|
| 2022 | (#) | (#) | (#) | (#) | (#) |
| Directors | | | | | |
| Mr Ian Middlemas | 2,400,000 | - | 800,000 | - | 3,200,000 |
| Mr Peter Woodman | 800,000 | - | 466,666 | - | 1,266,666 |
| Mr Peter Muccilli | - | - | 100,000 | - | 100,000 |
| Mr Robert Behets | 600,000 | - | 199,999 | - | 799,999 |
| Mr Mark Pearce | 1,000,000 | - | 333,331 | - | 1,333,331 |
| | | | | | |
| Other KMP | | | | | |
| Mr Lachlan Lynch | 25,000 | - | 36,903 | - | 61,903 |
| Total | 4,825,000 | - | 1,936,899 | - | 6,761,899 |

Previously Listed Option Holdings of Key Management Personnel

Details of the previously listed options held by each director and KMP of the Company for the year ended 30 June 2022 are as follows:

| | Held at 1 July 2021 | Granted as Remuneration | Purchases | Exercised | Held at 30 June 2022 |
|-------------------|------------------------|-------------------------|-----------|-----------|-------------------------|
| 2022 | (#) | (#) | (#) | (#) | (#) |
| Directors | | | | | |
| Mr Ian Middlemas | 800,000 | - | = | (800,000) | - |
| Mr Peter Woodman | 166,666 | - | - | (166,666) | - |
| Mr Peter Muccilli | - | - | - | - | - |
| Mr Robert Behets | 199,999 | - | - | (199,999) | - |
| Mr Mark Pearce | 333,331 | - | - | (333,331) | - |
| | | | | | |
| Other KMP | | | | | |
| Mr Lachlan Lynch | 8,333 | - | = | (8,333) | - |
| Total | 1,508,329 | - | - | 1,508,329 | - |

(Continued)



REMUNERATION REPORT – AUDITED (CONTINUED)

Unlisted Option Holdings and Incentive Securities of Key Management Personnel

Details of the relevant incentive securities granted to or held by each director and KMP of the Company for the year ended 30 June 2022 are as follows:

| 2022 | Held at 1 July 2021 (#) | Granted as Remuneration (#) | Options exercised (#) | Options expired (#) | Net Change Other (#) | Held at 30 June 2022 (#) | Vested and exercisable (#) |
|-------------------|----------------------------------|-----------------------------------|-----------------------------|---------------------------|----------------------------|-----------------------------------|----------------------------|
| Directors | | | | | | | |
| Mr Ian Middlemas | - | - | - | - | - | - | - |
| Mr Peter Woodman | 700,000 | - | (300,000) | (400,000) | - | - | - |
| Mr Peter Muccilli | 750,000 | - | - | - | - | 750,000 | 500,000 |
| Mr Robert Behets | - | - | - | - | - | - | - |
| Mr Mark Pearce | - | - | - | - | - | - | - |
| | | | | | | | |
| Other KMP | | | | | | | |
| Mr Lachlan Lynch | 300,000 | - | - | - | - | 300,000 | 300,000 |
| | 1,750,000 | - | (300,000) | (400,000) | - | 1,050,000 | 800,000 |

Options Granted to Key Management Personnel

Details of Incentive Options granted by the Company to each KMP previously are as follows:

| 2022 | Options Granted | Grant Date | Vesting Date | Expiry Date | Exercise Price \$ | Grant Date Fair Value \$ | No. Vested as at 30 June 2022 | % vested in year | % expired in year |
|-------------------|--------------------|---------------|-----------------|----------------|-------------------------|--------------------------------------|-------------------------------------|------------------------|-------------------------|
| Director | | | | | | | | | |
| Mr Peter Woodman | 400,000 | 09/04/2018 | 09/04/2020 | 09/04/2022 | \$0.40 | \$0.1098 | 400,000 | - | 100% |
| Mr Peter Muccilli | 250,000 | 22/07/2020 | 22/07/2020 | 30/06/2023 | \$0.40 | \$0.1250 | 250,000 | 100% | - |
| | 250,000 | 22/07/2020 | 22/07/2021 | 30/06/2023 | \$0.50 | \$0.1092 | 250,000 | 100% | - |
| | 250,000 | 22/07/2020 | 22/07/2022 | 30/06/2023 | \$0.60 | \$0.0967 | - | - | - |
| Other KMP | | | | | | | | | |
| Mr Lachlan Lynch | 100,000 | 22/07/2020 | 22/07/2020 | 30/06/2023 | \$0.40 | \$0.1250 | 100,000 | 100% | - |
| | 100,000 | 22/07/2020 | 22/07/2020 | 30/06/2023 | \$0.50 | \$0.1092 | 100,000 | 100% | - |
| | 100,000 | 22/07/2020 | 22/07/2020 | 30/06/2023 | \$0.60 | \$0.0967 | 100,000 | 100% | - |

During the financial year ended 30 June 2022, 400,000 (30 June 2021: nil) incentive securities lapsed for KMP of the Company.

(Continued)



The fair value of Incentive Options granted is estimated as at the date of grant using the Black Scholes option valuation model taking into account the terms and conditions upon which the Incentive Options were granted. The table below lists the inputs to the valuation model used for share options granted by the Company to the KMP in the previous table:

| Inputs | Series 1 | Series 2 | Series 3 | Series 4 |
|--------------------------------------|------------|------------|------------|------------|
| Exercise price | A\$0.40 | A\$0.40 | A\$0.50 | A\$0.60 |
| Grant date share price | A\$0.20 | A\$0.29 | A\$0.29 | A\$0.29 |
| Dividend yield ¹ | - | - | - | - |
| Volatility | 95% | 80% | 80% | 80% |
| Risk-free interest rate | 2.22% | 0.282% | 0.282% | 0.282% |
| Grant date | 9-Apr-18 | 16-July-20 | 16-July-20 | 16-July-20 |
| Expiry date | 9-Apr-22 | 30-Jun-23 | 30-Jun-23 | 30-Jun-23 |
| Expected life of option ² | 4.00 years | 3.00 years | 3.00 years | 3.00 years |
| Fair value at grant date | A\$0.1098 | A\$0.1250 | A\$0.1092 | A\$0.0967 |

Notes:

- 1 The dividend yield reflects the assumption that the current dividend payout will remain unchanged.
- 2 The expected life of the options is based on the expiry date of the options.

Details of the values of Incentive Options granted, exercised or lapsed for each KMP during the 2022 financial year are as follows:

| 2022 | Value of Options Granted during the Year \$ | Value of Options exercised during the year \$ | Value of Options expired during the year \$ | Value of Options included in remuneration for the year \$ | Remuneration for the year that consists of Options % |
|-------------------|--|--|--|---|--|
| Directors | | | | | |
| Mr Peter Woodman | - | 15,000 | 43,930 | = | - |
| Mr Peter Muccilli | = | = | - | 13,738 | 5 |
| Total | - | 15,000 | 43,930 | 13,738 | |

During the financial year ended 30 June 2022, Mr Woodman was issued 300,000 shares upon the exercise of \$0.30 unlisted incentive options. The closing share price of the Company on the date of issue (7 October 2021) was \$0.35 which calculates to a value of the options of \$15,000 (being the market price of the shares less exercise price).

Other Transactions

Apollo Group Pty Ltd ("Apollo Group"), a Company of which Mr Mark Pearce is a director and beneficial shareholder, provides corporate, administration and company secretarial services and serviced office facilities to the Company under a services agreement. Either party can terminate the services agreement at any time for any reason by giving one month's written notice. Apollo Group received a monthly retainer of \$20,000 (exclusive of GST) for the provision of these services. Effective 1 July 2022, the monthly retainer has increased to \$24,000 (exclusive of GST). The monthly retainer is reviewed every six to twelve months and is based on Apollo Group's budgeted cost of providing the services to the Company (and other companies utilising same or similar services from Apollo Group) for the next six to twelve month period, with minimal mark-up (if any).

Loans from Key Management Personnel

No loans were provided to or received from Key Management Personnel during the year ended 30 June 2022 (2021: Nil).

End of the audited Remuneration Report.

(Continued)



DIRECTORS' INTERESTS

As at the date of this report, the Directors' interests in the securities of the Company are as follows:

| | Shares ¹ | Unlisted Options ² |
|----------------|---------------------|-------------------------------|
| Ian Middlemas | 3,200,000 | - |
| Peter Woodman | 1,266,666 | - |
| Peter Muccilli | 100,000 | 750,000 |
| Robert Behets | 799,999 | |
| Mark Pearce | 1,333,331 | |

Notes:

TENEMENT SCHEDULE

Tenements held as at the date of the Directors' Report are listed in the table below:

| Reference | Project | State | Status | Interest |
|-----------|-----------------|-------------------|-------------|----------|
| E28/2403 | Orpheus Project | Western Australia | Granted | 70% |
| E63/1281 | Orpheus Project | Western Australia | Granted | 70% |
| E63/1282 | Orpheus Project | Western Australia | Granted | 70% |
| E63/1695 | Orpheus Project | Western Australia | Application | 70% |
| E28/2738 | Orpheus Project | Western Australia | Granted | 100% |
| E28/2957 | Orpheus Project | Western Australia | Granted | 100% |

MEETINGS OF DIRECTORS

The number of meetings of Directors held during the year and the number of meetings attended by each Director was as follows:

| Current Directors | Board Meetings Number Eligible to Attend | Board Meetings Number Attended |
|-------------------|---|-----------------------------------|
| Mr Ian Middlemas | 2 | 2 |
| Mr Peter Woodman | 2 | 2 |
| Mr Peter Muccili | 2 | 2 |
| Mr Robert Behets | 2 | 2 |
| Mr Mark Pearce | 2 | 2 |

There were no Board committees during the financial year. The Board as a whole currently performs the functions of an Audit Committee, Risk Committee, Nomination Committee, and Remuneration Committee, however this will be reviewed should the size and nature of the Company's activities change.

INDEMNIFICATION AND INSURANCE OF OFFICERS

The Company has entered into Deeds of Indemnity with the Directors indemnifying them against certain liabilities and costs to the extent permitted by law.

The Company has paid, or agreed to pay, premiums in respect of Directors' and Officers' Liability Insurance and Company Reimbursement policies for the 12 months ended 30 June 2022 and 2021, which cover all Directors and officers of the Company against liabilities to the extent permitted by the Corporations Act 2001. The policy conditions preclude the Company from any detailed disclosures including premium amount paid.

^{1 &#}x27;Shares' means fully paid ordinary shares in the capital of the Company.

² 'Unlisted Options' means an unlisted option to subscribe for one Share in the capital of the Company.

(Continued)



PROCEEDINGS ON BEHALF OF COMPANY

No person has applied for leave of court to bring proceedings on behalf of the Company or intervene in any proceedings to which the Company is a part for the purpose of taking responsibility on behalf of the Company for all or any part of those proceedings.

The Company was not a party to any such proceedings during the year.

NON-AUDIT SERVICES

Non-audit services provided by our auditors William Buck and related entities for the financial year ended 30 June 2022 amounted to nil (2021: nil).

AUDITOR'S INDEPENDENCE DECLARATION

The lead auditor's independence declaration for the year ended 30 June 2022 has been received and can be found on page 17 of the Directors' Report.

This report is made in accordance with a resolution of the Directors made pursuant to section 298(2) of the Corporations Act 2001.

For and on behalf of the Directors

PETER WOODMAN Managing Director

9 August 2022

COMPETENT PERSONS STATEMENT

The information in this report that relates to Exploration Results is extracted from the following ASX announcements:

- "Initial Fraser Range Diamond Drilling Completed" dated 23 November 2021;
- "Diamond Drilling to Test Fraser Range Nickel Sulphide Target" dated 22 September 2021;
- "June 2021 Quarterly Reports" dated 30 July 2021;
- "Drilling Results Confirm Trace Magmatic Nickel Sulphides" dated 20 July 2021;
- "Trace Magmatic Nickel Sulphides in Multiple Drill Holes" dated 22 April 2021; and
- "Exploration Identifies Three Kilometre Ni-Cu-Co-PGE Target" dated 19 January 2021.

These announcements are available to view at the Company's website on www.constellationresources.com.au. The information in the original ASX Announcements that related to Exploration Results was based on, and fairly represents information compiled by Peter Muccilli, a Competent Person who is a Member of the Australasian Institute of Mining and Metallurgy. Mr Muccilli is a Technical Director of Constellation Resources Limited and a holder of shares and options in Constellation Resources Limited. Mr Muccilli has sufficient experience that is relevant to the styles of mineralisation and types of deposit under consideration, and to the activity being undertaken, to qualify as a Competent Person as defined in the 2012 Edition of the "Australasian Code for Reporting of Exploration Results, Mineral Resources and Ore Reserves" (JORC Code). The Company confirms that it is not aware of any information or data that materially affects the information included in the original market announcements. The Company confirms that the form and context in which the Competent Person's findings are presented have not been materially modified from the original market announcements.

FORWARD LOOKING STATEMENTS

Statements regarding plans with respect to Constellation's project are forward-looking statements. There can be no assurance that the Company's plans for development of its projects will proceed as currently expected. These forward-looking statements are based on the Company's expectations and beliefs concerning future events. Forward looking statements are necessarily subject to risks, uncertainties and other factors, many of which are outside the control of the Company, which could cause actual results to differ materially from such statements. The Company makes no undertaking to subsequently update or revise the forward-looking statements made in this announcement, to reflect the circumstances or events after the date of that announcement.

AUDITOR'S INDEPENDENCE DECLARATION



AUDITOR'S INDEPENDENCE DECLARATION UNDER SECTION 307C OF THE CORPORATIONS ACT 2001 TO THE DIRECTORS OF CONSTELLATION RESOURCES LIMITED

I declare that, to the best of my knowledge and belief during the year ended 30 June 2022 there have been.

- no contraventions of the auditor independence requirements as set out in the Corporations Act 2001 in relation to the audit; and
- no contraventions of any applicable code of professional conduct in relation to the audit.

William Buck

William Buck Audit (WA) Pty Ltd ABN 67 125 012 124

Amar Nathwani

Amar Nathwani Director

Dated this 9th day of August 2022

ACCOUNTANTS & ADVISORS

Level 3, 15 Labouchere Road South Porth WA 6151 PO Box 748 South Porth WA 6951 Telephone: +61 8 6436 2888 williambuck.com

William Buck is an association of firms, each trading under the name of William Buck across Australia and New Zealand with affiliated offices worldwide.

Liability limited by a scheme approved under Professional Standards Legislation. (WB019_2007)



STATEMENT OF PROFIT OR LOSS AND OTHER COMPREHENSIVE INCOME FOR THE YEAR ENDED 30 JUNE 2022



| | Notes | 2022 \$ | 2021 \$ |
|--|-------|-------------|-------------|
| Interest income | | 16,151 | 18,742 |
| Other income | 2 | - | 52,524 |
| Exploration and evaluation expenses | | (1,361,230) | (1,137,660) |
| Administration expenses | | (517,332) | (483,583) |
| Business development expenses | | (49,174) | (6,955) |
| Share based payments expenses | 13 | (18,318) | (124,138) |
| Loss before income tax | | (1,929,903) | (1,681,070) |
| Income tax expense | 4 | - | - |
| Loss for the year | | (1,929,903) | (1,681,070) |
| Loss attributable to members of Constellation Resources Limited | | (1,929,903) | (1,681,070) |
| Other comprehensive income for the year, net of tax | | - | - |
| Total comprehensive loss for the year | | (1,929,903) | (1,681,070) |
| Total comprehensive loss attributable to members of Constellation Resources Limited | | (1,929,903) | (1,681,070) |
| Basic and diluted loss per share attributable to the ordinary equity holders of the company (\$ per share) | 12 | (0.04) | (0.05) |

STATEMENT OF FINANCIAL POSITION

AS AT 30 JUNE 2022



| | | 2022 | 2021 |
|-----------------------------------|-------|-------------|-------------|
| | Notes | \$ | \$ |
| ASSETS | | | |
| Current Assets | | | |
| Cash and cash equivalents | 11 | 3,671,576 | 2,937,105 |
| Other receivables | 3 | 18,096 | 16,307 |
| Total Current Assets | | 3,689,672 | 2,953,412 |
| | | | |
| Non-Current Assets | | | |
| Property, plant and equipment | 5 | 45,825 | 5,330 |
| Exploration and evaluation assets | 6 | 350,000 | 350,000 |
| Total Non-Current Assets | | 395,825 | 355,330 |
| | | | |
| TOTAL ASSETS | | 4,085,497 | 3,308,742 |
| LIABILITIES | | | |
| Current Liabilities | | | |
| Trade and other payables | 7 | 58,825 | 164,983 |
| Provisions | , | 18,765 | 22,622 |
| Total Current Liabilities | | 77,590 | 187,605 |
| Total Garrent Liabilities | | 77,000 | 107,000 |
| TOTAL LIABILITIES | | 77,590 | 187,605 |
| NET ASSETS | | 4,007,907 | 3,121,137 |
| | | | |
| EQUITY | | | |
| Contributed equity | 8 | 9,717,833 | 6,885,690 |
| Reserves | 9 | 1,342,605 | 1,402,005 |
| Accumulated losses | 10 | (7,052,531) | (5,166,558) |
| TOTAL EQUITY | | 4,007,907 | 3,121,137 |

STATEMENT OF CHANGES IN EQUITY FOR THE YEAR ENDED 30 JUNE 2022



| | | | Share Based | Other | |
|--|--------------------|-----------------------|--------------------|-------------------|-----------------|
| | Contributed Equity | Accumulated Losses | Payment Reserve | Equity Reserve | Total Equity |
| | \$ | \$ | \$ | \$ | \$ |
| 2022 | | | | | |
| Balance at 1 July 2021 | 6,885,690 | (5,166,558) | 201,857 | 1,200,148 | 3,121,137 |
| Net loss for the year | - | (1,929,903) | - | - | (1,929,903) |
| Total comprehensive income/(loss) for the year | - | (1,929,903) | - | - | (1,929,903) |
| Transactions with owners recorded directly in equity | | | | | |
| Issue of shares upon exercise of options | 2,799,581 | - | - | - | 2,799,581 |
| Transfer from SBP reserve upon exercise of options | 33,788 | - | (33,788) | - | - |
| Transfer from SBP reserve upon expiry of options | | 43,930 | (43,930) | - | - |
| Share issue costs | (1,226) | - | - | - | (1,226) |
| Share based payment expense | - | - | 18,318 | - | 18,318 |
| Balance at 30 June 2022 | 9,717,833 | (7,052,531) | 142,457 | 1,200,148 | 4,007,907 |
| | | | | | |
| 2021 | | | | | |
| Balance at 1 July 2020 | 6,625,805 | (3,485,488) | 111,120 | 1,200,148 | 4,451,585 |
| Net loss for the year | - | (1,681,070) | - | - | (1,681,070) |
| Total comprehensive income/(loss) for the year | - | (1,681,070) | - | - | (1,681,070) |
| Transactions with owners recorded directly in equity | | | | | |
| Issue of shares upon exercise of options | 226,484 | - | - | - | 226,484 |
| Transfer from SBP reserve upon exercise of options | 33,401 | - | (33,401) | - | - |
| Share based payment expense | - | - | 124,138 | - | 124,138 |
| Balance at 30 June 2021 | 6,885,690 | (5,166,558) | 201,857 | 1,200,148 | 3,121,137 |

STATEMENT OF CASH FLOWS FOR THE YEAR ENDED 30 JUNE 2022



| | | 2022 | 2021 |
|---|-------|-------------|-------------|
| | Notes | \$ | \$ |
| Operating activities | | | |
| Interest received from third parties | | 16,151 | 24,003 |
| COVID-19 cash flow boost | | - | 66,868 |
| Payments to employees and suppliers | | (2,036,419) | (1,688,362) |
| Net cash flows used in operating activities | 11(a) | (2,020,268) | (1,597,491) |
| Investing activities | | | |
| Payments for property, plant and equipment | | (43,616) | (5,598) |
| Net cash flows used in investing activities | | (43,616) | (5,598) |
| Financing activities | | | |
| Proceeds from issue of ordinary shares upon exercise of options | 8 | 2,799,581 | 226,484 |
| Share issue costs | 8 | (1,226) | - |
| Net cash flows from financing activities | | 2,798,355 | 226,484 |
| Net increase/(decrease) in cash and cash equivalents | | 734,471 | (1,376,605) |
| Cash and cash equivalents at the beginning of the year | | 2,937,105 | 4,313,710 |
| Cash and cash equivalents at the end of the year | 11(b) | 3,671,576 | 2,937,105 |

FOR THE YEAR ENDED 30 JUNE 2022



1. STATEMENT OF SIGNIFICANT ACCOUNTING POLICIES

The significant accounting policies adopted in preparing the financial report of Constellation Resources Limited ("Constellation Resources" or "Company") for the year ended 30 June 2022 are stated to assist in a general understanding of the financial report. Constellation Resources is a Company limited by shares, incorporated and domiciled in Australia. The financial report of the Company for the year ended 30 June 2022 was authorised for issue in accordance with a resolution of the Directors on 5 August 2022.

(a) Basis of Preparation

The financial report is a general purpose financial report which has been prepared in accordance with Australian Accounting Standards ("AASBs") and interpretations adopted by the Australian Accounting Standards Board ("AASB") and the Corporations Act 2001. The financial statements comprise the financial statements of the Company. For the purposes of preparing the financial statements, the Company is a for-profit entity. The financial report has also been prepared on a historical cost basis. The financial report is presented in Australian dollars.

(b) Statement of Compliance

The financial report complies with Australian Accounting Standards and International Financial Reporting Standards ("IFRS") as issued by the International Accounting Standards Board.

In the current financial year, the Company has adopted all of the new and revised Standards and Interpretations issued by the AASB that are mandatory for the current annual reporting period. Any new or amended Accounting Standards or Interpretations that are not yet mandatory have not been early adopted.

(c) Issued standards and interpretations not early adopted

Australian Accounting Standards and Interpretations that have recently been issued or amended but are not yet effective have not been adopted by the Company for the reporting period ended 30 June 2022. Those which may be relevant to the Company are set out in the table below, but these are not expected to have any significant impact on the Company's financial statements:

| Standard/Interpretation | Application Date of Standard | Application Date for Company |
|---|------------------------------------|------------------------------------|
| AASB 2020-3 Amendments to Australian Accounting Standards – Annual Improvements 2018-2020 and Other Amendments | 1 January 2022 | 1 July 2022 |
| AASB 2020-1 Amendments to Australian Accounting Standards – Classification of Liabilities as Current or Non-Current | 1 January 2023 | 1 July 2023 |
| AASB 2021-7(a-c) Amendments to Australian Accounting Standards – Effective Date of Amendments to AASB 10 and AASB 128 and Editorial Corrections | 1 January 2025 | 1 July 2025 |

(d) Cash and Cash Equivalents

Cash and cash equivalents include cash on hand, deposits held at call with banks and other short-term highly liquid investments with original maturities of 3 months or less.

(e) Trade and Other Receivables

Trade receivables are recognised and carried at original invoice amount less an expected credit loss provision. An estimate for the expected credit loss is made based on the historical risk of default and expected loss rates at the inception of the transaction. Inputs are selected for the expected credit loss impairment calculation based on the Company's past history, existing market conditions as well as forward looking estimates.

(f) Payables

Liabilities are recognised for amounts to be paid in the future for goods and services received. Trade accounts payable are normally settled within 30 days.

(g) Provisions

Provisions are recognised when the Company has a legal or constructive obligation, as a result of past events, for which it is probable that an outflow of economic benefits will result and that outflow can be reliably measured.

FOR THE YEAR ENDED 30 JUNE 2022 (Continued)



1. STATEMENT OF SIGNIFICANT ACCOUNTING POLICIES (CONTINUED)

(h) Earnings per Share

Basic earnings per share ("EPS") is calculated by dividing the net profit attributable to members of the Company for the reporting period, after excluding any costs of servicing equity, by the weighted average number of ordinary shares of the Company.

Diluted EPS is calculated by dividing the basic EPS earnings, adjusted by the after tax effect of financing costs associated with dilutive potential Ordinary Shares and the effect on revenues and expenses of conversion to Ordinary Shares associated with dilutive potential Ordinary Shares, by the weighted average number of Ordinary Shares and dilutive Ordinary Shares.

(i) Revenue Recognition

Interest revenue is recognised as it accrues, taking into account the effective yield on the financial asset.

(j) Exploration and Evaluation Expenditure

Expenditure on exploration and evaluation is accounted for in accordance with the 'area of interest' method and with AASB 6 *Exploration for and Evaluation of Mineral Resources*, which is the Australian equivalent of IFRS 6. Exploration and evaluation expenditure encompasses expenditures incurred by the Company in connection with the exploration for and evaluation of mineral resources before the technical feasibility and commercial viability of extracting a mineral resource are demonstrable.

For each area of interest, expenditure incurred in the acquisition of rights to explore is capitalised, classified as tangible or intangible, and recognised as an exploration and evaluation asset. Exploration and evaluation assets are measured at cost at recognition and are recorded as an asset if:

- (i) the rights to tenure of the area of interest are current; and
- (ii) at least one of the following conditions is also met:
 - the exploration and evaluation expenditures are expected to be recouped through successful development and exploitation of the area of interest, or alternatively, by its sale; and
 - exploration and evaluation activities in the area of interest have not at the reporting date reached a stage
 which permits a reasonable assessment of the existence or otherwise of economically recoverable reserves,
 and active and significant operations in, or in relation to, the area of interest are continuing.

Exploration and evaluation expenditure incurred by the Company subsequent to the acquisition of the rights to explore is expensed as incurred, up until the technical feasibility and commercial viability of the project has been demonstrated with a bankable feasibility study.

Capitalised exploration costs are reviewed at each reporting date to establish whether an indication of impairment exists. If any such indication exists, the recoverable amount of the capitalised exploration costs is estimated to determine the extent of the impairment loss (if any). Where an impairment loss subsequently reverses, the carrying amount of the asset is increased to the revised estimate of its recoverable amount, but only to the extent that the increased carrying amount does not exceed the carrying amount that would have been determined had no impairment loss been recognised for the asset in previous years.

Where a decision is made to proceed with development, accumulated expenditure is tested for impairment and transferred to development properties, and then amortised over the life of the reserves associated with the area of interest once mining operations have commenced. Recoverability of the carrying amount of the exploration and evaluation assets is dependent on successful development and commercial exploitation, or alternatively, sale of the respective areas of interest.

(k) Goods and Services Tax

Revenues, expenses and assets are recognised net of the amount of GST, except where the amount of GST incurred is not recoverable from the Australian Tax Office. In these circumstances the GST is recognised as part of the cost of acquisition of the asset or as part of the expense. Receivables and payables in the statement of financial position are shown inclusive of GST. Cash flows are presented in the statement of cash flows on a gross basis, except for the GST component of investing and financing activities, which are disclosed as operating cash flows.

FOR THE YEAR ENDED 30 JUNE 2022 (Continued)



1. STATEMENT OF SIGNIFICANT ACCOUNTING POLICIES (CONTINUED)

(I) Use and Revision of Accounting Estimates

The preparation of the financial report requires management to make judgements, estimates and assumptions that affect the application of accounting policies and the reported amounts of assets, liabilities, income and expenses. Actual results may differ from these estimates. The estimates and underlying assumptions are reviewed on an ongoing basis. Revisions to accounting estimates are recognised in the period in which the estimate is revised if the revision affects only that period, or in the period of the revision and future periods if the revision affects both current and future periods.

In particular, information about significant areas of estimation uncertainty and critical judgements in applying accounting policies that have the most significant effect on the amounts recognised in the financial statements are described Note 1(v).

(m) Income Tax

The income tax expense for the period is the tax payable on the current period's taxable income based on the notional income tax rate for each jurisdiction adjusted by changes in deferred tax assets and liabilities attributable to temporary differences between the tax bases of assets and liabilities and their carrying amounts in the financial statements, and to unused tax losses.

Deferred tax assets and liabilities are recognised for temporary differences at the tax rates expected to apply when the assets are recovered or liabilities are settled, based on those tax rates which are enacted or substantively enacted for each jurisdiction. The relevant tax rates are applied to the cumulative amounts of deductible and taxable temporary differences to measure the deferred tax asset or liability. An exception is made for certain temporary differences arising from the initial recognition of an asset or a liability. No deferred tax asset or liability is recognised in relation to these temporary differences if they arose on goodwill or in a transaction, other than a business combination, that at the time of the transaction did not affect either accounting profit or taxable profit or loss.

Deferred tax assets are recognised for deductible temporary differences and unused tax losses only if it is probable that future taxable amounts will be available to utilise those temporary differences and losses. The carrying amount of deferred income tax assets is reviewed at each reporting date and reduced to the extent that it is no longer probable that sufficient taxable profit will be available to allow all or part of the deferred income tax asset to be utilised. Unrecognised deferred income tax assets are reassessed at each balance date and are recognised to the extent that it has become probable that future taxable profit will allow the deferred tax asset to be recovered.

Current and deferred tax balances attributable to amounts recognised directly in equity are also recognised directly in equity. Deferred tax assets and deferred tax liabilities are offset only if a legally enforceable right exists to set off current tax assets against tax liabilities and the deferred tax liabilities relate to the same taxable entity and the same taxation authority.

(n) Issued Capital

Ordinary Shares are classified as equity. Issued and paid up capital is recognised at the fair value of the consideration received by the Company. Incremental costs directly attributable to the issue of new shares or options are shown in equity as a deduction, net of tax, from the proceeds.

(o) Dividends

Provision is made for the amount of any dividend declared, being appropriately authorised and no longer at the discretion of the Company, on or before the end of the year but not distributed at reporting date. grants are intended to compensate. If the grant relates to expenses or losses already incurred by the entity, or to provide immediate financial support to the entity with no future related costs, the income is recognised in the period in which it becomes receivable.

(p) Interests in Joint Operations

The Company's share of the assets, liabilities, revenue and expenses of joint venture operations are included in the appropriate items of the financial statements. Details of the Company's interests in joint operations are shown at Note 19.

FOR THE YEAR ENDED 30 JUNE 2022 (Continued)



(q) Impairment of Non-Financial Assets

The Company assesses at each reporting date whether there is an indication that an asset may be impaired. If any such indication exists, or when annual impairment testing for an asset is required, the Company makes an estimate of the asset's recoverable amount. An asset's recoverable amount is the higher of its fair value less costs to sell and its value in use and is determined for an individual asset, unless the asset does not generate cash inflows that are largely independent of those from other assets or groups of assets and the asset's value in use cannot be estimated to be close to its fair value. In such cases the asset is tested for impairment as part of the cash-generating unit to which it belongs. When the carrying amount of an asset or cash-generating unit exceeds its recoverable amount, the asset or cash-generating unit is considered impaired and is written down to its recoverable amount. In assessing the value in use, the estimated future cash flows are discounted to their present value using a pre-tax discount rate that reflects current market assessments of the time value of money and the risks specific to the asset.

(r) Share-Based Payments

Equity-settled share-based payments are provided to officers, employees, consultants and other advisors. These share-based payments are measured at the fair value of the equity instrument at the grant date. Fair value is determined using an appropriate option pricing model. The fair value determined at the grant date is expensed on a straight-line basis over the vesting period, based on the Company's estimate of equity instruments that will eventually vest. At each reporting date, the Company revises its estimate of the number of equity instruments expected to vest. The impact of the revision of the original estimates, if any, is recognised in profit or loss over the remaining vesting period, with a corresponding adjustment to the share based payments reserve. Equity-settled share-based payments may also be provided as consideration for the acquisition of assets. Where ordinary shares are issued, the transaction is recorded at fair value based on the quoted price of the ordinary shares at the date of issue. The acquisition is then recorded as an asset or expensed in accordance with accounting standards.

(s) Plant and Equipment

(i) Cost and valuation

All classes of plant and equipment are measured at cost. Where assets have been revalued, the potential effect of the capital gains tax on disposal has not been taken into account in the determination of the revalued carrying amount. Where it is expected that a liability for capital gains tax will arise, this expected amount is disclosed by way of note.

(ii) Depreciation

Depreciation is provided on a straight-line basis on all property, plant and equipment. Computer equipment is depreciated over a three year useful life.

(t) Operating Segments

An operating segment is a component of an entity that engages in business activities from which it may earn revenues and incur expenses (including revenues and expenses relating to transactions with other components of the same entity), whose operating results are regularly reviewed by the entity's chief operating decision maker to make decisions about resources to be allocated to the segment and assess its performance and for which discrete financial information is available. The chief operating decision maker has been identified as the Board of Directors, taken as a whole. This includes start up operations which are yet to earn revenues. Management will also consider other factors in determining operating segments such as the existence of a line manager and the level of segment information presented to the board of directors.

Operating segments have been identified based on the information provided to the Board of Directors. The Company aggregates two or more operating segments when they have similar economic characteristics. Operating segments that meet the quantitative criteria as prescribed by AASB 8 are reported separately. However, an operating segment that does not meet the quantitative criteria is still reported separately where information about the segment would be useful to users of the financial statements. Information about other business activities and operating segments that are below the quantitative criteria are combined and disclosed in a separate category for "all other segments".

FOR THE YEAR ENDED 30 JUNE 2022 (Continued)



1. STATEMENT OF SIGNIFICANT ACCOUNTING POLICIES (CONTINUED)

(u) Government Grants

Government grants are recognised when there is reasonable assurance that the Company will comply with the conditions attaching to the grant and that the grant will be received. Government grants are recognised in profit or loss on a systematic basis over the periods in which the entity recognises as expenses the related costs for which

(v) Significant judgements and key assumptions

The directors evaluate estimates and judgements incorporated into the financial report based on historical knowledge and best available current information. Estimates assume a reasonable expectation of future events and are based on current trends and economic data, obtained both externally and within the Company.

(i) Key judgements

The Company capitalises expenditure incurred in the acquisition of rights to explore and records this as an asset where it is considered likely to be recoverable or where the activities have not reached a stage which permits a reasonable assessment of the existence of reserves (Note 1(j)). There are areas of interest from which no reserves have been extracted, but the directors are of the continued belief that such expenditure should not be written off since the activities have not reached a stage which permits a reasonable assessment of the existence of reserves.

The Company recognises share based payments in accordance with the policy at Note 1(r). Key judgements include the option valuation and estimate of the number of options likely to vest.

During a previous financial year, a new virus ("COVID-19") emerged and infections started to occur around the globe. Subsequently, on 11 March, 2020, the World Health Organisation ("WHO") declared it a pandemic and national governments have implemented a range of policies and actions to combat it. The outbreak of COVID-19 has resulted in quarantines, supply chain disruptions, lower consumer demand and general market uncertainty which caused market volatility. If the financial markets and/or the overall economy are impacted for an extended period, the Company's results may be materially adversely affected. Management will continue to monitor developments, their impact on the Company including its operations and the values and estimates reported in the financial statements and accompanying notes. There was no material financial impact on the Company as a result of COVID-19 during the current or previous financial year.

2. INCOME AND EXPENSES

| | 2022 | 2021 |
|--|---------|---------|
| | \$ | \$ |
| Other Income | | |
| COVID-19 cash flow boost | - | 52,524 |
| | - | 52,524 |
| | | _ |
| Employee benefits expense included in profit or loss | | |
| Wages, salaries and fees | 541,000 | 576,538 |
| Defined contribution plans | 54,100 | 42,801 |
| Share based payment expenses | 13,738 | 68,280 |
| | 608,838 | 687,619 |

3. OTHER RECEIVABLES

| | 2022 | 2021 |
|---------------------|--------|--------|
| | \$ | \$ |
| Interest receivable | 35 | 9 |
| GST receivable | 18,061 | 16,298 |
| | 18,096 | 16,307 |

FOR THE YEAR ENDED 30 JUNE 2022 (Continued)



4. INCOME TAX

| | 2022 | 2021 |
|--|-------------|-------------|
| | \$ | \$ |
| (a) Recognised in the Statement of Comprehensive Income | | |
| Deferred income tax | | |
| Origination and reversal of temporary differences | (573,843) | (482,837) |
| Adjustments in respect of income tax of previous years | 2,328 | (10,280) |
| Deferred tax assets not brought to account | 571,515 | 493,117 |
| Income tax expense reported in the statement of comprehensive income | - | 493,117 |
| (b) Reconciliation Between Tax Expense and Accounting Loss Before Income Tax | | |
| Accounting loss before income tax | (1,929,903) | (1,681,070) |
| At the domestic income tax rate of 30% (2021: 30%) | (578,971) | (504,321) |
| Expenditure not allowable for income tax purposes | 5,495 | 37,241 |
| Capital allowances | (367) | 57,241 |
| Income not assessable for income tax purposes | (307) | (15,757) |
| Adjustments in respect of income tax of previous years | 2,328 | (10,280) |
| Deferred tax assets not brought to account | 571,515 | 493,117 |
| Income tax expense attributable to loss | - | - |
| | | |
| (c) Deferred Tax Assets and Liabilities Deferred income tax at 30 June relates to the following: | | |
| Deferred Tax Liabilities | | |
| Accrued interest | 11 | 3 |
| Deferred tax assets used to offset deferred tax liabilities | (11) | (3) |
| Deletted tax assets used to offset defetted tax flabilities | - (11) | (3) |
| Deferred Tax Assets | | |
| Accrued expenditure | 9,747 | 8,828 |
| Provisions | 5,630 | 6,787 |
| Capital allowances | 7,606 | 29,769 |
| Tax losses available to offset against future taxable income | 2,152,010 | 1,558,088 |
| Deferred tax assets used to offset deferred tax liabilities | (11) | (3) |
| Deferred tax assets not brought to account | (2,174,982) | (1,603,469) |
| | | - |

The benefit of deferred tax assets not brought to account will only be brought to account if:

- future assessable income is derived of a nature and of an amount sufficient to enable the benefit to be realised;
- the conditions for deductibility imposed by tax legislation continue to be complied with; and
- no changes in tax legislation adversely affect the Company in realising the benefit.

FOR THE YEAR ENDED 30 JUNE 2022 (Continued)



5. PROPERTY, PLANT AND EQUIPMENT

| | 2022 | 2021 |
|----------------------------|---------|---------|
| | \$ | \$ |
| Computer Equipment | | |
| At cost | 11,642 | 11,642 |
| Accumulated depreciation | (9,242) | (6,312) |
| Carrying amount at 30 June | 2,400 | 5,330 |
| | | |
| Plant and Equipment | | |
| At cost | 43,616 | - |
| Accumulated depreciation | (191) | - |
| Carrying amount at 30 June | 43,425 | - |
| Reconciliation | | |
| Carrying amount at 1 July | 5,330 | 463 |
| Additions | 43,616 | 7,397 |
| Depreciation | (3,121) | (2,530) |
| Carrying amount at 30 June | 45,825 | 5,330 |

6. EXPLORATION AND EVALUATION ASSETS

| | Notes | 2022 | 2021 |
|---|-------|---------|---------|
| | | \$ | \$ |
| (a) Exploration and evaluation assets by area of interest | | | |
| Orpheus Project (Fraser Range - Western Australia) | 6(b) | 350,000 | 350,000 |
| Total exploration and evaluation assets | | 350,000 | 350,000 |
| (b) Reconciliation of carrying amount: | | | |
| Carrying amount at beginning of year | | 350,000 | 350,000 |
| Impairment of carrying value | | - | - |
| Balance at end of financial year ⁽¹⁾ | | 350,000 | 350,000 |

Notes:

7. TRADE AND OTHER PAYABLES

| | 2022 | 2021 |
|------------------|--------|---------|
| | \$ | \$ |
| Trade payables | 26,335 | 135,557 |
| Accrued expenses | 32,490 | 29,426 |
| | 58,825 | 164,983 |

¹ The ultimate recoupment of costs carried forward for exploration and evaluation expenditure is dependent on the successful development and commercial exploitation or sale of the respective areas of interest.

FOR THE YEAR ENDED 30 JUNE 2022 (Continued)



8. CONTRIBUTED EQUITY

| | Notes | 2022 | 2021 |
|---|-------|-----------|-----------|
| | | \$ | \$ |
| (a) Issued Capital | | | |
| 49,905,426 (2021: 36,057,520) Ordinary Shares | 8(b) | 9,717,833 | 6,885,690 |
| | | 9,717,833 | 6,885,690 |

(b) Movements in Ordinary Shares During the Past Two Years Were as Follows:

| | | Number of | Issue Price | |
|-----------|--|--------------------|----------------|-----------|
| Date | Details | Ordinary Shares | \$ | \$ |
| 2022 | | | | |
| 1-Jul-21 | Opening balance | 36,057,520 | | 6,885,690 |
| 7-Oct-21 | Exercise of \$0.30 unlisted incentive options | 300,000 | \$0.30 | 90,000 |
| 7-Oct-21 | Transfer from SBP reserve upon exercise of options | - | - | 33,788 |
| Various | Exercise of listed options | 13,547,906 | \$0.20 | 2,709,581 |
| 30-Jun-22 | Share issue costs | - | - | (1,226) |
| 30-Jun-22 | Closing balance | 49,905,426 | | 9,717,833 |
| | | | | _ |
| 2021 | | | | |
| 1-Jul-20 | Opening balance | 35,000,100 | - | 6,625,805 |
| 17-Mar-21 | Exercise of \$0.25 unlisted incentive options | 300,000 | \$0.25 | 75,000 |
| 17-Mar-21 | Transfer from SBP reserve upon exercise of options | - | - | 33,401 |
| Various | Exercise of listed options | 757,420 | \$0.20 | 151,484 |
| 30-Jun-21 | Closing balance | 36,057,520 | - | 6,885,690 |

(c) Rights Attaching to Ordinary Shares

The rights attaching to fully paid ordinary shares ("**Ordinary Shares**") arise from a combination of the Company's Constitution, statute and general law. The clauses of the Constitution contain the internal rules of the Company and define matters such as the rights, duties and powers of its shareholders and directors, including provisions to the following effect (when read in conjunction with the Corporations Act 2001 or Listing Rules).

(i) Shares

The issue of shares in the capital of the Company and options over unissued shares by the Company is under the control of the directors, subject to the Corporations Act 2001 and any rights attached to any special class of shares.

(ii) Meetings of Members

Directors may call a meeting of members whenever they think fit. Members may call a meeting as provided by the Corporations Act 2001. The Constitution contains provisions prescribing the content requirements of notices of meetings of members and all members are entitled to a notice of meeting. A meeting may be held in two or more places linked together by audio-visual communication devices. A quorum for a meeting of members is 2 shareholders.

(iii) Voting

Subject to any rights or restrictions at the time being attached to any shares or class of shares of the Company, each member of the Company is entitled to receive notice of, attend and vote at a general meeting. Resolutions of members will be decided by a show of hands unless a poll is demanded. On a show of hands each eligible voter present has one vote. However, where a person present at a general meeting represents personally or by proxy, attorney or representative more than one member, on a show of hands the person is entitled to one vote only despite the number of members the person represents. On a poll each eligible member has one vote for each fully paid share held and a fraction of a vote for each partly paid share determined by the amount paid up on that share.

(iv) Changes to the Constitution

The Company's Constitution can only be amended by a special resolution passed by at least three quarters of the members present and voting at a general meeting of the Company. At least 28 days' written notice specifying the intention to propose the resolution as a special resolution must be given.

FOR THE YEAR ENDED 30 JUNE 2022 (Continued)



9. RESERVES

| | | 2022 | 2021 | |
|------------------------------|------|-----------|-----------|--|
| | Note | \$ | \$ | |
| Share-based payments reserve | 9(b) | 142,457 | 201,857 | |
| Other equity reserve | 9(d) | 1,200,148 | 1,200,148 | |
| | | 1,342,605 | 1,402,005 | |

(a) Nature and Purpose of Share-based Payments Reserve

The share-based payments reserve is used to record the fair value of Unlisted Options issued by the Company.

(b) Movements in the share-based payments reserve during the past two years were as follows:

| | | Number of Incentive | |
|-------------|--|---------------------|----------|
| Date | Details | Options | \$ |
| 2022 | | | |
| 1 Jul 2021 | Opening balance | 2,000,000 | 201,857 |
| 7 Oct 2021 | Transfer from SBP reserve upon exercise of options | (300,000) | (33,788) |
| 9 Apr 2022 | Transfer from SBP reserve upon expiry of options | (400,000) | (43,930) |
| 30 Jun 2022 | Share-based payment expense | - | 18,318 |
| 30 Jun 2022 | Closing balance | 1,300,000 | 142,457 |
| | | | |
| 2021 | | | |
| 1 Jul 2020 | Opening balance | 1,000,000 | 111,120 |
| 20 Jul 2020 | Issue of unlisted incentive options | 1,300,000 | - |
| 17 Mar 2021 | Transfer from SBP reserve upon exercise of options | (300,000) | (33,401) |
| 30 Jun 2021 | Share-based payment expense | - | 124,138 |
| 30 Jun 2021 | Closing balance | 2,000,000 | 201,857 |

(c) Terms and Conditions of Unlisted Incentive Options

The Unlisted Options are granted based upon the following terms and conditions:

- Each Unlisted Option entitles the holder to the right to subscribe for one Ordinary Share upon the exercise of each Unlisted Option;
- The Unlisted Options outstanding at the end of the financial year have the following exercise prices and expiry dates:
 - 433,333 Unlisted Options exercisable at \$0.40 each on or before 30 June 2023 (vested 20 July 2020);
 - 433,333 Unlisted Options exercisable at \$0.50 each on or before 30 June 2023 (100,000 vested 20 July 2020, 333,333 vested 20 July 2021); and
 - 433,334 Unlisted Options exercisable at \$0.60 each on or before 30 June 2023 (100,000 vested 20 July 2020, 333,334 vest 20 July 2022).
- The Unlisted Options are exercisable at any time prior to the Expiry Date, subject to vesting conditions being satisfied (if applicable);
- Ordinary Shares issued on exercise of the Unlisted Options rank equally with the then Ordinary Shares of the Company;
- Application will be made by the Company to ASX for official quotation of the Ordinary Shares issued upon the exercise
 of the Unlisted Options;
- If there is any reconstruction of the issued share capital of the Company, the rights of the Unlisted Option holders
 may be varied to comply with the ASX Listing Rules which apply to the reconstruction at the time of the reconstruction;
 and
- No application for quotation of the Unlisted Incentive Options will be made by the Company.

FOR THE YEAR ENDED 30 JUNE 2022 (Continued)



9. RESERVES (CONTINUED)

(d) Other Equity Reserve

On 30 April 2018, the Company entered into a Debt for Equity Subscription Agreement with its parent entity Apollo Minerals. Under the terms of the agreement, Apollo Minerals agreed to forgive all loan advances made to the Company in relation to exploration activities at the Orpheus Project. The balance of the loan as at the date of forgiveness was \$1,200,148. As the transaction was between a parent entity and subsidiary, the forgiven amount has been recognised directly in equity.

10. ACCUMULATED LOSSES

| | 2022 | 2021 |
|---|-------------|-------------|
| | \$ | \$ |
| Balance at 1 July | (5,166,558) | (3,485,488) |
| Net loss for the year | (1,929,903) | (1,681,070) |
| Transfer from SBP reserve upon expiry of unlisted incentive options | 43,930 | - |
| Balance at 30 June | (7,052,531) | (5,166,558) |

11. STATEMENT OF CASH FLOWS RECONCILIATION

| | 2022 | 2021 |
|--|-------------|-------------|
| | \$ | \$ |
| (a) Reconciliation of the Net Loss After Tax to the Net Cash Flows from Operations | | |
| Loss for the year | (1,929,903) | (1,681,070) |
| Adjustment for non-cash income and expense items | | |
| Depreciation of plant and equipment | 3,121 | 2,530 |
| Share based payment expense | 18,318 | 124,138 |
| Change in operating assets and liabilities | | |
| Decrease/(Increase) in trade and other receivables | (1,789) | 60,100 |
| Increase/(decrease) in trade and other payables | (106,158) | (113,128) |
| Increase/(decrease) in provisions | (3,857) | 9,939 |
| Net cash outflow from operating activities | (2,020,268) | (1,597,491) |
| (b) Reconciliation of Cash | | |
| Cash at bank and on hand | 3,671,576 | 2,937,105 |
| Balance at 30 June | 3,671,576 | 2,937,105 |

(c) Non-cash financing and investing activities

There were no non-cash financing or investing activities during the year ended 30 June 2022 or 30 June 2021.

FOR THE YEAR ENDED 30 JUNE 2022 (Continued)



12. EARNINGS PER SHARE

The following reflects the income and share data used in the calculations of basic and diluted earnings per share:

| | 2022 \$ | 2021 \$ |
|---|------------|------------|
| Basic and diluted loss per share (\$ per share) | (0.04) | (0.05) |
| | (0.04) | (0.05) |

| | 2022 \$ | 2021 \$ |
|--|-------------|-------------|
| Net loss attributable to members of the parent used in calculating basic | | |
| and diluted earnings per share: | (1,929,903) | (1,681,070) |
| Earnings used in calculating basic and dilutive earnings per share | (1,929,903) | (1,681,070) |

| | Number of Ordinary Shares 2022 | Number of Ordinary Shares 2021 |
|--|--------------------------------|--------------------------------|
| Weighted average number of Ordinary Shares used in calculating basic and dilutive earnings per share | 48,847,263 | 35,218,016 |

(a) Non-Dilutive Securities

As at reporting date, 1,300,000 Unlisted Options (which represent 1,300,000 potential Ordinary Shares) were considered non-dilutive as they would decrease the loss per share.

(b) Conversions, Calls, Subscriptions or Issues after 30 June 2022

Subsequent to 30 June 2022, no Ordinary Shares were issued as a result of the conversion of options.

There were no other conversions to, calls of, or subscriptions for Ordinary Shares or issues of potential Ordinary Shares since the reporting date and before the completion of this financial report.

13. SHARE BASED PAYMENTS

(a) Recognised Share-based Payment Expense

From time to time, the Company provides incentive options to officers, employees, consultants and other key advisors as part of remuneration and incentive arrangements. The number of options granted, and the terms of the options granted are determined by the Board. Shareholder approval is sought where required.

During the past two years, the following equity-settled share-based payments have been recognised:

| | 2022 | 2021 |
|--|--------|---------|
| | \$ | \$ |
| Expense arising from equity-settled share-based payment transactions | 18,318 | 124,138 |

(b) Summary of Unlisted Options Granted as Share-based Payments

The following incentive options were granted as share-based payments during the past two financial years:

| Security Type | Number | Grant Date | Expiry Date | Vesting Date | Exercise Price \$ | Fair Value \$ |
|------------------|---------|---------------|----------------|-----------------|----------------------|---------------------|
| Options | 433,333 | 16-Jul-20 | 30-Jun-23 | 20-Jul-20 | \$0.40 | \$0.1250 |
| Options | 333,333 | 16-Jul-20 | 30-Jun-23 | 20-Jul-21 | \$0.50 | \$0.1092 |
| Options | 100,000 | 16-Jul-20 | 30-Jun-23 | 20-Jul-20 | \$0.50 | \$0.1092 |
| Options | 333,334 | 16-Jul-20 | 30-Jun-23 | 20-Jul-22 | \$0.60 | \$0.0967 |
| Options | 100,000 | 16-Jul-20 | 30-Jun-23 | 20-Jul-20 | \$0.60 | \$0.0967 |

FOR THE YEAR ENDED 30 JUNE 2022 (Continued)



13. SHARE BASED PAYMENTS (CONTINUED)

The following table illustrates the number and weighted average exercise prices (WAEP) of Unlisted Options granted as share-based payments at the beginning and end of the financial year:

| | 2022 Number | 2022 WAEP | 2021 Number | 2021 WAEP |
|----------------------------------|----------------|--------------|----------------|--------------|
| Outstanding at beginning of year | 2,000,000 | \$0.45 | 1,000,000 | \$0.33 |
| Issued during the year | - | - | 1,300,000 | \$0.50 |
| Exercised during the year | (300,000) | \$0.30 | (300,000) | \$0.25 |
| Expired during the year | (400,000) | \$0.40 | - | - |
| Outstanding at end of year | 1,300,000 | \$0.50 | 2,000,000 | \$0.45 |

The outstanding balance of options issued as share based payments as at 30 June 2022 is represented by:

- 433,333 Unlisted Options exercisable at \$0.40 each on or before 30 June 2023 (vested 20 July 2020);
- 433,333 Unlisted Options exercisable at \$0.50 each on or before 30 June 2023 (100,000 vested 20 July 2020, 333,333 vested 20 July 2021); and
- 433,334 Unlisted Options exercisable at \$0.60 each on or before 30 June 2023 (100,000 vested 20 July 2020, 333,334 vest 20 July 2022).

(c) Weighted Average Remaining Contractual Life

At 30 June 2022, the weighted average remaining contractual life of unlisted options on issue that had been granted as share-based payments was 1.0 years (2021: 1.5 years).

(d) Range of Exercise Prices

At 30 June 2022, the range of exercise prices of Unlisted Options on issue that had been granted as share-based payments was \$0.40 to \$0.60 (2021: \$0.30 to \$0.60).

(e) Weighted Average Fair Value

The weighted average fair value of Incentive Options that have been granted as share-based payments by the Company is \$0.1103 (2021: \$0.1106).

(f) Option Pricing Models

The fair value of Incentive Options granted is estimated as at the date of grant using the Black Scholes option valuation model taking into account the terms and conditions upon which the Incentive Options were granted. The table below lists the inputs to the valuation model used for share options granted by the Company:

| Inputs | | | |
|--------------------------------------|------------|------------|------------|
| Exercise price | A\$0.40 | A\$0.50 | A\$0.60 |
| Grant date share price | A\$0.29 | A\$0.29 | A\$0.29 |
| Dividend yield ¹ | - | - | - |
| Volatility | 80% | 80% | 80% |
| Risk-free interest rate | 0.282% | 0.282% | 0.282% |
| Grant date | 16-July-20 | 16-July-20 | 16-July-20 |
| Expiry date | 30-Jun-23 | 30-Jun-23 | 30-Jun-23 |
| Expected life of option ² | 3.00 years | 3.00 years | 3.00 years |
| Fair value at grant date | A\$0.1250 | A\$0.1092 | A\$0.0967 |

Notes:

The dividend yield reflects the assumption that the current dividend payout will remain unchanged.

² The expected life of the options is based on the expiry date of the options.

FOR THE YEAR ENDED 30 JUNE 2022 (Continued)



14. RELATED PARTIES

Transactions with Key Management Personnel are included at Note 15. There are no other related parties of the Company.

15. KEY MANAGEMENT PERSONNEL

(a) Details of Key Management Personnel

The KMP of the Company during the financial year were as follows:

Current Directors

Mr Ian Middlemas Chairman

Mr Peter Woodman
Mr Peter Muccilli
Mr Robert Behets
Mr Mark Pearce
Mr Mark Pearce
Mr Mark Pearce
Mr Mark Pearce
Mn Managing Director
Technical Director
Non-Executive Director

Other KMP

Mr Lachlan Lynch Company Secretary

Unless otherwise disclosed, KMP held their position from 1 July 2021 until 30 June 2022.

(b) Remuneration of Key Management Personnel

| | 2022 | 2021 |
|------------------------------|---------|---------|
| | \$ | \$ |
| Short-term employee benefits | 541,000 | 576,538 |
| Post-employment benefits | 54,100 | 42,801 |
| Share-based payments | 13,738 | 101,319 |
| | 608,838 | 720,658 |

(c) Loans from Key Management Personnel

No loans were provided to or received from Key Management Personnel during the year ended 30 June 2022 (2021: Nil).

(d) Other Transactions

Apollo Group Pty Ltd ("Apollo Group"), a Company of which Mr Mark Pearce is a director and beneficial shareholder, provides corporate, administration and company secretarial services and serviced office facilities to the Company under a services agreement. Either party can terminate the services agreement at any time for any reason by giving one month's written notice. Apollo Group received a monthly retainer of \$20,000 (exclusive of GST) for the provision of these services. Effective 1 July 2022, the monthly retainer has increased to \$24,000 (exclusive of GST). The monthly retainer is reviewed every six to twelve months and is based on Apollo Group's budgeted cost of providing the services to the Company (and other companies utilising same or similar services from Apollo Group) for the next six to twelve month period, with minimal mark-up (if any).

16. SEGMENT INFORMATION

AASB 8 requires operating segments to be identified on the basis of internal reports about components of the Company that are regularly reviewed by the chief operating decision maker in order to allocate resources to the segment and to assess its performance.

The Company operates in one segment, being exploration for mineral resources and in one geographical location being Australia. This is the basis on which internal reports are provided to the Directors for assessing performance and determining the allocation of resources within the Company.

FOR THE YEAR ENDED 30 JUNE 2022 (Continued)



17. FINANCIAL RISK MANAGEMENT OBJECTIVES AND POLICIES

Overview

The Company's principal financial instruments comprise cash and cash equivalents, trade and other receivables and trade and other payables. The main risks arising from the Company's financial instruments are liquidity risk, interest rate risk and credit risk.

This note presents information about the Company's exposure to the above risks, its objectives, policies and processes for measuring and managing risk, and the management of capital. Other than as disclosed, there have been no significant changes since the previous financial year to the exposure or management of these risks.

The Company manages its exposure to key financial risks in accordance with the Company's financial risk management policy. Key risks are monitored and reviewed as circumstances change (e.g. acquisition of a new project) and policies are revised as required. The overall objective of the Company's financial risk management policy is to support the delivery of the Company's financial targets whilst protecting future financial security.

Given the nature and size of the business and uncertainty as to the timing and amount of cash inflows and outflows, the Company does not enter into derivative transactions to mitigate the financial risks. In addition, the Company's policy is that no trading in financial instruments shall be undertaken for the purposes of making speculative gains. As the Company's operations change, the Directors will review this policy periodically going forward.

The Board of Directors has overall responsibility for the establishment and oversight of the risk management framework. The Board reviews and agrees policies for managing the Company's financial risks as summarised below.

(a) Liquidity Risk

Liquidity risk is the risk that the Company will not be able to meet its financial obligations as they fall due. The Board's approach to managing liquidity is to ensure, as far as possible, that the Company will always have sufficient liquidity to meet its liabilities when due.

The contractual maturities of financial liabilities, including estimated interest payments, are provided below. There are no netting arrangements in respect of financial liabilities.

| 2022 | ≤6 Months A\$ | 6-12 Months A\$ | 1-5 Years A\$ | ≥5 Years A\$ | Total A\$ |
|--------------------------|------------------|-----------------------|------------------|-----------------|--------------|
| Financial Liabilities | | | | | |
| Trade and other payables | 58,825 | - | - | - | 58,825 |
| | 58,825 | - | - | - | 58,825 |

| | ≤6 Months | 6-12 Months | 1-5 Years | ≥5 Years | Total |
|--------------------------|-----------|----------------|-----------|----------|-------------|
| 2021 | A\$ | A\$ | A\$ | A\$ | A \$ |
| Financial Liabilities | | | | | |
| Trade and other payables | 164,983 | - | - | - | 164,983 |
| | 164,983 | - | - | • | 164,983 |

(b) Commodity Price Risk

The Company is exposed to commodity price risk. These commodity prices can be volatile and are influenced by factors beyond the Company's control. As the Company is currently engaged in exploration and business development activities, no sales of commodities are forecast for the next 12 months, and accordingly, no hedging or derivative transactions have been used to manage commodity price risk.

FOR THE YEAR ENDED 30 JUNE 2022 (Continued)



17. FINANCIAL RISK MANAGEMENT OBJECTIVES AND POLICIES (CONTINUED)

(c) Capital Management

The Company manages its capital to ensure that it will be able to continue as a going concern while financing the development of its projects through primarily equity based financing. The Board's policy is to maintain a strong capital base so as to maintain investor, creditor and market confidence and to sustain future development of the business. Given the stage of the Company, the Board's objective is to minimise debt and to raise funds as required through the issue of new shares.

The Company is not subject to externally imposed capital requirements.

There were no changes in the Company's approach to capital management during the year. During the next 12 months, the Company will continue to explore financing opportunities, primarily consisting of additional issues of equity should it be required.

(d) Fair Value

The net fair value of financial assets and financial liabilities approximates their carrying value as at 30 June 2022 and 30 June 2021.

(e) Interest Rate Risk

The Company's exposure to the risk of changes in market interest rates relates primarily to the cash and short-term deposits with a floating interest rate.

These financial assets with variable rates expose the Company to cash flow interest rate risk. All other financial assets and liabilities, in the form of receivables and payables are non-interest bearing.

At the reporting date, the interest rate profile of the Company's interest-bearing financial instruments was:

| | 2022 | 2021 |
|--|-----------|-----------|
| | \$ | \$ |
| Interest-bearing financial instruments | | _ |
| Cash and cash equivalents | 3,671,576 | 2,937,105 |
| | 3,671,576 | 2,937,105 |

The Company's cash at bank and on hand had a weighted average floating interest rate at year end of 0.55% (2021: 0.35%). The Company currently does not engage in any hedging or derivative transactions to manage interest rate risk.

Interest rate sensitivity

A sensitivity of 20 basis points has been selected as this is considered reasonable given the current level of both short term and long term interest rates. A 20 basis point movement in interest rates at the reporting date would have increased (decreased) equity and profit and loss by the amounts shown below. This analysis assumes that all other variables, remain constant.

| | Profit o | Profit or loss | | ity |
|---------------------------|------------------|------------------|------------------|------------------|
| | 20bp Increase | 20bp Decrease | 20bp Increase | 20bp Decrease |
| 2022 | | | | |
| Cash and cash equivalents | 4,053 | (4,053) | 4,053 | (4,053) |
| 2021 | | | | |
| Cash and cash equivalents | 2,063 | (2,063) | 2,063 | (2,063) |

FOR THE YEAR ENDED 30 JUNE 2022 (Continued)



17. FINANCIAL RISK MANAGEMENT OBJECTIVES AND POLICIES (CONTINUED)

(f) Credit Risk

Credit risk is the risk of financial loss to the Company if a customer or counterparty to a financial instrument fails to meet its contractual obligations. This arises principally from cash and cash equivalents and trade and other receivables.

There are no significant concentrations of credit risk within the Company. The carrying amount of the Company's financial assets represents the maximum credit risk exposure, as represented below:

| | 2022 | 2021 |
|---------------------------|-----------|-----------|
| | \$ | \$ |
| Financial assets | | |
| Cash and cash equivalents | 3,671,576 | 2,937,105 |
| Other receivables | 18,096 | 16,307 |
| | 3,689,672 | 2,953,412 |

The Company does not have any customers and accordingly does not have any significant exposure to credit losses. Other receivables comprise primarily GST refunds and interest receivable. At 30 June 2022, none (2021: none) of the Company's receivables are past due. No impairment losses on receivables have been recognised. With respect to credit risk arising from cash and cash equivalents, the Company's exposure to credit risk arises from historical default of the counter party, with a maximum exposure equal to the carrying amount of these instruments.

18. COMMITMENTS

As a condition of retaining the current rights to tenure to exploration tenements, the Company is required to pay an annual rental charge and meet minimum expenditure requirements for each tenement. These obligations are not provided for in the financial statements and are at the sole discretion of the Company:

| | 2022 | 2021 |
|---|---------|---------|
| | \$ | \$ |
| Commitments for exploration expenditure: | | |
| Not longer than 1 year | 352,000 | 323,625 |
| Longer than 1 year and shorter than 5 years | 356,375 | 523,500 |
| | 708,375 | 847,125 |

19. INTERESTS IN JOINT OPERATIONS

The Company has interests in the following joint operations:

| | | | | rest | Carrying | Amount |
|--------------------|---|-----------|-----------|-----------|------------|------------|
| Name | Principal Activities | Country | 2022 % | 2021 % | 2022 \$ | 2021 \$ |
| Orpheus Project | Exploration for nickel, copper and gold in the Fraser Range | Australia | 70 | 70 | 350,000 | 350,000 |

Orpheus Project

Constellation Resources has a 70% interest in the unincorporated Orpheus Joint Venture with Enterprise Metals Limited (30% interest). The Orpheus Joint Venture area consists of four tenements (E28/2403, E63/1281, E63,1282 and E63/1695) in the prospective Fraser Range province.

Constellation Resources is required to sole fund all joint operation activities until the date it delivers a Bankable Feasibility Study for a Mining Area to Enterprise Metals Limited.

FOR THE YEAR ENDED 30 JUNE 2022 (Continued)



20. CONTINGENT ASSETS AND LIABILITIES

As at the date of this report, no material contingent assets or liabilities had been identified as at 30 June 2022 (2021: nil).

21. AUDITORS' REMUNERATION

| | 2022 | 2021 |
|---|--------|--------|
| | \$ | \$ |
| Amounts received or due and receivable by William Buck for: | | |
| an audit or review of the financial report of the Company | 23,500 | 17,575 |
| other services in relation to the Company | - | - |
| | 23,500 | 17,575 |

22. EVENTS SUBSEQUENT TO REPORTING DATE

As at the date of this report, other than previously stated, there are no other matters or circumstances which have arisen since 30 June 2022 that have significantly affected or may significantly affect:

- the operations, in financial years subsequent to 30 June 2022, of the Company;
- the results of those operations, in financial years subsequent to 30 June 2022, of the Company; or
- the state of affairs, in financial years subsequent to 30 June 2022, of the Company.

DIRECTORS' DECLARATION



In accordance with a resolution of the directors of Constellation Resources Limited:

- 1. In the opinion of the directors:
 - (a) the attached financial statements, notes and the additional disclosures included in the directors' report designated as audited, are in accordance with the Corporations Act 2001, including:
 - (i) section 296 (compliance with accounting standards and Corporations Regulations 2001); and
 - (ii) section 297 (gives a true and fair view of the financial position as at 30 June 2022 and of the performance for the year ended on that date of the Company); and
 - (b) there are reasonable grounds to believe that the Company will be able to pay its debts as and when they become due and payable.
- 2. The attached financial statements and notes thereto are in compliance with International Financial Reporting Standards, as stated in Note 1 to the financial statements.
- 3. The Directors have been given a declaration required by section 295A of the Corporations Act 2001 for the financial year ended 30 June 2022.

On behalf of the Board

PETER WOODMAN Managing Director

9 August 2022

INDEPENDENT AUDITOR'S REPORT





Constellation Resources Limited

Independent auditor's report to members

Report on the Audit of the Financial Report

Opinion

We have audited the financial report of Constellation Resources Limited (the Company), which comprises the statement of financial position as at 30 June 2022, the statement of profit or loss and other comprehensive income, the statement of changes in equity and the statement of cash flows for the year then ended, and notes to the financial statements, including a summary of significant accounting policies and other explanatory information, and the directors' declaration.

In our opinion, the accompanying financial report of the Company, is in accordance with the Corporations Act 2001, including:

- giving a true and fair view of the Company's financial position as at 30 June 2022 and of its financial performance for the year ended on that date; and
- (ii) complying with Australian Accounting Standards and the Corporations Regulations 2001.

Basis for Opinion

We conducted our audit in accordance with Australian Auditing Standards. Our responsibilities under those standards are further described in the Auditor's Responsibilities for the Audit of the Financial Report section of our report. We are independent of the Company in accordance with the auditor independence requirements of the Corporations Act 2001 and the ethical requirements of the Accounting Professional and Ethical Standards Board's APES 110 Code of Ethics for Professional Accountants (including Independence Standards) (the Code) that are relevant to our audit of the financial report in Australia. We have also fulfilled our other ethical responsibilities in accordance with the Code.

We confirm that the independence declaration required by the Corporations Act 2001, which has been given to the directors of the Company, would be in the same terms if given to the directors as at the time of this auditor's report.

We believe that the audit evidence we have obtained is sufficient and appropriate to provide a basis for our opinion.

Key Audit Matter

Key audit matters are those matters that, in our professional judgement, were of most significance in our audit of the financial report of the current period. These matters were addressed in the context of our audit of the financial report as a whole, and in forming our opinion thereon, and we do not provide a separate opinion on these matters.

ACCOUNTANTS & ADVISORS

Lovel 3, 15 Labouchere Road South Perth WA 6151 PO Box 748 South Perth WA 6951 Telephone: +61 8 6436 2888 williambuck.com

William Buck is an association of firms, each trading under the name of William Buck across Australia and New Zealand with affiliated offices worldwide.

Liability limited by a scheme approved under Professional Standards Legislation, (WBa19_2007)







Constellation Resources Limited

Independent auditor's report to members

| Area of focus Refer also to notes 1(j) and 6 | How our audit addressed it |
|--|---|
| The Company has capitalised the acquisition costs of tenements comprising the Orpheus Project located in the Fraser Range area. The carrying value of these costs represents a significant asset of the Company This is a key audit matter due to the fact that significant judgement is applied in determining whether the capitalised exploration costs continue to meet the recognition criteria of AASB 6 Exploration for and Evaluation of Mineral Resources: | Our procedures focussed on evaluating management's assessment of whether the exploration assets meet the recognition criteria of AASB 6, including: — Obtaining evidence that the Company has valid rights to explore the areas represented by the capitalised exploration costs. — Enquiring of management and reviewing the cashflow forecast to verify that substantive expenditure of further exploration for and evaluation of the mineral resources in the Company's areas of interest was planned. — Enquiring with management, reviewing announcements made and reviewing minutes of director meetings to verify that the Company had not decided to discontinue activities in any of its areas of interest. |





Constellation Resources Limited

Independent auditor's report to members

| Area of focus Refer also to notes 1 | How our audit addressed it |
|---|---|
| The financial statements have been prepared on a going concern basis as stated in note 1. The Company does not generate revenues and is reliant on its cash reserves and the issue of shares to fund its operations. Accumulated losses shown in the Statement of Financial Position totalled \$7,052,531 as at 30 June 2022. The adequacy of liquidity and funding is a key audit matter as it is reliant on existing cash reserves to cover necessary expenditure. | We evaluated the Company's funding and liquidity position and its ability to fund current liabilities and future expenditure for a minimum of 12 months from the date of the approval of the financial report, including: — Assessing the Company's requirements for the 15 months from 30 June 2022 based on cashflow forecasts. — Understanding what forecast expenditure is committed and what could be considered discretionary. — Assessing the Company's working capital position at 30 June 2022. |

Other Information

The directors are responsible for the other information. The other information comprises the information in the Company's annual report for the year ended 30 June 2022, but does not include the financial report and the auditor's report thereon.

Our opinion on the financial report does not cover the other information and we do not express any form of assurance conclusion thereon.

In connection with our audit of the financial report, our responsibility is to read the other information and, in doing so, consider whether the other information is materially inconsistent with the financial report or our knowledge obtained in the audit or otherwise appears to be materially misstated.

If, based on the work we have performed, we conclude that there is a material misstatement of this other information, we are required to report that fact. We have nothing to report in this regard.

Responsibilities of the Directors for the Financial Report

The directors of the Company are responsible for the preparation of the financial report that gives a true and fair view in accordance with Australian Accounting Standards and the Corporations Act 2001 and for such internal control as the directors determine is necessary to enable the preparation of the financial report that gives a true and fair view and is free from material misstatement, whether due to fraud or error.





Constellation Resources Limited

Independent auditor's report to members

In preparing the financial report, the directors are responsible for assessing the ability of the Company to continue as a going concern, disclosing, as applicable, matters related to going concern and using the going concern basis of accounting unless the directors either intend to liquidate the Company or to cease operations, or has no realistic alternative but to do so.

Auditor's Responsibilities for the Audit of the Financial Report

Our objectives are to obtain reasonable assurance about whether the financial report as a whole is free from material misstatement, whether due to fraud or error, and to issue an auditor's report that includes our opinion. Reasonable assurance is a high level of assurance, but is not a guarantee that an audit conducted in accordance with the Australian Auditing Standards will always detect a material misstatement when it exists. Misstatements can arise from fraud or error and are considered material if, individually or in the aggregate, they could reasonably be expected to influence the economic decisions of users taken on the basis of this financial report.

A further description of our responsibilities for the audit of these financial statements is located at the Auditing and Assurance Standards Board website at:

http://www.auasb.gov.au/auditors_responsibilities/ar2.pdf

This description forms part of our independent auditor's report.

Report on the Remuneration Report

Opinion on the Remuneration Report

We have audited the Remuneration Report included on pages 8 to 14 of the directors' report for the year ended 30 June 2022.

In our opinion, the Remuneration Report of Constellation Resources Limited, for the year ended 30 June 2022, complies with section 300A of the Corporations Act 2001.

Responsibilities

The directors of the Company are responsible for the preparation and presentation of the Remuneration Report in accordance with section 300A of the Corporations Act 2001. Our responsibility is to express an opinion on the Remuneration Report, based on our audit conducted in accordance with Australian Auditing Standards.

William Buck

William Buck Audit (WA) Pty Ltd ABN 67 125 012 124 Amar Nathwani Director

Dated this 9th day of August 2022

Amar Nathwani.



CORPORATE GOVERNANCE STATEMENT

Constellation Resources Limited ("Constellation Resources" or "Company") believes corporate governance is important for the Company in conducting its business activities.

The Board of the Company has adopted a suite of charters and key corporate governance documents which articulate the policies and procedures followed by the Company.

These documents are available in the Corporate Governance section of the Company's website, www.constellationresources.com.au. These documents are reviewed annually to address any changes in governance practices and the law.

The Company's Corporate Governance Statement 2022, which explains how Constellation Resources complies with the ASX Corporate Governance Council's 'Corporate Governance Principles and Recommendations – 4th Edition' in relation to the year ended 30 June 2022, is available in the Corporate Governance section of the Company's website, www.constellationresources.com.au and will be lodged with ASX together with an Appendix 4G at the same time that this Annual Report is lodged with ASX.

In addition to the ASX Corporate Governance Council's 'Corporate Governance Principles and Recommendations – 4th Edition' the Board has taken into account a number of important factors in determining its corporate governance policies and procedures, including the:

- relatively simple operations of the Company, which currently only undertakes mineral exploration and development activities;
- cost verses benefit of additional corporate governance requirements or processes;
- size of the Board;
- Board's experience in the resources sector;
- organisational reporting structure and number of reporting functions, operational divisions and employees;
- relatively simple financial affairs with limited complexity and quantum;
- · relatively small market capitalisation and economic value of the entity; and
- direct shareholder feedback.



ASX ADDITIONAL INFORMATION

The shareholder information set out below was applicable as at 31 July 2022.

1. TWENTY LARGEST HOLDERS OF ORDINARY SHARES

The names of the twenty largest holders of listed securities are listed below:

| Name | No. of Ordinary Shares Held | % of Issued Shares |
|--|--------------------------------|--------------------|
| Arredo Pty Ltd | 3,200,000 | 6.41 |
| Apollo Minerals Limited | 2,300,100 | 4.61 |
| Mr Thomas Francis Corr | 2,290,761 | 4.59 |
| BNP Paribas Noms Pty Ltd <drp></drp> | 1,785,679 | 3.58 |
| Bouchi Pty Ltd | 1,600,000 | 3.21 |
| Croseus Mining Pty Itd <steinepreis a="" c="" fund="" super=""></steinepreis> | 1,516,098 | 3.04 |
| Mr John Paul Welborn | 1,500,000 | 3.01 |
| Beelong Pty Ltd <johnson a="" c="" family="" fund=""></johnson> | 1,350,000 | 2.71 |
| Mr Peter Woodman | 1,266,666 | 2.54 |
| Beelong Pty Ltd <johnson a="" c="" fund="" super=""></johnson> | 1,000,000 | 2.00 |
| GP Securities Pty Ltd | 1,000,000 | 2.00 |
| Mr Kevin Mark Johnson | 1,000,000 | 2.00 |
| Roseberry Holdings Pty Ltd | 933,332 | 1.87 |
| HSBC Custody Nominees (Australia) Limited | 850,659 | 1.70 |
| Verve Investments Pty Ltd | 800,000 | 1.60 |
| Mikado Corporation Pty Ltd <jfc a="" c="" superannuation=""></jfc> | 750,000 | 1.50 |
| Mr Robert Arthur Behets & Mrs Kristina Jane Behets <behets a="" c="" family=""></behets> | 666,666 | 1.34 |
| Cantori Pty Ltd <cantori a="" c="" fund="" l="" p="" super=""></cantori> | 556,379 | 1.11 |
| Mr Luke Milojevic | 500,000 | 1.00 |
| Ms Kellie Lambourn | 500,000 | 1.00 |
| Total Top 20 | 25,366,340 | 50.82 |
| Others | 24,539,086 | 49.18 |
| Total Ordinary Shares on Issue | 49,905,426 | 100 |

2. DISTRIBUTION OF ORDINARY SHARES

Analysis of numbers of holders by size of holding:

| Distribution | Number of Shareholders | Number of Shares |
|-------------------|------------------------|------------------|
| 1 – 1,000 | 18 | 3,010 |
| 1,001 – 5,000 | 79 | 246,976 |
| 5,001 - 10,000 | 63 | 498,525 |
| 10,001 – 100,000 | 229 | 9,347,898 |
| More than 100,000 | 89 | 39,809,017 |
| Totals | 478 | 49,905,426 |

There were 71 holders of less than a marketable parcel of ordinary shares.



ASX ADDITIONAL INFORMATION (Continued)

3. VOTING RIGHTS

See Note 8 of the Notes to the Financial Statements.

4. SUBSTANTIAL SHAREHOLDERS

Substantial Shareholder notices have been received from the following:

| Substantial Shareholder | Number of Shares | |
|-------------------------|------------------|--|
| Arredo Pty Ltd | 3,200,000 | |
| Kevin Mark Johnson | 3,000,000 | |

5. RESTRICTED SECURITIES

There were no restricted securities on issue.

6. ON-MARKET BUY BACK

There is currently no on-market buyback program for any of Constellation Resources Limited's listed securities.

7. UNQUOTED SECURITIES

The names of the security holders holding 20% or more of an unlisted class of security at 3 August 2022, other than those securities issued or acquired under an employee incentive scheme, are listed below:


| Holder | \$0.40 Options Expiring 30-Jun-23 | \$0.50 Options Expiring 30-Jun-23 | \$0.60 Options Expiring 30-Jun-23 |
|-------------------|--------------------------------------|-----------------------------------|--------------------------------------|
| Mr Peter Muccilli | 250,000 | 250,000 | 250,000 |
| Mr Lachlan Lynch | 100,000 | 100,000 | 100,000 |
| Other | 83,333 | 83,333 | 83,334 |
| Total in Class | 433,333 | 433,333 | 433,334 |
| Total holders | 3 | 3 | 3 |

8. MINERAL RESOURCES STATEMENT

To date, the Company has not reported any Mineral Resources or Ore Reserves for its exploration projects.

9. EXPLORATION INTERESTS

| Reference | Project | State | Status | Interest |
|-----------|-----------------|-------------------|-------------|----------|
| E28/2403 | Orpheus Project | Western Australia | Granted | 70% |
| E63/1281 | Orpheus Project | Western Australia | Granted | 70% |
| E63/1282 | Orpheus Project | Western Australia | Granted | 70% |
| E28/2738 | Orpheus Project | Western Australia | Granted | 100% |
| E63/1695 | Orpheus Project | Western Australia | Application | 70% |
| E28/2957 | Orpheus Project | Western Australia | Granted | 100% |



ASX:CR1

ABN: 57 153 144 211

Level 9, 28 The Esplanade, Perth WA 6000