ASX Announcement





Quarterly Activities and Cashflow Report for the Period Ended 30 June 2023

Highlights During Quarter:

Rathdowney Trend, Ireland (Zn-Pb)

- Regional exploration activities continued on the Company's Rathdowney
 Trend tenement holdings during the quarter;
- A total of 533 Deep Overburden (DOB) and 50 soil geochemical samples were collected during Q2, from four of the Company's PLs, including PL 890, PL 3866 and PL 4070 at Kildare and PL 3318 at the Holycross Block;
- At the Holycross Block 385 DOB samples had been collected in the previous quarter. These samples were supplemented during the period by the collection of fifty (50) conventional soil samples from PL 3318;
- A limited scale gradient array IP survey was also carried out on PL 3318 of the Holycross Block;
- At the Kildare Block 207 DOB samples were taken during Q2 on PL 890, with 256 DOB samples collected on PL 4070 and a further 70 DOB samples from PL 3866; and
- The Company surrendered three PLs (4114, 4116 and 4118) from the Cashel PL Block during the quarter bringing the Company's total holdings in Ireland to seventy five (75) in total.

Earaheedy Project, Western Australia (Zn-Pb)

No exploration activity was carried out during the period.



Cascade Project, Western Australia (REE)

During the quarter Zinc of Ireland NL (ASX: ZMI) entered into a binding tenement sale agreement (Agreement) with Syndicate Minerals Pty Ltd (ACN 124 140 889) (Seller) and Gneiss Results (ABN 15 721 611 229) (Gneiss) to acquire the legal and beneficial ownership of two (2) granted exploration licences, being E74/690 and E74/691, that cover 183km², are located 70km northwest of Esperance, Western Australia (refer ZMI announcement dated 26 May 2023).

Highlights:

- ZMI acquired 100% of a large strategic landholding in an emerging Rare Earth Element (REE) province during the quarter;
- The Cascade project has limited previous exploration with no drilling below ~3m from surface;
- Historical shallow auger drilling¹ encountered mineralisation of over 1000ppm Total Rare Earth Element Oxide (TREO) at surface (0-3m maximum drill depth), which may represent a conservative reading compared to the bedrock TREO composition;
- Two (2) large REE anomalies have been identified and are ready for immediate drill testing;
- The Cascade Project is contiguous or adjacent to peer ASX listed REE projects;
 and
- Low cost entry acquisition with a simple exploration model being applied presenting a strong foundation for future growth with significant near term catalysts.

Corporate and Other Activities

- Company had ~\$1.4m in cash with no debt at June quarter end.
- ZMI acquires WA REE project ("Cascade Project") through the issue of 3.1 million fully paid ZMI ordinary shares and a 1.5% Net Smelter Royalty.
- A number of complimentary projects are currently under review by the Company.

^{1.} Details of historical sampling (including a JORC table) are detailed in ZMI announcement dated 26 May 2023



Base metals explorer Zinc of Ireland NL (ASX: ZMI) ("ZMI" or the "Company") presents its Quarterly Activities and Cashflow report for the Quarter ended 30 June 2023.

Rathdowney Project - Ireland

ZMI (via Raptor Resources Ltd and Centenary Resources Ltd – 100% Group owned companies) controls 75 Prospecting Licenses (PL's) covering an area of 2,500km² containing 130km of prospective strike on the Rathdowney Trend.

The Rathdowney Trend hosts the previously mined Lisheen and Galmoy Zn-Pb deposits as well as the Company's flagship Kildare deposit and a number of other prospects. An updated Inferred Mineral Resource Estimate for the Kildare Project was reported by the Company to the ASX on 8 September 2020 with resources now standing at: 11.3 Mt @ 9.0% Zn+Pb (7.8% Zn and 1.2% Pb) at a 5.0% Zn equivalent cut off.

The Company remains in control of what is arguably one of the most prospective exploration land packages for high grade, large tonnage, Zn/Pb deposits in the world (Figure 1).

Rathdowney Trend Project Exploration Activities (Ireland)

- Six Yearly Renewal reports were submitted for PL 890 (Kildare) and for PL's 3318, 4035 and 4510 (the Holycross Block) in June. These reports summarise the Company's historic data review and target generation work for the third twoyear period at each Block.
- The Company surrendered three PLs at Cashel (PL 4114, 4116 and 41118) in May, taking the Company's total tenement holdings in Ireland to 75 PL's.
- The Company surrendered three PLs at Rapla (including PL 3312) in March. In addition, Two Yearly Review reports were submitted for the remaining three Rapla PLs during the quarter.



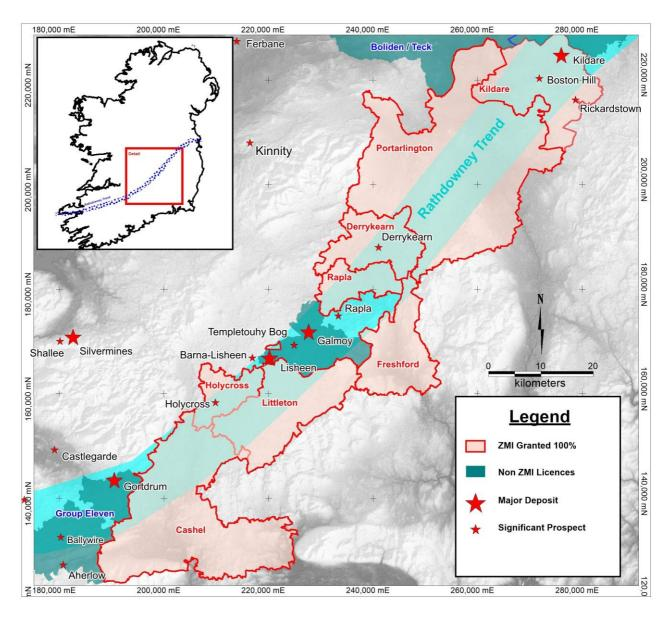


Figure 1. ZMI Licence position on the Rathdowney Trend

Next Steps Rathdowney Trend Ireland

The Company continues to actively sample on its Rathdowney Trend holdings and is assessing geochemical assay results from the Holycross and Kildare DOB and soil geochemical surveys prior to integration of that data into the Company GIS database and onward assessment for the purpose of drill targeting.

Geochemical sampling programmes are currently ongoing at the Kildare PL Block where approximately 900 samples are expected to be collected in the third quarter.

DOB and soil geochemical sampling at Kildare is designed to inform drillhole planning and permitting. High value targets have been on hold at Kildare since early



2020 due to the impacts of the Covid 19 pandemic and due to the previous prioritisation of drilling at Rapla.

Earaheedy Tenement E 38/3624

The Earaheedy licence is located approximately 200km east of Wiluna and 220km southeast of the Rumble Resources (ASX:RTR) Chinook and Magazine Pb-Zn discoveries (Figure 2).

- The results of previous soil samples which were submitted to ALS Perth in Q4 2021, have provided evidence of base metal anomalism along the Frere-Yelma unconformity adjacent to the original GSWA single point 181ppm soil sample anomaly (WACHEM dataset Sample ID 166818_C1M3SD3 (Figure 3).
- The results of this programme were the subject of an announcement by the Company during Q2 2022 (ASX ZMI: "Large Soil Anomaly Confirmed at Earaheedy Basis Project" dated 26 April 2022).

The Earaheedy tenement is largely unexplored with previous operators having focused on gold within Archean greenstones adjacent to the tenement and under Proterozoic cover, especially to the west of the Licence area.

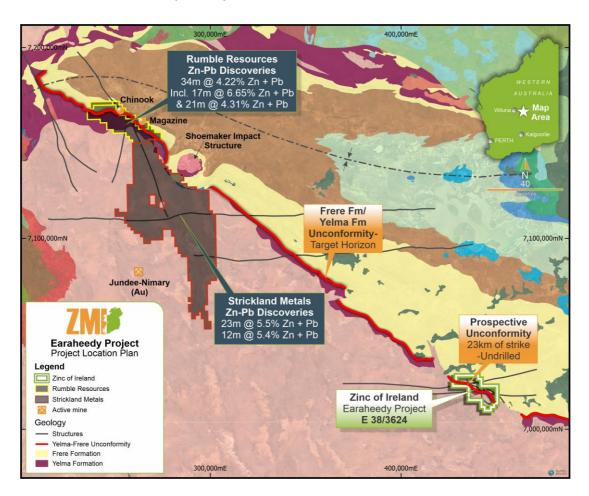


Figure 2. Zinc of Ireland tenement with respect to unconformity contact and Rumble Resources and Strickland Metals discoveries.



The licence contains approximately 23km of strike of the target unconformity between the Frere and Yelma formations. The Paleoproterozoic Frere Formation is comprised of granular siliceous iron-formation, peloidal chert, siltstone and sandstone and unconformably overlies sandstones, siltstones, shales, minor conglomerates and dolomite of the older Yelma Formation.

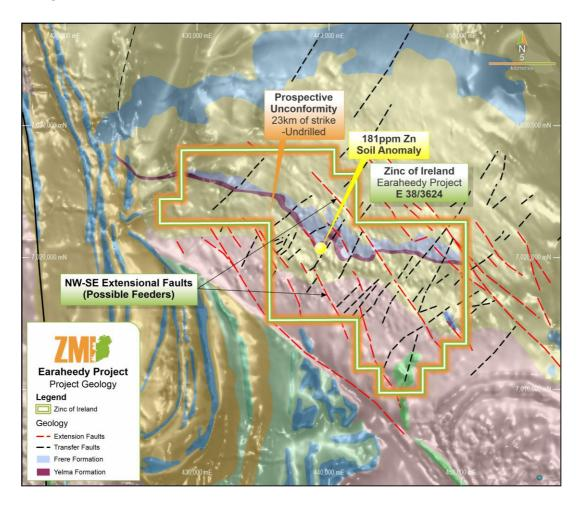


Figure 3. Tenement location containing 23km of prospective unconformity striking northwest with anomalous soil sample at the contact. (WACHEM dataset, 181ppm Zn Sample ID 166818_C1M3SD3).

Assessment of the results received during Q3 2022 confirmed the presence of a 5.0km by 1.0km northwest trending >30ppm Zn pXRF anomaly that appears to extend or conjoin the previous anomalism.

Ground access options were explored and recommendations for future visits are pending subject to Heritage Access being in place.

Next Steps Earaheedy Project WA

- Recommence Heritage Access Agreement discussions;
- Field mapping and sampling of the anomalous portions of the 23km long unconformity corridor. This work will focus on the interpreted pXRF Zn in-soil anomalism;
- Ground or drone geophysical surveys may be carried out to follow up on or supplement areas identified by first-pass mapping and sampling; and
- Drill planning and permitting.



Cascade REE Project, Munglinup, WA

The Cascade Project tenements are favorably located within the Munglinup Gneiss Terrane, contiguous to license blocks held by Meeka Metals Ltd (ASX: MEK) and adjacent to OD6 Metals Ltd's (ASX: OD6) 'Splinter Rock REE Project' (Figure 4), who have recently reported encouraging REE results in this emerging province.¹

The Cascade Project covers significant areas of TREO enrichment in regolith as defined by shallow (0-3m) auger drill traversing by AngloGold Ashanti Australia Ltd (AngloGold) during gold exploration in 2010-2012 (Figure 5).² This historical auger drilling encountered near surface enrichment in REE's with widespread anomalism (up to 1031ppm TREO) over a considerable area.² AngloGold only sampled to a maximum depth of ~3m and targeted the most calcretised pedogenic horizon. The resultant TREO auger anomalies generated, may therefore under-represent potential underlying REE mineralisation.

For the purposes of assessing the AngloGold geochemical data ZMI calculated TREO from the original multi element REE assays using public domain element-to-stoichiometric-oxide conversion factors (refer to: https://www.jcu.edu.au/advanced-analytical-centre/resources/element-to-stoichiometric-oxide-conversion-factors), which were applied to a basket containing La, Ce, Nd, Pr, Sm, Eu, Gd, Tb, Dy, Ho, Tm, Er, Yb, Y and Lu.³ ZMI will endeavor to determine saprolite and upper bedrock REE levels with a low cost drill program as soon as possible.

The AngloGold auger results on E74/691 show a large coherent 6km by 3km anomaly while E74/690 hosts similarly anomalous TREO enrichment along a 5km road traverse. Both areas represent encouraging targets for the discovery of deeper mineralisation and will be subject to drill testing as soon as access agreements are confirmed.

¹ For example, see OD6 Metals Ltd's ASX announcement dated 18 April 2023.

² Refer to Combined Annual Report to DMIRS for the Viking 4 project, C3/2010 (E63/1313, E63/1338, E63/1352, E63/1417, E63/1487, E63/1535, E74/426, E74/430 & E74/432–34), for the period 1/10/2011 to 30/9/2012.

³ Lu results were not reported for all AngloGold samples.



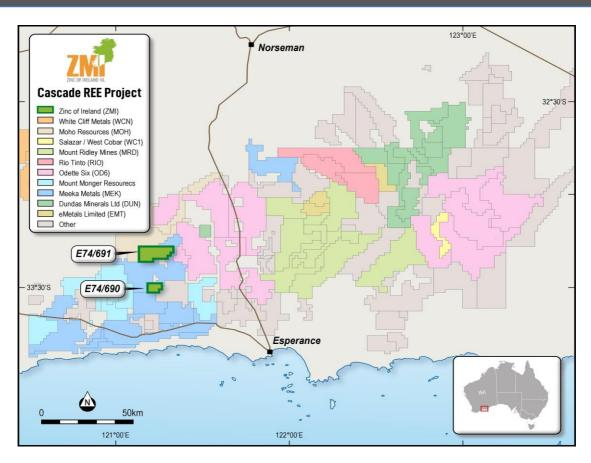


Figure 4. ZMI's Cascade Project Location

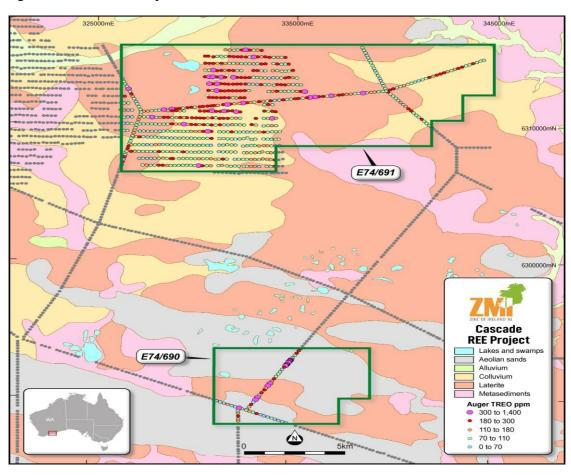


Figure 5. TREO anomalism calculated from AngloGold auger Au-multi element sample results (max drill depth of \sim 3m)



Next Steps Cascade Project WA:

- ZMI plans to engage with all relevant stakeholders to confirm access and other agreements as necessary to obtain the social licence to operate; and
- Finalise technical drillhole planning and source quotes from suitable RAB/Aircore drilling contractors to test known REE anomalies. Regolith mapping along with clay mineralogy test work will be conducted in conjunction with drilling.

Other Matters - Corporate

The Company had cash on hand as at 30 June 2023 of approx. \$1.4m. During the quarter approx. A\$63K was paid to related parties for Director's fees and consultancy services provided to the Company, these fees were paid on normal commercial terms.

On 26 May the Company announced that it had acquired two granted exploration licences E74/690 and E74/691 that cover 183km2 and are located 70km northwest of Esperance (the Cascade Project). The Cascade project is located in and emerging Rare Earth Element (REE) province.

The Company has settled the acquisition via the issue of 3.1 million ordinary shares (out of ZMI's existing capacity in accordance with ASX Listing Rule 7.1) and a 1.5% net smelter royalty payable to the seller on standard commercial terms. ZMI also retains a clause in the sale agreement which includes a partial buy back of the royalty (see ASX announcement on 26 May for further details).

ZMI continues active discussions and due diligence on other complimentary projects.

The Board of Directors of Zinc of Ireland NL have authorised this announcement for release to the market.

Yours faithfully,

Peter Huljich

Non-Executive Chairman

1 puljich

Zinc of Ireland NL Investor Inquiries:

Peter Huljich Tel: +61 8 9287 4600



Competent Persons' Statements

The information in this report that relates to exploration results at the Rathdowney and Earaheedy Projects is based on information compiled by Mr. Greg Hope, a Competent Person who is a member of the Australian Institute of Geoscientists (AIG) Mr. Hope has sufficient experience, which is relevant to the style of mineralisation and types of deposits under consideration and to the activity which has been undertaken to qualify as a Competent Person as defined in the 2012 edition of the Australasian Code for Reporting of Exploration Results, Mineral resources and Ore Reserves (JORC Code). Mr. Hope consents to the inclusion in this announcement of the matters based on his information in the form and context in which it appears.

The information in this announcement that relates to the Cascade Project (geological mapping and interpretation) is based on information compiled and prepared by Mr Roland Gotthard, a Competent Person who is a Member of the Australasian Institute of Mining And Metallurgy and has been extracted from ZMI's announcement dated 26 May 2023 for which Mr Gotthard acted as the Competent Person. Mr Gotthard is an exploration geologist with sufficient experience relevant to the styles of mineralisation under consideration and to the style of activity being reported to qualify as a Competent Person as defined within the 2012 Edition of the Australasian Code for Reporting of Exploration Results, Mineral Resources and Ore Reserves. Mr Gotthard has verified the information contained within this announcement and agrees to its inclusion in the form and context in which it appears.

The information in this report that relates to the Mineral Resources at ZMI's Kildare Project is extracted from the report entitled (Increase in JORC Resource and Completion of Mining Study at the Kildare Zn/Pb Project Co. Kildare, Ireland) created on 8 September 2020 and is available to view on the ASX Platform in the Company announcements section. The Company confirms that it is not aware of any new information or data that materially affects the information included in the original market announcement and, in the case of estimates of Mineral Resources or Ore Reserves, that all material assumptions and technical parameters underpinning the estimates in the relevant market announcement continue to apply and have not materially changed. The Company confirms that the form and context in which the Competent Person's findings are presented have not been materially modified from the original market announcement.

Certain statements contained in this announcement, including information as to the future financial or operating performance of ZMI and its projects, are forward-looking statements that:

- may include, among other things, statements regarding targets, estimates and assumptions in respect of mineral reserves and mineral resources and anticipated grades and recovery rates, production and prices, recovery costs and results, capital expenditures, and are or may be based on assumptions and estimates related to future technical, economic, market, political, social and other conditions;
- are necessarily based upon a number of estimates and assumptions that, while considered reasonable by ZMI, are inherently subject to significant technical, business, economic, competitive, political and social uncertainties and contingencies; and,
- involve known and unknown risks and uncertainties that could cause actual events or results to differ materially from estimated or anticipated events or results reflected in such forward-looking statements.

10 Zincofireland.com.au



Tenement Details

	Project		Tenement		
Location	Name	County	No.	Ownership	Title Holder
Ireland	Kildare	Kildare	4069	100%	Raptor Resources
Ireland	Kildare	Kildare	4003	100%	Raptor Resources
Ireland	Kildare	Kildare	4072	100%	Raptor Resources
Ireland	Kildare	Kildare	4072	100%	Raptor Resources
Ireland	Kildare	Offaly	890	100%	Raptor Resources
Ireland	Kildare	Kildare	3846	100%	Raptor Resources
Ireland	Kildare	Kildare	3866	100%	Raptor Resources
					·
Ireland	Holycross	Tipperary	3318	100%	Centenary Resources
Ireland	Holycross	Tipperary	4035	100%	Centenary Resources
Ireland	Holycross	Tipperary	4510	100%	Centenary Resources
Ireland	Portarlington	Offaly	1628	100%	Raptor Resources
Ireland	Portarlington	Offaly	3648	100%	Raptor Resources
Ireland	Portarlington	Offaly	3854	100%	Raptor Resources
Ireland	Portarlington	Laois	4067	100%	Raptor Resources
Ireland	Portarlington	Laois	4066	100%	Raptor Resources
Ireland	Portarlington	Laois	4065	100%	Raptor Resources
Ireland	Portarlington	Laois	3674	100%	Raptor Resources
Ireland	Portarlington	Laois	3662	100%	Raptor Resources
Ireland	Portarlington	Laois	3322	100%	Raptor Resources
Ireland	Portarlington	Laois	2748	100%	Raptor Resources
Ireland	Portarlington	Laois	2627	100%	Raptor Resources
Ireland	Portarlington	Laois	2474	100%	Raptor Resources
Ireland	Portarlington	Laois	1640	100%	Raptor Resources
Ireland	Portarlington	Laois	1641	100%	Raptor Resources
Ireland	Portarlington	Laois	2219	100%	Raptor Resources
Ireland	Portarlington	Laois	2512	100%	Raptor Resources
Ireland	Portarlington	Kildare	2513	100%	Raptor Resources
Ireland	Portarlington	Kildare	2516	100%	Raptor Resources
Ireland	Portarlington	Kildare	3427	100%	Raptor Resources
Ireland	Portarlington	Kildare	3649	100%	Raptor Resources
Ireland	Portarlington	Laois	3675	100%	Raptor Resources
Ireland	Portarlington	Kildare	4071	100%	Raptor Resources
Ireland	Portarlington	Kildare	4356	100%	Raptor Resources
Ireland	Rapla	Laois	1652	100%	Raptor Resources
Ireland	Rapla	Laois	1653	100%	Raptor Resources
Ireland	Rapla	Laois	4041	100%	Raptor Resources
Ireland	Derrykearn	Laois	1650	100%	Raptor Resources
Ireland	Derrykearn	Laois	2625	100%	Raptor Resources
Ireland	Derrykearn	Laois	3158	100%	Raptor Resources
Ireland	Derrykearn	Laois	3160	100%	Raptor Resources
Ireland	Derrykearn	Laois	3263	100%	Raptor Resources
Ireland	Cashel	Tipperary	1575	100%	Raptor Resources
Ireland	Cashel	Tipperary	2026	100%	Raptor Resources



Ireland	Cashel	Tipperary	2027	100%	Raptor Resources
Ireland	Cashel	Tipperary	2717	100%	Raptor Resources
Ireland	Cashel	Tipperary	2718	100%	Raptor Resources
Ireland	Cashel	Tipperary	3316	100%	Raptor Resources
Ireland	Cashel	Tipperary	3317	100%	Raptor Resources
Ireland	Cashel	Tipperary	3319	100%	Raptor Resources
Ireland	Cashel	Tipperary	3320	100%	Raptor Resources
Ireland	Cashel	Tipperary	3358	100%	Raptor Resources
Ireland	Cashel	Tipperary	3421	100%	Raptor Resources
Ireland	Cashel	Tipperary	3689	100%	Raptor Resources
Ireland	Cashel	Tipperary	3827	100%	Raptor Resources
Ireland	Cashel	Tipperary	4112	100%	Raptor Resources
Ireland	Cashel	Tipperary	4113	100%	Raptor Resources
Ireland	Cashel	Tipperary	4117	100%	Raptor Resources
Ireland	Cashel	Tipperary	4481	100%	Raptor Resources
Ireland	Cashel	Tipperary	4482	100%	Raptor Resources
Ireland	Cashel	Tipperary	4483	100%	Raptor Resources
Ireland	Cashel	Tipperary	4480	100%	Raptor Resources
Ireland	Cashel	Tipperary	2604	100%	Raptor Resources
Ireland	Freshford	Tipperary	3737	100%	Raptor Resources
Ireland	Freshford	Tipperary	3738	100%	Raptor Resources
Ireland	Freshford	Tipperary	3739	100%	Raptor Resources
Ireland	Freshford	Tipperary	3740	100%	Raptor Resources
Ireland	Freshford	Tipperary	4044	100%	Raptor Resources
Ireland	Littleton	Tipperary	1577	100%	Raptor Resources
Ireland	Littleton	Tipperary	1578	100%	Raptor Resources
Ireland	Littleton	Tipperary	3246	100%	Raptor Resources
Ireland	Littleton	Tipperary	3321	100%	Raptor Resources
Ireland	Littleton	Tipperary	3404	100%	Raptor Resources
Ireland	Littleton	Tipperary	3785	100%	Raptor Resources
Ireland	Littleton	Tipperary	3786	100%	Raptor Resources
Ireland	Littleton	Tipperary	4055	100%	Raptor Resources
Australia	Earaheedy	Wiluna	E 38/3624	100%	Unconformity Zinc
					Blue Lagoon Minerals
Australia	Cascade	Munglinup	E 74/690	100%	Pty Ltd
					Blue Lagoon Minerals
Australia	Cascade	Munglinup	E 74/691	100%	Pty Ltd

- # Raptor Resources Ltd and Centenary Resources Limited are wholly-owned subsidiaries of Zinc Mines of Ireland Limited. Zinc Mines of Ireland Limited is a wholly-owned subsidiary of Zinc of Ireland NL (ZMI).
- Unconformity Zinc Pty Ltd is a wholly owned subsidiary of Zinc of Ireland NL (ZMI)
- Blue Lagoon Minerals Pty Ltd is a public unlisted company (ACN 663 985 475) and a wholly owned subsidiary of Zinc of Ireland NL (ZMI)



Appendix 5B

Mining exploration entity or oil and gas exploration entity quarterly cash flow report

Name of entity

Zinc of Ireland NL				
ABN	Quarter ended ("current quarter")			
23 124 140 889	30 June 2023			

Consolidated statement of cash flows		Current quarter \$A'000	Year to date (12 months) \$A'000
1.	Cash flows from operating activities		
1.1	Receipts from customers	-	-
1.2	Payments for		
	(a) exploration & evaluation	-	-
	(b) development	-	-
	(c) production	-	-
	(d) staff costs	-	-
	(e) administration and corporate costs	(106)	(449)
1.3	Dividends received	-	-
1.4	Interest received	-	-
Tene ment 1.5	Interest and other costs of finance paid	-	-
1.6	Income taxes paid	-	-
1.7	Government grants and tax incentives	-	-
1.8	Other (provide details if material)	-	63
1.9	Net cash from / (used in) operating activities	(106)	(386)

2.	Ca	sh flows from investing activities		
2.1	Pay	yments to acquire or for:		
	(a)	entities	-	-
	(b)	tenements	-	-
	(c)	property, plant and equipment	-	-
	(d)	exploration & evaluation	(137)	(981)
	(e)	investments	-	-
	(f)	other non-current assets	-	-



Con	solidated statement of cash flows	Current quarter \$A'000	Year to date (12 months) \$A'000
2.2	Proceeds from the disposal of:		
	(a) entities	-	-
	(b) tenements	-	-
	(c) property, plant and equipment	-	-
	(d) investments	-	-
	(e) other non-current assets	-	-
2.3	Cash flows from loans to other entities	-	-
2.4	Dividends received (see note 3)	-	-
2.5	Other (provide details if material)	-	-
2.6	Net cash from / (used in) investing activities	(137)	(981)

3.	Cash flows from financing activities		
3.1	Proceeds from issues of equity securities (excluding convertible debt securities)	-	400
3.2	Proceeds from issue of convertible debt securities	-	-
3.3	Proceeds from exercise of options	-	-
3.4	Transaction costs related to issues of equity securities or convertible debt securities	-	-
3.5	Proceeds from borrowings	-	-
3.6	Repayment of borrowings	-	-
3.7	Transaction costs related to loans and borrowings	-	-
3.8	Dividends paid	-	-
3.9	Other (provide details if material)	-	-
3.10	Net cash from / (used in) financing activities	-	400
4.	Net increase / (decrease) in cash and cash equivalents for the period		
4.1	Cash and cash equivalents at beginning of period	1,733	2,460
4.2	Net cash from / (used in) operating activities (item 1.9 above)	(106)	(386)
4.3	Net cash from / (used in) investing activities (item 2.6 above)	(137)	(981)
4.4	Net cash from / (used in) financing activities (item 3.10 above)	-	400
4.5	Effect of movement in exchange rates on cash held	1	(2)
4.6	Cash and cash equivalents at end of period	1,491	1,491



5.	Reconciliation of cash and cash equivalents at the end of the quarter (as shown in the consolidated statement of cash flows) to the related items in the accounts	Current quarter \$A'000	Previous quarter \$A'000
5.1	Bank balances	1,471	1,713
5.2	Call deposits	20	20
5.3	Bank overdrafts	-	-
5.4	Other (provide details)	-	-
5.5	Cash and cash equivalents at end of quarter (should equal item 4.6 above)	1,491	1,733

6.	Payments to related parties of the entity and their associates	Current quarter \$A'000
6.1	Aggregate amount of payments to related parties and their associates included in item 1	(63)*
6.2	Aggregate amount of payments to related parties and their associates included in item 2	-
	f any amounts are shown in items 6.1 or 6.2, your quarterly activity report must includ ation for, such payments.	e a description of, and an

^{&#}x27;*' Directors fees and consultancy services provided to the Company, paid on normal commercial terms.

7.	Financing facilities Note: the term "facility' includes all forms of financing arrangements available to the entity. Add notes as necessary for an understanding of the sources of finance available to the entity.	Total facility amount at quarter end \$A'000	Amount drawn at quarter end \$A'000	
7.1	Loan facilities	-	-	
7.2	Credit standby arrangements	-		
7.3	Other (please specify)	-	-	
7.4	Total financing facilities	-	-	
7.5	Unused financing facilities available at qua	arter end		
7.6	Include in the box below a description of each facility above, including the lender, interest rate, maturity date and whether it is secured or unsecured. If any additional financing facilities have been entered into or are proposed to be entered into after quarter end, include a note providing details of those facilities as well.			

15

Zincofireland.com.au ACN: 124 140 889



8.	Estim	nated cash available for future operating activities	\$A'000		
8.1	Net ca	sh from / (used in) operating activities (item 1.9)	(106)		
8.2		ents for exploration & evaluation classified as investing es) (item 2.1(d))	(137)		
8.3	Total r	elevant outgoings (item 8.1 + item 8.2)	(243)		
8.4	Cash a	and cash equivalents at quarter end (item 4.6)	1,491		
8.5	Unuse	d finance facilities available at quarter end (item 7.5)	-		
8.6	Total a	available funding (item 8.4 + item 8.5)	1,491		
8.7	Estima	ated quarters of funding available (item 8.6 divided by .3)	6.14		
	Note: if t	the entity has reported positive relevant outgoings (ie a net cash inflow) in item 8.3 se, a figure for the estimated quarters of funding available must be included in ite			
8.8	If item	8.7 is less than 2 quarters, please provide answers to the following	ng questions:		
	8.8.1 Does the entity expect that it will continue to have the current level of net operating cash flows for the time being and, if not, why not?				
	Answe	er: Not applicable			
	8.8.2 Has the entity taken any steps, or does it propose to take any steps, to raise further cash to fund its operations and, if so, what are those steps and how likely does it believe that they will be successful?				
	Answer: Not applicable				
	8.8.3 Does the entity expect to be able to continue its operations and to meet its business objectives and, if so, on what basis?				
	Answe	Answer: Not applicable			
	Note: wl	here item 8.7 is less than 2 quarters, all of questions 8.8.1, 8.8.2 and 8.8.3 above	must be answered.		

Compliance statement

(Mon

- 1 This statement has been prepared in accordance with accounting standards and policies which comply with Listing Rule 19.11A.
- 2 This statement gives a true and fair view of the matters disclosed.

Sign here:		Date: 25 July 2023
Jigii iicici	Jerry Monzu (Company Secretary)	Date: 23 July 2023

The Board of Directors of Zinc of Ireland NL have authorised this announcement for release to the market.

Notes

- 1. This quarterly cash flow report and the accompanying activity report provide a basis for informing the market about the entity's activities for the past quarter, how they have been financed and the effect this has had on its cash position. An entity that wishes to disclose additional information over and above the minimum required under the Listing Rules is encouraged to do so.
- 2. If this quarterly cash flow report has been prepared in accordance with Australian Accounting Standards, the definitions in, and provisions of, AASB 6: Exploration for and Evaluation of Mineral Resources and AASB 107: Statement of Cash Flows apply to this report. If this quarterly cash flow report has been prepared in accordance with other accounting standards agreed by ASX pursuant to Listing Rule 19.11A, the corresponding equivalent standards apply to this report.
- 3. Dividends received may be classified either as cash flows from operating activities or cash flows from investing activities, depending on the accounting policy of the entity.

16

Zincofireland.com.au ACN: 124 140 889



- 4. If this report has been authorised for release to the market by your board of directors, you can insert here: "By the board". If it has been authorised for release to the market by a committee of your board of directors, you can insert here: "By the [name of board committee - e.g. Audit and Risk Committee]". If it has been authorised for release to the market by a disclosure committee, you can insert here: "By the Disclosure Committee".
- 5. If this report has been authorised for release to the market by your board of directors and you wish to hold yourself out as complying with recommendation 4.2 of the ASX Corporate Governance Council's Corporate Governance Principles and Recommendations, the board should have received a declaration from its CEO and CFO that, in their opinion, the financial records of the entity have been properly maintained, that this report complies with the appropriate accounting standards and gives a true and fair view of the cash flows of the entity, and that their opinion has been formed on the basis of a sound system of risk management and internal control which is operating effectively.

17 Zincofireland.com.au ACN: 124 140 889