

3 November 2023

#### **EMERGING GEMS PRESENTATION**

MEC Resources Ltd (ASX: MMR, ACN 113 900 020) ("**MEC**" or "the **Company**") is pleased to provide the attached Emerging Gems Presentation delivered at The Capital Network Emerging ASX Gems Conference on Friday 3 November 2023.

The presentation includes information from MEC investee Advent Energy Limited.

This announcement has been approved by the MEC managing director David Breeze.

David Breeze Managing Director MEC Resources Ltd

> MEC Resources Ltd ACN 113 900 020 Level 1, 9 Bowman Street, South Perth WA 6151 P: +61 412 593 363 E: info@mecresources.com.au W; www.mecresources.com.au



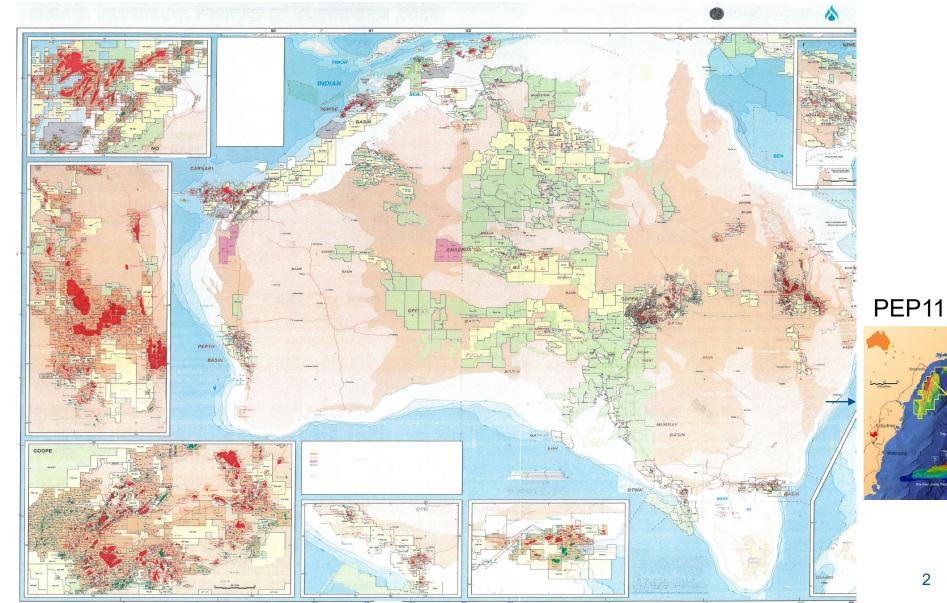




ADVANCED BRAIN MONITORING

# **BPH Energy Ltd -Company Presentation 2023**

## ADVENT ENERGY LIMITED GPINFO Petroleum Permits of Australia 2022



# Future Gas Strategy consultation paper 03 10 2023

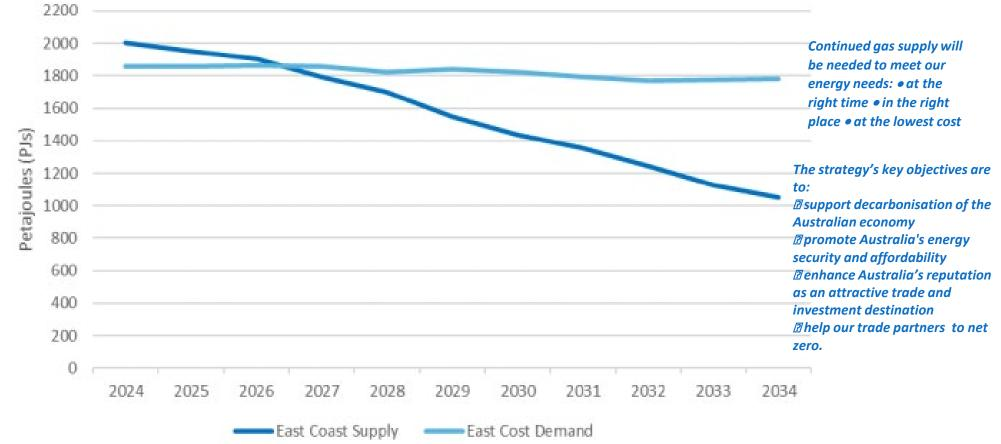
The release by the government on 03 Oct 2023 of a discussion paper on its future gas strategy coincides with the release of new forecasts revealing the value of Australia's annual <u>minerals and gas</u> <u>exports</u> will plunge by more than \$100bn in two



Resources Minister Madeleine King has warned that decreasing <u>gas supply</u> faster than demand will lead to "shortages, supply disruptions and high prices", while also "worsening poverty and inequality", launching a strong economic defence for the fuel source's role in underpinning the nation's clean energy transition.

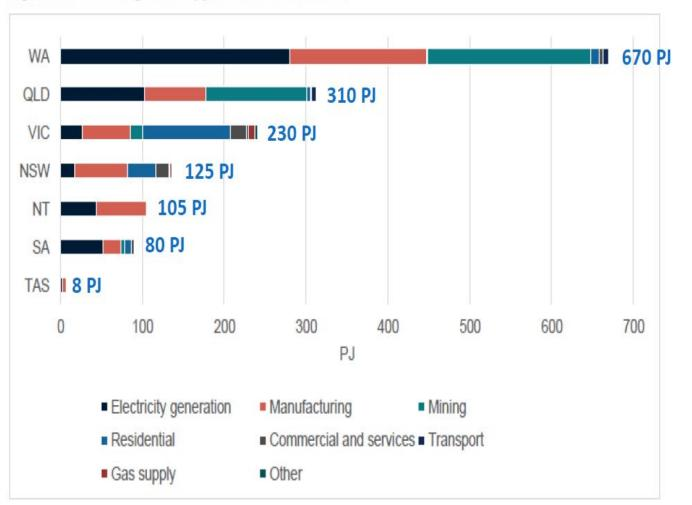
### ADVENT ENERGY LIMITED Future Gas Strategy consultation paper 03 10 2023 - GAS SUPPLY & DEMAND

### Figure 15: Gas supply is forecast to decline on the east coast of Australia<sup>62</sup>



### Future Gas Strategy consultation paper

#### Figure 2: Domestic gas use by jurisdiction 2020-2021<sup>4</sup>



Vic & N.S.W, households & manufacturers consume the most gas..

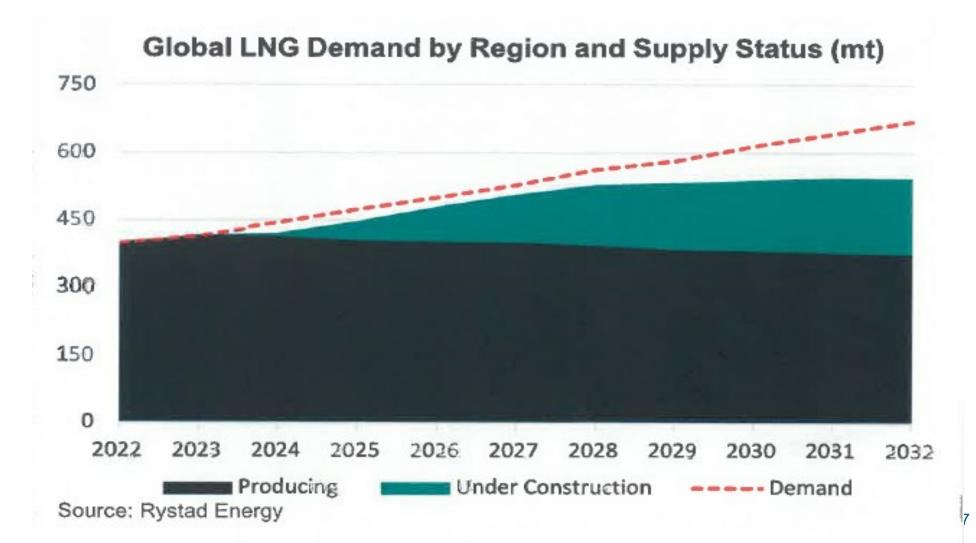
W.A.& Qld, electricity generators, manufacturers and mining consume the most gas. ADVENT ENERGY LIMITED Future Gas Strategy consultation paper 03 10 2023 - GAS SUPPLY & DEMAND

Gas supply and demand for Western Australia



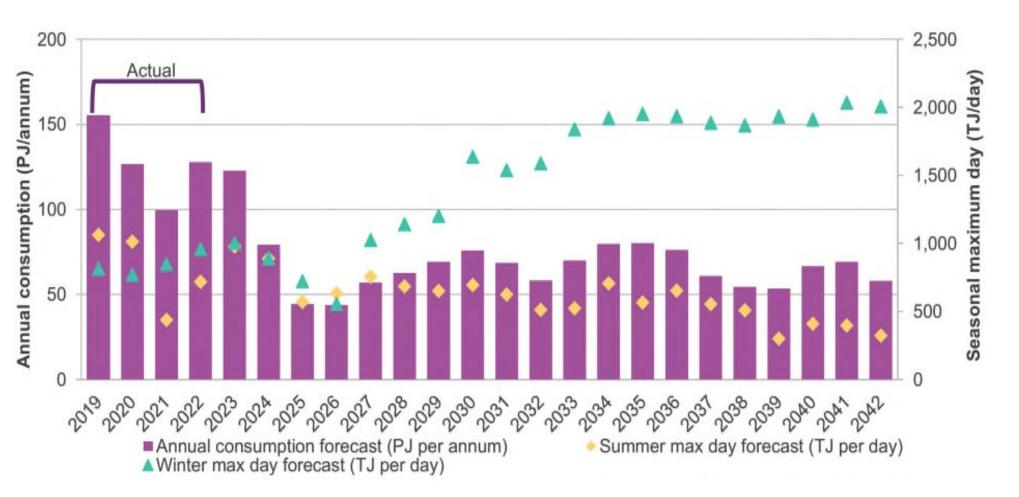


### **Rystad Energy Gas Market Cube 2023**





### Future Gas Strategy consultation paper 03 10 2023



# PEP11-85% Interest

Baleen Prospect Sydney Top Permian Structure Greater Wollongong Baleen Sei Blue Side View Looking West

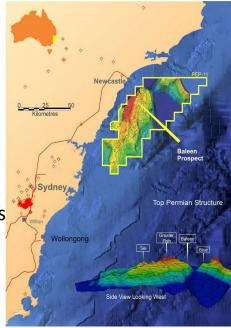
### PEP11– Offshore Sydney Basin:

- The Sydney Basin is a proven hydrocarbon basin with excellent potential for further discovery of natural gas / significant multi-Tcf natural gas project
- PEP11 covers 4,649 km<sup>2</sup> on the doorstep of Sydney-Newcastle & extensive gas infrastructure (<50km).</li>
- Analogues to major discoveries -the offshore Sydney Basin contains all the elements seen in other producing world class petroleum basins, including Prospective Resources of 5.7 Tcf (P50) in structural targets.
- Current application to NOPTA to enable drilling as next step –
- Significant interest in the project is driven by the gas market dynamics Shortfall forecast in gas supply east coast
- Two new gas fired power stations for NSW firming generation
- CCS potential (independently verified)
- Key attributes for Hydrogen role
- Significant potential employment driver

- The PEP 11 Gas and proposed CCS Project at Baleen (Seablue1 well) in the Offshore Sydney Basin has potential national significance.
- It addresses both forecast gas shortages and the objective of Net Zero Emissions. Advent has committed all gas from the project to Australia domestic supply Gas-Base load power , Energy costs and employment
- In NSW, est. 300,000 jobs rely on gas supply. Gas supplies around 1.3 million households and 33,000 businesses.
- NSW's manufacturing sector, which is approximately 84% of the state's Industrial gas load,adds \$33 billion in industry value.
- Without addressing NSW's looming gas shortfall these could be at risk.(NSW Business Chamber)
- This prediction has now become a reality in the current global energy crisis
- Confidence in Australia's main electricity market has suffered its sharpest ever collapse as the crisis engulfing the east coast energy industry hits home for consumers.(ABC 30082022)

### <u>CCS</u>

- Carbon Capture, Usage and Storage (CCUS) technology is one of the priority technologies in Australia's Technology Investment Roadmap.
- Identified by the IEA as the only large-scale mitigation option available that can deliver the additional CO<sub>2</sub> emissions reductions to meet climate goals in 2050.
- The PEP11 project is the closest potential carbon storage area to the major Australian carbon sources- 30% of the entire Australian CO2 output.



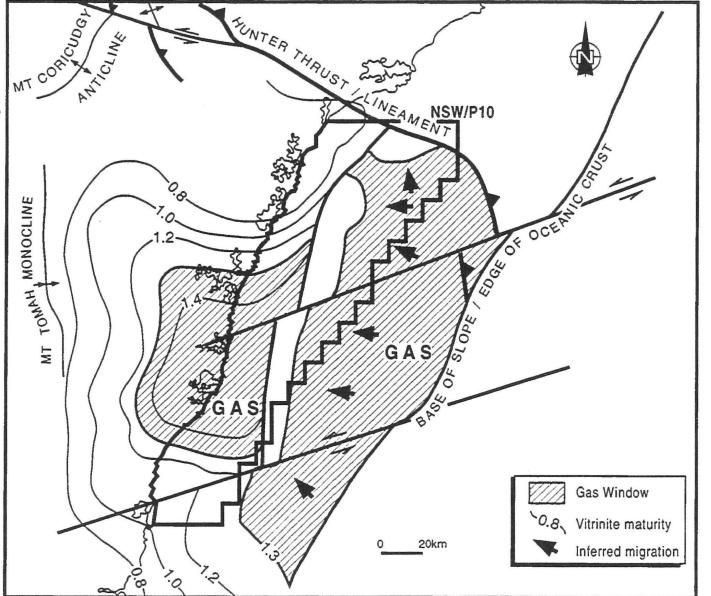


"The late Permian coal measures could provide a viable ,mature ,gas /condensate source along the length of the Offshore Uplift with simple migration pathways updip to the crest of the uplift...."

"This model results in all of the Late Permian Coal Measures being in the gas window"

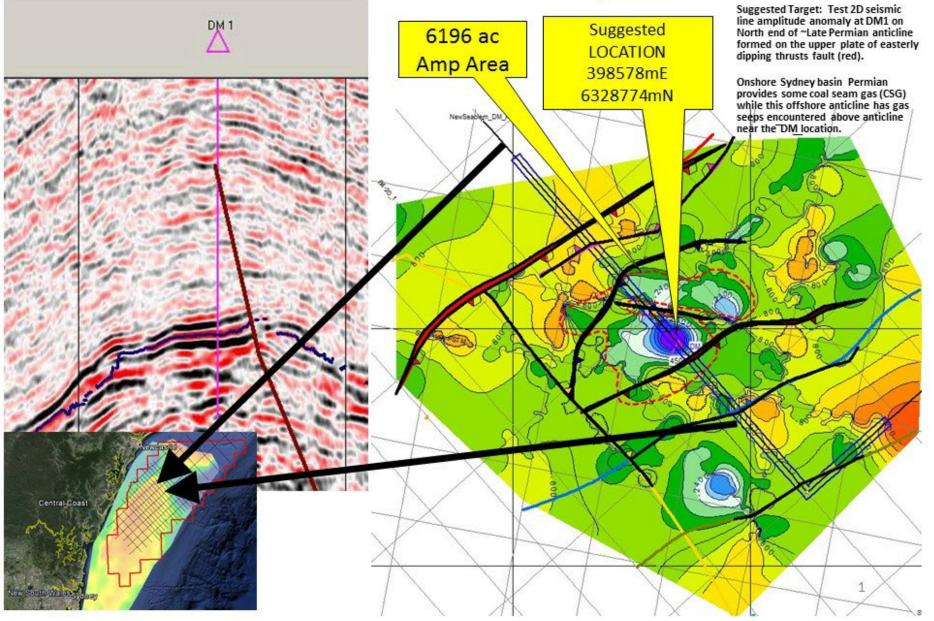
Figure-Offshore Sydney Basin –Inferred Maturity and Migration Pathways

Source "Evolution and Hydrocarbon Prospectivity of the Offshore Sydney Basin Bradley G New Petroleum Symposium 1993"

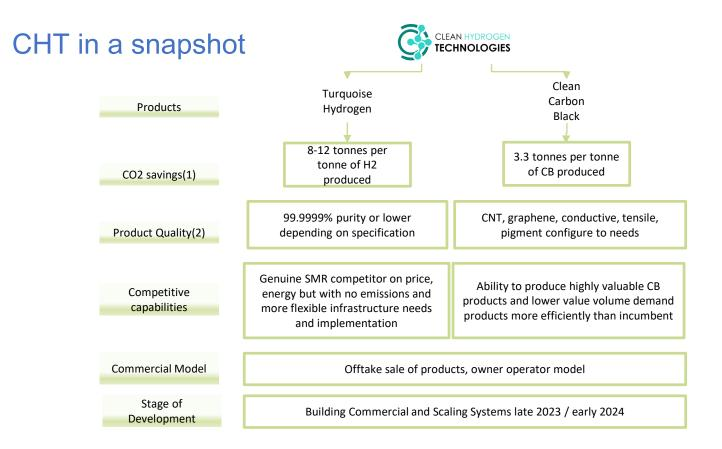


## Near Top Permian / Base Triassic amplitude extraction

### Estimate: 6196 acres of estimated amplitude closure



(25 sq km )\*



https://rmi.org/wp-content/uploads/2020/01/hydrogen\_insight\_brief.pdf
(2)http://www.fukuzawa.co/Hydrogen.html
\_Department of Chemical Engineering and Technology Indian Institute of Technology (BHU) Varanasi Varanasi-221005, Uttar Pradesh India https://rmi.org/wp-content/uploads/2020/01/hydrogen\_insight\_brief.pdf

http://www.fukuzawa.co/Hydrogen.htm

# **CHT Vs Competition**



Solutions	Feedstock	Efficiency (1)	Water kg / kg H2 (2)	Electricity kwh / kg H2 (3)	Estimated production \$/kg (4)	CO2 Emissions (5)	Space	Infrastructure
CHT - Cracking	Hydrocarbons	90%	0	~8	>\$2.00	None	Low	Majority Existing
Electrolysis	H <sub>2</sub> O + electricity	50–70%	9.1– 18.04	30+	\$7.7 – \$11.1	None	High	Mostly New
Carbon Capture Storage	Hydrocarbons	NR	NR	++++	\$++++	some	Low	New
Steam reforming	Hydrocarbons	70–85%	21.869	8+	\$2.00	12T per H2T	Medium	Existing

1 http://www.fukuzawa.co/Hydrogen.html

Department of Chemical Engineering and Technology Indian Institute of Technology (BHU) Varanasi Varanasi-221005, Uttar Pradesh India

2 Nuria Sánchez-Bastardo\*, Robert Schlögl, and Holger Ruland\**Ind. Eng. Chem. Res.* 2021, 60, 32, 11855–11881<u>https://pubs.acs.org/doi/10.1021/acs.iecr.1c01679</u> 3 https://thebulletin.org/2022/01/whether-green-blue-or-turquoise-hydrogen-needs-to-be-clean-and-cheap/

(4) https://www.tno.nl/en/technology-science/technologies/methane-pyrolysis/

(5) https://pubs.acs.org/doi/10.1021/acs.iecr.1c01679

https://rmi.org/wp-content/uploads/2020/01/hydrogen insight brief.pdf

# The BARM<sup>™</sup> System collects EEG data from the brain and expresses this information in the form of 2 indexes measuring depth of anaesthesia and analgesia

**Technical Partners** 

2022 -AIT/ENCIVIS: Vienna, Austria- EEG artifact removal and signal enhancements

2022- Lorgan Pty Ltd ,Sydney ,Australia– AI /data analysis/deep learning capacity being currently developed for BARM™ conjunctionally with Cortical Dynamics

**Commercial Partners** 

Philips USA and global- plug and play agreement in place for BARM<sup>™</sup> DAM Intellibridge OR Monitor

Global Luck – South Korean Distributor Innomed- Benelux Distributor



ADVANCED BRAIN MONITORING

Cortical Dynamics Limited is a Perth based Neurotechnology company developing a novel depth of anaesthesia monitor named BAARM<sup>™</sup>

BARM<sup>™</sup> will assist anaesthesiologists to deliver accurate TIVA (intravenous) and Inhalation based anaesthesia helping reduce intra and post operative complications relating to overdosing or underdosing of anaesthetic and analgesic drugs that can lead to serious health and psychological conditions or even death.

BARM<sup>™</sup> version 1 is FDA,CE,TGA and Korea MFDS Approved.







# **Disclaimer and Important Information**

- This company presentation (the "Company Presentation") of Advent Energy Limited (the "Company") has been prepared by the Company solely for information purposes and for the sole use of the person to whom it is delivered. The Presentation is prepared for discussion purposes only. The Presentation does not constitute, and should not be construed as, any offer or invitation or recommendation to buy or sell any of the securities mentioned or described herein. The presentation and its contents are strictly confidential and may not be reproduced or redistributed, in whole or in part, to any other person than the intended recipient. The distribution of it and any offering, subscription, purchase or sale of securities issued by the Company may in certain jurisdictions (including but not limited to USA, Canada, Japan, Australia and Hong Kong) be restricted by law. Applications for shares (if any) will only be considered on the terms of the final application terms if and when issued. This Company Presentation has not been and will not be reviewed or registered with any public authority or stock exchange.
- This Company Presentation and the information contained herein is strictly confidential and may not be distributed, reproduced or used, in whole or in part, without the consent of the Company and may not be used for any purpose other than the evaluation of the business of the Company by the person to whom this Company Presentation is delivered.
- The Company does not make any representation or warranty (whether express or implied) as to the correctness or completeness of the information contained herein, & the Company nor any of its respective parent or subsidiary undertakings or any such person's affiliates, directors, employees, representatives or advisors assume any liability connected to the Company Presentation and/or the statements herein.
- The contents of this Company Presentation are not to be construed as financial, legal, business, investment or tax advice. Each recipient should consult with its own financial, legal, business, investment and tax advisers as to financial, legal, business, investment and tax advice. By attending or receiving this Company Presentation you acknowledge that you will be solely responsible for your own assessment of the market and the market position of the Company and that you will conduct your own analysis & be solely responsible for forming your own view of the potential future performance of the Company's business & an investment in the Company. An investment in the Company involves significant risks, & several factors could cause the actual results, performance or achievements that may be expressed or implied by information in this Company Presentation.
- Included in this Company Presentation are various "forward-looking statements", including but not limited to statements regarding the intent, opinion, belief or current expectations of the Company and/or its management with respect to, among other things, (i) goals and strategies, (ii) plans for new business development, (iii) marketing plans and the Company's target markets, (iv) evaluation of the Company's markets, competition and competitive position, and (v) trends which may be expressed or implied by financial or other information or statements contained herein. Such forward-looking statements are not guarantees of future performance and involve known and unknown risks, uncertainties and other factors that may cause the actual results, performance and outcomes to be materially different from any future results, performance or outcomes expressed or implied by such forward-looking statements.
- The distribution of this Company Presentation and the offering, subscription, purchase or sale of shares, issued by the Company in certain jurisdictions is restricted by law. Persons into whose possession this Company Presentation may come are required to inform themselves of and to comply with all applicable laws and regulations in force in any jurisdiction in or from which it invests or receives or possesses this Company Presentation and must obtain any consent, approval or permission required under the laws and regulations in force in such jurisdiction, and the Company shall not have any responsibility or liability for these obligations. This Presentation does not constitute an offer to sell or a solicitation of an offer to buy any securities in any jurisdiction to any person to whom it is unlawful to make such an offer or solicitation to in such jurisdiction. The Company's Securities have not been and will not be registered under the U.S. Securities Act of1933, as amended (the "Securities Act") or the securities laws of any state of the United States.
- The Company Presentation is made and reflects views as of October 2023. As a recipient of the Company Presentation, you accept that the information contained herein may be subject to changes. The Company does not intend, and does not assume any obligation, to update or correct any information included in this Company Presentation.
- This Company Presentation is subject to Australian law. Any dispute arising from this Company Presentation is subject to the jurisdiction of the Australian courts.