

0

0



Disclaimer

Forward-Looking Statements

Certain statements in the presentation are or may be "forward-looking statements" and represent the Company's intentions, projections, expectations or beliefs concerning, among other things, future operating and exploration results or the Company's future performance. These forward-looking statements speak, and the presentation generally speaks, only at the date hereof. The projections, estimates and beliefs contained in such forward-looking statements necessarily involve known and unknown risks and uncertainties, and are necessarily based on assumptions, which may cause the Company's actual performance and results in future periods to differ materially from any express or implied estimates or projections.

General Disclaimer

The information in this presentation remains subject to change without notice. This presentation may contain information (including information derived from publicly available sources) that has not been independently verified by the Company.

Not an Offer

This presentation is for information purposes only. The presentation does not comprise a prospectus, product disclosure statement or other offering document under Australian law. The presentation does not constitute or form part of any invitation, offer for sale or subscription or any solicitation for any offer to buy or subscribe for any shares in Boab Metals Limited.

No Liability

Boab Metals Limited has prepared this document based on information available at the time of preparation. No representation or warranty, express or implied is made as to the fairness, accuracy or completeness of the information, opinions and conclusions contained in this presentation. To the maximum extent permitted by law, Boab Metals Limited, its related bodies corporate and the officers, directors, employees, advisers and agents of those entities do not accept any responsibility or liability for any loss arising from the use of the presentation or its contents or otherwise arising in connection with it.

Compliance Statement

The Australasian Code for Reporting of Exploration Results, Mineral Resources and Ore Reserves (the 'JORC Code') sets out minimum standards, recommendations and guidelines for Public Reporting in Australasia of Exploration Results, Mineral Resources and Ore Reserves.

Information included in this presentation relating to Exploration Results has been extracted from the ASX Announcements titled "Amended Drilling Announcement" dated 4 September 2023", "Assays Confirm Further Positive Outcome for Sorby" dated 23 January 2023, "High-Grade Lead-Silver Confirmed at Beta Deposit" dated 1 February 2022, and "Sorby Hills DFS Metallurgical Testwork Results" dated 19 November 2021 available to view at www.boabmetals.com.au. The Company confirms that it is not aware of any new information or data that materially affects the information included in these announcements. The Company confirms that the form and context in which the Competent Person's findings are presented have not been materially modified from the form in which they were first presented.

Information included in this presentation relating to Mineral Resources has been extracted from the Mineral Resource Estimate dated 17 December 2021, available to view at www.boabmetals.com.au. The Company confirms that it is not aware of any new information or data that materially affects the information included in the Mineral Resource Estimate and that all material assumptions and technical parameters underpinning the estimates, continue to apply and have not materially changed. The Company confirms that the form and context in which the Competent Person's findings are presented have not been materially modified from the Mineral Resource Estimate.

Information included in this presentation relating to Ore Reserves, Production Targets and Financial Forecasts has been extracted from the Sorby Hills Definitive Feasibility Study and dated 19 January 2023, available to view at www.boabmetals.com.au. The Company confirms that it is not aware of any new information or data that materially affects the information included in the Ore Reserve Statement and that all material assumptions and technical parameters underpinning the estimates, production targets and financial forecasts continue to apply and have not materially changed. The Company confirms that the form and context in which the Competent Person's findings are presented have not been materially modified from the Ore Reserves Statement.

0

0

0

Boab Metals Corporate Summary

Capital Structure (17 April 2024)

Share Price Debt A\$0.16 /share Nil

Shares on Issue Cash

183 million shares A\$2.2 million (31 December 2023)

Market Cap Performance Rights

A\$29 million 7,600,000

A\$5 million ATM Equity Facility with Acuity Capital

Top 4 Shareholders

#	Holder Name	14 March 2024
1	Villiers Queensland PL	8.42%
2	Acuity Capital Investment	4.91%
3	Zero Nominees Pty Ltd	4.11%
4	Citicorp Nominees Pty Limited	3.0%

Share Price History



- ASX-listed base and precious metals developer and explorer.
- Advancing toward Final Investment Decision on Sorby Hills.
- Board & Management team with a proven track record in development.
- Top 20 shareholders hold 37% of issued capital.



Sorby Hills JV Project (75% owned by Boab Metals)

A near term producer of Lead and Silver

- Located 50km northeast of Kununurra in the East Kimberley Region of Western Australia
- High quality Mineral Resource with significant near mine and greenfields exploration upside
- 150km by existing **sealed roads** to the **Wyndham Port**
- Definitive Feasibility Study complete
- Conventional open pit mining and flotation process plant producing a high-grade Lead-Silver concentrate
- Initial **production target** underpinned by 83% Reserves
- Heads of Agreement to secure clean energy from the Ord River Hydroelectric Plant
- Front End Engineering & Design complete
- Offtake negotiations nearing completion and Engagement with Financiers ongoing
- Project advancing toward a Final Investment Decision

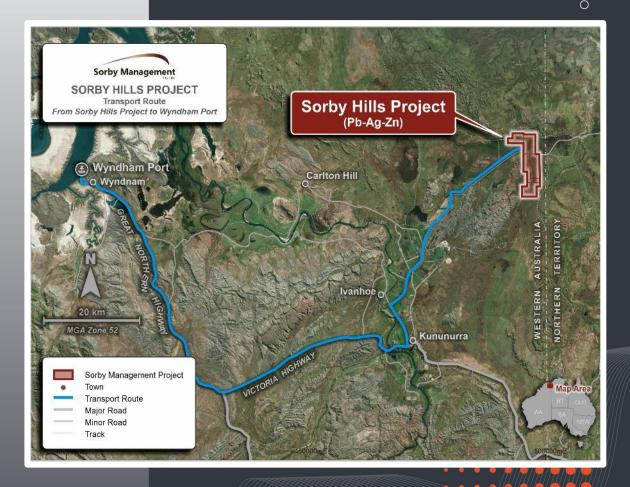


Figure: Location of the Sorby Hills Project

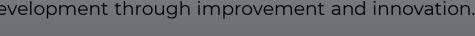
1. See Slide 28 for Resource breakdown 2. See slide 30 for Lead Equivalent calculation method




Sorby Hills JV Project

Boab (75% interest) Henan Yuguang Gold and Lead Co., Ltd (25% contributing interest)

- Yuguang Gold and Lead Co., Ltd ("Yuguang") is Asia's largest electrolytic lead producer and China's largest Silver producer.¹
- Initially invested in Sorby Hills Joint Venture in 2010.
- Listed on the Shanghai Stock Exchange (600531).
- Market Capitalisation of A\$1.3B.²
- 3,600 Employees.¹
- Yuguang Lead and Silver products are London Metal Exchange ("LME") and the London Bullion Market Association ("LBMA") registered.
- Committed to environmental protection and development through improvement and innovation.





^{2.} Based on AUD:RMB: 4.74







0



Sorby Hills Project High Quality Resource Estimate

	Tonnes		Gra	ade	Contained Metal			
Deposit	(Mt)	Pb %	Zn %	Ag g/t	PbEq¹ %	Pb kt	Zn kt	Ag koz
A	0.6	5.3%	0.1%	23	6.1%	31	6	427
В	2.7	3.6%	0.3%	20	4.3%	97	8	1,720
Omega	17.2	3.3%	0.4%	34	4.5%	566	71	18,948
Norton	21.1	2.8%	0.4%	34	4.0%	590	96	24,090
Alpha	1.5	3.1%	0.9%	64	5.3%	45	13	2,975
Beta	4.2	3.6%	0.4%	43	5.1%	151	17	5,856
Measured	12.6	3.5%	0.4%	43	5.0%	444	45	17,521
Indicated	11.0	3.4%	0.4%	34	4.6%	377	46	12,114
Inferred	23.6	2.7%	0.5%	31	3.8%	645	117	23,406
Total	47.3	3.1%	0.4%	35	4.3%	1,465	207	53,042

See ASX announcement 17 December 2021

1. See Appendix for Lead & Silver Equivalent calculation method

M 80/285 ALPHA BETA Sorby Hills Project M 80/196 (Pb-Ag-Zn) NORTON Sorby Management Project RESOURCE CLASSIFICATION **OMEGA** CARBONIFEROUS Upper Weaber Group Milligans Formation M 80/286 M 80/197 Burt Range Group Ningbing Group (Buttons Formation) Keep Seismic Cockatoo Group Target # CAMBRIAN M 80/287 BOAB SORBY HILLS PROJECT 2 km **Tenements & Orebody Locations** MGA Zone 52

Figure: Location of the Sorby Hills Resources

A different perspective – 47.3mt @ 123g/t Silver Equivalent

0

0



Sorby Hills Project Low Risk Open Pit Ore Reserve

DFS Production Target

Pit	Total (Mt)	Waste (Mt)	ROM (Mt)	Pb (%)	Ag (g/t)	PbEq (%)	Strip Ratio
PitA	4.1	3.7	0.5	3.7	16.4	4.3%	8.1
Pit B	14.8	12.6	2.3	3.2	17.4	3.8%	5.5
Omega South	21.1	18.3	2.8	2.9	29.5	3.9%	6.5
Omega Main	57.7	50.3	7.4	3.6	38.7	5.0%	6.8
Norton	21.4	19.5	1.9	4.0	78.5	6.8%	10.0
Beta	35.6	32.2	3.4	3.3	41.5	4.8%	9.5
Total Production	154.8	136.5	18.3	3.4	38.8	4.8%	7.5

1. See Appendix for Lead Equivalent calculation method

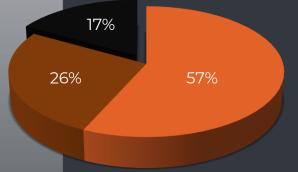
Ore Reserve Statement

Ore Reserve	Ore	Gr	ade	Contained Metal		
Category	(Mt)	Pb (%)	Ag (g/t)	Pb (kt)	Ag (Moz)	
Proved	10.4	3.5%	42	358	14.1	
Probable	4.9	3.5%	32	172	5.0	
Total Ore Reserve	15.2	3.5%	39	531	19.1	

See ASX announcement 19 Tanuary 2023



Figure: DF\$ pit shells with respect to the Resource block model



Measured

and Indicated Resources over the first 7 years of production.

Including 95% Measured

Production Target

Resources.

underpinned 83% by Measured and Indicated



• • • • • • •

Boab Metals Limited ASX: BML

0 0

0



Sorby Hills Project Definitive Feasibility Study

DFS Highlights

A\$245m preproduction Capex underpinned 75% by tendered pricing

Cl cash cost US\$0.39/lb payable Pb Incl. net Silver credit of US\$0.38/lb payable Pb

Average Annual Production 103kt Lead-Silver concentrate 67kt Lead and 2.2Moz Silver

2.25Mtpa 8.5 Year Mine Life


NPV₈A\$370m IRR 35% Strong pre-tax economics A\$1.0bn Operating Cash Flow

A\$119m p.a. Average EBITDA

1. See Appendix for Revenue Assumptions

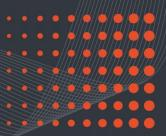
Lead

543 thousand payable tonnes A\$1,790 Million Revenue



Silver

17.2 million payable ounces A\$692 Million Revenue



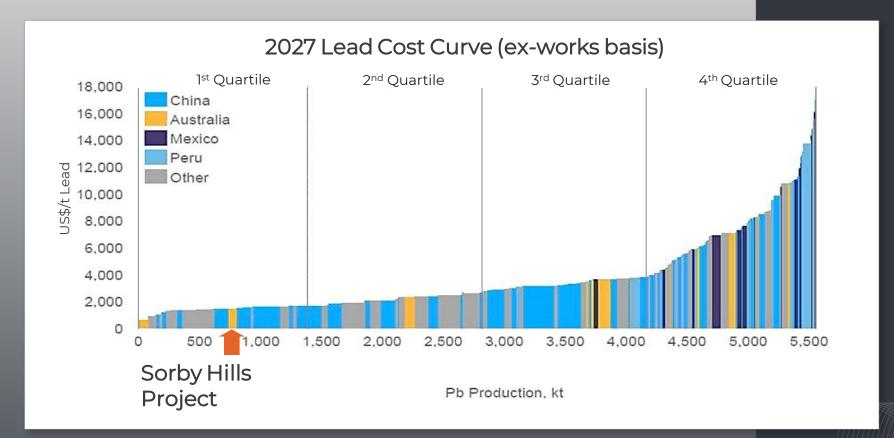
0

0



Sorby Hills Project Confirmed Low-Cost producer

Independently confirmed as a 1st Quartile Project on the Global Lead cost curve



- Forecast Project ex works
 Operating Costs covered by
 a historically non-volatile
 Lead Price.
- The Sorby Hills Project
 Operating margin is
 therefore highly leveraged
 to Silver price.



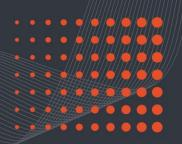
Ag Silver The most conductive metal on earth

Ideal metal for use in solar cells and the electronic components of electric vehicles



- Silver's traditional role as a storer of wealth is complemented by its increasing industrial demand.
- The use of **Silver in solar cells**has increased nearly 150% (8.3% CAGR) to 127Moz over the past 10 years¹.
- Sorby Hills and Boab Metals offers rare ASX exposure to Silver metal demand.

1. www.silverinstitute.org/silver-supply-demand/



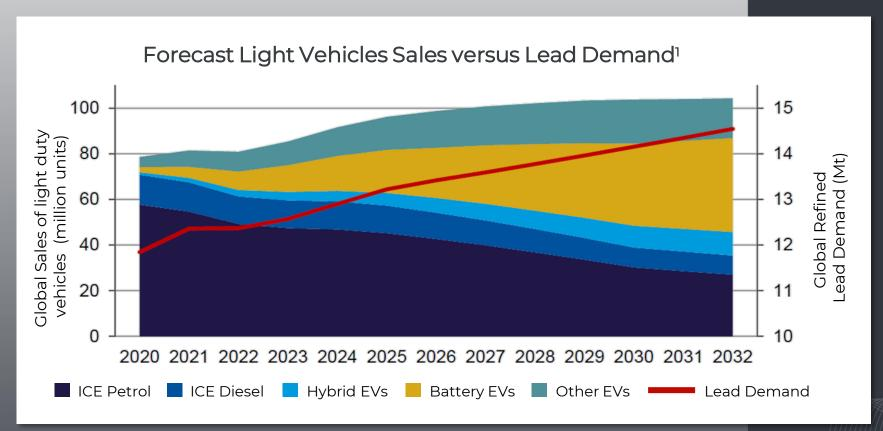
0

0



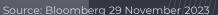
Sorby Hills Project Supplying the proven Battery Metal

Lead demand growth underpinned by mature and emerging vehicle technologies



".... low voltage 12V leadbased batteries will continue to be used for starter and auxiliary functions in most internal combustion engine vehicles (ICE) and new electric vehicles¹"

1. CRU, Independent Market Consultant Report for Boab Metals' Sorby Hills Pb-Aq Project (Sept 2023)



0

0



Sorby Hills Project Project Optimisation Workstreams

Boab is undertaking a series of **Project Optimisation Workstreams** in conjunction with Front-End Engineering and Design ("**FEED**") to explore opportunities further improve Project economics ahead of a Final Investment Decision.

- ✓ Revenue Brought Forward: an updated mine plan and tailings strategy has been adopted allowing the higher-grade Norton deposit to be mined earlier and further derisking project execution;
- ✓ Process Plant FEED completed, Capex Unchanged: updated tendered pricing for the process plant from GR Engineering Services ("GRES") based on the FEED outcomes and current raw material and labour costs;
- ✓ Enhanced Metal Recoveries at Norton: preliminary metallurgical test work point to improved recoveries over the conservative values adopted for the Norton Deposit in the DFS due to limited core availability at the time;
- ✓ Improved Earthworks and Mining Pricing The mining and bulk earthworks contracts were tendered for the DFS at the height of post COVID inflation. The Company has received tenders from three groups, two of which represent an improvement on the pricing adopted for the DFS.

The results of the Project Optimisation Workstreams will be incorporated into a FEED Study with the intention that this study is released to the market in Q2 2024.



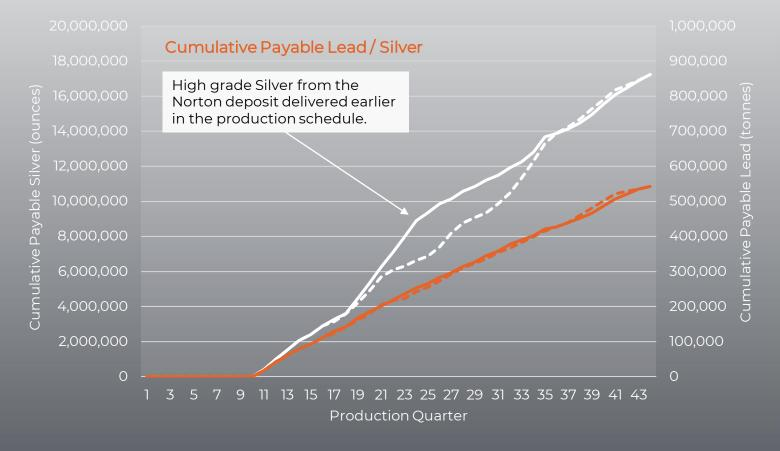
0

0

0



Sorby Hills Project Updated Mine Plan and Tailings Strategy to enhance Metal Production



——Cumulative Payable Silver - Updated Schedule
——Cumulative Payable Lead - Updated Schedule


--- Cumulative Payable Silver - DFS

--- Cumulative Payable Lead - DFS

The DFS tailings strategy incorporated both above-ground tailings storage within an integrated waste landform ("IWL") and in-pit tailings deposition.

Boab has determined that the initial footprint of the IWL is sufficient to support additional raises that will provide capacity for approximately 6 years of above-ground tailings storage.

The updated strategy allows for higher grades from the Omega and Norton pits to replace the lower grade ore from the Omega South Pit - which was to be used for tailings deposition from Year 5 - in the production schedule.



0



Sorby Hills Project

Metallurgical Testwork to enhance metal recoveries

- Testwork aimed at enhancing recoveries at the Norton deposit is nearing completion.
- Preliminary testwork results suggest there will be an uplift in the average recoveries achievable at Norton versus those included in the DFS.
- Positive results would support reoptimistion of the Norton pit design to potentially increase mine life.

Summary of DFS metal recoveries

Ore Type	Avg. Pb Recovery	Avg. Ag Recovery
A Pit	95%	84%
B Pit	94%	84%
Norton	78%	78%
Omega	93%	70%
Beta	90%	87%
Overall Average	91%	82%

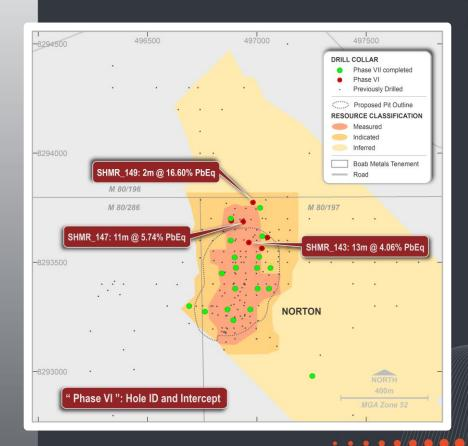


Figure: Location of previous drilling and Phase VII drilling relative to an outline of the currently proposed Norton Deposit open pit design.

0

0

0

0

BOAB METALS LIMITED

Sorby Hills Project Development Ready

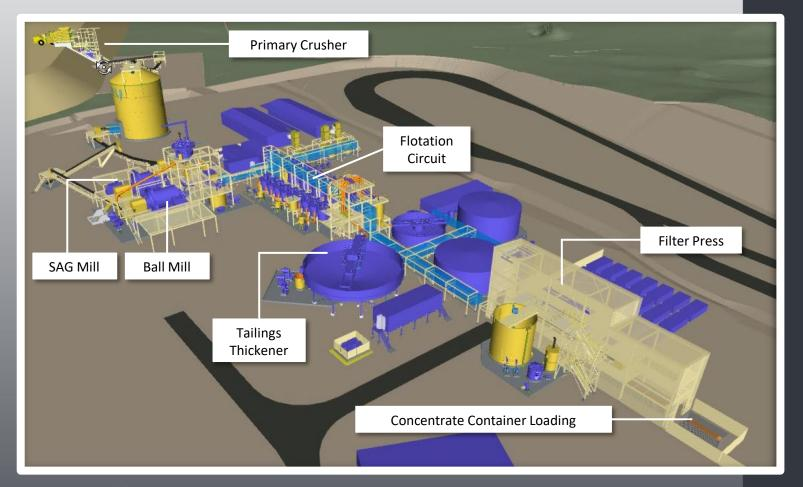


Figure: 3D Model of the Sorby Hills Process Plant produce by GRES during FEED.

- GRES has recently completed
 FEED Workstreams.
- FEED output has resulted in:
 - detailed plant design and; optimised site layout;
 - the issue of tender packages for long-lead items; and
 - updated EPC pricing consistent with EPC pricing adopted in the DFS.
- Options to reduce costs have been identified by GRES.
- EPC Contract Award upon FID.
- In parallel, opportunities to further de-risk project execution and development timelines are being investigated by Boab.

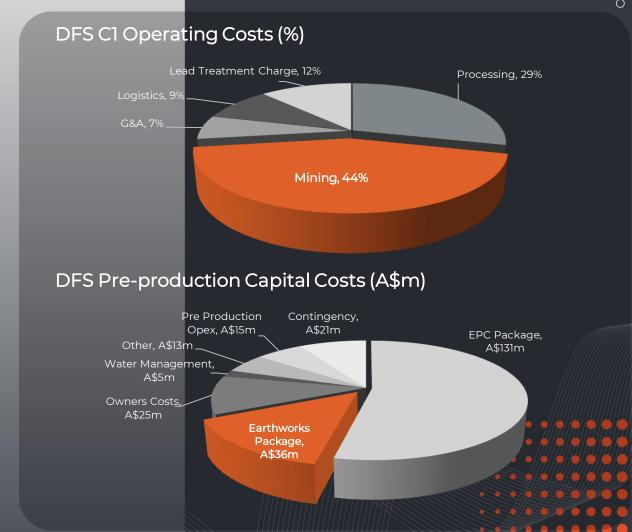
0



Sorby Hills Project

Refreshed tenders to reprice bundled mining and earthworks contract packages

- Mining comprised 44% of the DFS Operating Costs.
- Earthworks Packages comprised nearly 15% of the DFS Pre-Production Capex.
- DFS Tenders were received in 2022 during the height of post-COVID inflation.
- Retendering for the Earthworks Package based on an optimised site layout and bundling with the Mining Package has been completed.
- Tenders received from 3 groups with 2 out of the three being equal to or better than the DFS tenders for these packages.





Sorby Hills Project

Significant Intercepts post Mineral Resource Estimate 2021

Phase V – 15 holes not yet included in Mineral Resource Estimate

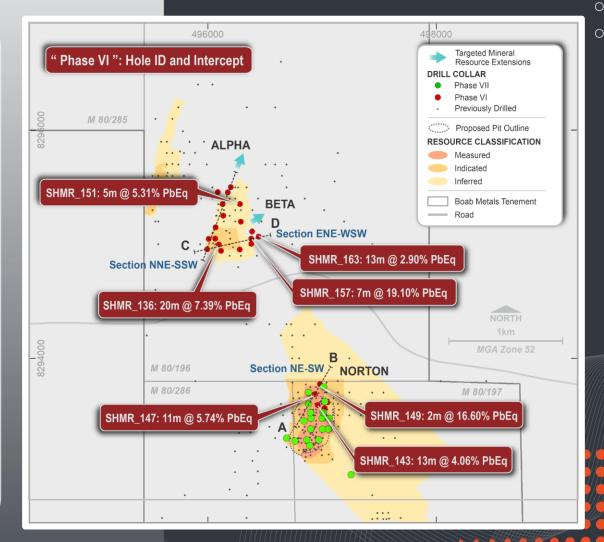
- SHRC_123 (Beta): 27m @ 3.47% Pb & 37g/t Ag from 34m:
 - Incl. 3m @ 7.04% Pb & 95g/t Ag from 35m; 5m @ 5.60% Pb & 44g/t Ag from 45m; and 6m @ 4.50% Pb & 49g/t Ag from 55m.
- SHRC_124 (Beta): 17m @ 3.51% Pb & 46g/t Ag from 49m:
 - Incl. 8m @ 6.93% Pb & 90g/t Ag from 57m.
- SHRC_129 (Wildcat): 6m @ 5.37% Pb & 21g/t Ag from 12m down hole.

Phase VI – 28 holes not yet included in mineral Resource Estimate

- SHRC_157 (Beta): 7m @ 19.17% PbEq, (16.23% Pb & 82g/t Ag) from 72m
 - Incl. 3m @ 41.38% PbEq, (35.26% Pb & 174g/t Ag) from 72m.
- SHRC_136 (Beta): 20m @ 7.39% PbEq, (5.58% Pb & 52g/t Ag) from 65m
 - Incl. 8m @ 13.86% PbEq, (10.49% Pb & 96g/t Ag) from 77m.
- SHRC_151 (Beta): 5m @ 5.13% PbEq, (3.70% Pb & 41g/t Ag) from 45m.
- SHRC_149 (Norton): 2m @ 16.64% PbEq, (10.92% Pb & 163g/t Ag) from 103m
- SHRC_147 (Norton): 11m @ 5.74% PbEq, (3.84% Pb & 54g/t Ag) from 86m.
- SHRC_143 (Norton): 13m @ 4.06% PbEq, (2.82% Pb & 35g/t Ag) from 95m.

Phase VII – 21 holes not yet included in Mineral Resource Estimate

- SHSD_171 (Norton): 11m @ 17.63% PbEq (10.98% Pb & 189 g/t Ag) from 82m
- SHSD_174 (Norton): 11.6m @ 20.23% PbEq (8.78%Pb & 325 g/t Ag) from 74m
- SHSD_164 (Norton):: 6m @ 9.92% PbEq (3.92% Pb & 170g/t Ag) from 101m





Sorby Hills Project Keep Seismic Target

Potential Discovery located 2km from the existing Sorby Hills Deposits

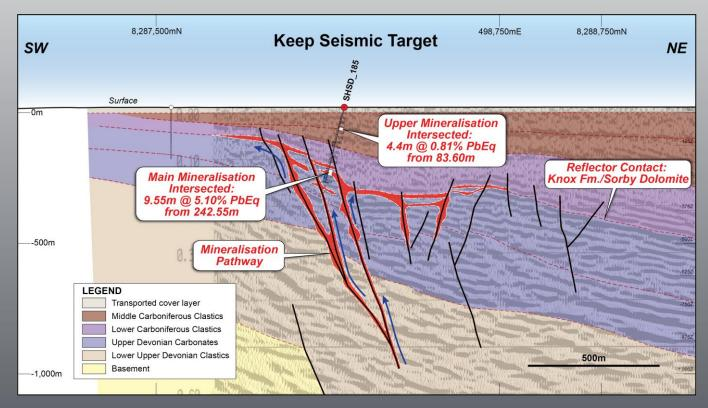


Figure: Section of the **Keep Seismic Target** showing the interpreted structural and stratigraphic setting for the original drill hole.





Keep Seismic Target


- 1st drill hole indicates potential for a new discovery (2 km south of existing Sorby Hills Reserves).
- New Zone located within favourable structural and stratigraphic setting with potential for extensive development of mineralisation.
- "more life" in a proven district.

Intersected

- Lower (Main) Mineralised Zone:
 replacement-type, stratiform MVT zinc
 & lead sulphide layers and
 disseminated mineralisation.
 - 9.55m @ 5.1% PbEq from 243m

Upcoming Field Season

 Step-out drill program to test the potential for an economic mineral deposit.



0

0



Sorby Hills Project Strategic Growth Opportunities

Vision to establish a long-life presence in the east Kimberley Region



Figure: Location of the Manbarrum and Eight Mile Creek Project relative to Sorby Hills.

Manbarrum Zn-Pb-Ag Project

- located 25km east of the Sorby Hills Project.
- Mineral Resources declared at two prospects which are zinc and silver dominated.
- 175km² of prospective tenements (including two granted mining leases) covering geology related to that found at Sorby Hills.
- Extensive but only shallow-depth exploration in the past; need for new targeting approach and deeper exploration (100 to 200m below surface).
- Two targets priority delineated in favourable structural and stratigraphic positions.
- Conceptual open pit mining studies completed by CSA Global in 2018.

Eight Mile Creek Project

- 30km of along-strike geology, highly prospective for deposits similar to Sorby Hills.
- Scout drilling has confirmed favourable stratigraphic setting and fluid traps.
- The success at the Keep Seismic Target has opened the door for more bold exploration.

0

0




Sorby Hills Project Delivering Silver Exposure to Investors

The Sorby Hills Project and Boab Metals offer rare ASX exposure to Silver Price movements



- Boab's share price has historically demonstrated a strong correlation with the A\$ price of Silver.
- Since the beginning of 2023, there has been a divergence in this historic correlation.
- Given the Sorby Hills' leverage to the Silver price, a trend reversion is anticipated as the Project progresses to FID and first production.



0

0



Boab Metals Investment Opportunity



22% - DFS vs PFS NPV

- 36% Boab Share Price
- 33% Median ASX Materials²
- 0% Lead Price¹
- → 9% Silver Price¹

1. Bloomberg: 12 April 2023 – 10 April 2024 2. www.marketindex.com.au 11 April 2024


Near Term News Flow and Ongoing Activities

- Complete ongoing Optimisation Workstreams and Progress Project Approvals.
- Incorporate the results of Optimisation Workstreams into a FEED Study – target for release Q2 2024.
- Execute Offtake Agreement(s).
- Assess opportunities to further de-risk project execution and development timelines.
- Aggressive drill program to test potential for an economic deposit at the Keep Seismic Target.
- Progress approvals EPA 45c amendment, Works Approvals. EPBC (controlled action) assessment on preliminary documentation only.
- Continue engagement with potential financers.
- Secure credit approved offer(s) from financiers.
- Reach a Final Investment Decision.



Thank You


- Simon Noon Managing Director & CEO
- ☑ info@BoabMetals.com
- www.linkedin.com/company/boab-metals





Board and Technical Team

Board and Management with a **proven track record** in exploration and development



Gary Comb Chairman

Engineer with over 30 years' experience in the Australian mining industry, with a strong track record in successfully commissioning and operating base metal mines.



Simon Noon
Managing Director
and CEO

Experienced mining executive with a strong background in management, capital raising and operating JV's with mid to top tier miners in a variety of commodities.



Richard Monti Non-Exec. Director

Geologist with over 30 years' experience in technical, commercial, marketing and finance within the exploration and mining industry.



Andrew Parker
Non-Exec. Director

Lawyer with significant experience in the exploration and mining industry. Wealth of expertise in corporate advisory, strategic consultancy and raising capital.

Technical Team

Richard Flanagan - Principal Project Engineer

Mining engineer with extensive experience across a wide range of commodities, including several world class Silver-Lead-Zinc deposits and covers management roles across feasibility studies, development, commissioning and operations.

Simon Dorling - Exploration Manager

Geologist with more than 26 years' experience in exploration, development and the mining of base metals, precious metals, energy minerals and industrial minerals.

0

0



Sorby Hills Definitive Feasibility Study Capital Cost Breakdown

Tendered Pricing for 75% of Capital Costs to reduce the risk of pre-FID cost escalation.

Process Plant EPC comprises:

- \$82.9M Supply Cost
- \$41.6M Installation Cost
- \$5.8M Freight Cost

A\$20M Contingency.

A\$21M Owner Costs including operational readiness items such as critical spares and build-up of owner's team.

Item	Pre-production (A\$M)	Sustaining (A\$M)	Total (A\$M)
Early Works / Bulk Earthworks / Road Construction	9.9	15.7	25.6
Process Plant and Non-Plant Infrastructure (NPI)	130.5	-	130.5
Tailings Storage and Evaporation Pond	18.0	1.9	19.9
Mine Water Settling Pond & Water Storage Facility	12.4	21.3	33.7
Accommodation refurbishment	4.1	-	4.1
Communications	0.9	-	0.9
Fuel Tanks	-	1.3	1.3
Concentrate Transport & Containers	7.9	-	7.9
Owners Cost	25.3	5.8	31.0
Project Development Contingency	20.9	-	20.9
Pre-Production Operating Costs	14.6	-	14.6
Mine Closure	-	9.3	9.3
Total	244.6	55.2	299.8

Appendix





Sorby Hills Definitive Feasibility Study Life of Mine Physicals

0

0

PHYSICALS SUMMARY	Unit	Total	FY23	FY24	FY25	FY26	FY27	FY28	FY29	FY30	FY31	FY32	FY33	FY34
ROM Mined	Mt	18.3	-	-	2.1	2.1	2.3	2.5	1.9	2.2	1.8	3.3	-	-
Waste Mined	Mt	134.6	-	-	11.7	11.6	12.2	24.3	26.1	25.6	19.6	3.5	-	-
% Measured	%	56.7%	-	-	89.7%	66.7%	63.3%	89.4%	59.5%	45.9%	66.0%	-	-	-
% Indicated	%	26.5%	-	-	10.3%	33.3%	36.7%	9.7%	37.3%	50.7%	2.3%	28.6%	-	-
% Inferred	%	16.8%	-	-	-	-	-	1.0%	3.2%	3.4%	31.7%	71.4%	-	-
Lead Grade	%	3.4%	-	-	4.1%	3.2%	3.5%	2.8%	3.0%	3.6%	4.0%	3.4%	-	-
Silver Grade	g/t	39	-	-	38	28	39	23	38	42	64	42	-	-
Processed Tonnes	Mt	18.3	-	-	1.15	2.12	2.25	2.25	2.26	2.25	2.25	2.25	1.49	-
Lead Grade	%	3.4%	-	-	5.6%	3.6%	3.6%	2.9%	2.9%	3.6%	3.6%	3.8%	2.0%	-
Silver Grade	g/t	39	-	-	46	34	39	25	35	41	56	44	31	-
Lead Recovery	%	91.0%	-	-	90.3%	94.2%	94.1%	92.8%	93.7%	90.6%	83.1%	90.3%	90.3%	-
Silver Recovery	%	81.8%	-	-	87.3%	86.4%	87.1%	87.4%	87.2%	83.0%	78.5%	70.4%	72.9%	-
Concentrate Produced	kt	872	-	-	91	109	115	93	92	114	111	108	38	-
Lead Grade	%	65.5%	-	-	63.9%	65.6%	65.7%	66.1%	65.5%	63.8%	59.8%	72.3%	70.4%	-
Silver Grade	g/t	665	-	-	501	574	666	520	737	665	890	654	873	-
Payable Lead	kt	543		-	55	69	69	57	62	67	62	75	28	
Payable Silver	Moz	17.2	-	-	1.3	1.9	2.2	1.4	2.1	2.1	3.0	2.1	1.1	-



0



Sorby Hills Definitive Feasibility Study Operating Cost Breakdown

Competitive Cl cash cost of US\$0.39/lb payable Pb (including Silver Credits).

~80% of Mining Costs underpinned by tendered pricing with opportunities for further schedule and cost optimisation through the contracting process.

Opportunity to reduce Process costs through the optimisation of back-up power requirements.

Opportunity to reduce Logistics costs via application of concessional loading for road haulage.

Item	Total	U	nit Costs
rteili	(A\$M)	A\$/t ore	US\$/lb payable Pb
Mining	591	32.4	0.34
Processing	391	21.4	0.22
G&A	88	4.8	0.05
Logistics	121	6.6	0.07
Lead Treatment	159	8.7	0.09
C1 Costs (ex Credits)	1,351	73.9	0.77
Net Silver Credits	(660)	(36.1)	(0.38)
C1 Costs	690	37.8	0.39
Royalties	94	5.2	0.05
Sustaining Capital	55	3.0	0.03
AISC	840	46.0	0.48

Unit Operating Costs based on 18.3Mt of Ore, 543kt of Payable Lead, average exchange rate of AUD:USD 0.68 and average Silver price of US\$27.4/oz.

0

0



Sorby Hills Project Resource Classification by Deposit

		T	Grade				Contained Metal			
Deposit	Classification	Tonnes (Mt)	Pb	Zn	Ag	PbEq ¹	Pb	Zn	Ag	
		(1410)	%	%	g/t	%	kt	kt	koz	
А	Inferred	0.6	5.3%	1.0%	23	6.1%	31	6	427	
	Sub Total Sub Total	0.6	5.3%	0.1%	23	6.1%	31	6	427	
	Measured	1.4	3.8%	0.3%	19	4.5%	52	4	859	
В	Indicated	1.3	3.4%	0.3%	21	4.1%	44	4	862	
	Sub Total Sub Total	2.7	3.6%	0.3%	20	4.3%	97	8	1,720	
	Measured	8.5	3.3%	0.4%	37	4.6%	279	32	9,995	
Omega	Indicated	5.8	3.5%	0.4%	34	4.7%	205	25	6,331	
Omega	Inferred	2.9	2.7%	0.4%	26	3.6%	76	13	2,414	
	Sub Total Sub Total	17.2	3.3%	0.4%	34	4.5%	566	71	18,948	
	Measured	2.8	4.1%	0.3%	75	6.7%	112	9	6,668	
Norton	Indicated	2.1	3.2%	0.5%	38	4.5%	68	11	2,617	
NOITOIT	Inferred	16.2	2.5%	0.5%	27	3.4%	402	75	14,039	
	Sub Total Sub Total	21.1	2.8%	0.4%	34	4.0%	590	96	24,090	
	Indicated	0.7	2.6%	0.5%	41	4.0%	18	4	923	
Alpha	Inferred	0.8	3.6%	1.2%	86	6.6%	27	9	2,052	
	Sub Total Sub Total	1.5	3.1%	0.9%	64	5.3%	45	13	2,975	
	Indicated	1.0	4.1%	0.2%	42	5.6%	42	2	1,382	
Beta	Inferred	3.2	3.4%	0.4%	43	4.9%	109	14	4,474	
	Sub Total Sub Total	4.2	3.6%	0.4%	43	5.1%	151	17	5,856	
	Measured	12.6	3.5%	0.4%	43	5.0%	444	45	17,521	
Total Resource	Indicated	11.0	3.4%	0.4%	34	4.6%	377	46	12,114	
- Total Resource	Inferred	23.6	2.7%	0.5%	31	3.8%	645	117	23,406	
	Total	47.3	3.1%	0.4%	35	4.3%	1,465	207	53,042	

0



Boab Metals Establishing Deep Roots within the Local Community

Boab is extremely proud to be the Naming Rights Sponsor of the Ord Valley Muster for 2023 and beyond.

- Sense of community plays a key role in economic and social well-being of stakeholders across the east Kimberley Region.
- The Ord Valley Muster has been a highlight of the Kimberley community calendar for 20 years.

Boab is an enthusiastic supporter and active contributor to the Teach Learn Grow program.

Boab Metals has been partnering with Teach
Learn Grow (TLG) since 2021 in the delivery of
their Rural Program which supports one-on-one
tutoring and mentorship to students in East
Kimberley schools.







Images: Ord Valley Muster 2023 and Simon Noon - Managing Director/CEO with team at Teach Learn Grow, East Kimberley





0

0



Metal Equivalent Calculations



The contained metal equivalence formula is based on the Sorby Hills DFS including:

- Lead Price US\$2,253/t; and
- Silver Price US\$27.4/oz.

Pb

Lead Equivalent Calculations

- Silver recovery of 82% (weighted average of oxide and fresh Ag recoveries); and
- Silver Payability rate of 95%.



Silver Equivalent Calculations

- Lead recovery of 91% (weighted average of oxide and fresh Pb recoveries); and
- Lead Payability rate of 95%.

It is Boab's opinion that all elements included in the metal equivalent calculation have a reasonable potential to be recovered and sold. The formula used to calculate lead equivalent grade is:

 $Metal Eq (percent) = G_{pri} + (G_{pri} \times [\sum_{i} R_{i} S_{i} V_{i} G_{i}]/(R_{pri} S_{pri} V_{pri} G_{pri}))$

where R is the respective metallurgical metal recovery rate, S is the respective smelter return rate, V is metal price/tonne or ounce, and G is the metal commodity grade for the suite of potentially recoverable commodities (i) relative to the primary metal (pri).

Metal equivalents are highly dependent on the metal prices used to derive the formula. Boab notes that the metal equivalence method used above is a simplified approach. The metal prices are based on the DFS values adopted and do not reflect the metal prices that a smelter would pay for concentrate nor are any smelter penalties or charges included in the calculation.

Owing to limited metallurgical data, zinc grades are not included at this stage in the lead equivalent grade calculation.

DFS Macroeconomic Assumptions

Assumption	Unit	FY2023	FY2024	FY2025	FY2026	FY2027+
Lead Price	US\$/t	2,259	2,268	2,269	2,254	2,251
Silver Price	US\$/oz	24.8	25.8	26.4	27.3	27.5
Exchange Rate	A\$:US\$	0.70	0.70	0.70	0.69	0.68