

29 April 2024

QUARTERLY ACTIVITIES REPORT Quarter Ended 31 March 2024

HIGHLIGHTS:

- Gold Results received from all 175 aircore holes drilled at Roberts Hill
- Follow-up reverse circulation drilling planned
- 45,000 tonnes of nickel in JORC (2012) Indicated Resource Category at Pardoo

Mantle Minerals Limited (**ASX:MTL**) ("Mantle") ("the Company") is pleased to provide the following report on its activities for the quarter ended 31 March 2024.

SUMMARY OF EXPLORATION ACTIVITIES

Roberts Hill

In February 2024, the Company announced that it received geochemically significant intersections from the 175 aircore holes drilled at Roberts Hill.

The drilling program totalled 175 aircore holes of a planned 197-hole program, covering 13,478m out of a planned 15,000m. The Company took proactive measures to shorten the drilling program where geological observations suggested a low probability of discovery.

To reduce sampling and assay costs, samples were collected in 4 metre interval composites. Whilst this might dilute the grade of smaller intersections, it aligns with the broad-brush approach and drilling practice within the area as the aim is to define areas for follow-up reverse circulation.

Both composites and single samples were submitted to ALS Laboratory to determine their gold content by fire assay method.

The results were encouraging and provided vectors for follow-up reverse circulation drilling. Most notably, the intersections defined an area of significant results, approximately 2.0km x 2.75km.

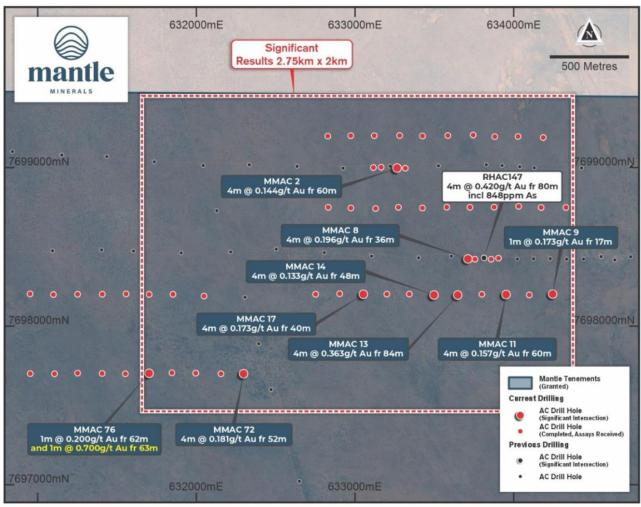


Figure 1 – Roberts Hill Aircore Holes and Au values >0.10 g/t. Note RHAC149 previously announced 25/01/2022

Significant intersections from the aircore drilling over 0.2 g/t Au include the following:

Hole ID	Total depth (m)	Depth From (m)	Depth To (m)	Interval Width (m)	Au g/t
MMAC 76	69	63	64	1	0.70
MMAC 129	44	44	56	12	0.48
MMAC 13	90	84	88	4	0.36
MMAC 126	93	72	76	4	0.31
MMAC 129	87	48	52	4	0.24
MMAC 76	69	62	63	1	0.20

Table 1 - Roberts Hill Aircore Intersections Over 0.2 g/t Au

These new results added a further nine mineralized holes within the area. The strong repeatability of results in this area helped narrow the exploration focus at Roberts Hill and supports further investigation with follow-up reverse circulation drilling.

Geological logging of the drill chips indicated the significant gold intersections are in favourable rock types.

XRF analysis on all significant intersections will determine arsenic content and identify rock types, to confirm if gold mineralisation is similar to gold mineralisation at the giant Hemi deposit nearby and will guide follow-up drilling programs.

Pardoo Nickel Project

The Company announced an Indicated Resource Estimate (JORC 2012) of 45,000 tonnes of contained nickel in the Highway Nickel Sulphide Deposit at the Pardoo Nickel Project. See Table 1 below.

Whilst Mantle is pleased with this Indicated Resource, the Company remains focused on exploring for gold at Roberts Hill and Mt Berghaus. Any further work at Pardoo will be limited to identifying new nickel deposits from geophysical anomalies in the area in the future.

The Pardoo Nickel Project comprises tenements E45/5827 and E45/4671, about 120km East of Port Hedland, Western Australia (Figures 1 and 2 below).

Resource Category	Tonnes	Ni %	Cu %	Co %	Ni Tonnes	Cu Tonnes
Indicated	11,063,500	0.407	0.117	0.032	45,028	12,944
Inferred	5,399,800	0.408	0.116	0.032	22,031	6,263
Total	16,463,300	0.407	0.117	0.032	67,005	19,208

Table 2 – Highway Deposit Mineral Resource Estimate at 0.300% Ni cutoff grade

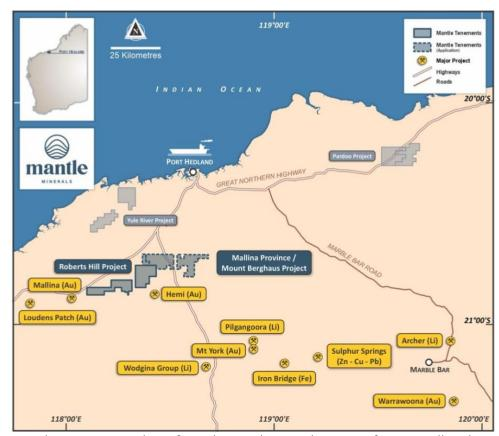


Figure 2 – Location of Pardoo Project to the East of Port Hedland

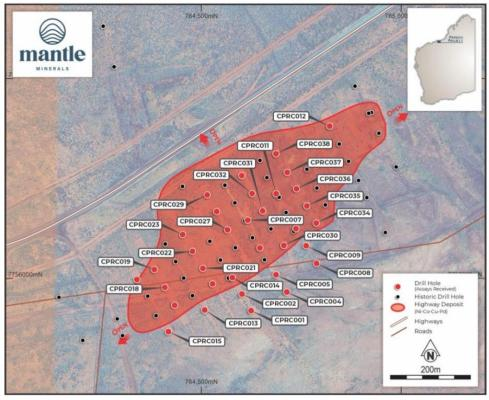


Figure 3 – Location of Infill Drilling to Define the New JORC (2012) Mineral Resource Estimate

CORPORATE

Change of Share Registry

On 12 March 2024, Mantle advised a change in the Company's provider of shareholder registry services from Advanced Share Registry Limited to Automic Pty Ltd.

Additional ASX Information

Summary of Exploration Expenditure (ASX Listing Rule 5.3.1)

In accordance with Listing Rule 5.3.1, the Company advises the cash outflows on its mining exploration activities reported in 1.2(1) of its Appendix 5B for the December 2023 guarter and detailed above were, Pardoo \$25,689 and Mallina Basin \$698,156.

Mining Production and Development (ASX Listing Rule 5.3.2)

There were no substantive mining production and development activities during the quarter.

Payment to Related Parties (ASX Listing Rule 5.3.5)

The Company advises the payments in section 6.1 of Appendix 5B for the quarter related to director, company secretarial and accounting fees.

The mining tenement interests acquired or relinquished during the quarter and their location

Not applicable.

This announcement has been authorized for release by the Mantle Minerals Limited Board of Directors.

For Further Information, please contact:

Nick Poll

Executive Chairman +61 6102 2656 **Johnathon Busing**

Non-Executive Director/Company Secretary +61 8 6165 8858

Competent Person Statement

The information in this report that relates to Exploration Results and Mineral Resources is based on information compiled by Mr. Dean O'Keefe and Mr. Michael Atkinson.

Mr. Atkinson is a full-time employee of MEC Mining. He is a member of the Australian Institute of Geoscientists and has sufficient experience relevant to the styles of mineralization and types of deposits under consideration and to the activities current being undertaken to qualify as a Competent Person(s) as defined in the 2012 edition of the Australasian Code for Reporting of Exploration Results, Mineral Resources and Ore Reserves and consents to the inclusion of this information in the form and context in which it appears in this report.

Mr. O'Keefe has over 34 years' experience in mining business development, and exploration/mining, with over ten years in operational roles in mines. Mr O'Keefe was Consulting Group Manager of a global consulting company for over 15 years. Mr. O'Keefe is Principal Advisor for MEC Mining. Mr. O'Keefe is a qualified geologist, geostatistician, and Quarry Manager (WA Quarry Managers Certificate of Competency #488). Mr O'Keefe is a Fellow of the Australasian Institute of Mining and Metallurgy (AusIMM, #112948) and has been involved in, or signed off on, more than 150 mineral or mining assessments to local and international standards.

Forward-Looking Statement Disclaimer

This announcement contains forward-looking statements that involve a number of risks and uncertainties. These forward-looking statements are expressed in good faith and believed to have a reasonable basis. These statements reflect current expectations, intentions, or strategies regarding the future and assumptions based on currently available information. Should one or more of the risks or uncertainties materialize, or should underlying assumptions prove incorrect, actual results may vary from the expectations, intentions, and strategies described in this announcement. No obligation is assumed to update forward-looking statements if these beliefs, opinions, and estimates should change or to reflect other future developments.

CORPORATE INFORMATION

Board

Nick Poll Executive Chairman

David Greenwood Non-Executive Director

Johnathon Busing Non-Executive Director / Joint Company Secretary

Robert Mosig Non-Executive Director Kieran Witt Joint Company Secretary

Registered Office and Principal Place of Business

Ground Floor 168 Stirling Highway Nedlands WA 6009

Telephone: +61 8 6102 2656

Forward Shareholder Enquiries to

Automic Registry Services

Level 5, 126 Phillip Street, Sydney, NSW, Australia, 2000 Telephone: +61 2 9698 5414

Issued Share Capital

As at the date of this report, the total fully paid ordinary shares on issue were 6,197,445,834.

TENEMENT INFORMATION (ASX Listing Rule 5.3.3)

The table below shows the interest in tenements held by Mantle Minerals Ltd and its wholly owned subsidiaries and is provided in accordance with ASX Listing Rule 5.3.3.

No Mining Tenements were acquired or disposed during the quarter.

AUSTRALIAN TENEMENTS

Location	Project Name	Tenement	Ownership	Titleholder
Western Australia	Pardoo	E45/5827	100%	Port Exploration Pty Ltd
Western Australia	Pardoo	E45/4671	100%	Arrow (Pardoo) Pty Ltd
Western Australia	Roberts Hill	E47/3846	100%	Mt Roe Mining Pty Ltd
Western Australia	Mt Berghaus	E45/6645	100%	Mt Roe Mining Pty Ltd (in application)
Western Australia	Mt Berghaus	E45/4531	100%	Mt Roe Mining Pty Ltd
Western Australia	Yule River	E47/3857	100%	Blue Ribbon Mines Pilbara Pty Ltd
Western Australia	Mt Berghaus	E45/5899	100%	Mt Roe Mining Pty Ltd

STATE OF NEVADA, UNITED STATES OF AMERICA TENEMENTS

Location	Project Name	Claim	Ownership	Titleholder
Nevada, USA	Columbus Marsh	CSM32	Refer to Note 1 below	Gold Exploration Management Inc.
Nevada, USA	Columbus Marsh	CSM33	Refer to Note 1 below	Gold Exploration Management Inc.
Nevada, USA	Columbus Marsh	CSM34	Refer to Note 1 below	Gold Exploration Management Inc.
Nevada, USA	Columbus Marsh	CSM36	Refer to Note 1 below	Gold Exploration Management Inc.
Nevada, USA	Columbus Marsh	CSME1	Refer to Note 1 below	Gold Exploration Management Inc.
Nevada, USA	Columbus Marsh	CSME2	Refer to Note 1 below	Gold Exploration Management Inc.
Nevada, USA	Columbus Marsh	CSME3	Refer to Note 1 below	Gold Exploration Management Inc.
Nevada, USA	Columbus Marsh	CSM1	Refer to Note 1 below	Gold Exploration Management Inc.
Nevada, USA	Columbus Marsh	CSM2	Refer to Note 1 below	Gold Exploration Management Inc.
Nevada, USA	Columbus Marsh	CSM4	Refer to Note 1 below	Gold Exploration Management Inc.
Nevada, USA	Columbus Marsh	CSM5	Refer to Note 1 below	Gold Exploration Management Inc.
Nevada, USA	Columbus Marsh	CSM1W	Refer to Note 1 below	Gold Exploration Management Inc.
Nevada, USA	Columbus Marsh	CSM5W	Refer to Note 1 below	Gold Exploration Management Inc.
Nevada, USA	Columbus Marsh	CSM23	Refer to Note 1 below	Gold Exploration Management Inc.
Nevada, USA	Columbus Marsh	CSM27	Refer to Note 1 below	Gold Exploration Management Inc.
Nevada, USA	Columbus Marsh	CSM29	Refer to Note 1 below	Gold Exploration Management Inc.
Nevada, USA	Columbus Marsh	CSM30	Refer to Note 1 below	Gold Exploration Management Inc.
Nevada, USA	Columbus Marsh	CSM31	Refer to Note 1 below	Gold Exploration Management Inc.

Note 1: ATC Resources Pty Ltd ("ATC Resources") has entered into the assignments of binding Options Agreements to acquire 100% of Columbus Marsh from Gold Exploration Management Inc. ATC Resources is a wholly owned subsidiary of Mantle Minerals Ltd.

	1	1	-1	
Nevada, USA	Rhodes Marsh	RM 57	Refer to Note 2 below	Arizona Lithium Co Ltd
Nevada, USA	Rhodes Marsh	RM 58	Refer to Note 2 below	Arizona Lithium Co Ltd
N		D1450		A : 1:11: C 11.1
Nevada, USA	Rhodes Marsh	RM 59	Refer to Note 2	Arizona Lithium Co Ltd
			below	
Nevada, USA	Rhodes Marsh	RM 60	Refer to Note 2	Arizona Lithium Co Ltd
			below	
Nevada, USA	Rhodes Marsh	RM 61	Refer to Note 2	Arizona Lithium Co Ltd
			below	
Nevada, USA	Rhodes Marsh	RM 62	Refer to Note 2	Arizona Lithium Co Ltd
			below	
Nevada, USA	Rhodes Marsh	RM 63	Refer to Note 2	Arizona Lithium Co Ltd
			below	
Nevada, USA	Rhodes Marsh	RM 64	Refer to Note 2	Arizona Lithium Co Ltd
			below	
Nevada, USA	Rhodes Marsh	RM 65	Refer to Note 2	Arizona Lithium Co Ltd
			below	
Nevada, USA	Rhodes Marsh	RM 66	Refer to Note 2	Arizona Lithium Co Ltd
			below	
Nevada, USA	Rhodes Marsh	RM 67	Refer to Note 2	Arizona Lithium Co Ltd
			below	
Nevada, USA	Rhodes Marsh	RM 68	Refer to Note 2	Arizona Lithium Co Ltd
			below	
Nevada, USA	Rhodes Marsh	RM 69	Refer to Note 2	Arizona Lithium Co Ltd
			below	
Nevada, USA	Rhodes Marsh	RM 70	Refer to Note 2	Arizona Lithium Co Ltd
			below	
Nevada, USA	Rhodes Marsh	RM 71	Refer to Note 2	Arizona Lithium Co Ltd
·			below	
Nevada, USA	Rhodes Marsh	RM 72	Refer to Note 2	Arizona Lithium Co Ltd
·			below	
Nevada, USA	Rhodes Marsh	RM 73	Refer to Note 2	Arizona Lithium Co Ltd
,			below	
Nevada, USA	Rhodes Marsh	RM 74	Refer to Note 2	Arizona Lithium Co Ltd
		, ,	below	,
Nevada, USA	Rhodes Marsh	RM 75	Refer to Note 2	Arizona Lithium Co Ltd
1101444, 00/	Tario de o maron	131175	below	,zo.ia Litiiaiii Co Lta
Nevada, USA	Rhodes Marsh	RM 76	Refer to Note 2	Arizona Lithium Co Ltd
ivevada, osa	TATIOGES IVIGISIT	1377 70	below	Anzona Litiliam Co Lta
Nevada, USA	Rhodes Marsh	RM 77	Refer to Note 2	Arizona Lithium Co Ltd
inevaua, USA	KITOUES IVIAISIT	KIVI //		Anzona Litilium Co Ltu
			below	

Nevada, USA	Rhodes Marsh	RM 78	Refer to Note 2 below	Arizona Lithium Co Ltd
Nevada, USA	Rhodes Marsh	RM 79	Refer to Note 2 below	Arizona Lithium Co Ltd
Nevada, USA	Rhodes Marsh	RM 80	Refer to Note 2 below	Arizona Lithium Co Ltd
Nevada, USA	Rhodes Marsh	RM 81	Refer to Note 2 below	Arizona Lithium Co Ltd
Nevada, USA	Rhodes Marsh	RM 82	Refer to Note 2 below	Arizona Lithium Co Ltd
Nevada, USA	Rhodes Marsh	RM 83	Refer to Note 2 below	Arizona Lithium Co Ltd

Nevada, USA	Rhodes Marsh	RM 84	Refer to Note 2 below	Arizona Lithium Co Ltd
Nevada, USA	Rhodes Marsh	RM 85	Refer to Note 2 below	Arizona Lithium Co Ltd
Nevada, USA	Rhodes Marsh	RM 86	Refer to Note 2 below	Arizona Lithium Co Ltd
Nevada, USA	Rhodes Marsh	RM 87	Refer to Note 2 below	Arizona Lithium Co Ltd
Nevada, USA	Rhodes Marsh	RM 88	Refer to Note 2 below	Arizona Lithium Co Ltd
Nevada, USA	Rhodes Marsh	RM 89	Refer to Note 2 below	Arizona Lithium Co Ltd
Nevada, USA	Rhodes Marsh	RM 90	Refer to Note 2 below	Arizona Lithium Co Ltd
Nevada, USA	Rhodes Marsh	RM 91	Refer to Note 2 below	Arizona Lithium Co Ltd
Nevada, USA	Rhodes Marsh	RM 92	Refer to Note 2 Below	Arizona Lithium Co Ltd
Nevada, USA	Rhodes Marsh	RM 93	Refer to Note 2 below	Arizona Lithium Co Ltd
Nevada, USA	Rhodes Marsh	RM 94	Refer to Note 2 below	Arizona Lithium Co Ltd
Nevada, USA	Rhodes Marsh	RM 95	Refer to Note 2 below	Arizona Lithium Co Ltd
Nevada, USA	Rhodes Marsh	RM 96	Refer to Note 2 below	Arizona Lithium Co Ltd
Nevada, USA	Rhodes Marsh	RM 97	Refer to Note 2 below	Arizona Lithium Co Ltd
Nevada, USA	Rhodes Marsh	RM 98	Refer to Note 2 below	Arizona Lithium Co Ltd

Nevada, USA	Rhodes Marsh	RM 99	Refer to Note 2	Arizona Lithium Co Ltd
			below	
Nevada, USA	Rhodes Marsh	RM 101	Refer to Note 2	Arizona Lithium Co Ltd
			below	
Nevada, USA	Rhodes Marsh	RM 102	Refer to Note 2	Arizona Lithium Co Ltd
			below	

Note 2: Arizona Lithium Co owns the Rhodes Marsh placer claims on behalf of Mantle Minerals Ltd.

Appendix 5B

Mining exploration entity or oil and gas exploration entity quarterly cash flow report

Name of entity	
MANTLE MINERALS LTD	
ABN	Quarter ended ("current quarter")
42 082 593 235	31 March 2024

Con	solidated statement of cash flows	Current quarter \$A'000	Year to date (9 months) \$A'000
1.	Cash flows from operating activities		
1.1	Receipts from customers	-	-
1.2	Payments for		
	(a) exploration & evaluation	(724)	(1,238)
	(b) development	-	-
	(c) production	-	-
	(d) staff costs	(81)	(267)
	(e) administration and corporate costs	(124)	(545)
1.3	Dividends received (see note 3)	-	-
1.4	Interest received	13	62
1.5	Interest and other costs of finance paid	-	-
1.6	Income taxes paid	-	-
1.7	Government grants and tax incentives	-	-
1.8	Other (GST Refund)	93	147
1.9	Net cash from / (used in) operating activities	(823)	(1,841)

2.	Cash flows from investing activities		
2.1	Payments to acquire or for:		
	(a) entities	-	-
	(b) tenements	-	-
	(c) property, plant and equipment	(3)	(13)
	(d) exploration & evaluation	-	-
	(e) investments	-	-
	(f) other non-current assets	-	-

Con	solidated statement of cash flows	Current quarter \$A'000	Year to date (9 months) \$A'000
2.2	Proceeds from the disposal of:		
	(a) entities	-	-
	(b) tenements	-	-
	(c) property, plant and equipment	-	-
	(d) investments	-	-
	(e) other non-current assets	-	-
2.3	Cash flows from loans to other entities	-	-
2.4	Dividends received (see note 3)	-	-
2.5	Other (provide details if material)	-	-
2.6	Net cash from / (used in) investing activities	(3)	(13)

3.	Cash flows from financing activities		
3.1	Proceeds from issues of equity securities (excluding convertible debt securities)	-	100
3.2	Proceeds from issue of convertible debt securities	-	-
3.3	Proceeds from exercise of options	-	-
3.4	Transaction costs related to issues of equity securities or convertible debt securities	(2)	(2)
3.5	Proceeds from borrowings	-	-
3.6	Repayment of borrowings	-	-
3.7	Transaction costs related to loans and borrowings	-	-
3.8	Dividends paid	-	-
3.9	Other (provide details if material)	-	-
3.10	Net cash from / (used in) financing activities	(2)	98

4.	Net increase / (decrease) in cash and cash equivalents for the period		
4.1	Cash and cash equivalents at beginning of period	1,982	2,910
4.2	Net cash from / (used in) operating activities (item 1.9 above)	(823)	(1,841)
4.3	Net cash from / (used in) investing activities (item 2.6 above)	(3)	(13)
4.4	Net cash from / (used in) financing activities (item 3.10 above)	(2)	98

Con	solidated statement of cash flows	Current quarter \$A'000	Year to date (9 months) \$A'000
4.5	Effect of movement in exchange rates on cash held	-	-
4.6	Cash and cash equivalents at end of period	1,154	1,154

5.	Reconciliation of cash and cash equivalents at the end of the quarter (as shown in the consolidated statement of cash flows) to the related items in the accounts	Current quarter \$A'000	Previous quarter \$A'000
5.1	Bank balances	1,154	1,982
5.2	Call deposits	-	-
5.3	Bank overdrafts	-	-
5.4	Other (provide details)	-	-
5.5	Cash and cash equivalents at end of quarter (should equal item 4.6 above)	1,154	1,982

6.	Payments to related parties of the entity and their associates	Current quarter \$A'000
6.1	Aggregate amount of payments to related parties and their associates included in item 1	128
6.2	Aggregate amount of payments to related parties and their associates included in item 2	-
	if any amounts are shown in items 6.1 or 6.2, your quarterly activity report must includ nation for, such payments.	e a description of, and an

Financing facilities Note: the term "facility" includes all forms of financing arrangements available to the entity. Add notes as necessary for an understanding of the sources of finance available to the entity.	Total facility amount at quarter end \$A'000	Amount drawn at quarter end \$A'000
Loan facilities	-	-
Credit standby arrangements	-	-
Other (please specify)	-	-
Total financing facilities	-	-
Unused financing facilities available at qu	uarter end	-
Include in the box below a description of each facility above, including the lender, interest rate, maturity date and whether it is secured or unsecured. If any additional financing facilities have been entered into or are proposed to be entered into after quarter end, include a note providing details of those facilities as well.		
actual of the control		
	Note: the term "facility' includes all forms of financing arrangements available to the entity. Add notes as necessary for an understanding of the sources of finance available to the entity. Loan facilities Credit standby arrangements Other (please specify) Total financing facilities Unused financing facilities available at qualinclude in the box below a description of each rate, maturity date and whether it is secured facilities have been entered into or are proposed.	Note: the term "facility' includes all forms of financing arrangements available to the entity. Add notes as necessary for an understanding of the sources of finance available to the entity. Loan facilities - Credit standby arrangements - Other (please specify) - Total financing facilities Unused financing facilities available at quarter end Include in the box below a description of each facility above, including rate, maturity date and whether it is secured or unsecured. If any add facilities have been entered into or are proposed to be entered into af

8.	Estimated cash available for future operating activities	\$A'000
8.1	Net cash from / (used in) operating activities (item 1.9)	(823)
8.2	(Payments for exploration & evaluation classified as investing activities) (item 2.1(d))	-
8.3	Total relevant outgoings (item 8.1 + item 8.2)	(823)
8.4	Cash and cash equivalents at quarter end (item 4.6)	1,154
8.5	Unused finance facilities available at quarter end (item 7.5)	-
8.6	Total available funding (item 8.4 + item 8.5)	1,154
8.7	Estimated quarters of funding available (item 8.6 divided by item 8.3)	1.403

Note: if the entity has reported positive relevant outgoings (ie a net cash inflow) in item 8.3, answer item 8.7 as "N/A". Otherwise, a figure for the estimated quarters of funding available must be included in item 8.7.

- 8.8 If item 8.7 is less than 2 quarters, please provide answers to the following questions:
 - 8.8.1 Does the entity expect that it will continue to have the current level of net operating cash flows for the time being and, if not, why not?

Answer: Yes

8.8.2 Has the entity taken any steps, or does it propose to take any steps, to raise further cash to fund its operations and, if so, what are those steps and how likely does it believe that they will be successful?

Answer: No steps to raise capital have been taken

8.8.3 Does the entity expect to be able to continue its operations and to meet its business objectives and, if so, on what basis?

Answer: Yes, the Company is carefully budgeting its future activities and is confident in its capacity to raise funds when required.

Note: where item 8.7 is less than 2 quarters, all of questions 8.8.1, 8.8.2 and 8.8.3 above must be answered.

Compliance statement

- This statement has been prepared in accordance with accounting standards and policies which comply with Listing Rule 19.11A.
- 2 This statement gives a true and fair view of the matters disclosed.

Date: 29 April 2024

Authorised by: The Board of Mantle Minerals Limited

Notes

- This quarterly cash flow report and the accompanying activity report provide a basis for informing the market about the
 entity's activities for the past quarter, how they have been financed and the effect this has had on its cash position. An
 entity that wishes to disclose additional information over and above the minimum required under the Listing Rules is
 encouraged to do so.
- 2. If this quarterly cash flow report has been prepared in accordance with Australian Accounting Standards, the definitions in, and provisions of, AASB 6: Exploration for and Evaluation of Mineral Resources and AASB 107: Statement of Cash Flows apply to this report. If this quarterly cash flow report has been prepared in accordance with other accounting standards agreed by ASX pursuant to Listing Rule 19.11A, the corresponding equivalent standards apply to this report.
- 3. Dividends received may be classified either as cash flows from operating activities or cash flows from investing activities, depending on the accounting policy of the entity.
- 4. If this report has been authorised for release to the market by your board of directors, you can insert here: "By the board". If it has been authorised for release to the market by a committee of your board of directors, you can insert here: "By the [name of board committee eg Audit and Risk Committee]". If it has been authorised for release to the market by a disclosure committee, you can insert here: "By the Disclosure Committee".
- 5. If this report has been authorised for release to the market by your board of directors and you wish to hold yourself out as complying with recommendation 4.2 of the ASX Corporate Governance Council's Corporate Governance Principles and Recommendations, the board should have received a declaration from its CEO and CFO that, in their opinion, the financial records of the entity have been properly maintained, that this report complies with the appropriate accounting standards and gives a true and fair view of the cash flows of the entity, and that their opinion has been formed on the basis of a sound system of risk management and internal control which is operating effectively.