

Noosa Mining conference Presentation

July 2024

Presented by: Andre Labuschagne

Disclaimer

This investor presentation has been prepared by Aeris Resources Limited ("Aeris" or the "Company"). By attending an investor presentation or briefing, or accepting, accessing or reviewing this presentation, you acknowledge and agree to the terms set out below.

SUMMARY INFORMATION

This presentation is for information purposes only and should be read in conjunction with the most recent financial reports and other documents lodged by Aeris with the Australian Securities Exchange ("ASX") in connection with its continuous disclosure obligations. This presentation does not purport to contain all of the information that an investor should consider when making an investment decision nor does it contain all of the information which would be required in a product disclosure statement or prospectus prepared in accordance with the requirements of the Corporations Act.

No reliance should be placed on the information or opinions contained in this presentation, which are provided as at the date of this presentation (unless otherwise stated) and to the maximum extent permitted by law, Aeris has no obligation to update the information contained in this presentation. An investment in securities is subject to known and unknown risks, some of which are beyond the control of Aeris. Investors should consult with their own legal, tax, business and/or financial advisors in connection with any acquisition of securities.

FINANCIAL INFORMATION

All financial information set out in this presentation is expressed in Australian Dollars unless stated otherwise. Investors should be aware that certain financial measures included in this presentation are "non-IFRS financial information" under ASIC Regulatory Guide 230: "Disclosing non-IFRS financial information" published by ASIC and also "Non-GAAP financial measures" within the meaning of Regulation G under the US Securities Exchange Act of 1934 and are not recognised under the AAS or IFRS. Aeris believes the non-IFRS financial information and non-GAAP financial measures provide useful information to users in measuring the financial performance and condition of Aeris. However, investors should note that the non-IFRS financial information and non-GAAP financial measures do not have standardised meanings prescribed by AAS or IFRS. Therefore, the non-IFRS financial information is not a measure of financial performance, liquidity or value under the IFRS and may not be comparable to similarly titled measures presented by other entities, nor should the information be construed as an alternative to other financial measures determined in accordance with AAS or IFRS. Investors are cautioned, therefore, not to place undue reliance on any non-IFRS financial information included in this presentation.

FUTURE PERFORMANCE AND FORWARD-LOOKING STATEMENTS

This presentation contains certain 'forward-looking' statements, opinions and estimates, which are based on assumptions and contingencies that are subject to change without notice and involve known and unknown risks and uncertainties beyond the control of Aeris and its officers. This includes statements about market and industry trends, which are based on interpretations of current market conditions.

Indications of, and guidance on, future earnings and financial position and performance are forward-looking statements. As are statements containing the words "expect", "anticipate", "estimate", "intend", "believe", "guidance", "should", "could", "may", "will", "predict", "plan" and other similar expressions.

Forward-looking statements are based on information available to Aeris as at the date of this presentation and should not be relied upon as an indication or guarantee of future performance. Except as required by law or regulation (including the ASX Listing Rules), none of Aeris, its representatives or advisers undertakes any obligation to provide any additional or updated information whether as a result of a change in expectations or assumptions, new information, future events or results or otherwise.

Investors are strongly cautioned against placing undue reliance on forward-looking statements, especially considering the current economic climate and significant volatility, uncertainty and disruption caused by recent world events such as the COVID-19 pandemic and international hostilities and associated economic changes.

DISCLAIMER

To the maximum extent permitted by law, Aeris and each of its respective related bodies corporate, shareholders and affiliates, and each of their respective officers, directors, partners, employees, representatives, affiliates, agents, consultants and advisers (each a "Limited Party"):

- expressly disclaim any and all responsibility and liability (including, without limitation, any liability arising from fault, negligence or negligent misstatement) for any direct, indirect, consequential or contingent loss or damage arising from this presentation or reliance on anything contained in or omitted from it or otherwise arising in connection with this presentation;
- disclaim any obligations or undertaking to release any updates or revisions to the information in this presentation and;
- do not make any representation or warranty, express or implied, as to the accuracy, reliability, completeness or fairness of the information, opinions and conclusions contained in this presentation or that this presentation contains all material information about Aeris or the Transaction or that a prospective investor or purchaser may require in evaluating a possible investment in Aeris or acquisition of shares in Aeris, or likelihood of fulfilment of any forward-looking statement or any event or results expressed or implied in any forward-looking statement.

NOT FOR DISTRIBUTION OR RELEASE IN THE UNITED STATES

This Presentation does not constitute an offer to sell, or the solicitation of an offer to buy, any securities in the United States. The securities referred to in this Presentation have not been, and will not be, registered under the US Securities Act of 1933 (the "US Securities Act") or the securities laws of any state or other jurisdiction of the United States, and may not be offered or sold, directly or indirectly, to any person in the United States or to any person acting for the account or benefit of a person in the United States unless they have been registered under the US Securities Act (which Aeris has no obligation to do or to procure) or are offered or sold pursuant to an exemption from, or in a transaction not subject to, the registration requirements of the US Securities Act and any applicable securities laws of any state or other jurisdiction of the United States.

Aeris Resources

Australian mid-tier, base and precious metals producer



3 producing operations



3 development projects



All sites prospective for further discoveries



Substantial copper metal inventory

Excellent platform for growth

Weighted to copper FY24 production





Corporate overview



CAPITALISATION	
Market capitalisation ¹	A\$218 million
Cash ²	A\$25 million
Debt ²	A\$40 million
Enterprise value	A\$233 million

BROKER COVERAGE

1. As at 28 June 2024 2. As at 30 June 2024







Board of Directors





Muscillo

Director



Robert Millner Non-Executive Director

Colin Moorhead Non-Executive Non-Executive Director

Senior Executives

Andre

Labuschagne

Executive Chairman







Rob Brainsbury CFO

Paul Harris COO

lan Sheppard CTO

Larnie Roberts GM HR

MAJOR SHAREHOLDERS	
Washington H. Soul Pattinson	31.40%
Tudor Court	8.47%

We are Aeris

4

Mining Portfolio: large Mineral Resource inventory

We are Aeris

	Production Assets			Development Projects		
Asset	Tritton	Cracow	North Queensland	Jaguar	Stockman	
Ownership	100%	~820,000t copper me	tal, ~1,000,000t zin 100%	c metal, ~1,400,000oz g	old ¹	
Primary commodity	Copper / Gold	Gold	Copper / Gold	Copper / Zinc	Copper / Zinc	
Mineral Resource ¹	342kt Cu @1.5% Cu 232koz Au @ 0.3g/t Au	519koz Au @ 3.4g/† Au	65kt Cu @ 2.1% Cu 21koz Au @ 0.2g/t Au	100kt Cu @ 1.3% Cu 442kt Zn @ 5.6% Zn	315kt Cu @ 2.0% Cu 623kt Zn @ 4.0% Zn	
Plant capacity	1.80 Mtpa	0.57 Mtpa	N/A	0.60 Mtpa	0.80 – 1.00 Mtpa design	
FY24 production guidance	Copper: 19 – 24kt Gold: 6 – 7koz Silver: 148 – 185koz	Gold: 38 – 48koz	Copper: 8 – 10Kt Gold: 4 – 5koz		-	
Key deposits	Tritton, Budgerygar, Avoca Tank, Constellation	Western Vein Field, Golden Plateau	Mt Colin, Barbara (development)	Bentley, Triumph, Jaguar, Teutonic Bore	Currawong, Wilga	
Next 12 months focus / catalysts	Constellation resource extension drilling and permitting	Resource extension drilling at Western Vein Field and Golden Plateau	Barbara Feasibility study	Dewatering, exploration drilling, re-start optimisation studies	Feasibility study, final permitting and license approvals	

1. Refer to ASX announcements "Group Mineral Resource and Ore Reserve Statement" dated 17 June 2024

Production assets

Tritton

New South Wales



Tritton

Our cornerstone asset

100% owned, high-grade underground copper mines located in central NSW

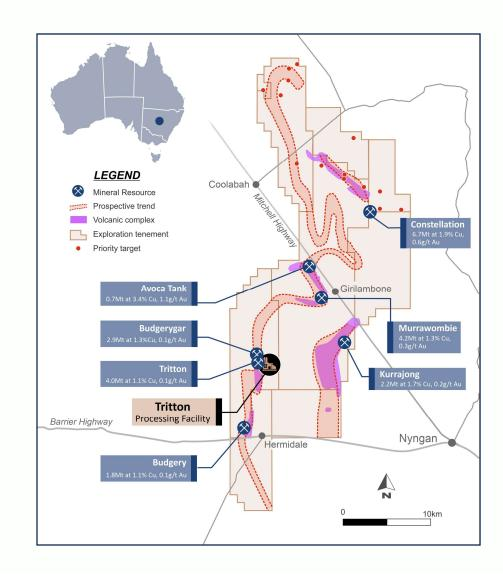
430kt copper produced since operations began in 2005

2,330km prospective tenement package

Mineral Resource¹ of **22.5Mt at 1.5% Cu, 0.3g/t Au** Ore Reserve¹ of 2.8Mt at 1.5% Cu, 0.6g/t Au

Targeted production of 19 - 24 kt copper in FY24 (actual 19.7kt)

Improving production with ramp up of higher grade Avoca tank and Buderygar deposits



1. Refer to ASX announcements "Group Mineral Resource and Ore Reserve Statement" dated 17 June 2024.

Tritton

A long life copper operation now producing from multiple deposits

Production Development Ready Study Phase Exploration **Murrawombie Pit** Constellation Kurrajong • Mature mine at depth, • Cut back of old pit, • High grade deposit Potential future baseload mill feed • Targeting high-grade extensions • Fully permitted for development • 6.7Mt @ 1.9% Cu resource¹ • Maiden MRE in 2023 • Mining studies underway • Still open at depth • Facilitates rehab of old leach pads Murrawombie • Remains open at depth • Production declining Budgery • EM plates identified 250m below current MRE

Avoca Tank

Tritton

- High-grade mine
- Exploration upside

Budgerygar

- Near surface, adjacent to Tritton
- Reserve grading 1.6% Cu¹



- Potential future open pit

1. Refer to ASX announcements "Group Mineral Resource and Ore Reserve Statement" dated 17 June 2024.

Murrawombie Pit

Cut back on old pit also provides major rehab saving


Stripping expected to commence in Q2 FY25 with contract miner

First ore to mill late FY25

Strip ratio 9.6

Mill feed of ~1.2Mt ore @ 1.2%Cu

Waste from cut back used to cap old heap leach pads, saving c.\$8M rehabilitation costs



Constellation deposit

Potential future baseload feed for Tritton mill

Located 45km northeast of the Tritton plant

Mineral Resource¹ of 6.7Mt at 1.9% Cu and 0.6g/t Au

Drill program commenced in May with two key objectives:

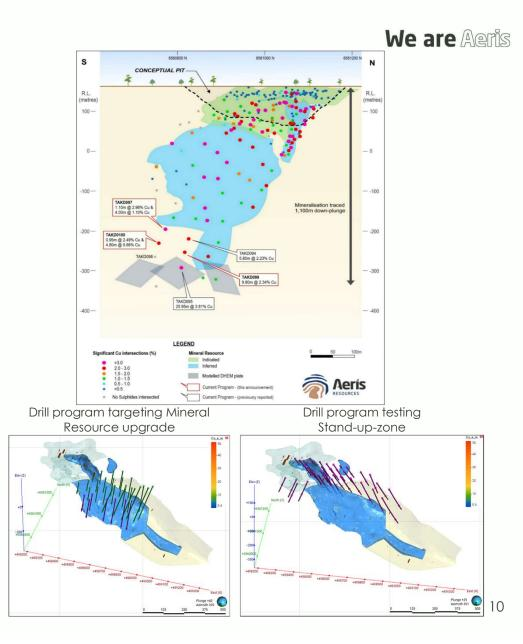
- 1. Target conversion of 2Mt 3Mt of Inferred Mineral Resource to an Indicated category within the upper 250m of the deposit
- 2. Test the Stand-up-zone mineralisation along the northern margin

Updated Mineral Resource Q3 FY25

Mining study on underground, open pit and heap leach to be completed following resource update


Advancing EIS and permitting activities for a future mining operation

1. Refer to ASX release "Group Mineral Resource and Ore Reserve Statement" 17 June 2024



Cracow

Queensland



Cracow

Mature, high-grade gold mine

Low-sulphidation epithermal underground gold mine located 500km northwest of Brisbane

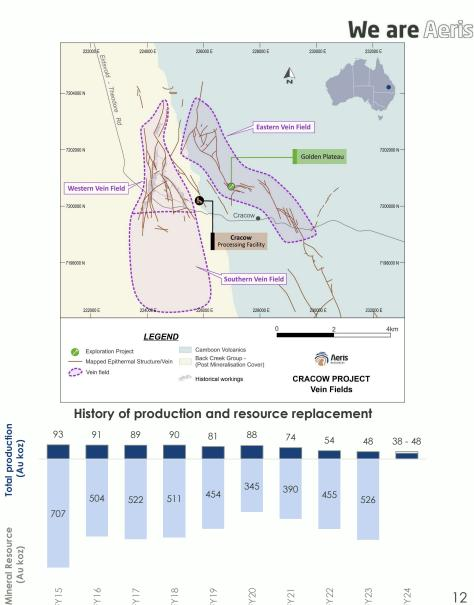
Conventional crush and grind CIP processing plant

Produced +1.5Moz gold since first production in 2004

FY24 production guidance of 38 – 48koz Au (Actual 46)

Strong history of reserve replacement in the Western Vein Field with current exploration on 5 priority high-grade targets

Tailings dam lift completed providing 3 year production runway



FY 20

FY19

FY 22

FY21

FY 23

FY 24

FY 15

FY 16

FY17

FY 18

Near mine exploration

Defining new mineralised structures

Two new near-mine structures discovered (Apollo / Coronation West)

Apollo traced 180m (strike) x 60m (down-plunge)

- KLU213 3.7m¹ @ 11.2g/t Au²
- KLU279 0.8m¹ @ 4.1g/t Au³
- KLU281 2.7m¹ @ 2.4g/t Au³
- KLU282 1.6m¹ @ 5.8g/t Au³

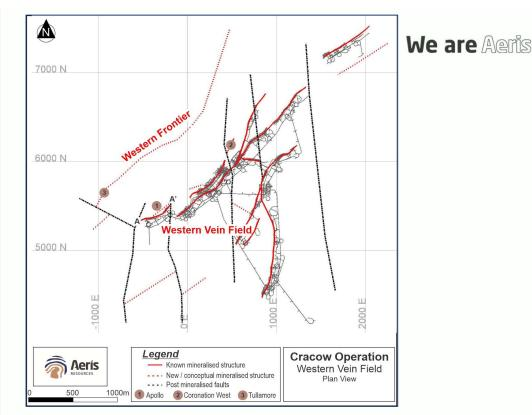
Coronation West

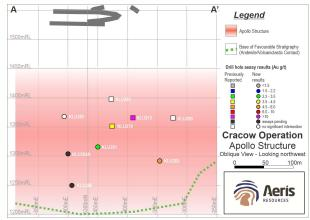
- Emerging structure based on limited data
- IMU148 1.7m¹ @ 2.8g/t Au²

Further drilling planned at both structures in FY25

Western Frontier

- Potential new structural corridor based on interpretation of geophysical datasets
- 1. True thickness.
- 2. Refer to January 2024 Quarterly Report.
- 3. Refer to March 2024 Quarterly Report.





Southern Vein Field

Could be the game-changer for Cracow

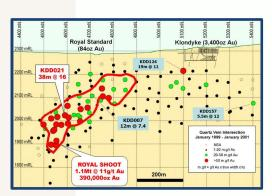
Approx. 2.5Moz gold produced to date from the WVF and 850koz gold from Golden Plateau

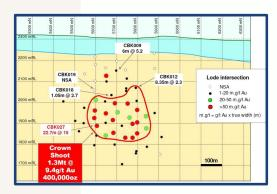
Structures with the potential to host WVF style ore shoots interpreted under cover in the Southern Vein Field

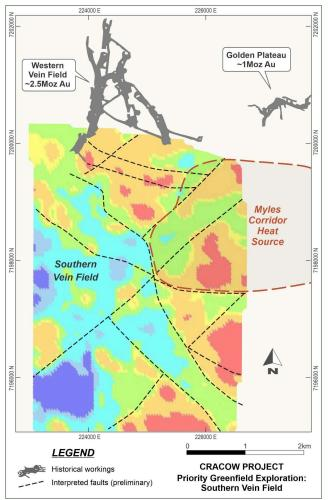
Southern Vein Field has had very limited exploration to date

Preparing foundation geophysical data sets to identify drill targets

Future drill program to target for high-grade ore shoots analogous to key WVF shoots, like Crown and Royal







North Queensland

Queensland



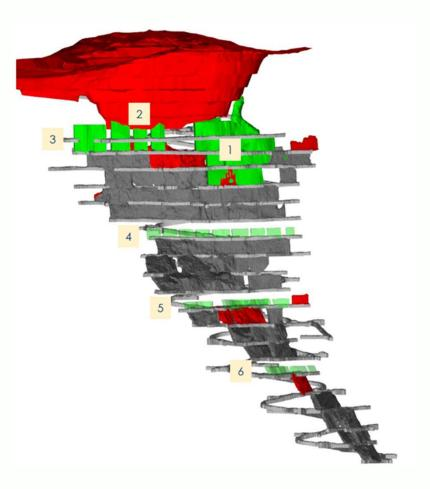
Mt Colin

Harvesting cash to fund group capital developments

Mine production ahead of plan but delays in toll processing result in significant buildup of ore stockpiles

Increased ore recovery from cave zone and pillars means Mt Colin mine life extended into October 2024

Toll processing to continue into Q2 FY25



Development projects



Barbara project

Potential follow-on operation to Mt Colin

Updated resource of 2.2Mt at 2.0% Cu and 0.2g/t Au¹ completed

Resource remains open down-plunge

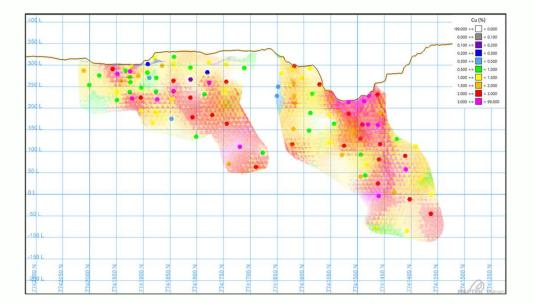
Feasibility studies underway on a potential underground operation

Toll treatment options with regional mills

Low capital development utilising infrastructure from Mt Colin

Situated on a mining lease; EIS update submitted

1. Refer to ASX announcement "Barbara Mineral Resource Update" dated 28 June 2023



Jaguar

Brownfield copper/zinc restart opportunity

Mineral Resource¹ 8Mt @ 1.1% Cu, 5.6% Zn, 1.3g/t Au and 215g/t Ag across 4 deposits:

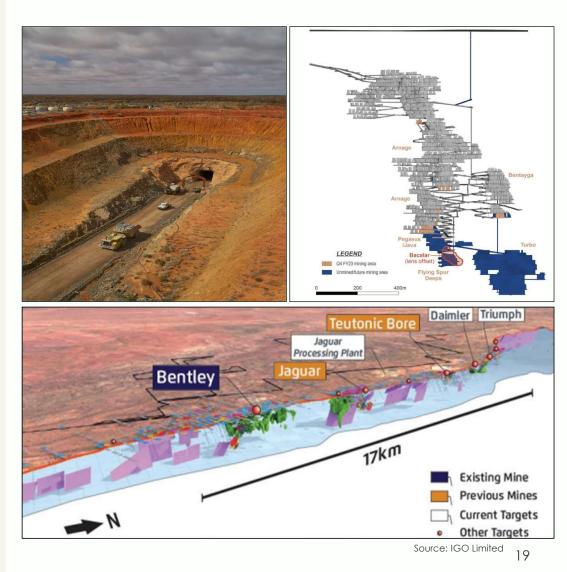
- Bentley
- Jaguar
- Triumph
- Teutonic Bore

Transitioned to care and maintenance in Q1 FY24

Restart study update due Q1 FY25

Tenement package highly prospective for base metals and gold with numerous targets identified

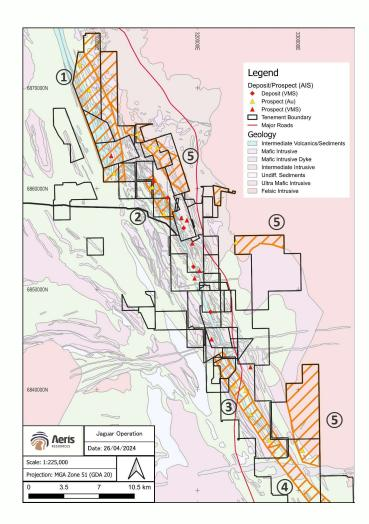
1. See ASX announcements "Group Mineral Resource and Ore Reserve Statement" dated 17 June 2024



Jaguar gold exploration

Focus on five prospective areas

- Heather Bore Shear 12km structure including 2km shallow gold anomaly along strike from Northern Star's Thunderbox operation
- 2. Aesop Halloween Trend 6km structural corridor with some historical drilling & surface samples at +0.5g/t Au
- Pterodactyl South Possie Well 10km orogenic structure including a historical drill intersection of 35m at 1.0g/t Au
- 4. Southern Boundary interpreted extension of the orogenic structure between Pterodactyl and South Possie Well
- 5. Granite Margin structural complexity within and along the margins of large granite bodies
- 5. Multi million ounce deposits to the north (Thunderbox) and south (King of the Hills)



Stockman

Long life, Cu-Zn-Au-Ag project with all primary permits

Feasibility Study well advanced

12 year mine plan producing at up to 850ktpa¹ from a single deposit (Currawong)

Potential to extend mine life with other known deposits

Leaching technology being investigated to improve recoveries impacted by complex metallurgy – very positive initial results¹

Potential to produce a high-grade Cu concentrate on the mine site and a bulk Cu/Zn/Au/Ag concentrate for further treatment using the Albion Process at an offsite location

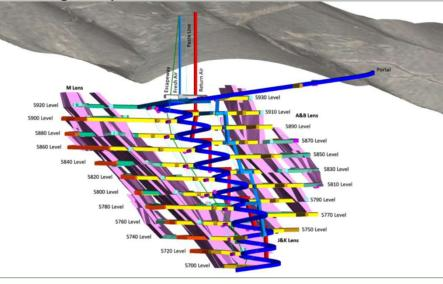
Metallurgical test work, engineering design for Albion Process underway with FS completion targeted in second half 2024

All key project consents in place for mining and onsite processing

1. Refer to ASX announcement "Stockman Feasibility Study Update" dated 2 July 2024



Currawong mine plan



21

Investment highlights

Company set for growth



Diversified production from 3 operations

			/	7
1	1	1	1	F.
111				
111				۰.

Significant internal growth opportunities to lift production and extend mine lives



All sites located in tier 1 mining jurisdiction



Leveraged to copper, critical to electrification



Strengthened balance sheet

