

# Company Presentation

**August 2024** 



### Disclaimer



This Presentation has been prepared by Indiana Resources Limited (Indiana). No party other than Indiana has authorised or caused the issue of this document, or takes responsibility for, or makes any statements, representations or undertakings in this Presentation. This Presentation does not constitute an offer, invitation or recommendation to subscribe for or purchase any securities and neither this Presentation nor anything contained in it shall form the basis of any contract or commitment.

This Presentation contains summary information about Indiana and its activities, which is current as at the date of this Presentation. The information in this Presentation is of a general nature and does not purport to be complete nor does it contain all the information which a prospective investor may require in evaluating a possible investment in Indiana that would be required in a prospectus or product disclosure statement prepared in accordance with the requirements of the Corporations Act 2001 (Cth). This Presentation should be read in conjunction with Indiana's other disclosures and announcements lodged with the Australian Stock Exchange (ASX), which are available at <u>www.asx.com.au</u>.

Each recipient of the Presentation should make its own enquiries and investigations regarding all information in this Presentation including but not limited to the assumptions, uncertainties and contingencies which may affect future operations of the Company and the impact that different future outcomes might have on the Company.

Information in this Presentation is not intended to be relied upon as advice to investors or potential investors and has been prepared without taking account of any person's individual investment objectives, financial situation or particular needs. Before making an investment decision, prospective investors should consider the appropriateness of the information having regard to their own investment objectives, financial situation and needs and seek legal, accounting and taxation advice appropriate to their jurisdiction. The Company is not licensed to provide financial product advice in respect of its securities.

This Presentation includes certain "forward-looking statements". Forward-looking statements and forward-looking information are frequently characterised by words such as "plan," "expect," "project," "intend," "believe," "anticipate", "estimate" and other similar words, or statements that certain events or conditions "may", "will" or "could" occur. All statements other than statements of historical fact included in this presentation are forward-looking statements or constitute forward-looking information. Although the Company believes the expectations expressed in such statements and information are based on reasonable assumptions, there can be no assurance that such information or statements will prove to be accurate and actual results and future events could differ materially from those anticipated in such information.

Important factors that could cause actual results to differ materially from those in forward-looking statements include the market price of base and precious metals, exploitation and exploration successes, capital and operating costs, changes in project parameters as plans continue to be evaluated, continued availability of capital and financing and general economic, market or business conditions, as well as those factors disclosed in the Company's filed documents. Accordingly, readers should not place undue reliance on "forward looking information".

This Presentation has been prepared in good faith, but no representation or warranty, express or implied, is made as to the fairness, accuracy, completeness, correctness, reliability or adequacy of any statements, estimates, opinions or other information, or to the reasonableness of any assumption or other statement, contained in the Presentation (any of which may change without notice). To the maximum extent permitted by law, Indiana and its professional advisers and their related bodies corporate, affiliates and each of their respective directors, officers, partners, employees, advisers and agents and any other person involved in the preparation of the Presentation disclaim all liability and responsibility (including, without limitation, any liability arising from fault or negligence) for any direct or indirect loss or damage which may arise or be suffered through use of or reliance on anything contained in, or omitted from, this Presentation.

The information in this report that relates to the Exploration Results at the Central Gawler Project Area is based on information reviewed by Mr Michael Fotios who is a member of the Australian Institute of Mining and Metallurgy. Mr Fotios is a consultant to Indiana Resources Limited and has sufficient experience which is relevant to the style of mineralisation and types of deposit under consideration and to the activity he is undertaking to qualify as Competent Persons as defined in the 2012 Edition of the 'Australasian Code for Reporting of Exploration Results, Mineral Resources and Ore Reserves (JORC Code 2012)'. Mr Fotios consents to the inclusion of the information in the form and context in which it appears.

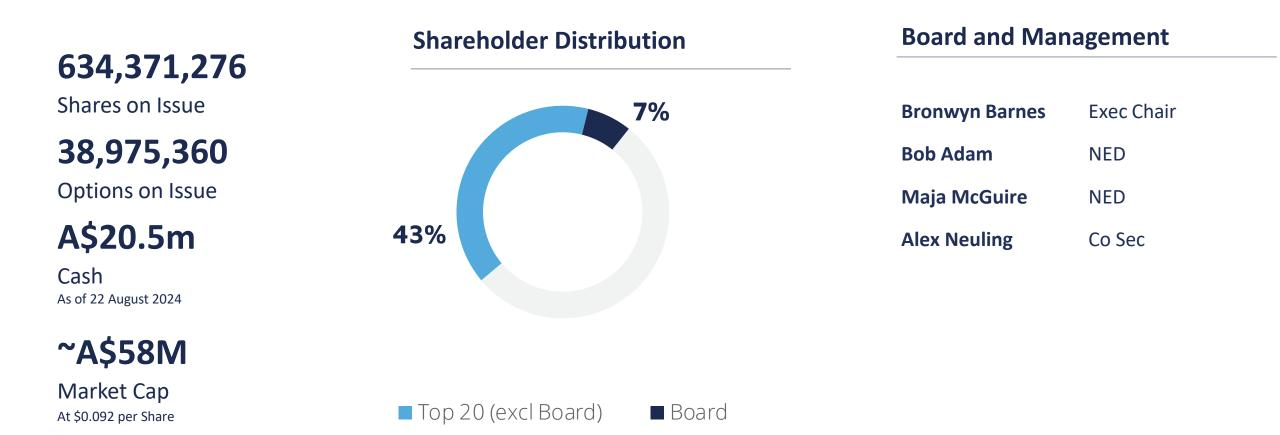
The Company confirms that it is not aware of any new information or data that materially affects the Exploration Results information included in this report from previous Company Announcements announced to the ASX.

Authorised for release to the ASX by the Board.

## **Corporate Snapshot**

Indiana Resources (ASX:IDA)

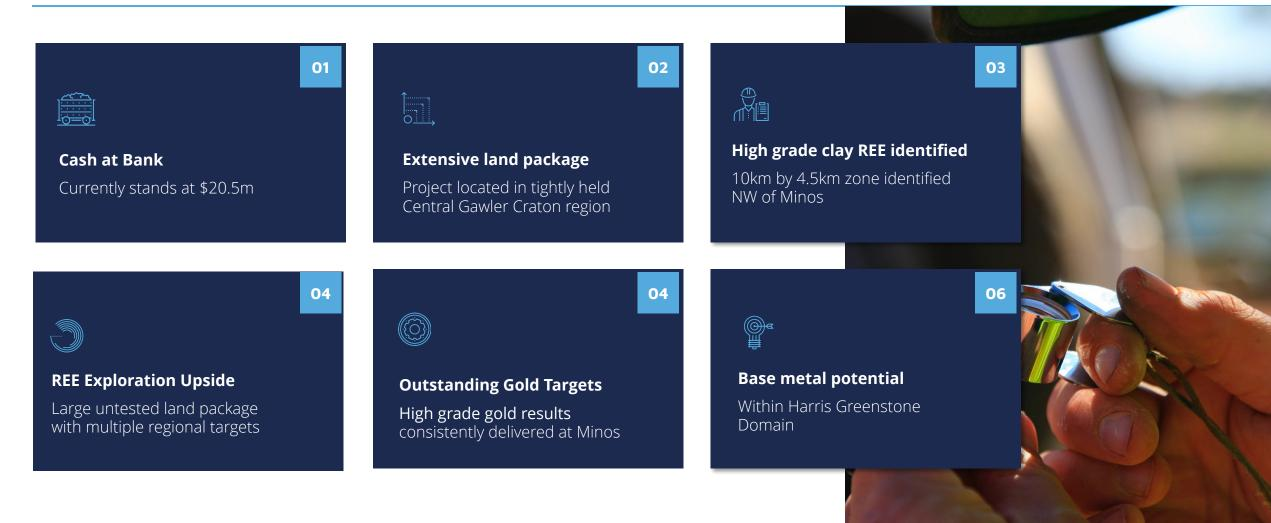




### Investment



Exploring for Rare Earth Elements plus gold and base metals across a 100% owned portfolio





# Tanzania US\$90m Settlement



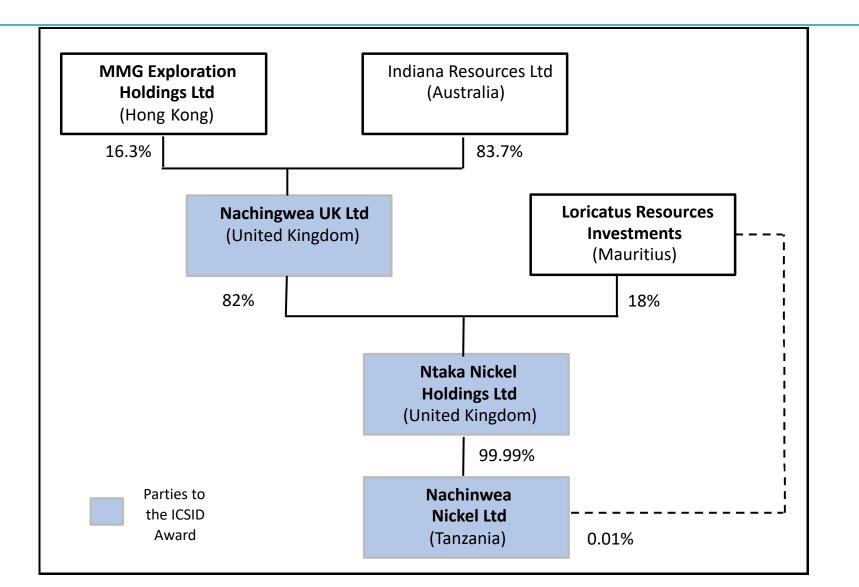


## US\$90m Settlement Agreement with Tanzania

- Settlement sum payable by Tanzania in three instalments:
  - > US\$35 million <u>received from Tanzania</u>
  - > US\$25 million on or before 25 October 2024
  - **US\$30** million on or before 30 March 2025
- Distribution between the Claimants being negotiated in line with sunk costs
- If Tanzania defaults on either remaining payment, ICSID annulment proceedings can resume or Dispute proceedings can commence at London Court of International Arbitration
- Litigation Funding Facility terminated avoiding ~US\$10m in additional fees
- All legal fees paid no further expected costs

### **Claimants Ownership Structure**






INVESTOR PRESENTATION

7



# Gawler Craton Portfolio



### Acknowledgment of country





Indiana Resources acknowledges the traditional custodians of the lands on which we work. We pay our respects to the traditional custodians, past, present and emerging, and acknowledge their continuing connection to the lands.

Indiana Resources is proud to have Native Title Mining Agreements with the Gawler Ranges Aboriginal Corporation and the Antakirinja Matu-Yankunytjatjara Aboriginal Corporation.

The Far West Coast Aboriginal Corporation has looked after country on behalf of the Far West Coast traditional owners since their native title was recognised in 2013 which covers the southern part of Indiana's project.

## **Gawler Craton Portfolio**

Large ownership position in an under-explored province

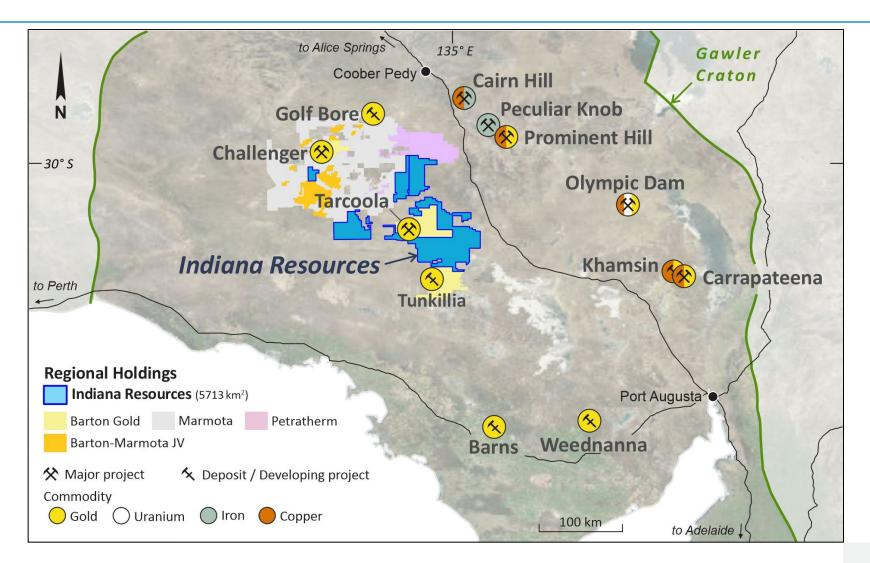


5,713km<sup>2</sup> district scale ground position in the Central Gawler Craton

Under explored landholding with immense upside potential

Targeting rare earth elements with advanced high–grade gold and base metals optionality

100% owned tenement package with no royalty obligations





Gawler Craton

## Rare Earth Elements

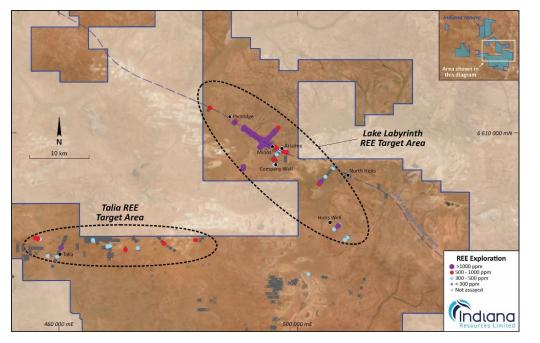


## **Rare Earth Elements**

Current assays identify high grade clay REE<sup>1</sup>



### Indiana's assays confirm thick regolith-hosted REE mineralisation over a 10km strike length



126 of 151 (83%) holes assayed contained composite results  $\geq$  500 ppm TREO REE AC Drill Program at Minos completed to further define extent of mineralisation

#### **Minos REE Highlights**

#### 26m @ 4,767ppm TREO from 46m including:

Including	@ ppm TREO	Including	@ ppm MREO
5m	16,706 (1.67%) from 48m	7m	5,597 (0.55%) from 48m
1m	46,721 (4.67%) from 48m	1m	22,255 (2.23%) from 48m
20m @ 4,0	21ppm TREO from 24m inclu	ding:	
Including	@ ppm TREO	Including	@ ppm MREO
4m	15,487 (1.55%) from 28m	4m	7,436 (0.74%) from 28m
37m @ 1,68	37ppm TREO from 32m inclue	Jing:	
Including	@ ppm TREO	Including	@ ppm MREO
17m	2,640 from 52m	4m	2,010 from 52m
35m @ 1,48	33ppm TREO from 36m inclue	ding:	
Including	@ ppm TREO	Including	@ ppm MREO
8m	2,588 from 52m	8m	1,050 from 52m

<sup>1</sup> Refer to Indiana ASX Releases dated 8<sup>th</sup> September 2022 and 19<sup>th</sup> September 2022 for significant intercepts. The group of metals referred to as rare earth elements (REE) comprises the 15 elements of the lanthanide series. Metals in the lanthanide series are: lanthanum (La), cerium (Ce), praseodymium (Pr), neodymium (Nd), promethium (Pm), samarium (Sm), europium (Eu), gadolinium (Gd), terbium (Tb), dysprosium (Dy), holmium (Ho), erbium (Er), thulium (Tm), ytterbium (Yb) and lutetium (Lu). In addition, yttrium (Y) and scandium (Sc) are often grouped with the lanthanides and referred to as REE.



### **Minos REE Summary**

### Minos REE Prospect Southern Area Perspective Stacked Sections

Indiana tenu W - 10000 - cal baseline S 7 km Shallow granite basement-100 m 12860 E Area showr this diagram 12600 1.5 km ⇒ 2.3 km 12340 12100 11900 LLAC128 LLAC085 11300 LLAC114 11100 🗸  $\rightarrow$  1.4 km **Frack Minos REE Prospect 3D Looking West** Composite values TREO ppm ≥500 Box shown on ≥1000 main figure 6 610 000 mN MREO ppm Minos Au Prospect Met Hole locations ≥300 200 m Minos **TREO Drilling** Indiana Highlights >1000 ppm 495 000 mE 1 km 500 - 1000 pp

Follow up RC drilling scheduled for June quarter to further test Gold and REE targets



### **Beneficiation Test Work Produces 4.2% TREO Concentrate**

Recent metallurgical test work conducted on "mid-grade" (0.43% TREO) clay hosted REE material has yielded exceptional outcomes.

- Wet screening of the minus 150 micron fractions upgraded the clay mineralisation to 0.53% TREO at 84.5% recovery within 69% of the original mass.
- Floatation of the minus 150 micron fraction without grinding recovered up to 90% of the TREO, including 92% of the MREO at grades of 4.2% and 1.8% respectively contained within 12% of the initial sample mass.
- Wet High Gauss Magnetic Separation (WHGMS) also upgraded the REE material and can potentially be used ion combination with screening and floatation.
- Further Hydrometallurgical (Acid Leaching) test work is underway



Gawler Craton

# High Grade Gold



## Gold – Multiple Drill Ready Targets

Resources Limited

Sparse, historic drilling highlights significant exploration upside<sup>1</sup>

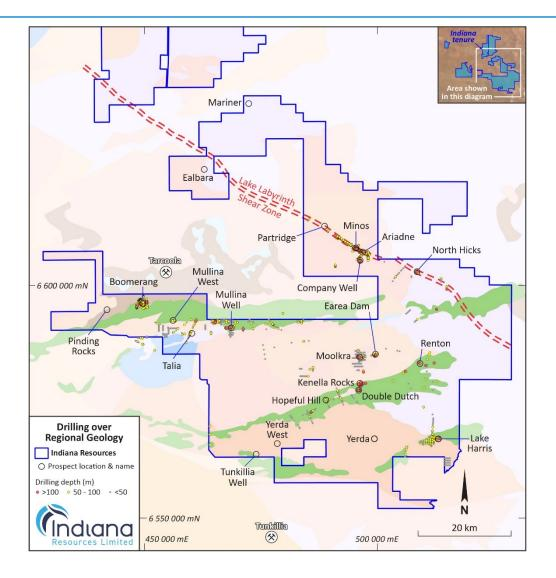
### Pipeline of targets include

Minos	@ g/t Au	Ariadne	@ g/t Au
35m	7.08	11m	2.44
21m	8.43	6m	4.05
20m	7.31	9m	2.61
5m	24.35		
26m	4.28	Boomerang	@ g/t Au
2011	7.20	— 4m	4.14
12m	9.06	2m	16.6

Earea Dam	@ g/t Au	Double Dutch	@ g/t Au	
400	10.2	Double Dutch	w y/t AU	
4m		34m	1.18	
2m	10.6			
		25m	1.2	

<sup>1</sup> Refer to Indiana ASX Release dated 4 August 2020 for historical significant intercepts. Drillhole details for Indiana's drilling results at Minos and Ariadne are presented in IDA ASX releases dated, 22 February, 3 March, 13 July, 21 December 2021 and 11 January, 23 February, 15 March, 9 June, 21 July & 2 November 2022 and 13 February 2023

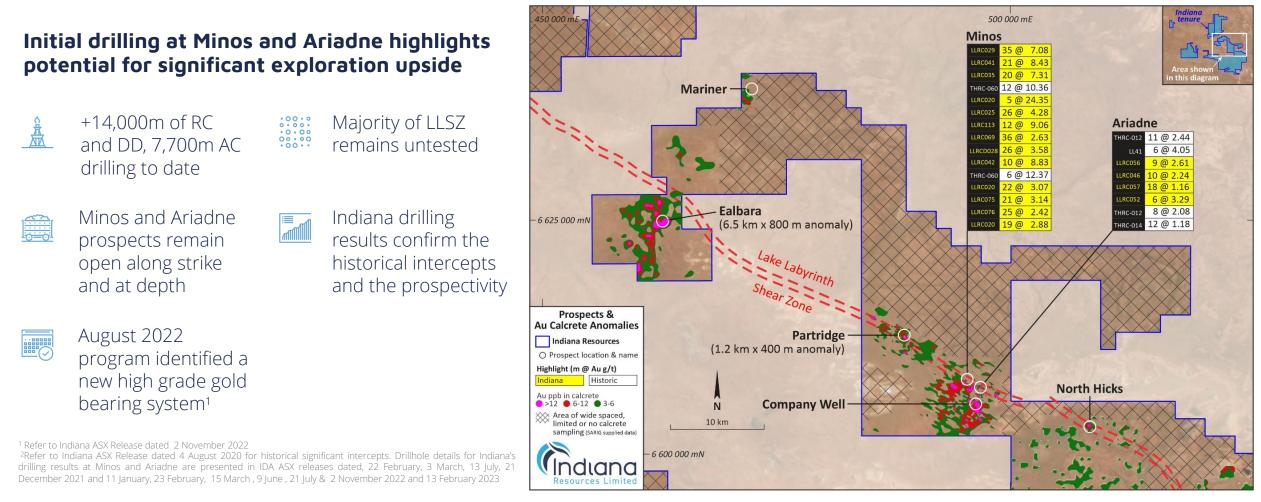
#### INVESTOR PRESENTATION



## Lake Labyrinth Shear Zone



Fertile gold structure with 50km strike, provides significant discovery potential

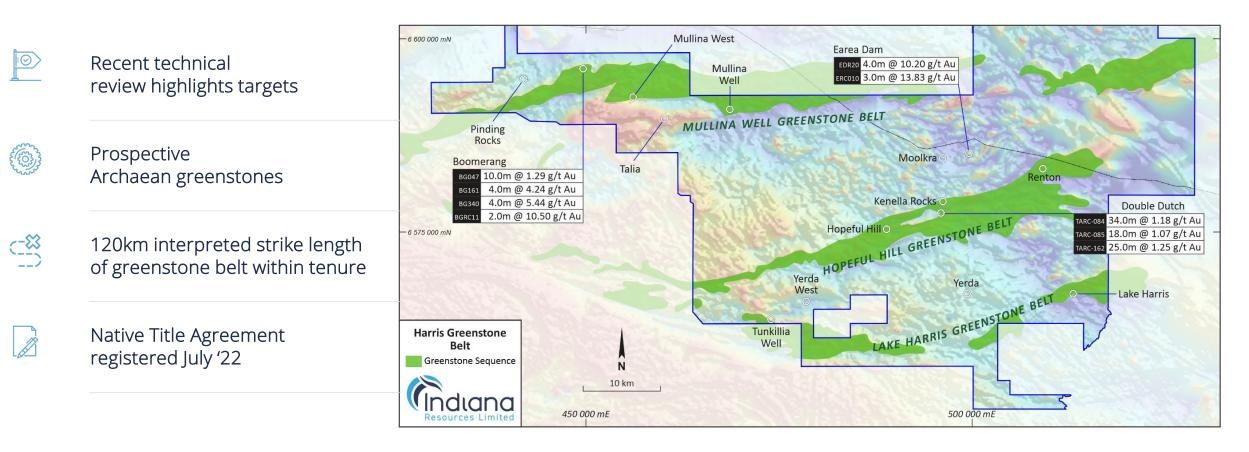


#### INVESTOR PRESENTATION

### Harris Greenstone Domain



Historic drilling highlights strong Au, Zn, Ni and Co potential<sup>1</sup>



<sup>1</sup> Refer to Indiana ASX Release dated 4 August 2020 and 21st June 2022 for historical significant intercepts



## Contact

### Bronwyn Barnes - Executive Chair John Fitzgerald – Commercial Manager

info@indianaresources.com.au www.indianaresources.com.au Level 2, 50 Kings Park Rd West Perth WA 6005

