

PANTORO

IMPORTANT NOTICES

Nature of Document. This presentation has been prepared and issued by Pantoro Limited (Pantoro or Company) to provide general information about Pantoro.

Summary Information. The information in this document is in summary form and should not be relied upon as a complete and accurate representation of any matters that a reader should consider in evaluating Pantoro. While management has taken every effort to ensure the accuracy of the material in this presentation, Pantoro and its advisers have not verified the accuracy or completeness of the material contained in this presentation.

Not an offer. This presentation and its contents are not an invitation, offer, solicitation or recommendation with respect to the purchase or sale of any securities in Pantoro in any jurisdiction and must not be distributed, transmitted, or viewed by any person in any jurisdiction where the distribution, transmission or viewing of this document would be unlawful under the securities or other laws of that or any other jurisdiction. This presentation is not a prospectus or any other offering document under Australian law (and will not be lodged with the Australian Securities and Investments Commission) or any other law.

Not financial product advice. Neither Pantoro nor any of its related bodies corporate is licensed to provide financial product advice in respect of Pantoro's securities or any other financial products. You should not act and refrain from acting in reliance on this presentation. Nothing contained in this presentation constitutes investment, legal, tax or other advice. This presentation does not take into account the individual investment objectives, financial situation and particular needs of Pantoro shareholders. Before making a decision to invest in Pantoro at any time, you should conduct, with the assistance of your broker or other financial or professional adviser, your own investigation in light of your particular investment needs, objectives and financial circumstances and perform your own analysis of Pantoro before making any investment decision.

Disclaimer. No representation or warranty, express or implied, is made by Pantoro that the material contained in this presentation will be achieved or proved correct. Except for statutory liability which cannot be excluded, each of Pantoro, its directors, officers, employees, advisors and agents expressly disclaims any responsibility for the accuracy, fairness, sufficiency or completeness of the material contained in this presentation and excludes all liability whatsoever (including in negligence) for any loss or damage which may be suffered by any person as a consequence of any information in this presentation or any effort or omission therefrom. Pantoro will not update or keep current the information contained in this presentation or to correct any inaccuracy or omission which may become apparent, or to furnish any person with any further information. Any opinions expressed in the presentation are subject to change without notice.

required by law or regulation (including the ASX Listing Rules), Pantoro and their respective directors, officers, employees, advisers, agents and other intermediaries disclaim any obligation or undertaking to provide any additional or updated information, whether as a result of new information, future events or results or otherwise (including to reflect any change in expectations or assumptions).

Nothing in this presentation will, under any circumstances (including by reason of this presentation remaining available and not being superseded or replaced by any other presentation or publication with respect to Pantoro or the subject matter of this presentation), create an implication that there has been no change in the affairs of Pantoro since the date of this presentation.

Forward Looking Statements and future performance This presentation contains forward looking statements about Pantoro. Often, but not always, forward looking statements can be identified by the use of forward looking words such as "may", "will", "expect", "intend", "plan", "estimate", "anticipate", "continue", and "guidance", or other similar words and may include, without limitation, statements in this presentation regarding intent, belief, expectations, plans, strategies and objectives of management, indications of and guidance on synergies, future earnings or financial position or performance, future acquisitions, anticipated production or construction commencement dates, costs or production outputs for Pantoro (based on, among other things, respective estimates of production for the periods specifically referred to in this presentation), and the future operation of Pantoro. Pantoro does not make any representation or warranty as to the currency, accuracy, reliability or completeness of any forward looking statements contained in this presentation.

To the extent that this presentation contains forward looking information, the forward looking information is subject to a number of risks, including those generally associated with the gold industry and the mining industry more broadly. Any such forward looking statement inherently involves known and unknown risks, uncertainties and other factors that may cause actual results, performance and achievements to be materially greater or less than estimated. These may include, but are not limited to, changes in commodity prices, foreign exchange fluctuations and general economic conditions, increased costs and demand for production inputs, the speculative nature of exploration and project development (including the risks of obtaining necessary licenses and permits and diminishing quantities or grades of reserves), political and social risks, changes to the regulatory framework within which Pantoro operates or may in the future operate, environmental conditions including extreme weather conditions, geological and geotechnical events, and other environmental issues, the recruitment and retention of key personnel, industrial relations issues, litigation and outbreaks of disease or pandemics (including the continuation or escalation of the global COVID-19 pandemic. Any such forward looking statements are based on assumptions, qualifications and contingencies which are subject to change and which may ultimately prove to be materially incorrect, as are statements about market and industry trends, which are based on interpretations of current market conditions. Investors should consider any forward looking statements contained in this presentation in light of such matters (and their inherent uncertainty) and not place reliance on such statements. Forward looking statements are not guarantees or predictions of future performance and may involve significant elements of subjective judgment, assumptions as to future events that may not be correct, known and unknown risks, uncertainties and other factors, many of which are outside the control of Pantoro. Any forward looking statements are based on information available to Pantoro as at the date of this presentation. Except as

IMPORTANT NOTICES CONTINUED



Past performance. Past performance metrics and figures (including past share price performance of Pantoro), as well as pro forma financial information, included in this presentation are given for illustrative purposes only and should not be relied upon as (and is not) an indication of Pantoro's, or any other party's views on Pantoro's future financial performance or condition or prospects. Investors should also note that the pro forma historical financial information is for illustrative purpose only. Investors should note that past performance of Pantoro, including in relation to the historical trading price of Pantoro shares, production, mineral resources and ore reserves, costs and other historical financial information cannot be relied upon as an indicator of (and provides no guidance, assurance or guarantee as to) future Pantoro performance, including the future trading price of Pantoro shares. The historical information included in this presentation is, or is based on, information that has previously been released to the market.

Exploration Targets, Exploration Results. The information in this report that relates to Exploration Targets and Exploration Results is based on information compiled by Mr Scott Huffadine (B.Sc. (Hons)), a Competent Person who is a Member of the Australian Institute of Geoscientists. Mr Huffadine is a Director and full time employee of the Company. Mr Huffadine is eligible to participate in short and long term incentive plans of and holds shares, options and performance rights in the Company as has been previously disclosed. Mr Huffadine has sufficient experience that is relevant to the style of mineralisation and type of deposit under consideration and to the activity being undertaken to qualify as a Competent Person as defined in the 2012 Edition of the 'Australasian Code for Reporting of Exploration Results, Mineral Resources and Ore Reserves'. Mr Huffadine consents to the inclusion in the report of the matters based on his information in the form and context in which it appears.

ASX Listing Rule 5.23 Mineral Resources & Ore Reserves. This presentation contains estimates of Pantoro's ore reserves and mineral resources, as well as estimates of the Norseman Gold Project's ore reserves and mineral resources. The information in this presentation that relates to the ore reserves and mineral resources of Pantoro has been extracted from a report entitled 'Annual Mineral Resource & Ore Reserve Statement' announced on 26 September 2024 and is available to view on the Company's website (www.asx.com (Pantoro Announcement).

For the purposes of ASX Listing Rule 5.23, Pantoro confirms that it is not aware of any new information or data that materially affects the information included in the Pantoro Announcement and, in relation to the estimates of Pantoro's ore reserves and mineral resources, that all material assumptions and technical parameters underpinning the estimates in the Pantoro Announcement continue to apply and have not materially changed. Pantoro confirms that the form and context in which the Competent Person's findings are presented have not been materially modified from that announcement.

ASX Listing Rule 5.19 Production Targets. The information in this presentation that relates to production targets of Pantoro has been extracted from reports entitled 'DF5 for the Norseman Gold Project' announced on 12 October 2020, 'Annual Mineral Resource & Ore Reserve Statement' announced on 26 September 2022, 'Annual Mineral Resource & Ore Reserve Statement' announced on 29 September 2023, 'Annual Mineral Resource & Ore Reserve Statement' announced on 26 September 2024 and 'Underground Development to Commence at Scotia' announced on 17 January 2024 and are available to view on the Company's website (www.asx.com (Pantoro Production Announcements).

For the purposes of ASX Listing Rule 5.19, Pantoro confirms that all material assumptions underpinning the production target, or the forecast financial information derived from the production target, in the Pantoro Production Announcements continue to apply and have not materially changed.

JORC Code. It is a requirement of the ASX Listing Rules that the reporting of ore reserves and mineral resources in Australia comply with the Joint Ore Reserves Committee's Australasian Code for Reporting of Mineral Resources and Ore Reserves ("JORC Code"). Investors outside Australia should note that while ore reserve and mineral resource estimates of the Company in this document comply with the JORC Code (such JORC Code-compliant ore reserves and mineral resources being "Ore Reserves" and "Mineral Resources" respectively), they may not comply with the relevant guidelines in other countries and, in particular, do not comply with (i) National Instrument 43-101 (Standards of Disclosure for Mineral Projects) of the Canadian Securities Administrators (the "Canadian NI 43-101 Standards"); or (ii) Item 1300 of Regulation S-K, which governs disclosures of mineral reserves in registration statements filed with the SEC. Information contained in this document describing mineral deposits may not be comparable to similar information made public by companies subject to the reporting and disclosure requirements of Canadian or US securities laws.

NORSEMAN PRIMED FOR GROWTH



LARGE, HIGH-GRADE MINERAL RESOURCE

44.9 Mt @ 3.3 g/t for 4.7 million ounces gold.

GROWING GOLD PRODUCTION POSITION

New, fully operational gold mining operation which includes:

- 1. New 1 million tonne per annum processing plant operating above nameplate capacity and readily expandable.
- 2. High grade OK underground mine outperforming the Mineral Resource and Ore Reserve.
- 3. Second underground mine at Scotia underway following completion of open pits.

6 successive quarters of production growth

POSITIONED FOR GROWTH IN ONE OF WA'S HIGHEST GRADE GOLDFIELDS

- Prolific goldfield 100% owned by Pantoro historical production of approximately 6 million ounces.
- ► A large pipeline of ore sources and exploration targets ensure long mine life and future expansion options. Strategy to add high grade mill feed to expand to +200KTPA in medium term.
- ► Surface exploration recommencing in Q1 FY2025 focused on development of a third high grade underground mine and growth of the project Ore Reserve.





SEPTEMBER 2024 QUARTER



EBITDA of \$32.5 million (6 month: \$58.3 million).



Cash and gold increase of \$8.5 million (6 month: \$15.2 million).



Growth capital of \$14.3 million invested (inc. Scotia underground).



Scotia Underground 1,076 metres developed during quarter.



OK Underground production of 9,661 ounces (37.5% increase quarter on quarter).

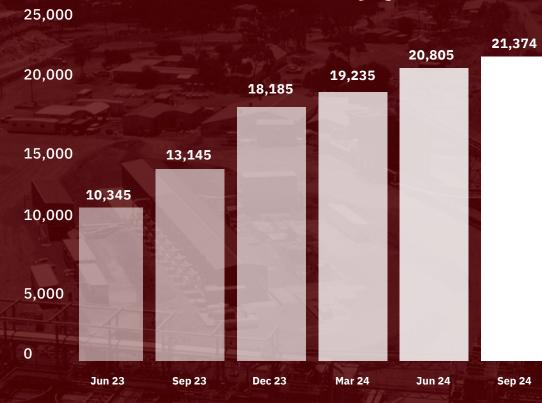


Surface exploration drilling commenced at Mainfield (Butterfly).



Executed price protection facility for gold and diesel.

Ounces Product by Quarter



STRONG, EXPERIENCED TEAM



BOARD			
Wayne Zekulich Chair	 Financial management, banking and accounting background Extensive public company experience at CFO and director level 	Paul Cmrlec Managing Director	 Mining Engineering background with >25 years experience Extensive experience in feasibility, project development, operations and corporate management
Fiona Van Maanen Independent Non-executive Director	 CPA and holds a Bachelor of Business (Accounting) 28 years experience in corporate governance, financial management, and accounting in the mining industry 	Colin McIntyre Independent Non-executive Director	 Mining Engineering background with extensive experience across the gold industry. Specialised in contract mining of open pits, underground mines, crushing and screening.
Kevin Maloney Non-executive Director	 Chairman and founder of Tulla Resources Group and Chairman of THEMAC Resources. Extensive experience in corporate banking, finance and the resources industry 	Mark Maloney Non-executive Director	 Managing Partner of Tulla Resources, previously CEO of The MAC Services. 15 years experience in investment markets. Bachelor of Business (Hons).

SENIOR MANAGEMENT

matters.

Scott Huffadine Chief Operating Officer		Geologist with strong operational and project development background and 28 years experience. Extensive site general management and corporate experience.	Scott Balloch Chief Financial Officer	•	Highly experienced CFO and financial controller with approximately 25 years experience with ASX listed mining companies.
David Okeby Company Secretary	•	Approximately 20 years working in mining companies and experienced in all areas of company legal and secretarial			

CORPORATE STRUCTURE



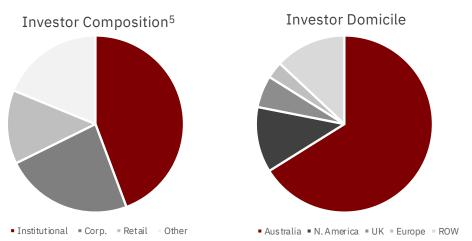
Share Price ¹	A\$0.11
Ordinary Shares	6,454 million
Options and rights	166.4 million
Cash and gold ²	A\$112.3 million
Market Capitalisation ¹	A\$710 million
Debt ³	US\$12.5 (A\$18.8) million
Hedging/options	Zero premium collars 24,000 Put @ A\$3,500/Oz 12,000 Call at A\$4,200/Oz

MAJOR SHAREHOLDERS ⁴					
Tulla Resources	13.1%				
Regal FM	12.2%				
Franklin Advisors	7.3%				
L1 Capital	6.7%				
91 UK Limited	3.3%				
The state of the s					



^{2.} Cash and gold as at 30 June 2024.





^{3.} USD:AUD exchange rate as at 8 November 2024.

^{4.} Major shareholders as at 8 November 2024 as notified to the Company.

^{5.} Investor composition and domicile as at 30 September 2024.







TRANSPARENCY AND REAL-TIME TRACKING

- . Collaborating with ESG+F to develop a live ESG platform, providing stakeholders with realtime insights into environmental metrics and governance practices
- . Tracking over 1,300 key indicators, enhancing data oversight and ESG alignment




ROBUST GOVERNANCE AND ACCOUNTABILITY

- Adherence to a comprehensive ESG Charter, aligning with global reporting standards (GRI, SASB)
- . Oversight by dedicated board committees to ensure integrity and accountability



COMMUNITY AND LOCAL WORKFORCE INVESTMENT

- . Ongoing partnerships, including CoRE Learning, to foster STEM education and support regional job opportunities
- . Demonstrated commitment to indigenous and local employment through successful initiatives at Halls Creek and Norseman







NORSEMAN GOLD PROJECT OVERVIEW

MULTIPLE MINING CENTRES PROVIDE LONG MINING PIPELINE

800km² position with 70 km along strike of one of Australia's most significant goldfields.

Less than 30% of known Mineral Resource areas drilled for Ore Reserve conversion to date.

CURRENT OPERATIONS

1.2MTPA processing plant.

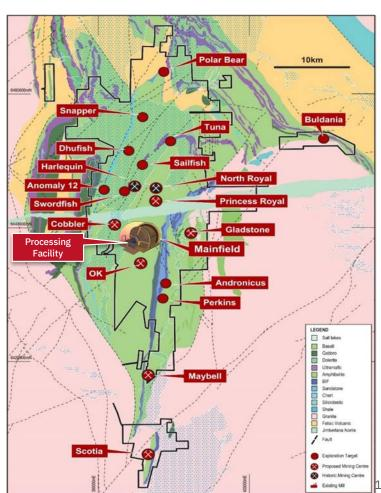
Two active underground mines.

Production guidance of 100,000 Oz ±10% at AISC A\$1,900 (US\$1,290) ±10% for FY25.

HUGE UPSIDE POTENTIAL

Pantoro's work represents the first systematic drilling and exploration nearly 3 decades – yielding strong results. Project Ore Reserve now stands at 949,000 ounces.

Target to add high-grade underground mines to increase production to +200,000 oz per annum in the medium term. Exploration drilling from surface re-commenced in September 2024.







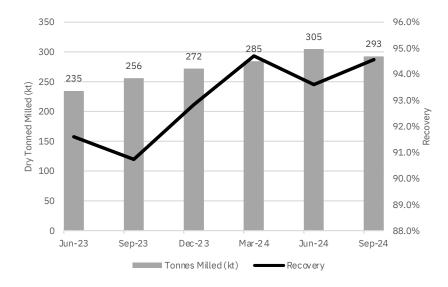


Norseman processing plant comfortably operating at 1.2Mt per annum

Comfortably running at 1.2MTPA with further increases up to 1.4MTPA easily achieved WITHOUT any major upgrade costs.

Crushing circuit capable of 1.7MTPA – no upgrades necessary if plant throughput is increased.

Excellent recovery: 94.3% for the quarter.





SCOTIA UNDERGROUND UNDERWAY

UNDERGROUND

1,076 metres developed during the quarter (1,280 metres since commencement).

Contract mining by Tier 1 contractor Redpath.

First ore has been accessed.

Rapid access to ore levels, increasing mill grade through FY2025. Stoping operations to commence this quarter.

Steady state production expected to be achieved during March 2025 quarter, contributing 60 – 70kozpa.

OPEN PIT

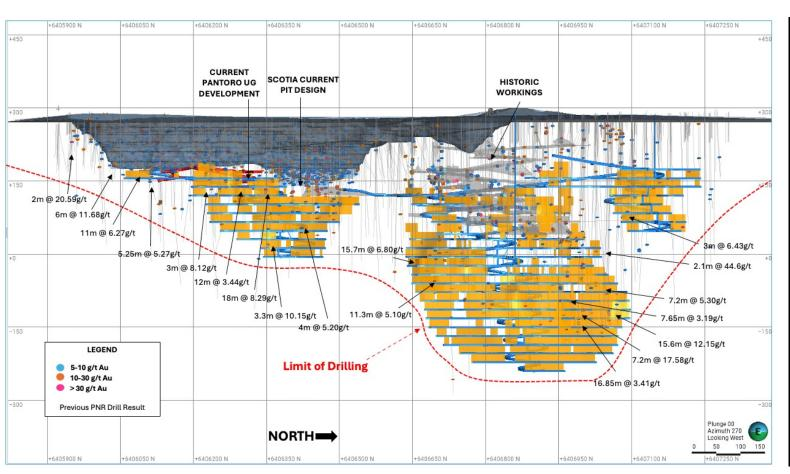
Scotia open pit completed 28 September 2024. Green Lantern completed 11 October 2024.

Princess Royal commencing March 2025 quarter.









KEY MILESTONES

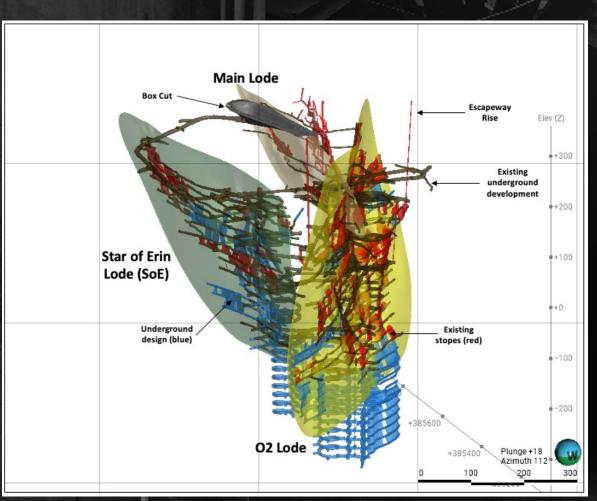
- Underground development and production contract Award – March 2024
- · Portal Excavation May 2024 (Completed)
- Ore Development Q1 FY25 (Completed)
- Production stoping Q2 FY25
- Steady State Q3 FY25

KEY METRICS

- Steady state production -450,000 tonnes per annum
- Mine Ore Reserve Grade 4.5g/t Au
- Expected 60-70koz ASIC <\$1,700/0z
- Large expansion potential

OK UNDERGROUND MINE





OK UNDERGROUND MINE

Production underway and development ongoing from Star of Erin and O2 Lodes.

150m vertical of capital development in Star of Erin.

Very high grades encountered in 02 lode.

Year on year Ore Reserve increases after depletion.

All lodes open at depth.

Strike extensions identified.

Exploration drilling as part of the growth strategy is underway.





MINERAL RESOURCE AND ORE RESERVE

Norseman Gold Project Mineral Resource

	Measured			Indicated			Inferred			Total		
	kT	Grade	kOz	kT	Grade	kOz	kT	Grade	kOz	kT	Grade	kOz
Total Underground	284	15.5	142	3,094	11.2	1,112	2,591	11.0	919	5,969	11.3	2,173
Total Surface South	140	2.3	10	13,227	1.8	748	13,333	2.6	1,116	26,700	2.2	1,874
Total Surface North	4,165	0.7	100	4,744	1.9	294	3,367	2.5	267	12,257	1.7	661
Total	4,590	1.7	252	21,064	3.2	2,154	19,291	3.7	2,302	44,926	3.3	4,708

Norseman Gold Project Ore Reserve

	Proven			48 48 48 41	Probable		Total		
	kT	Grade	kOz	kT	Grade	kOz	kT	Grade	kOz
Underground	47	11.2	17	2,051	5.0	327	2,098	5.1	344
Open Pit - Northern Mining Centres	-	-	1.51	2,169	2.4	167	2,169	2.4	167
Open Pit - Southern Mining Centres	-	-	(-0)	4,543	1.9	272	4,543	1.9	272
Stockpiles	4,165	0.8	100	422	0.8	11	4,587	0.8	112
Total	4,212	0.9	117	9,184	2.6	778	13,397	2.1	895





CURRENT RESOURCE IN OPERATING UNDERGROUND MINES

Scotia – 300 koz @ 5.2g/t

OK – 200 koz @ 13.5g/t

HISTORICAL PRODUCTION FROM MAJOR MINING AREAS

Mainfield – 7.3Mt @ 10.8g/t for 2.53 MOz

North Royal – 3.3Mt @ 16.7g/t for 1.78 Moz

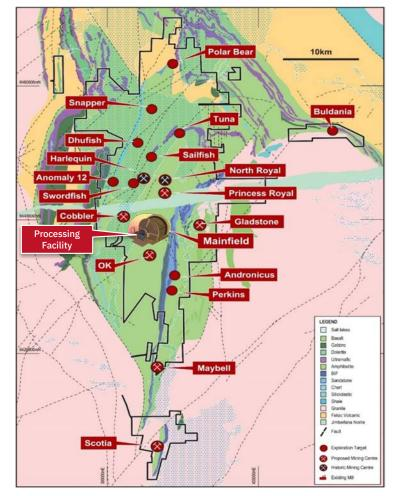
Harlequin – 2.4Mt @ 10.1g/t for 0.79Moz

EXISTING RESOURCE IN MAJOR MINING AREAS

Mainfield - 620 koz @ 12.9g/t

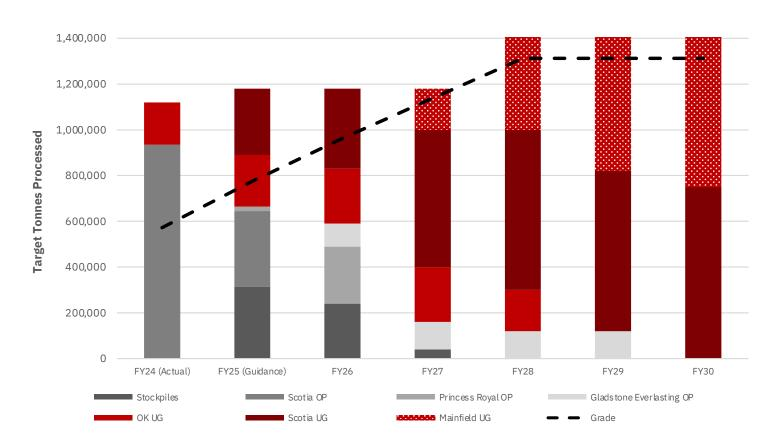
North Royal - 590 koz @ 14.4g/t

Harlequin – 420 koz @ 17.3g/t





NORSEMAN GROWTH PATHWAY



Replacing open pit feed with higher grade underground ore.


Growth drilling underway on surface at Mainfield and underground at Scotia.

Mainfield (Bullen) underground decline rehabilitation to commence during current quarter.

Underground diamond drilling to commence at Bullen by March 2025.



SCOTIA - OPEN IN ALL DIRECTIONS

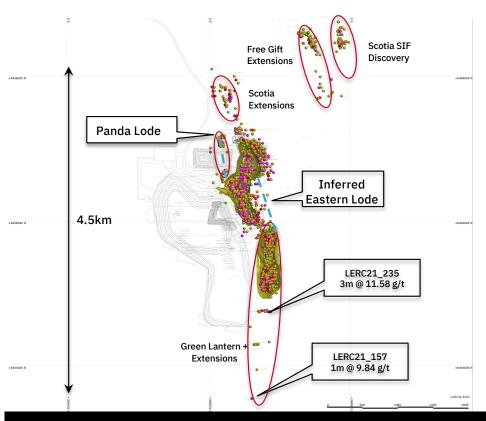


Scotia Growth Targets

- Underground drilling to commence in September 2024.
- Initially targeting depth extensions in the Southern Zone and the undeveloped Eastern Lode.
- Underground drilling operations to continue throughout the coming year.

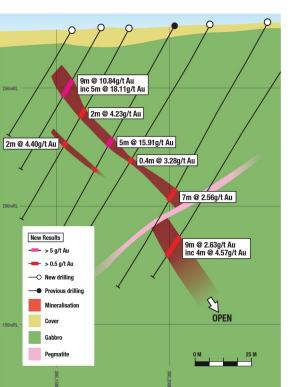


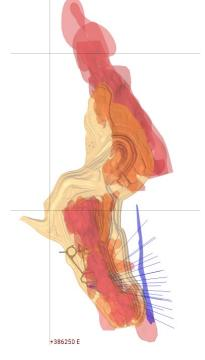
SCOTIA - ADDITIONAL LODES IDENTIFIED



MAJOR DRILL-OUT AT SCOTIA YIELDED RESULTS IN PHASE 1.

- Scotia Mining Centre Mineral Resource stands at 879,000 Oz (up from 459,000 Oz in 2020).
- Most mineralisation identified remains open along strike and at depth



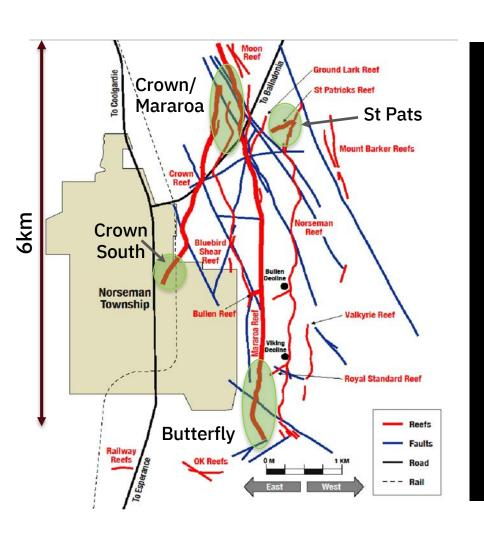


Panda Strong mineralisation easily accessed from Scotia 45,000t @ 3.9 g/t Au for 5,600 Au Oz development

Scotia East Lode (Untested below 100 metres)



MAINFIELD - THE BIG PRIZE



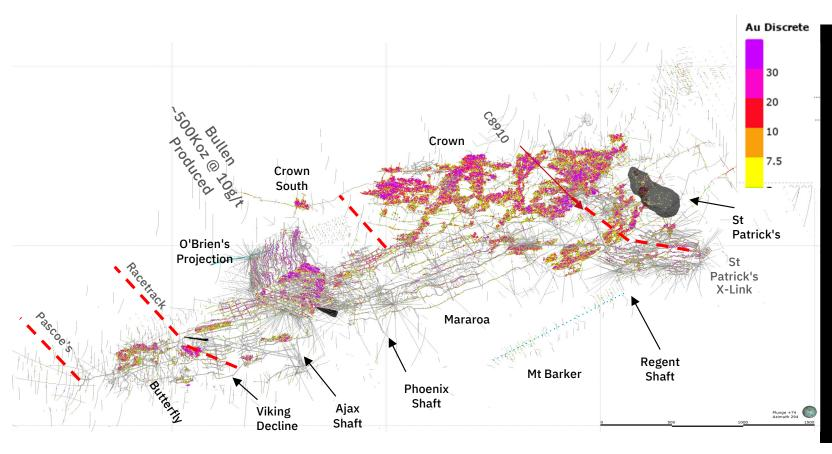
Mainfield is the most prolific mining area at Norseman to date.

- First pass drilling completed with focus areas identified.
- Drill areas focussed on zones easily accessed from existing infrastructure
- ► Large areas unmined previously
- ► Very high grade mineralisation encountered

```
5.7 m @ 35.85 g/t Au inc. 1.4 m @ 141.57 g/t Au.
4 m @ 6.86 g/t Au.
1 m @ 23.5 g/t Au.
                           2 m @ 6.21 g/t Au.
0.45 m @ 21.9 g/t Au.
                           2 m @ 5.8 g/t Au.
                           4 m @ 5.68 g/t Au.
2 m @ 20.61 g/t Au.
2 m @ 15.87 g/t Au.
                           3 m @ 5.35 g/t Au.
6 m @ 14.94 g/t Au.
                           4 m @ 4.33 g/t Au.
1 m @ 10.3 g/t Au.
                           5 m @ 3.99 g/t Au.
                           4 m @ 3.53 g/t Au.
2 m @ 10.8 g/t Au.
1.15 m @ 8.47 g/t Au.
                           3 m @ 3.24 g/t Au.
3 m @ 7.72 g/t Au.
                           5 m @ 3.20 g/t Au.
```



MAINFIELD




IMMEDIATE DRILL TARGETS

- ► Unmined areas of Crown Reef and Crown South.
- Cross links similar to Bullen, which produced approximately 500KOz, only discovered in 1980s after 50 years of mining.
- ► Other structures identified with drilling, but not yet adequately drilled.
- Extensions down dip and along strike are obvious targets with existing high grade results.

UNDERGROUND ACCESS FOR DRILLING



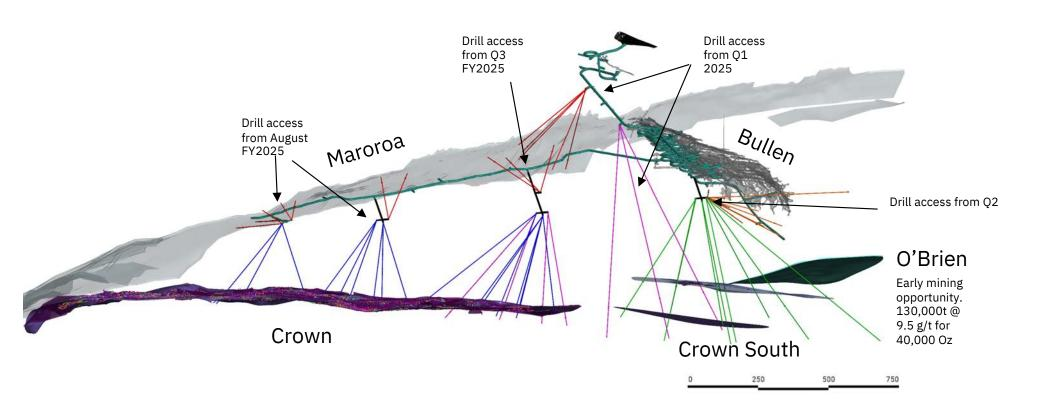




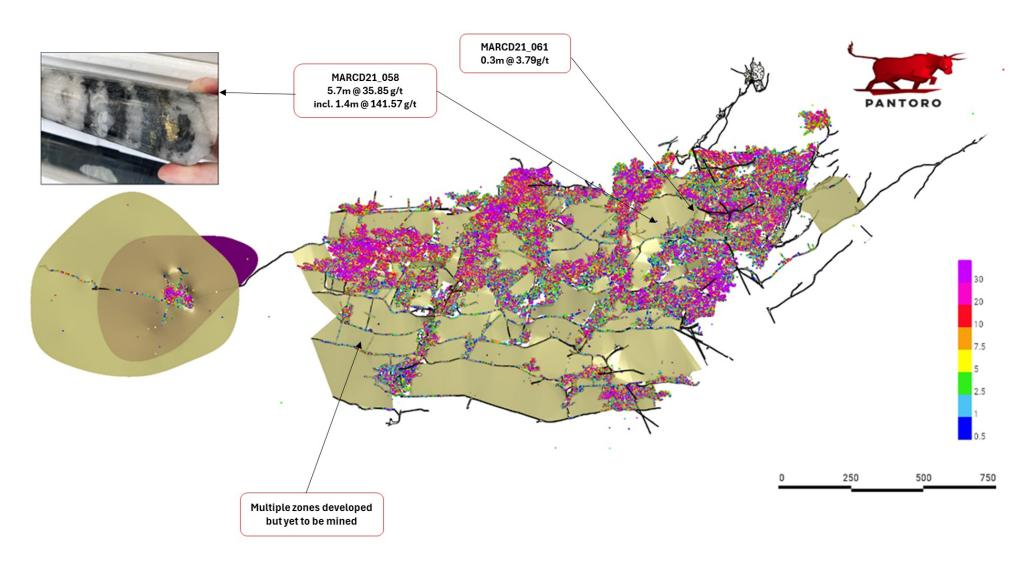
BULLEN DECLINE

- Decline is in excellent condition.
 Requires new ground support.
- ► Provides easy access to all areas previously mined in the Mainfield.
- Accessible to 14 Level (flooded below). Provides immediate access to take-off points from Crown reef drilling as is.
- ➤ Dewatering from a surface bore to commence. Water will be utilised in the processing plant.
- Preparation works underway.
- ► Immediate mining opportunities from existing ore to be assessed.





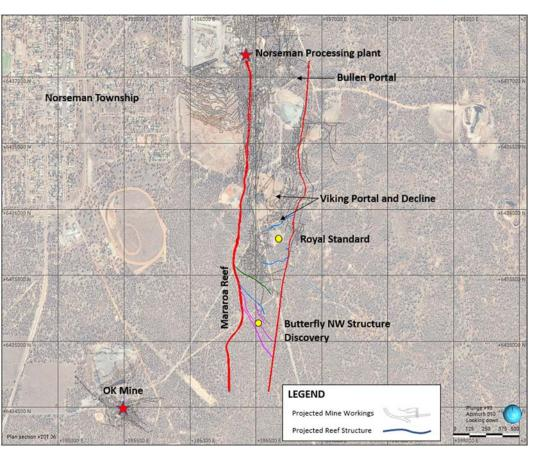
RE-ACCESSING BULLEN DECLINE



CROWN REEF

SOUTHERN MAINFIELD





BUTTERFLY AREA

- ► Accessible via existing Viking Decline.
- ► Existing Mineral Resources at Mararoa and Royal Standard Reefs.
- ► New discovery of NW striking mineralisation with results including:

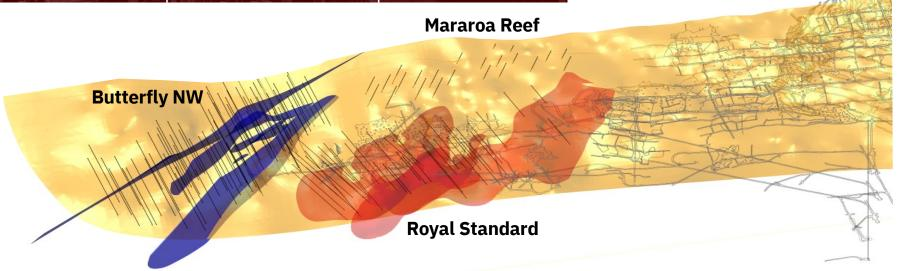
6 m @ 31.0 g/t Au. 1m @ 58.6 g/t Au. 2 m @ 20.66g/t Au. 2m @ 12.43 g/t Au. 0.64 m @ 91.62 g/t Au. 2m @ 11.69 g/t Au. 1.63m @ 11.4 g/t Au.

▶ Drilling commencing September 2024 to target a new underground mine development.





Butterfly 2022 Significant Drill Intersections								
Butterfly NW	Royal Standard	Butterfly Pillar						
BFNWRC24_014: 2m @ 20.6g/t from 125m	RSRC22_001: 1m 22.7g/t Au from 109m	BFRC22_086: 2m @ 6.03g/t Au from 184m						
BFNWRC24_013: 6m @ 31.0g/t Au from 54m	RSRC22_002: 0.3m 20.8g/t Au from 262.8m	BFRC22_085: 3m @ 2.87g/t Au from 186m						
BFNWRC24_009: 1m @ 58.6g/t Au from 120m	RSRC22_004: 5m 9.8g/t Au from 203m	BFRC22_009: 2m @ 20.6g/t Au from 57m						
BFNWRC24_012: 5m @ 5.7g/t Au from 39m	RSRC22_005: 0.6m 16.2g/t Au from 183.8m	BFRC22_083: 4m @ 5.60g/t Au from 83m						
BFNWRCD22_011: 0.64 @ 91.6g/t Au from 206.9m	RSRC22_005: 2m 11.7g/t Au from 284m	A Show A dies Miles						
BFNWRC22_006: 12m @ 12.4g/t Au from 86m	RSRC22_005: 1.6m 11.4g/t Au from 297.6m	The state of the s						
BFNWRC24_010: 2m @ 7.0g/t Au from 223m								



MASSIVE GREENFIELD POTENTIAL



A HIGH SCALE, TOP

Norseman produced ~6Moz historically and has a substantial Mineral Resource at high grade. It is part of the highly prospective Yilgarn Craton, clustered near other large deposits

TIER ASSET

WORLD-CLASS GREENSTONE BELT

Pantoro's tenure is situated in the southern end of the most gold-endowed Greenstone Belt of the Yilgarn Craton. The Norseman-Wiluna Greenstone Belt has seen 195Moz² Au produced to date

HIGHLY PROSPECTIVE AREA

The area between Norseman and Kambalda is highly prospective, with 34Moz³ Au produced to date. Much of the region is covered by lakes with minimal exploration

SIGNIFICANT EXPLORATION UPSIDE

Pantoro's Norseman tenure is a significant proportion of the highly prospective region, including Lake Cowan which has had minimal modern exploration. Pantoro's drill programs are the first systematic exploration across the entire consolidated tenement package since 1990's

MAJOR WA GOLD DEPOSITS¹ o 30-50 (t) o 50-100 (t)

100-500 (t)

500-1000 (t)

1000-3000 (t)

