

ASX Announcement | 19 December 2024 Variscan Mines Limited (ASX:VAR)

Revised Investor Presentation

Variscan Mines Limited ("Variscan" or "Company")(ASX:VAR) refers to the Investor Presentation provided to the market on 12 December 2024 following an updated and increased Mineral Resource Estimate (MRE).

The Investor Presentation included a number of references to areas outside the MRE and noted them as having MRE Potential. The Company notes that these areas have had drilling on them which has been previously reported however it confirms that:

- 1. The term MRE Potential is not a JORC term and does not apply in this instance; and
- 2. The Company has updated Slides 12, 15 and 17 to alter the reference to these areas and to include a cross reference to the prior ASX release in which the relevant drilling information is contained.

The revised Investor Presentation is Appended for release.

For further information, please contact:

Variscan Mines Limited (ASX:VAR) Stewart Dickson Managing Director & CEO

E: stewart.dickson@variscan.com.au

T: +44 (0) 7799 694195

Media & Investor Enquiries
The Capital Network
Julia Maguire

E: julia@thecapitalnetwork.com.au

P: +61 2 8999 3699

About Variscan Mines Limited (ASX:VAR)

Variscan Mines Limited (ASX:VAR) is a growth oriented, natural resources company focused on the acquisition, exploration and development of high-quality strategic mineral projects. Its primary focus is the development of its advanced zinc projects in Spain.

This ASX announcement has been authorised by the Company Secretary on behalf of the Board of Variscan Mines Limited

To learn more about Variscan Mines Limited please click here: www.variscan.com.au

For more information



Follow us on LinkedIn



Follow us on Twitter



Visit our investor website: www.variscan.com.au



Spain's next high-grade zinc mine

Powering the energy transition

Variscan Mines Limited (ASX:VAR)
Mineral Resource Update Presentation
December 2024





Disclaimer & Important Notice

This document is for information purposes only. It is not a prospectus, disclosure document or offering document under Australian law or under any other law and does not constitute an offer or invitation to apply for securities. In particular, this presentation is not an offer of securities for subscription or sale in Australia or any other jurisdiction in which such an offer or solicitation is not authorised or to any other person to whom it is unlawful to make such an offer or solicitation. The information in this presentation is an overview and does not contain all information necessary to make an investment decision. To the extent permitted by law, no representation or warranty, express or implied, is made as to the accuracy, adequacy or reliability of any statements, estimates or opinions or other information contained in this presentation, any of which may change without notice and liability relating to those matters is excluded.

Variscan Mines Limited, nor any related entity, nor any other person warrants the future performance of, or any return on any investment arranged by or in, Variscan Mines Limited or a related entity of Variscan Mines. Some of the information contained in this presentation constitutes forward-looking statements that are subject to various risks and uncertainties, not all of which may be disclosed. These statements discuss future objectives or expectations concerning results of operations or financial condition or provide other forward looking information. The actual results, performance or achievements could be significantly different from the results or objectives expressed in, or implied by, those forward-looking statements.

Prospective investors should make their own independent evaluation of an investment in any securities. The material contained in this document does not take into account the investment objectives, financial situation or particular needs of any individual investor. Neither Variscan Mines nor any of its related entities makes any recommendation to investors regarding the suitability of any securities and the recipient must make its own assessment and/or seek independent advice on financial, legal, tax and other matters, including the merits and risk involved, before making any investments. This presentation and its contents may not be retransmitted or otherwise reproduced or disclosed to third parties or made public in any way, in whole or in part, for any purpose without the written permission of Variscan Mines.

The information in this report that relates to Mineral Resources is based on, and fairly represents, information compiled by Mr Juan Antonio Fernández García and Dr Mike Mlynarczyk.

Mr Juan Antonio Fernández García is a Principal Consultant and Competent Person at Asturmine and is a Member of the Australasian Institute of Mining and Metallurgy (MAusIMM(CP)). Mr Fernández García has sufficient experience relevant to the style of mineralisation and type of deposit under consideration, as well as the activity being undertaken, to qualify as a Competent Person as defined in the 2012 Edition of the JORC Code. Mr Fernández García assumes responsibility for matters related to Section 3 of the JORC Table 1 and consents to the disclosure of the information in this report in the form and context in which it appears.

Dr Mike Mlynarczyk is the Principal of Redstone Exploration Services, a geological consultancy acting as an external consultant to Variscan Mines. He is a Professional Geologist (PGeo) of the Institute of Geologists of Ireland and the Spanish Official Professional Association of Geologists, as well as a European Geologist (EurGeol) of the European Federation of Geologists, and a Fellow of the Society of Economic Geologists (SEG). With over 13 years of full-time exploration experience in MVT-style zinc-lead systems in several of the world's leading MVT provinces, Dr Mlynarczyk has sufficient experience relevant to the style of mineralisation and type of deposit under consideration and to the activity being undertaken to qualify as a Competent Person as defined in the December 2012 edition of the Australasian Code for Reporting of Exploration Results, Mineral Resources and Ore Reserves (JORC Code). Dr Mlynarczyk assumes responsibility for matters related to Sections 1 and 2 of the JORC Table 1 and consents to the disclosure of the information in this report in the form and context in which it appears.

Where reference is made to previous releases of exploration results and mineral resource estimates in this presentation, the Company confirms that it is not aware of any new information or data that materially affects the information included in the relevant market announcements and, in the case of mineral resources, that all material assumptions and technical parameters underpinning the mineral resource estimates included in the relevant market announcements continue to apply and have not materially changed.





Investment Highlights



Zinc focused, de-risked development projects in Spain



3x growth in Mineral Resource Estimate ('MRE') at Novales-Udias Project



3.4Mt @ 7.6% Zn, 0.9 % Pb



Defined Measured + Indicated confidence categories at San Jose Mine → basis for Mine Re-Start Study



2nd highest grade zinc development project on ASX



Significant MRE upside potential & near-term value drivers







Novales-Udias Zinc Project



- Brownfield project in proven mining district
- Basque-Cantabrian basin is one of Europe's premier Zn-Pb regions



- 8km NW of the world-class historic Reocin zinc deposit
- 62 Mt @ 9.7% Zn, 1% Pb
- VAR is only active explorer / developer in Cantabria



- Project centred on former producing San Jose Zn Mine
- 3x growth in Mineral Resource Estimate
- 3.4Mt @ 7.6% Zn, 0.9 % Pb



- Proximity to Glencore's San Juan de Nieva zinc smelter
- 2nd largest zinc smelter globally



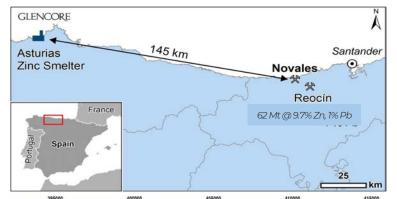
- Defined and metallurgically simple MVT zinc sulfide deposit along ~12 km trend
- Shallow mineralisation (170-240m depth)

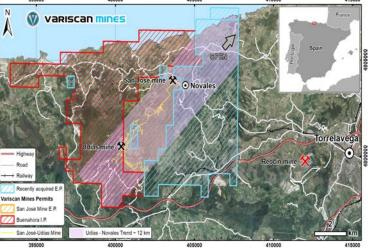


- Excellent infrastructure at project & regional levels
- Santander has deep port, rail, air and road networks to markets



- 100% owned project with no NSR
- Project has long history with local communities strong social licence







Watch former mining operations at San Jose: https://www.youtube.com/watch?v=88riUxv0ZiE





JORC Mineral Resource Estimate: Novales-Udias Project

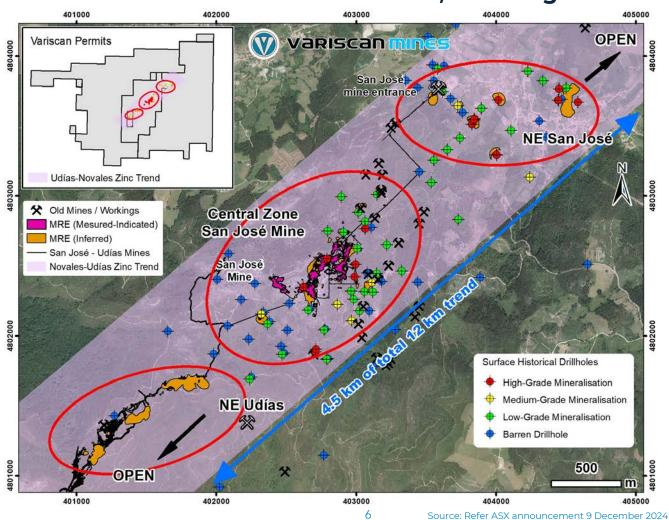
| | | | | <u>Grade</u> | <u> </u> | <u>C</u> | ontained Me | <u>tal</u> |
|---------------|------------------------------------|----------------|-------------|--------------|--------------------|-------------|-------------|--------------------|
| Deposit | Mineral Resource Classification | Tonnage (t) | Zinc (%) | Lead (%) | Zinc + Lead (%) | Zinc (t) | Lead (t) | Zinc + Lead (t) |
| | Measured | 480,254 | 9.18 | 1.80 | 10.98 | 44,064 | 8,654 | 52,718 |
| | Indicated | 641,881 | 8.69 | 1.50 | 10.19 | 55,782 | 9,607 | 65,389 |
| San Jose | Measured & Indicated | 1,122,135 | 8.90 | 1.63 | 10.53 | 99,845 | 18,262 | 118,107 |
| | Inferred | 615,304 | 8.15 | 1.03 | 9.18 | 50,121 | 6,356 | 56,477 |
| | Sub-total | 1,737,439 | 8.63 | 1.42 | 10.05 | 149,966 | 24,618 | 174,584 |
| San Jose (NE) | Inferred | 931,608 | 5.72 | 0.20 | 5.92 | 53,306 | 1,860 | 55,165 |
| Udías* (NE) | Inferred | 709,533 | 7.60 | 0.47 | 8.07 | 53,915 | 3,316 | 57,232 |
| | Measured | 480,254 | 9.18 | 1.80 | 10.98 | 44,064 | 8,654 | 52,718 |
| | Indicated | 641,881 | 8.69 | 1.50 | 10.19 | 55,782 | 9,607 | 65,389 |
| Total | Measured & Indicated | 1,122,135 | 8.90 | 1.63 | 10.53 | 99,845 | 18,262 | 118,107 |
| | Inferred | 2,256,445 | 6.97 | 0.51 | 7.48 | 157,342 | 11,532 | 168,874 |
| | Total | 3,378,580 | 7.61 | 0.88 | 8.49 | 257,187 | 29,794 | 286,981 |

- ✓ Defined Measured Resources over the Novales-Udias Project for the 1st time
- ✓ Measured & Indicated Resources represent 67% of the Mineral Resource Estimate for San Jose Mine
- \checkmark Grades in the Measured category are higher (9.18% Zn) than any other category / deposit





Mineral Resource Estimate: 3 constituent zones; unchanged from Nov 2023

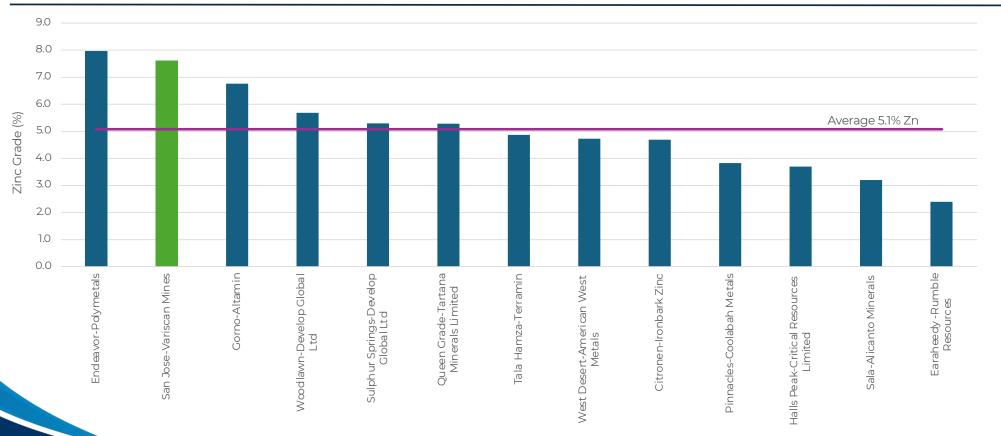






Mineral Resource Estimate: one of the highest grade Zn projects on ASX

Grade Curve of Pre-Production ASX Zinc Deposits (Measured, Indicated & Inferred Resources)

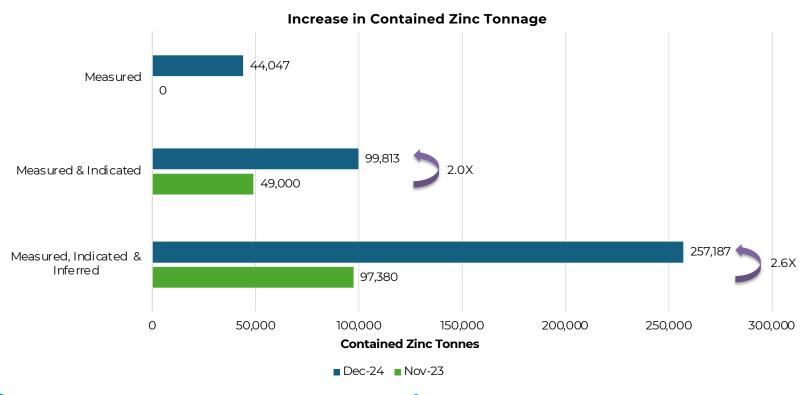






Mineral Resource Estimate: YoY comparison; Significant growth

2.6x growth in total contained zinc

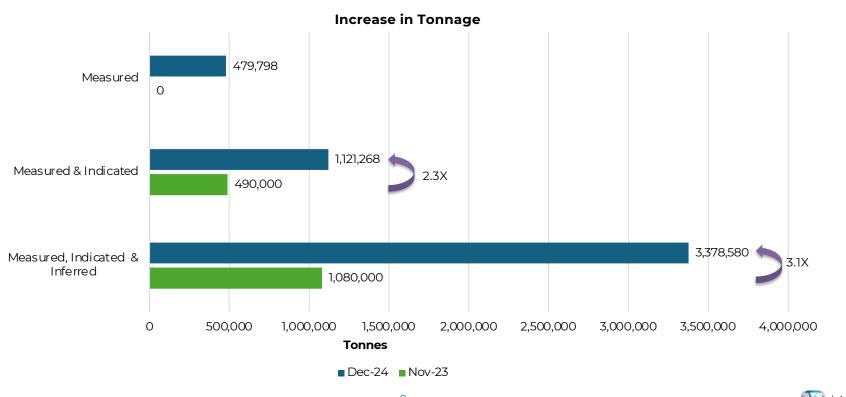






Mineral Resource Estimate: YoY comparison; Significant growth

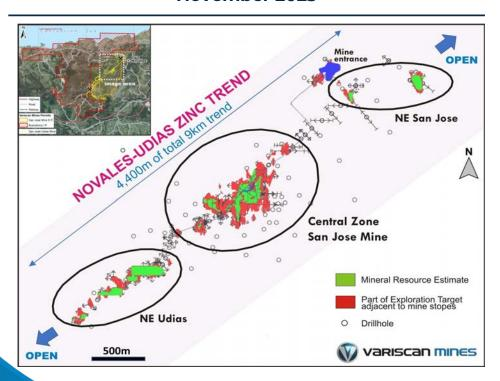
3.1x growth in total tonnage



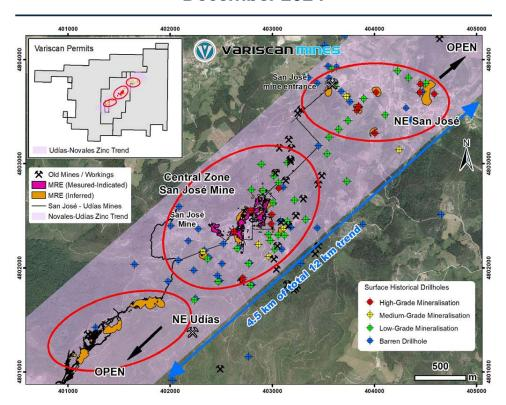


Mineral Resource Estimate: YoY comparison; Resource zones unchanged

November 2023



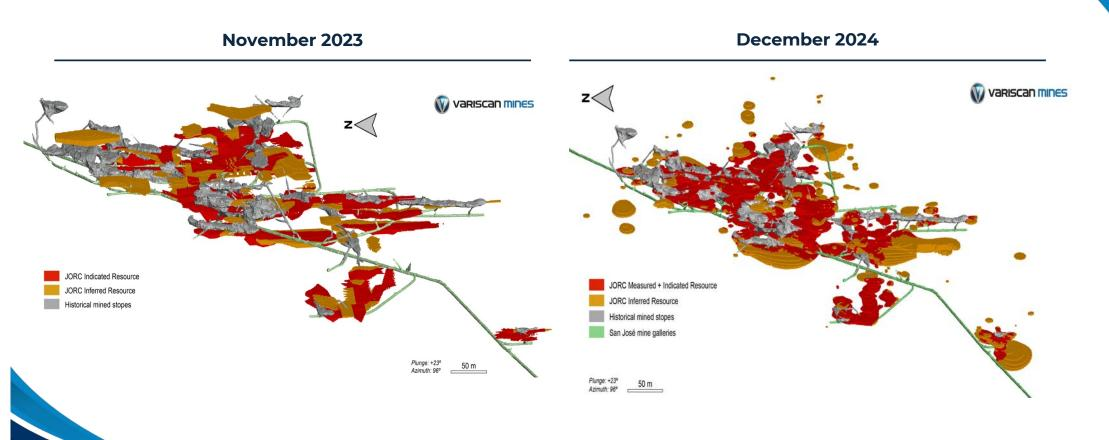
December 2024







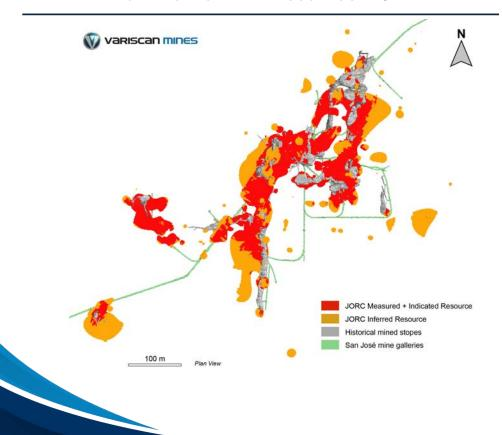
Mineral Resource Estimate: YoY comparison; Confidence Increase at San Jose



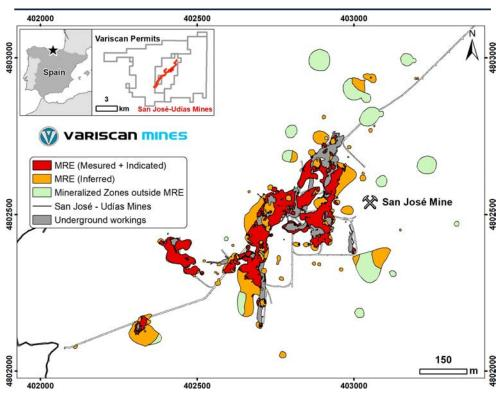


San Jose Mine: Measured & Indicated Resources → basis for Mine Re-Start Study

Plan View of MRE December 2024



Plan View of MRE + step-out mineralized zones outside MRE



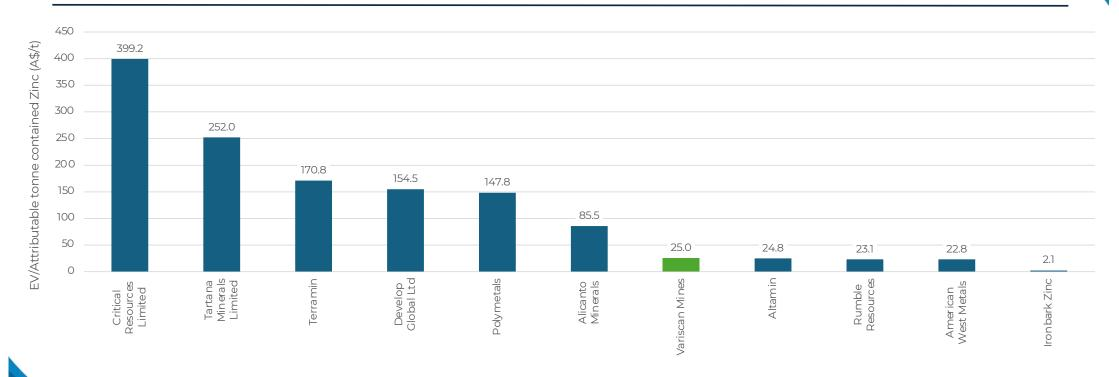
Note: Mineralized zones noted as outside the MRE shown in green, refer ASX announcement 6 April 2021





Value Opportunity: EV / Resource

Enterprise Value Per Attributable tonne Contained Zinc (M, I & I): VAR vs. ASX Zinc Pre-Production Companies



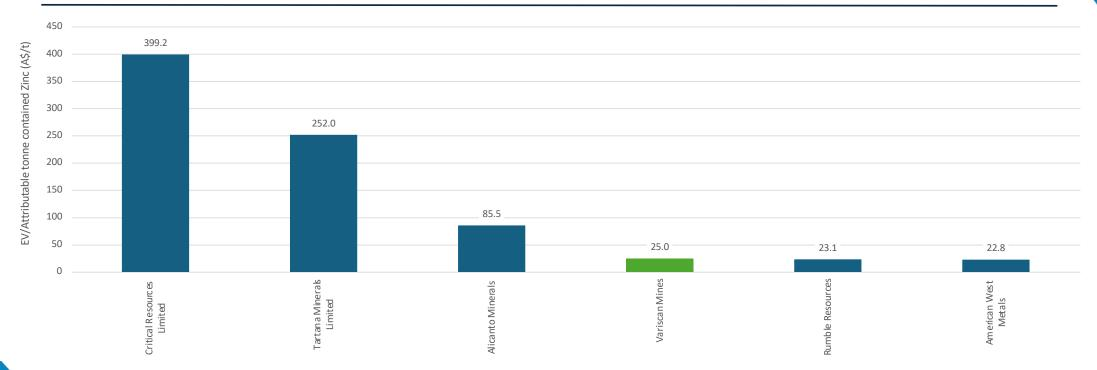
Peer comparable analysis indicates value upside





Value Opportunity: EV / Resource

Enterprise Value Per Attributable tonne Contained Zinc (M, I & I): VAR vs. ASX Zinc Resource Stage Projects

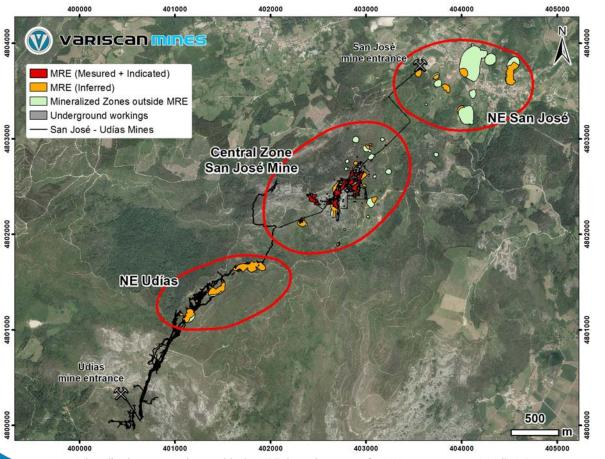


Peer comparable analysis indicates value upside





Upside potential: step-out mineralized zones outside MRE



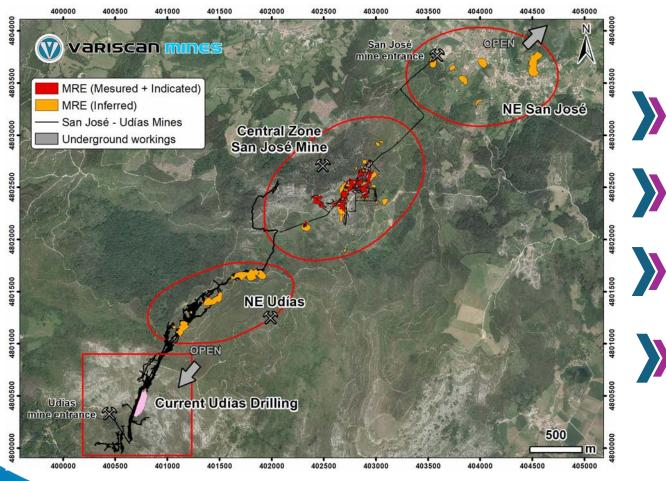
- Competent Person identified additional mineralization not currently included in the updated MRE; will form the basis of future targets for exploration drilling
- Targets located more than 50m from sample data in the MRE ore domains
- Highlights the presence of mineralisation, based on historical drilling, with lower confidence...
- targets assessed to have high potential

Note: Mineralized zones noted as outside the MRE shown in green, refer ASX announcement 6 April 2021





Upside potential: Current drilling at Udias Mine



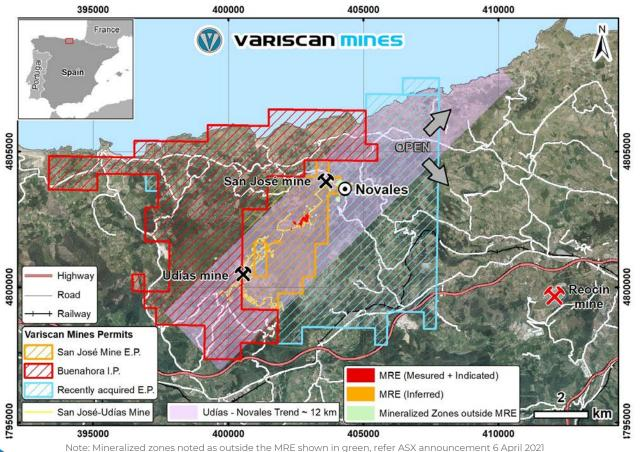


- Same elevation and style of mineralization at San Jose Mine
- Drilling is outside of published Mineral Resource Estimate
 - Further Mineral Resource Estimate update in 2025





Upside potential: wider licence areas



- Only 4.5km of 12km Novales Trend in Mineral Resource Estimate
- Trend remains open on strike and laterally
- Licence areas increased +70% during 2024 to +100km²
 - Historical drilling, workings & exploration indicate prospectivity





Investment Highlights: 4x Near Term, Value Drivers

DRILLING IN UDIAS MINE



- · Maiden drilling by Variscan underway
- Potential game changer; Udias Mine is an order of magnitude greater than San Jose Mine
- No mining since 1930
- or Judias Mine Historical drilling shows continuity & connectivity with San Jose
- Drill testing underground Face Sampling +40%Zn (1)
- Priority drill targets outside of existing MRE
 - * Game changer for scale *

MINERAL RESOURCE UPDATE



- MRE is one of the highest grade Zinc projects on ASX
- 3x growth in MRE tonnage in ~12 months
- 3.4Mt @ 7.61% Zn, 0.88.%Pb (2)
- Defined Measured + Indicated confidence categories at San Jose Mine → basis for Mine Re-Start Study
- Asturmine in Spain delivered updated Mineral Resource Estimate; significant zinc experience; retained by Glencore /KazZinc
 - * Undervalued high grade resource *

PORTFOLIO DEVELOPMENT



- Evaluation of new assets
- Irish assets under DD
- Apply for additional licences in northern Spain; 70% growth in last year
 - * Blue sky potential *

SAN JOSE MINE RE-START STUDY



- Enablers are in place for near-term Mine Re-Start
- Piran Mining in Australia mandated to conduct Mine Re Start Study; JORC Scoping Level report delivering production targets, economics and execution plan
- Updated Met test work being conducted by GSL in UK

* Moving towards production *



Mineral Resour

Mine Restation



Near Term plan & catalysts towards re-starting production







Investment Summary



LOCATION



UNLOCKING POTENTIAL



ENERGYTRANSITION



MANAGEMENT TEAM



RAPID ADVANCEMENT



ATTRACTIVE VALUE

- Proven zinc mining district
- Excellent access to infrastructure
- Resource upgrade highlights orebody quality
- · Enables Mine Re-Start Study for San Jose Mine
- Zinc designated critical metal
- Demand increase from climate technologies & renewables
- Proven track record of project development, financing operational experience & successful financial exits
- · Resource upgrade completed on time
- Strategy devised for re-starting zinc production at San Jose Mine
- Project appears to be very robust
- Very inexpensive EV / Resource
- Undervalued de-risked zinc development opportunity







Appendix 1 – Data sources for grades of ASX listed zinc projects

| Resource Category | | | | | | | | | | | | |
|----------------------------|--------|-----------------|-----------------------|------------|----------------|------------|----------------|------------|----------------|------------|----------------|--|
| Company | Market | Deposit | Exploratio n Stage | Measured | | Indicated | | Inferred | | Total | | Source |
| | | | | Tonnes | Grade (Zn%) | Tonnes | Grade (Zn%) | Tonnes | Grade (Zn%) | Tonnes | Grade (Zn%) | |
| Polymetals | ASX | Endeavor | MRS | 4,400,000 | 8.3 | 8,800,000 | 7.9 | 3,100,000 | 7.7 | 16,300,000 | 8.0 | https://pol.live.irmau.com/pdf/8fd0dbcf-575b-4c2b-aeab-8f6b527cc36a/Endeavor-Silver-Lead-Zinc-Mine-Restart-Study-completed.pdf |
| Variscan Mines | ASX | San Jose | Resource | 480,254 | 9.2 | 641,881 | 8.7 | 2,256,445 | 7.0 | 3,378,580 | 7.6 | https://cdn-api.markitdigital.com/apiman-gateway/ASX/asx-research/1.0/file/2924-02891909-6A1242402 |
| Altamin | ASX | Gorno | SS | - | - | 5,660,000 | 6.6 | 2,130,000 | 7.2 | 7,790,000 | 6.8 | https://wcsecure.weblink.com.au/pdf/AZI/02451883.pdf |
| Develop Global Ltd | ASX | Sulphur Springs | DFS | - | - | 12,398,000 | 5.6 | 1,401,000 | 6.4 | 13,799,000 | 5.7 | https://wcsecure.weblink.com.au/pdf/DVP/02681240.pdf |
| Tartana Minerals Limited | ASX | Queen Grade | Resource | - | - | - | - | 734,000 | 5.3 | 734,000 | 5.3 | https://www.r3dresources.com.au/pdf/2f3c9931-a442-4d36-bcf1-371cf8904328/Maiden-Queen-Grade-Zinc-Resource.pdf |
| Terramin | ASX | Tala Hamza | DFS | - | - | 44,200,000 | 5.5 | 8,900,000 | 4.0 | 53,100,000 | 5.3 | https://static1.squarespace.com/static/637d667ba746ad764c544b1a/t/63db07b7eb459261596343da/1675298770919/180829+ASX+Release+Tala+Hamza+DFS.pdf |
| Develop Global Ltd | ASX | Woodlawn | MP | 1,293,000 | 5.2 | 68,330,000 | 4.7 | 3,135,000 | 8.5 | 72,758,000 | 4.9 | https://wcsecure.weblink.com.au/pdf/DVP/02787687.pdf |
| Ironbark Zinc | ASX | Citronen | BFS | 34,286,284 | 4.4 | 28,368,103 | 5.3 | 22,047,974 | 4.6 | 84,702,361 | 4.7 | https://ironbark.gl/wp-content/uploads/2021/07/20210719-CITRONEN-BFS-ANNOUNCEMENT-ASX-1.pdf |
| Coolabah Metals | ASX | Pinnacles | CAM | 168,000 | 4.2 | 847,000 | 4.7 | 4,956,000 | 4.7 | 5,971,000 | 4.7 | https://img1.wsimg.com/blobby/go/2aa6b717-791b-41dd-91fd-c7e96f8df9fd/downloads/2024%2009%2017%20-%20MATERIAL%20TRANSACTION%20-%20CBH%20to%20Acq.pdf?ver=1731457429236 |
| American West Metals | ASX | West Desert | Resource | - | - | 27,349,163 | 3.8 | 6,318,875 | 4.0 | 33,668,038 | 3.8 | https://americanwestmetals.com/wp-content/uploads/2024/04/238MillionOuncesofIndiumDefinedatWestDesert.pdf |
| Critical Resources Limited | ASX | Halls Peak | Resource | - | - | - | - | 840,000 | 3.7 | 840,000 | 3.7 | https://wcsecure.weblink.com.au/pdf/CRR/02681839.pdf |
| Alicanto Minerals | ASX | Sala | Resource | - | - | - | - | 9,700,000 | 3.2 | 9,700,000 | 3.2 | https://wcsecure.weblink.com.au/pdf/AQI/02541518.pdf |
| Rumble Resources | ASX | Earaheedy | Resource | - | - | - | - | 94,000,000 | 2.4 | 94,000,000 | 2.4 | https://app.sharelinktechnologies.com/announcement/asx/4dfc0e25308ba7fb6d8cd8b9ff992193 |

<u>Abbreviations</u>

- MRS Mining Restart Study
- · Resource MRE published
- SS Scoping Study
- DFS Definitive Feasibility Study
- MP Mine Plan published
- CAM Care and Maintenance





Appendix 2 – Data sources Enterprise Value Per Attributable tonne Contained Zinc: VAR vs. ASX Companies

| Company | Market | Market Cap (AUD) (I | Net Cash, Debt) (AUI | / EV D) (AUD) | Project Ownership | Deposit | Exploration Stag | e Tonnes (t) | Grade Zn (%) | Contained Metal Zn (t) | EV per attributable tonne Zn (AUD/t) | Source |
|-----------------------------------|------------|------------------------|-------------------------|------------------|----------------------|--------------------------------|------------------|--------------------------|-----------------|------------------------------|---|---|
| Critical Resources Limited | ASX | 14.6 | 2.2 | 12.4 | 100% | Halls Peak | Resource | 840,000 | 3.7 | 31,080 | 399.2 | https://wcsecure.weblink.com.au/pdf/CRR/02681839.pdf |
| Tartana Minerals Limited Terramin | ASX ASX | 8.2 196.8 | -1.6 -36.7 | 9.8 233.6 | 100% | Queen Grade Tala Hamza | Resource DFS | 734,000 53,100,000 | 5.3 | 38,900 2,790,000 | 252.0 170.8 | https://www.r3dresources.com.au/pdf/2f3c9931-a442-4d36-bcf1-371cf8904328/Maiden-Queen-Grade-Zinc-Resource.pdf https://static1.squarespace.com/static/637d667ba746ad764c544b1a/t/63db07b7eb459261596343da/1675298770919/180829+ASX+Release+Tala+Hamza +DFS.pdf |
| Develop Global Ltd | ASX | 654.6 | -14.4 | 668.9 | 100% | Sulphur Springs Woodlawn | DFS MP | 13,799,000 72,758,000 | 5.7 4.9 | 783,952 3,545,221 | 154.5 | https://wcsecure.weblink.com.au/pdf/DVP/02681240.pdf https://wcsecure.weblink.com.au/pdf/DVP/02787687.pdf |
| Polymetals | ASX | 193.9 | 1.9 | 192.0 | 100% | Endeavor | MRS | 16,300,000 | 8.0 | 1,299,100 | 147.8 | https://pol.live.irmau.com/pdf/8fd0dbcf-575b-4c2b-aeab-8f6b527cc36a/Endeavor-Silver-Lead-Zinc-Mine-Restart-Study-completed.pdf |
| Alicanto Minerals | ASX | 28.4 | 1.8 | 26.6 | 100% | Sala | Resource | 9,700,000 | 3.2 | 311,300 | 85.5 | https://wcsecure.weblink.com.au/pdf/AQI/02541518.pdf |
| Variscan Mines | ASX | 6.6 | 0.2 | 6.4 | 100% | San Jose | Resource | 3,378,580 | 7.6 | 257,141 | 25.0 | https://cdn-api.markitdigital.com/apiman-gateway/ASX/asx-research/1.0/file/2924-02891909-6A1242402 |
| Altamin | ASX | 13.8 | 0.7 | 13.1 | 100% | Gorno | SS | 7,790,000 | 6.8 | 528,000 | 24.8 | https://wcsecure.weblink.com.au/pdf/AZI/02451883.pdf |
| Rumble Resources | ASX | 40.7 | 1.6 | 39.0 | 75% | Earaheedy | Resource | 94,000,000 | 2.4 | 2,256,000 | 23.1 | https://app.sharelinktechnologies.com/announcement/asx/4dfc0e25308ba7fb6d8cd8b9ff992193 |
| American West Metals | ASX | 34.5 | 5.1 | 29.4 | 100% | West Desert | Resource | 33,668,038 | 3.8 | 1,290,904 | 22.8 | https://american west metals.com/wp-content/uploads/2024/04/238 Million Ounces of Indium Defined at West Desert.pdf |
| Ironbark Zinc | ASX | 8.8 | 0.4 | 8.4 | 100% | Citronen | BFS | 84,702,361 | 4.7 | 4,001,574 | 2.1 | https://ironbark.gl/wp-content/uploads/2021/07/20210719-CITRONEN-BFS-ANNOUNCEMENT-ASX-1.pdf |

Market Cap and Net Cash as at 11.12.2024 09.15 GMT

Abbreviations

- MRS Mining Restart Study
- Resource MRE published
- SS Scoping Study
- DFS Definitive Feasibility Study
- MP Mine Plan published
- CAM Care and Maintenance







Spain's next high-grade zinc mine

For more information, please contact:

Stewart Dickson

Managing Director & CEO

+44 7799694195

+61 8 93169100

stewart.dickson@variscan.com.au

Investor Relations

The Capital Network

Julia Maguire

+61 2 8999 3699

julia@thecapitalnetwork.com.au

www.variscan.com.au