ASX Announcement ASX: AAR 18 FEBRUARY 2025



RIU Explorers Conference Presentation

Astral Resources NL (ASX: AAR) (Astral or the Company) is pleased to advise shareholders and investors that its Managing Director, Marc Ducler will present at the RIU Explorers Conference in Perth today, Tuesday 18th February 2025.

Shareholders, investors, brokers, fund managers and media are welcome to register to attend the Conference either in-person or virtually:

In-Person Event – Rydges Esplanade Hotel, Fremantle Investors and shareholders who are interested in attending this event can register by clicking https://www.riuexplorersconference.com.au/delegates

Event Livestream - Virtual:

To watch the conference livestream, please register here: <u>https://marketech.com.au/conferences/</u>

It is recommended that online investors pre-register prior to the commencement of the presentation.

A copy of the Company's presentation to be delivered at the conference is attached.

This announcement has been approved for release by the Managing Director.

For further information:

Investors: Marc Ducler Managing Director Astral Resources +61 8 9382 8822 Media: Nicholas Read Read Corporate +61 419 929 046

Building Kalgoorlie's next 100kozpa gold producer

ASTRAL

RESOURCES

astralresources.com.au

RIU Explorers | February 2025 Marc Ducler, Managing Director



Disclaimer

The information contained in this presentation is for informational purposes only and does not constitute an offer to issue, or arrange to issue, securities or other financial products. The information contained in this presentation is not investment or financial product advice and is not intended to be used as the basis for making an investment decision. The presentation has been prepared without taking into account the investment objectives, financial situation or particular needs of any particular person. Before making an investment decision, you should consider, with or without the assistance of a financial adviser, whether an investment is appropriate in light of your particular Investment Needs, Objectives and Financial Circumstances. No representation or warranty, express or implied, is made as to the fairness, accuracy, completeness or correctness of the information, opinions and conclusions contained in this presentation. To the maximum extent permitted by law, none of Astral Resources NL, their directors, employees or agents, nor any other person accepts any liability, including, without limitation, any liability arising out of fault of negligence, for any loss arising from the use of the information contained in this presentation. In particular, no representation or warranty, express or implied is given as to the accuracy, completeness or correctness, likelihood of achievement or reasonableness or any forecasts, prospects or returns contained in this presentation nor is any obligation assumed to update such information. Such forecasts, prospects or returns are by their nature subject to significant uncertainties and contingencies.

Compliance Statement

The information in this presentation that relates to Estimation and Reporting of Mineral Resources for the Mandilla Gold Project is based on information compiled by Mr Michael Job, who is a Fellow of the Australasian Institute of Mining and Metallurgy (FAusIMM). Mr Job is an independent consultant employed by Cube Consulting. Mr Job has sufficient experience that is relevant to the style of mineralisation and type of deposit under consideration and to the activity which he is undertaking to qualify as a Competent Person as defined in the 2012 Edition of the Australasian Code for Reporting of Exploration Results, Mineral Resources and Ore Reserves. Mr Job consents to the inclusion in this presentation of the matters based on the information in the form and context in which it appears.

The information in this announcement that relates to Estimation and Reporting of Mineral Resources for the Feysville Gold Project is based on information compiled by Mr Michael Job, who is a Fellow of the Australasian Institute of Mining and Metallurgy (FAusIMM). Mr Job is an independent consultant employed by Cube Consulting. Mr Job has sufficient experience that is relevant to the style of mineralisation and type of deposit under consideration and to the activity which he is undertaking to qualify as a Competent Person as defined in the 2012 Edition of the Australasian Code for Reporting of Exploration Results, Mineral Resources and Ore Reserves. Mr Job consents to the inclusion in this Quarterly Report of the matters based on the information in the form and context in which it appears.

The information in this presentation that relates to exploration targets and exploration results is based on information compiled by Ms Julie Reid, who is a full-time employee of Astral Resources NL. Ms Reid is a Competent Person and a Member of The Australasian Institute of Mining and Metallurgy. Ms Reid has sufficient experience that is relevant to the style of mineralisation and type of deposit under consideration and to the activity being undertaken to qualify as a Competent Person as defined in the 2012 Edition of the 'Australasian Code for Reporting of Exploration Results, Mineral Resources and Ore Reserves. Ms Reid consents to the inclusion in this presentation of the material based on this information, in the form and context in which it appears.

The information in this presentation that relates to metallurgical test work for the Mandilla Gold Project is based on, and fairly represents, information and supporting documentation compiled by Mr Marc Ducler, who is a full-time employee of Astral Resources NL. Mr Ducler is a Competent Person and a Member of The Australasian Institute of Mining and Metallurgy. The information that relates to processing and metallurgy is based on work conducted by ALS Metallurgy Pty Ltd (ALS Metallurgy) on diamond drilling samples collected under the direction of Mr Ducler and fairly represents the information compiled by him from the completed ALS Metallurgy testwork. Mr Ducler has sufficient experience that is relevant to the style of mineralisation and type of deposit under consideration and to the activity being undertaken to qualify as a Competent Person as defined in the 2012 Edition of the 'Australasian Code for Reporting of Exploration Results, Mineral Resources and Ore Reserves. Mr Ducler consents to the inclusion in this presentation of the material based on this information, in the form and context in which it appears.

Previously Reported Results

There is information in this presentation relating to exploration results which were previously announced on 16 July 2009, 31 January 2017, 14 February 2018, 23 April 2018, 15 May 2018, 15 August 2018, 26 March 2019, 8 April 2019, 16 July 2019, 19 June 2020, 11 August 2020, 15 September 2020, 17 February 2021, 26 March 2021, 20 April 2021, 20 May 2021, 29 July 2021, 26 August 2021, 27 September 2021, 6 October 2021, 3 November 2021, 15 December 2021, 22 February 2022, 3 May 2022, 6 June 2022, 5 July 2022, 13 July 2022, 10 August 2022, 23 August 2022, 21 September 2022, 13 October 2022, 3 November 2022, 30 November 2022, 15 March 2023, 12 April 2023, 24 April 2023, 16 May 2023, 14 June 2023, 3 July 2023, 20 July 2023, 30 August 2023, 18 September 2023, 8 November 2023, 22 November 2023, 21 December 2023, 18 January 2024, 30 January 2024, 28 February 2024, 6 March 2024, 4 April 2024, 4 June 2024, 11 July 2024, 25 July 2024, 2 August 2024, 19 August 2024, 17 September 2024, 9 October 2024, 23 October 2024, 1 November 2024, 12 November 2024, 17 December 2024, 20 January 2025 and 28 January 2025. Other than as disclosed in those announcements, the Company confirms that it is not aware of any new information or data that materially affects the information included in the original market announcements.

The information in this presentation relating to the Company's Scoping Study are extracted from the Company's announcement on 21 September 2023 titled "Mandilla Gold Project – Kalgoorlie, WA. Positive Scoping Study". All material assumptions and technical parameters underpinning the Company's Scoping Study results referred to in this presentation continue to apply and have not materially changed. The Company confirms that the form and context in which the Competent Person's findings are presented have not been materially modified from the original market announcements.

Moving to Development in a Tier-1 Location

- Mandilla Scoping Study delivered a large scale, long-life mine development with robust financials from conservative cost assumptions.
- At \$2,750/oz gold price
 - ✓ 100kozpa of gold production¹
 - ✓ Pre-tax NPV₈ of \$442M
 - ✓ Pre-tax free cashflow of \$740M
 - ✓ Payback of ~9 months

PFS due June Quarter 2025

Shallow, high-quality resource base with 1.27Moz at Mandilla and 196koz at Feysville

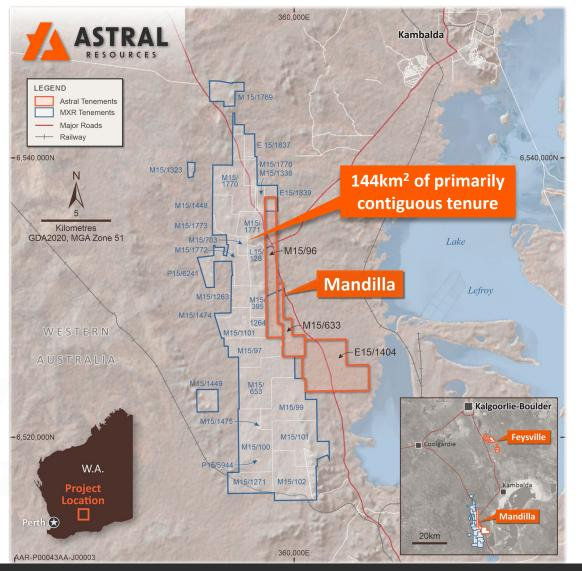


Strong history of exploration growth drilling is ongoing and will continue to expand project scale





Astral Resources and Maximus Resources Merger





Merger represents a compelling premium to Maximus' undisturbed share price:

- ✓ 61% premium to 24 December 2025
- ✓ 67% premium to 30-day VWAP
- ✓ 48% premium to 12-month high
- ✓ 175% premium to 12-month low
- Combined portfolio consolidates Mandilla with Maximus' adjacent tenements, allowing for more flexible future development of existing Mandilla gold resources and a clear development pathway for potential future deposits from regional exploration
- The combined group will have a strong balance sheet with ~ \$25.2M in cash and no near-term capital raising requirements



Astral currently controls ~ 46% of Maximus shares on issue



Scoping Study Highlights – Long-Life, Profitable Mine

+100kozpa production profile

1.3g/t average for 7.4yrs Long mine life

7.8 yrs mining, 10.4 yrs processing Profitable, high-margin (at A\$2,750/oz Au)

AISC A\$ 1,648/oz over LOM Funding quantum in reach

2.5Mtpa plant and NPI A\$123M Pre-production A\$68.4M Robust Financials (post Capex/Pre-tax at A\$2,750/oz Au)

NPV₈ \$442M FCF \$740M Payback 9 months Simple and conventional

Conventional D&B, load & haul open pit S/R 5.8* Simple processing Excellent metallurgy +95% recovery

WA – Tier-1 location on the doorstep of Kalgoorlie

A mining region with a successful development history, granted mining leases, excellent infrastructure and 20 mins from Kambalda

PFS Advancing – On track for June Quarter 2025

- Approvals manager appointed multiple work streams underway to support lodgment of necessary applications in late 2025
- Process plant OPEX completed (currently tracking for less than 15% increase in OPEX compared to 2023 Scoping Study), process plant and NPI CAPEX expected to be finalised in the March Quarter 2025
- Power study in progress several power generation options under investigation

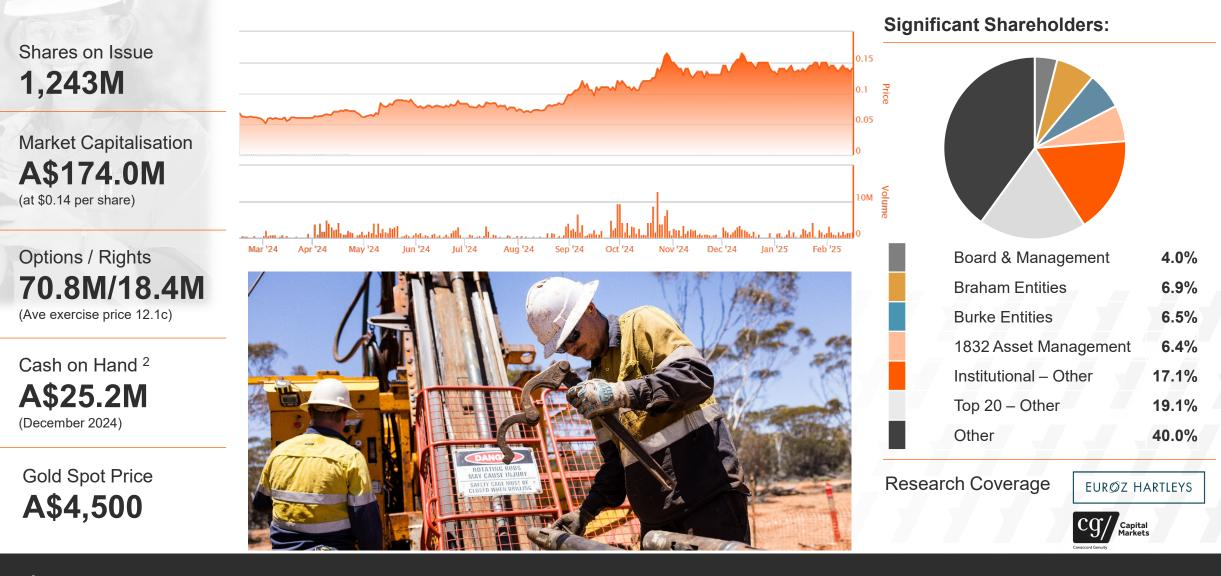


- Request for quotation (RFQ) have been issued to several mining contractors, three responses received thus far – early indications are that pricing will be in line with 2023 Scoping Study assumptions
- MRE update for Mandilla currently in progress
- Geotechnical drilling at Mandilla completed, Feysville currently underway
- Variability metallurgical test-work at Mandilla underway, preliminary test-work at Feysville also in progress

astralresources.com.au

Corporate Overview







1.47Moz in Mineral Resources and growing

July 2023 Mandilla MRE

From January 2020 to July 2023 – 1.27Moz added at an average discovery cost of A\$17 per oz.

October 2024 Feysville MRE

80,000oz added at a **discovery cost of A\$19 per oz.**

Demonstrating three shallow open pit opportunities at 1.3g/t Au with profitable strip ratios of 6:1

Deposit	Classification	Tonnes (Mt)	Grade (g/t Au)	Au Metal (koz)
	Indicated	17	1.1	573
Theia	Inferred	12	1.1	447
1 2 1 1 1 1	Total	29	1.1	1,021
22	Indicated	0.4	0.8	11
Iris	Inferred	4.0	0.8	103
1552/0	Total	4.4	0.8	115
	Indicated	0.6	1.6	29
Eos	Inferred	0.5	1.3	19
ALANT	Total	1.0	1.5	48
	Indicated	2.7	0.9	78
Hestia	Inferred	0.2	0.8	4
Cherry Part	Total	2.9	0.9	82
Albert	Indicated	1.9	1.1	68.1
Think Big	Inferred	0.5	1.2	17.1
and the	Total	2.4	1.1	85.2
	Indicated	1.1	1.5	52.4
Kamperman	Inferred	0.9	1.1	31.4
	Total	2.0	1.3	83.8
and and	Indicated	0.5	1.3	23.3
Rogan Josh	Inferred	0.1	1.0	4.1
	Total	0.7	1.3	27.4
Total		40	1.1	1,461



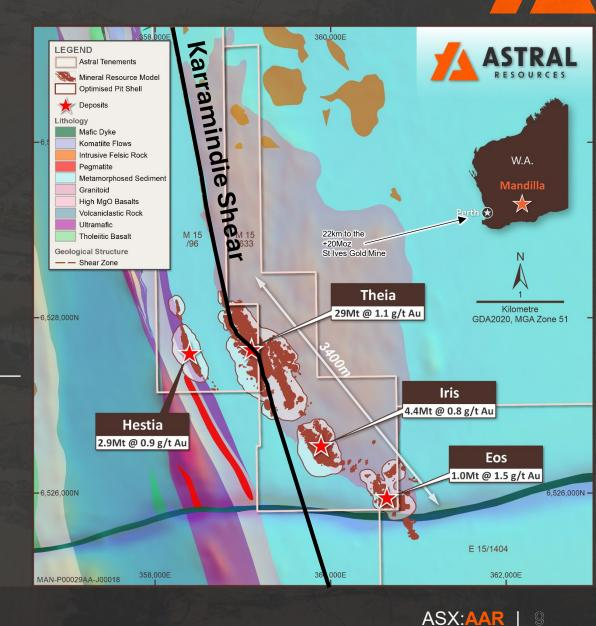
Flagship Mandilla Gold Project

Strategic land package in a premier gold mining jurisdiction, **70km south of Kalgoorlie** Total MRE has grown to **37Mt at 1.1g/t Au for 1.27Moz** of contained gold

Robust Scoping Study Outcome – producing 100koz pa for the first seven years and 845koz over the 11-year LOM

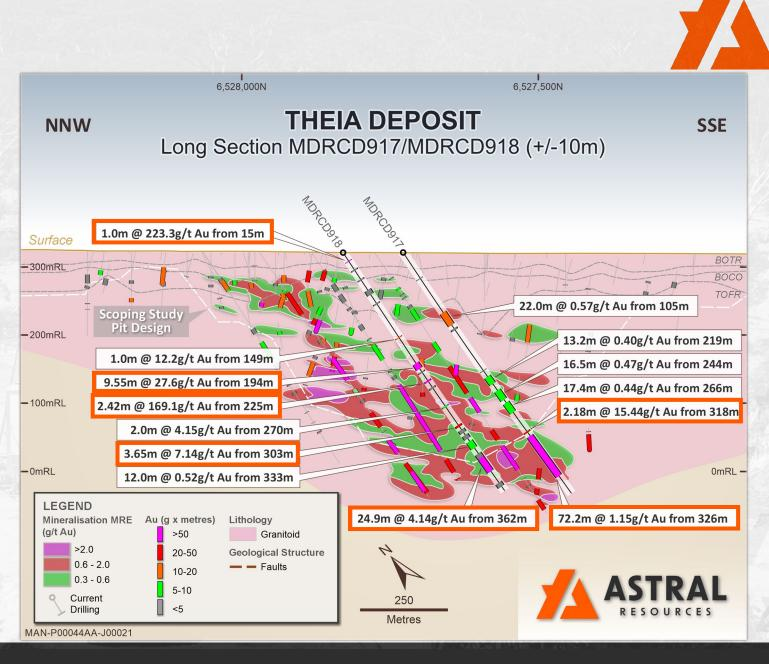
Theia deposit is the cornerstone

Represents 81% of the Mandilla MRE – 29Mt at 1.1g/t Au for 1.02Moz of contained gold in one large open pit A rare +1Moz undeveloped gold deposit in the WA Goldfields



Mandilla's Theia Deposit – 1Moz in a single large open pit

- Four-hole / 1,762m in-fill diamond drill program has been completed at Theia:
 - MDRCD917 154 gram-metres²
 - MDRCD918 1,079 gram-metres
 - MDRCD919A 172 gram-metres
 - MDRCD920A 199 gram-metres
- Averaged 401 gram-metres across the four holes.
- Demonstrated good correlation with July 2023 Resource model
- Expect the drill program to support the conversion of Inferred Resources into Indicated





Feysville – Icing on the Cake




- 14km south of Kalgoorlie potential to yield multiple 100koz scale deposits
- Current MRE: 5Mt at 1.2g/t Au for 196,000oz³ at Kamperman, Rogan Josh and Think Big
- Maiden MRE's announced for Kamperman and Rogan Josh (November 2024) – A\$19/oz discovery cost
- Recent reconnaissance drilling has identified a potential Kamperman analogue 1.5km to the NW – RC drilling will test this anomalism in the March Quarter
- Six line-kilometres of AC drilling currently underway testing regional structures

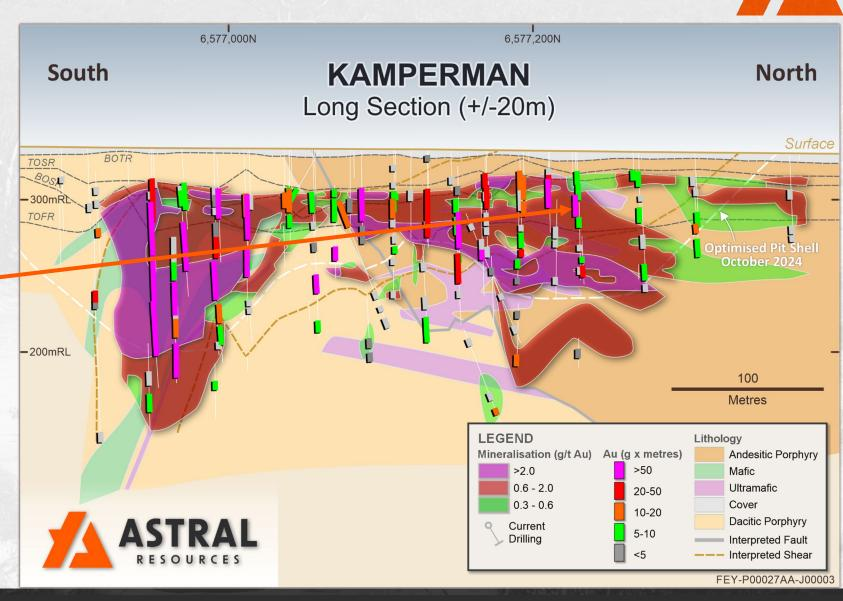
astralresources.com.au

³ Feysville JORC 2012 MRE includes; Indicated Mineral Resources of 3.5 Mt at 1.3g/t Au for 144koz and Inferred Mineral Resources of 1.5Mt at 1.1g/t Au for 53koz

Kamperman – High-grade gold



Hole FRC378 recently returned **1m at 419g/t Au** from 75m as part of a broader intercept of **25m at 24.3g/t Au** from 68m



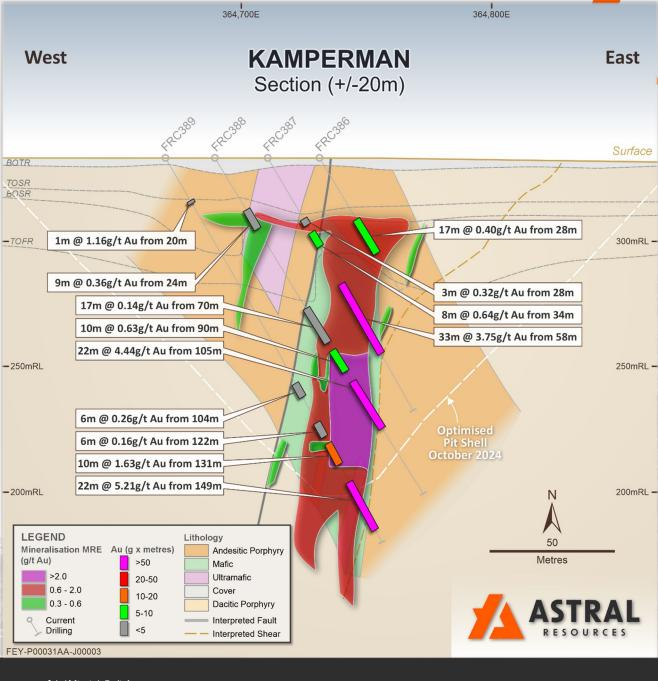
Kamperman – Continues to grow

Recent in-fill drilling on one section delivered:

- 33m at 3.75g/t Au from 58m including 3m at 14.8g/t Au from 75m in FRC387;
- 22m at 4.44g/t Au from 105m including 2m at 25.9g/t Au from 121m in FRC388; and
- 22m at 5.21g/t Au from 149m including 2m at 30.9g/t Au from 164m and 2m at 12.2g/t Au from 168m in FRC389

These new results are yet to be incorporated into the Kamperman MRE which currently stands at **2Mt at 1.3g/t Au for 83.8koz**

Three-hole diamond drill program recently completed with results pending



Kamperman JORC 2012 MRE includes; Indicated Mineral Resources of 1.1Mt at 1.5g/t Au for 52.4koz and Inferred Mineral Resources of 0.9Mt at 1.1g/t Au for 31.4koz

ASX:AAR | 13



Why invest with Astral?



Strong balance sheet, funded through to FID and with a share register that can fund development and ongoing exploration



Tier 1 location, in the heart of Kalgoorlie Goldfields, infrastructure rich, strong community support

Compelling financial metrics, simple bulkscale mining and processing, conservative revenue and cost assumptions

Exploration upside at both Mandilla and Feysville



Experienced board, experienced management, with the right skills to advance Mandilla into development

Astral is the only ASX junior with a project of this scale in the Kalgoorlie/Kambalda region



Well funded with strong share register Located in the heart of the Goldfields Robust positive Scoping Study 1.5Moz Resource base and growing Theia – 1Moz in a single pit Significant growth potential

PFS scheduled June Quarter 2025





Appendix 1 – Consolidated Mineral Resources

Mineral Resource Estimate for the Mandilla Gold Project (Cut-off Grade >0.39 g/t Au)4

Classification	Tonnes (Mt)	Gold (g/t)	Ounces (koz)
Indicated	21	1.1	694
Inferred	17	1.1	571
Total	37	1.1	1,265

Mineral Resource Estimate for the Feysville Gold Project (Cut-off Grade >0.39 g/t Au)5

Classification	Tonnes (Mt)	Gold (g/t)	Ounces (koz)
Indicated	4	1.3	144
Inferred	1	1.1	53
Total	5	1.2	196

Astral Resources Combined Group Mineral Resource Estimate

Classification	Tonnes (Mt)	Gold (g/t)	Ounces (koz)
Indicated	25	1.1	838
Inferred	18	1.1	624
Total	42	1.1	1,461

The preceding statement of Mineral Resources conforms to the Australasian Code for Reporting of Exploration Results, Mineral Resources and Ore Reserves (JORC Code) 2012 Edition. All tonnages reported are dry metric tonnes. Minor discrepancies may occur due to rounding to appropriate significant figures.

The Mineral Resources for Mandilla and Feysville are reported at a cut-off grade of 0.39 g/t Au lower cut-off and is constrained within pit shells derived using a gold price of AUD\$2,500 per ounce.





Appendix 2 – Mandilla Scoping Study

Key Physicals Assumptions	UOM	Input
Mining Duration	Years	7.8
Processing Duration	Years	10.8
Waste Mined	kt	160,520
Mineral Resource Mined	kt	26,476
Plant Throughput	ktpa	2,500
Mine Production Target		
Material Mined	kt	26,476
Au Grade	g/t	1.04
Au Ounces Contained	koz	883
Processing Physicals		
Material Processed	kt	26,476
Au Grade	g/t	1.04
Ounces Contained	koz	883
Ounces Recovered	koz	845

		Scoping Study		
Gold Price	AUD/oz	2750	3000	3500
NPV Pre-Finance, Pre-tax	AUD m	442	579	854
Pretax IRR	%	73%	92%	103%
Payback	Years	0.75	0.67	0.5
Annual EBITDA	AUD m	88.8	107.9	146.3
LOM EBITDA	AUD m	954	1,160	1,573
Free Cashflow	AUD m	740	946	1,358
	!			

Key Financial Assumptions		
Gold Price Assumed	A\$/oz	2,750
Discount Rate	%	8.00
Key Project Metrics		
Payable Metal	Koz	845
Gold Revenue	A\$M	2,325
Mining Costs – Total	A\$M	877
Mining Costs – Pre-Production (capitalised)	A\$M	(59)
Mining Costs	A\$M	818
Processing (including Maintenance, Transport, Insurance & Refining)	A\$M	461
General and Administrative Costs	A\$M	34
Royalty (2.5% of gold revenue)	A\$M	58
Project EBITDA	A\$M	954
Depreciation and Amortisation	A\$M	234
Net Profit Before Tax (NPBT)	A\$M	720
Capital		
Pre-Production Capital Expenditure	A\$M	123
Pre-Production Costs - Mining/General & Administrative	A\$M	68
Sustaining Capital	A\$M	23
LOM Capital	A\$M	214
Project Returns		
Project Free Cash Flow (undiscounted and pre-tax)	A\$M	740
Project NPV _{8%} (unleveraged and pre-tax)	A\$M	442
Project IRR (unleveraged, pre-tax, calculated on annual basis)	%	73%
Payback Period (unleveraged and post-tax) ¹	Years	0.75
Capital Intensity ²	A\$/oz p.a.	1,899
NPV (unleveraged and pre-tax)/Pre-production Capital	ratio	2.3



Contact Us

Suite 2, 6 Lyall St, South Perth, WA, 6151 T: +61 8 9382 8822 E: info@astralresources.com.au

ASX:AAR

astralresources.com.au