



Unlocking the Potential of One of Australia's Highest Grade Gold Projects

August 2017
Diggers & Dealers
Marc Ducler – Managing Director

Disclaimer



- The purpose of this presentation is to provide general information about Egan Street Resources Limited (EganStreet or the Company) and it is presented for informational purposes only. It is not recommended that any person makes any investment decision in relation to the Company based solely on this presentation.
- This presentation does not necessarily contain all information which may be material to the making of a decision in relation to the Company. Any investor should make its own independent assessment and determination as to the Company's prospects prior to making any investment decision, and should not rely on the information in this presentation for that purpose.
- This presentation does not involve or imply a recommendation or a statement of opinion in respect of whether to buy, sell or hold securities in the Company. The securities issued by the Company are considered speculative and there is no guarantee that they will make a return on the capital invested, that dividends will be paid on the shares or that there will be an increase in the value of the shares in the future.
- This presentation contains certain statements which may constitute "forward-looking statements". Such statements are only predictions and are subject to inherent risks and uncertainties which could cause actual values, results, performance or achievements to differ materially from those expressed, implied or projected in any forward-looking statements. Given these uncertainties, recipients are cautioned not to place reliance on forward-looking statements. Past performance of the Company or its shares cannot be relied on as a guide to future performance. No representation or warranty, express or implied, is made by the Company that the matters stated in this presentation will be achieved or prove to be correct. Recipients of this presentation must make their own investigations and inquiries regarding all assumptions, risks, uncertainties and contingencies which may affect the future operations of the Company or the Company's securities.
- The provision of this presentation is not, and should not be considered as, the provision of financial or investment advice and the Company does not purport to give such advice. No account has been taken of the objectives, financial situation or needs of any recipient of this document. Recipients of this document should carefully consider whether the securities issued by the Company are an appropriate investment for them in light of their personal circumstances, including their financial and taxation position.
- This presentation is presented for informational purposes only. It is not intended to be, and is not, a prospectus, product disclosure statement, offering memorandum or private placement memorandum for the purpose of Chapter 6D of the Corporations Act 2001.
- The directors of the Company have no reason to believe the information incorporated in this presentation is other than reliable or complete. However they have not sought independently to verify all such information and therefore no representation or warranty, express or implied, is made as to the fairness, accuracy, completeness or correctness of the information, opinions and conclusions contained in this presentation and the Company accepts no responsibility to update any person regarding any inaccuracy, omission or change in information in this presentation or any other information made available to a person nor any obligation to furnish the person with any further information. To the maximum extent permitted by law, neither the Company, its related corporations, directors, employees, agents or advisers, nor any other person, accepts any liability, including, without limitation, any liability arising from fault, negligence or negligent misstatement, for any loss arising from the use of this presentation, its contents, or for any omissions from this presentation, or otherwise arising in connection with it.
- The Company accepts no responsibility to update any person regarding any inaccuracy, omission or change in information in this presentation or any other information made available to a person nor any obligation to furnish the person with any further information.
- The information in this presentation that relates to the estimation and reporting of the maiden Rothsay Mineral Resource is extracted from the Independent Geologists Report included in the Prospectus lodged on 28 July 2016 which is available to view at www.eganstreetresources.com.au / www.asx.com.au .

Competent Person Statements

- The information in this presentation that relates to exploration results for the Rothsay Gold Project is extracted from:
 - ▶ the ASX announcement dated 8 August 2017, "New High-Grade Discoveries Expand Scale and Potential" which is available from www.eganstreetresources.com.au / www.asx.com.au and
 - ▶ the ASX announcement dated 11 July 2017, "Near-mine Targets highlight the Growth Potential at Rothsay" which is available from www.eganstreetresources.com.au / www.asx.com.au and
 - by the ASX announcement dated 6 February 2017, "Drilling Confirms More High Grade Gold Intersections" which is available from www.eganstreetresources.com.au / www.asx.com.au and
 - ▶ the Prospectus lodged on 28 July 2016, which is available to view at www.eganstreetresources.com.au and www.asx.com.au

The Company confirms that it is not aware of any new information or data that materially affects the information included in the announcements referred to above or the Prospectus. The Company confirms that the form and context in which the Competent Person's findings are presented have not been materially modified from the announcements referred to above or the Prospectus.

- The information in this presentation that relates to the estimation and reporting of the upgraded Rothsay Mineral Resource is extracted from the ASX announcement dated 14 March 2017, "27% Increase in High-Grade Indicated Resource at Rothsay" which is available to view at www.eganstreetresources.com.au / www.asx.com.au . The Company confirms that it is not aware of any new information or data that materially affects the information included in the announcement dated 14 March 2017 and that all material assumptions and technical parameters underpinning the upgraded Mineral Resource estimate in the announcement dated 14 March 2017 continue to apply and have not materially changed. The Company confirms that the form and context in which the Competent Person's findings are presented have not been materially modified from the announcement dated 14 March 2017.
- Information in relation to the Rothsay Gold Project Scoping Study and Pre-Feasibility Study including production targets and financial information, included in this report is extracted from the ASX Announcements dated 23 December 2016 and 16 May 2017 (see ASX Announcement 23 December 2016, "Rothsay Scoping Study Revised" and ASX Announcement 16 May 2017, "Rothsay PFS Confirms Potential New High-Grade Gold Project"), www.eganstreetresources.com.au and www.asx.com.au).

 The Company confirms that all material assumptions underpinning the production targets and financial information set out in the announcements released on 23 December 2016 and 16 May 2017 continue to apply and have not materially changed.

A New High-Grade Australian Story







- ► **A\$6m IPO** at 20c September 2016
- Developing the 100%-owned Rothsay Gold Project
- ► Located on granted Mining Leases, ~300km NE of Perth
- Rich history of high-grade gold production
- ► High-grade resource **701kt at 11.6g/t Au for 262koz**¹
- May 2017 PFS demonstrates low-cost pathway to near-term production:
 - ► A\$21.7m CAPEX to produce 200koz at AISC of A\$1,020/oz² and generating \$82m in free cash³
- Definitive Feasibility Study targeted for Q1, 2018
- Outstanding near-mine and regional exploration upside +14km of prospective strike, largely untested

¹ Refer to ASX Announcement – 14 March 2017 'Resource Upgrade' (Indicated 399kt at 11.9g/t for 152oz and Inferred 303kt at 11.3g/t for 110oz)

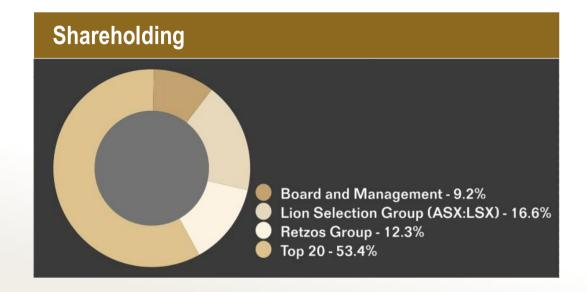
² ASIC = C1 Cash Cost (site based mining, processing & site services operating costs + administration costs) + royalties + sustaining capital costs

³ For full details in relation to the Rothsay Gold Project Pre-Feasibility Study, including major assumptions, refer to ASX announcement dated 16 May 2017 titled "Rothsay PFS Confirms Potential New High-Grade Gold Project"

Corporate Overview



Capital Structure					
Shares on Issue		Market Capitalisation			
64.6m		A\$15.5m (@ 24cps)			
Options		Cash	Debt		
Listed (EGAO): 25c exercise	Unlisted	A\$2.77m	Nil		
48.1m	11.9m	ΑΨΖ.ΤΤΙΙΙ	INII		



Board and Management

 Barry Sullivan
 Non-Executive Chairman Mining Engineer

 Marc Ducler
 Managing Director Metallurgist, BSc Metallurgy (WASM)

 Lindsay Franker
 Executive Director Mining Engineer, BEng Mining (WASM) MAuslMM

 Hedley Widdup
 Non-Executive Director Geologist / Commercial, BSc, Hons Geology

Simon Eley

Non-Executive Director

Corporate / Commercial

Julie Reid Geology Manager
Geologist, BSc Geology MAusIMM, MAIG

Highly experienced board and management; strong shareholder base including Lion Selection Group (ASX: LSX) as cornerstone investor

A Transformational 12 Months...



- Sept 2016 Successful listing on ASX A\$6m raised at IPO
- Dec 2016 Positive Scoping Study completed: Production Target of 101koz over 3.75 years⁴
- Oct-Apr 2017 Two diamond drilling campaigns completed
- March 2017 Mineral Resource upgraded to 262koz¹ @ 11.6 g/t Au
- ▶ May 2017 Pre-Feasibility Study completed: Production Target increased to 200koz over 5.5 years³
- July 2017 RC drilling programme completed
- Aug 2017 High-grade discoveries at Woodley's East & Woodley's Northern Extension
 - ▶ DFS underway and well advanced with Entech compiling...
 - Flora and Fauna studies completed
 - Metallurgical testing completed 96% recovery
 - Mine design & scheduling underway
 - Process Plant & Tailings design underway
 - ► Near-mine and regional exploration drilling contining....

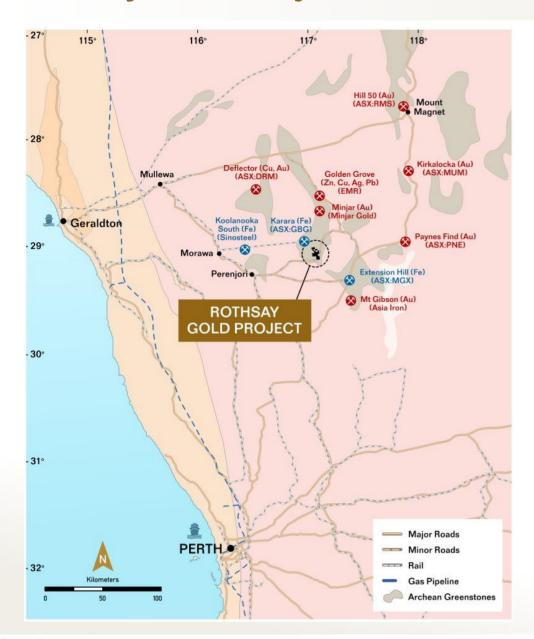


⁴ For full details in relation to the Rothsay Gold Project Scoping Study, including major assumptions, refer to ASX announcement dated 23 December 2016 titled "Rothsay Scoping Study Revised"

¹ Refer to ASX Announcement – 14 March 2017 'Resource Upgrade' (Indicated 399kt at 11.9g/t for 152oz and Inferred 303kt at 11.3g/t for 110oz)
3 For full details in relation to the Rothsay Gold Project Pre-Feasibility Study, including major assumptions, refer to ASX announcement dated 16 May 2017 titled "Rothsay PFS Confirms Potential New High-Grade Gold Project"

Rothsay Gold Project – Prime Location





- Located ~300km NE of Perth only 4 hours' drive
- Southern Murchison region a highly prospective and wellestablished mining district
- Major mining operations in the region include: Karara (iron ore), Golden Grove (base metals), Minjar (gold) and Extension Hill (iron ore)
- Access to infrastructure roads, rail, gas, airstrip, tailings dam and borefield
- Progressive / supportive shire (Perenjori)

A Tier-1 location in an established mining district with excellent infrastructure, services and a highly skilled workforce – all on the doorstep of Perth!

Rothsay Gold Project – "a sound low-grade proposition" at 45g/t Au⁶?



The Coolgardie Miner, Thursday, March 9 1899

Woodley's Reward

"...At the 130ft level a reef averaging 5ft in width, which assays 15dwt per ton, has been extensively developed. The reef has again been encountered at the 230ft, where it is 8ft in width... Tests show it to be worth about 30dwt per ton. The mine is undoubtedly a sound low-grade proposition..."

THE CRITIC, February 16, 1901.

Woodley's Reward Gold Mine, Yalgoo, W.A.

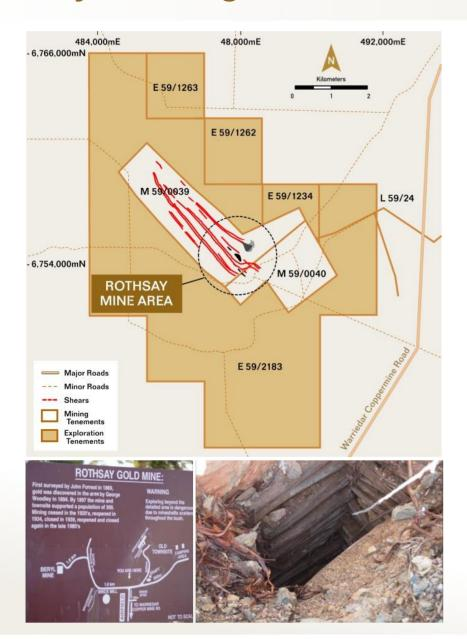
"Woodley's Reward, a British owned co. at Rothesay, Yalgoo, though a low grade mine, promises to be a considerable yielder if the reduction of the ore can be satisfactorily solved... Lode outcrops for a mile and a half... with the reef 4 ft. thick in the south end. and worth just over the half-ounce... No. 2 level at 265 ft. has opened up the body for 414 ft., with the face showing 6ft. of stone, and which it had averaged for the last 67ft., with assays over the ounce to the ton..."



⁶ 30dwt per ton is equivalent to 45.9g/t Au

Rothsay – Strong Position in a Rich Historical Goldfield

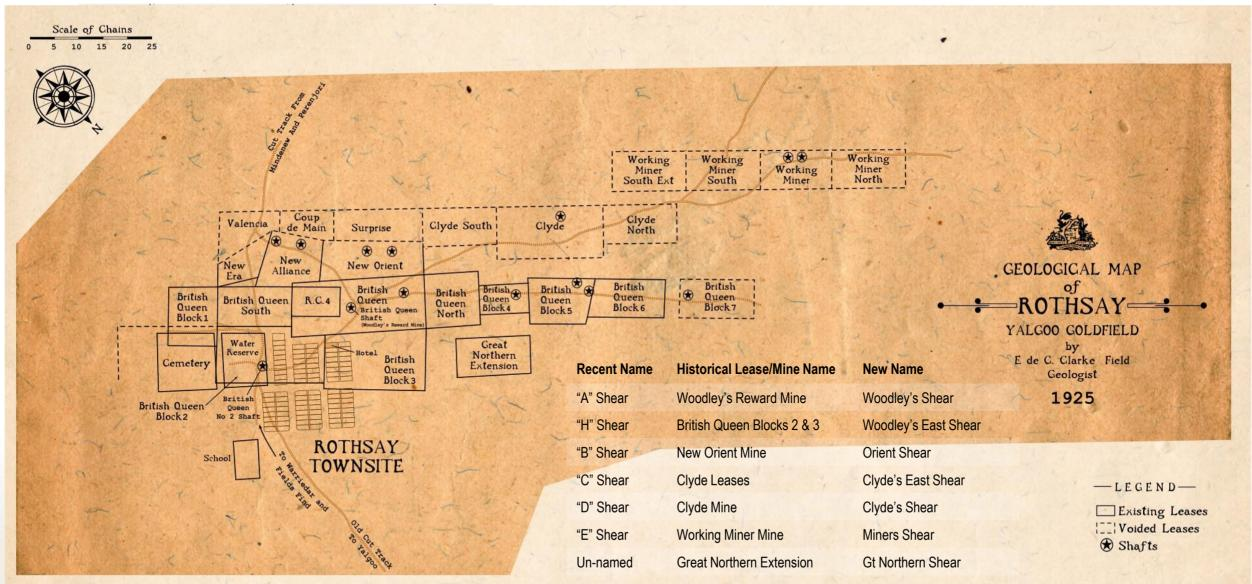




- Tenement portfolio covers an area of 59.3km² in a rich historical goldfield
- Gold first discovered in the region in 1894
- ~54,000oz of high-grade historical gold production from shallow open pits and small underground mines
- Thriving mining district from the late 1890's until the 1920's
- The project was last mined by the former leading mid-tier Australian gold miner Metana Minerals NL, which ceased production in May 1991 after the gold price fell below US\$360/oz
- Extensive underground development remains in place

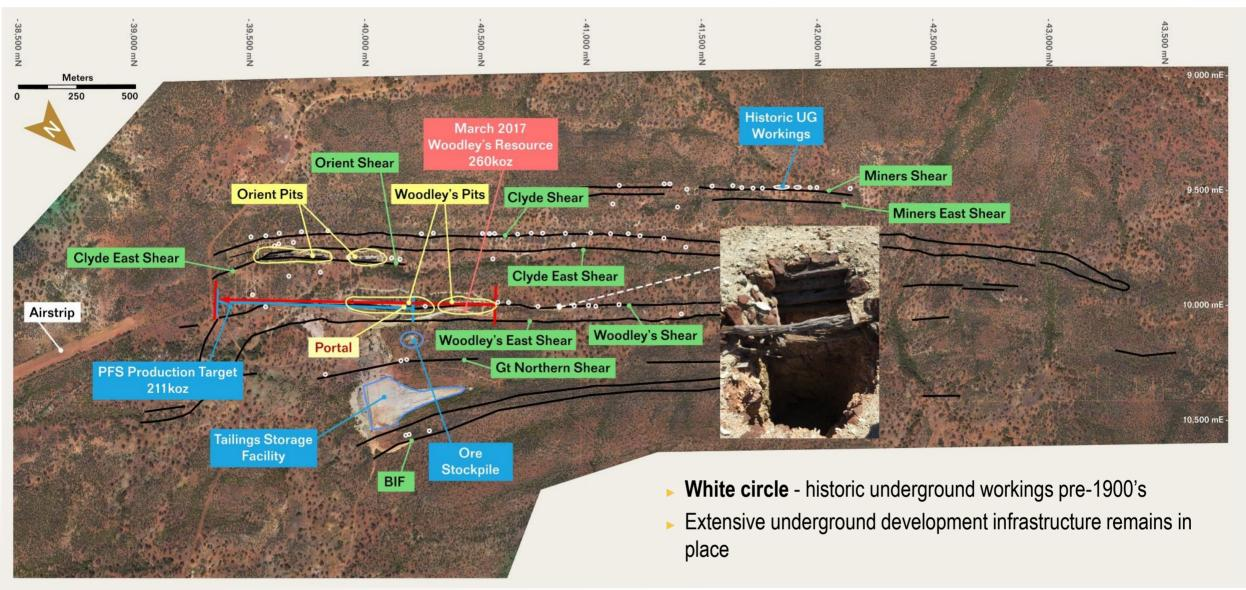
Shears Take on Historical Names





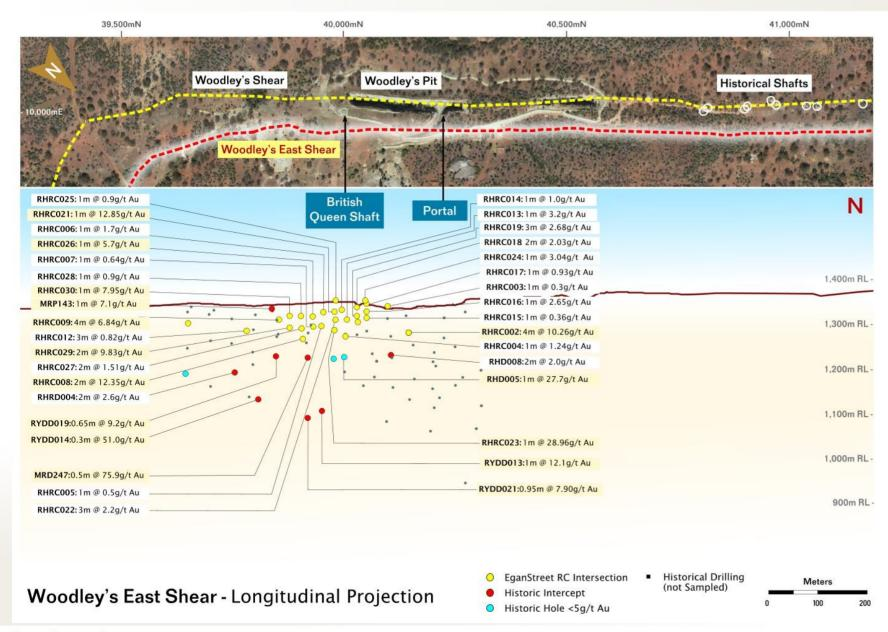
Extensive Historical Workings





Woodley's East RC Results

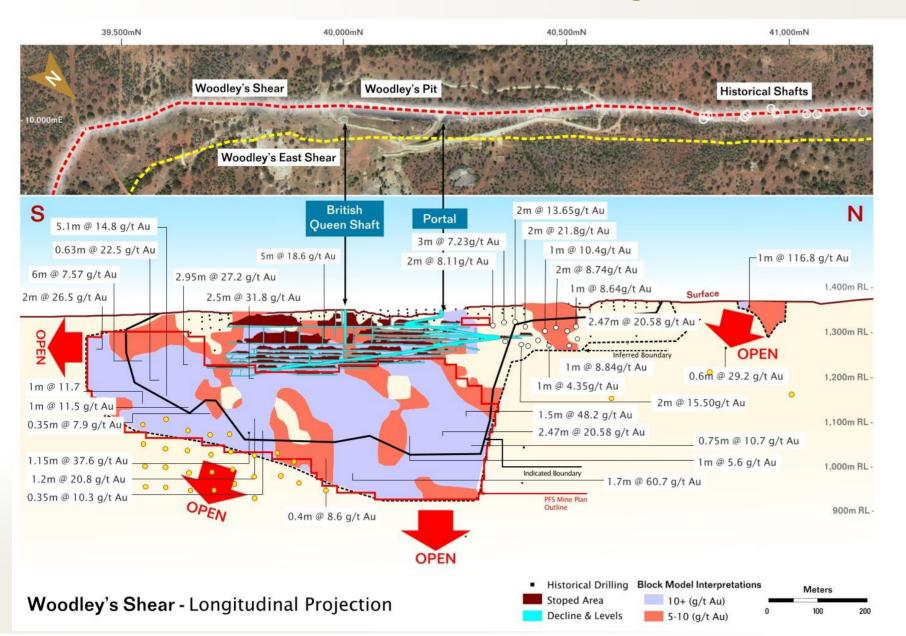




- High-grade Zonediscovered only ~ 40meast of Woodley's Shear
- Easily accessible off the Woodley's Mine development
- Woodley's East Shear is high-grade, parallel and appears continuous along strike and at depth

Mineral Resource and Production Target





Mineral Resource Estimate					
Resource Category	Tonnes (kt)	Grade (g/t Au)	Ounces (koz)		
Indicated	399	11.9	152		
Inferred	303	11.3	110		
Total ⁴	701	11.6	262		


⁴ Totals may not match due to rounding

Production Target					
Resource Category	Tonnes (kt)	Grade (g/t Au)	Ounces (koz)		
Indicated	542	7.92	138		
Inferred	318	6.56	67		
Mineralised Waste	76	2.29	6		
Total	936	7.00	211		

PFS³ – Developing a 50,000ozpa Gold Mine



- Mining 936kt at 7.0g/t for 211koz of gold
- Production Target of 200koz
- Ramping up to 50,000oz pa mined in year 3
- Processing 200,000tpa
- ► Funding requirement of A\$33.9m
 - A\$21.7m CAPEX
 - ► A\$3.3m Contingency of 15%
 - ► A\$8.9m of Working Capital
- Initial LOM of 5.5 years
- Payback of 23 months
- C1 Cash Costs of A\$836/oz and AISC of A\$1,020/oz²
- NPV_{8%} of A\$58m and IRR of 57% using a A\$1,600/oz gold price
- A pre-tax Free Cashflow of A\$82.3m
- First Gold Produced targeted for Q4, 2018



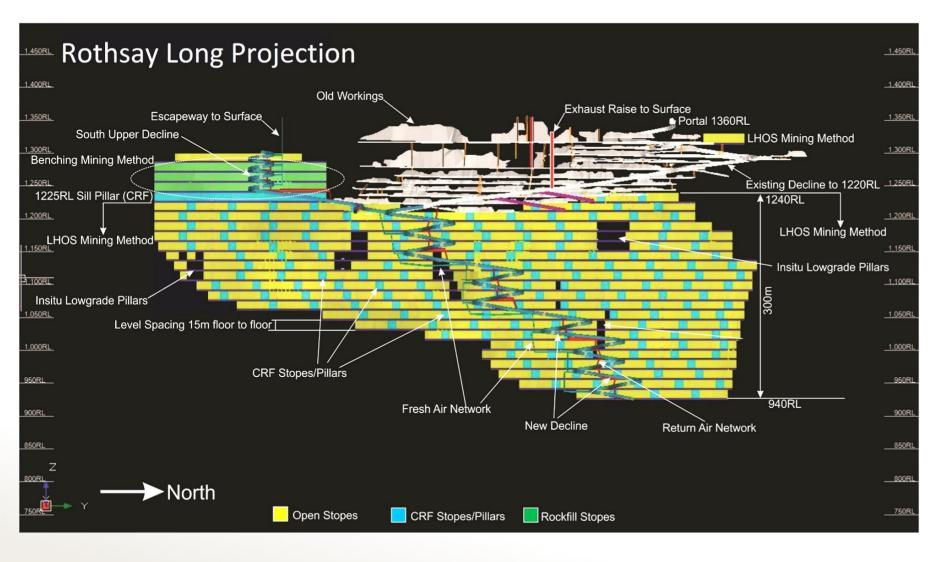




² ASIC = C1 Cash Cost (site based mining, processing & site services operating costs + administration costs) + royalties + sustaining capital costs
³ For full details in relation to the Rothsay Gold Project Pre-Feasibility Study, including major assumptions, refer to ASX announcement dated
16 May 2017 titled "Rothsay PFS Confirms Potential New High-Grade Gold Project"

PFS – Mining

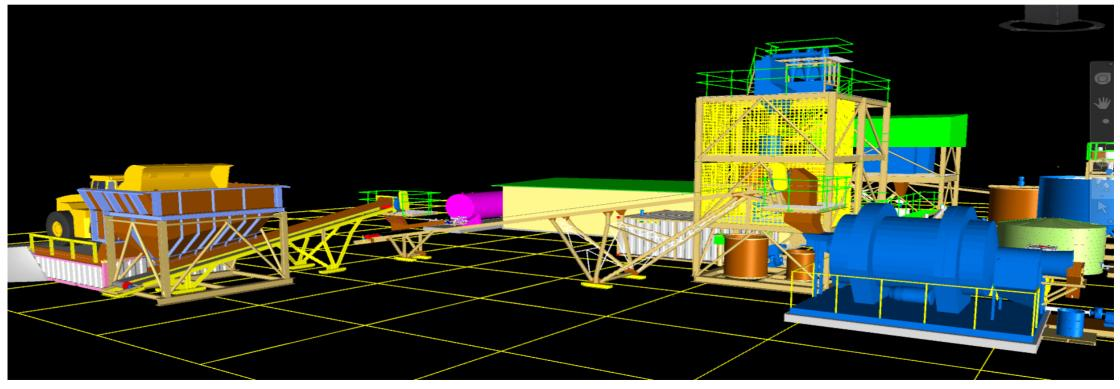




- Production target increased from 106koz to 211koz
- LHOS mining method with pre mined CRF pillars
- Bench stoping in Southern Upper Zone
- 15m level spacing floor to floor
- Mining ramps up to 50koz pa & 200kt pa
- LOM increased to 5.5 years
- Deposit remains open along strike and at depth
- Relatively shallow UG operation ~ 435m below surface

PFS – Processing





- Conventional crushing, grinding, gravity & leach circuit
- 200ktpa design (small scale, low cost, short lead time)
- ▶ 95% assumed recovery (DFS metallurgical testing ~ 96%)
- ▶ 100% fresh rock feed
- Existing tailings storage

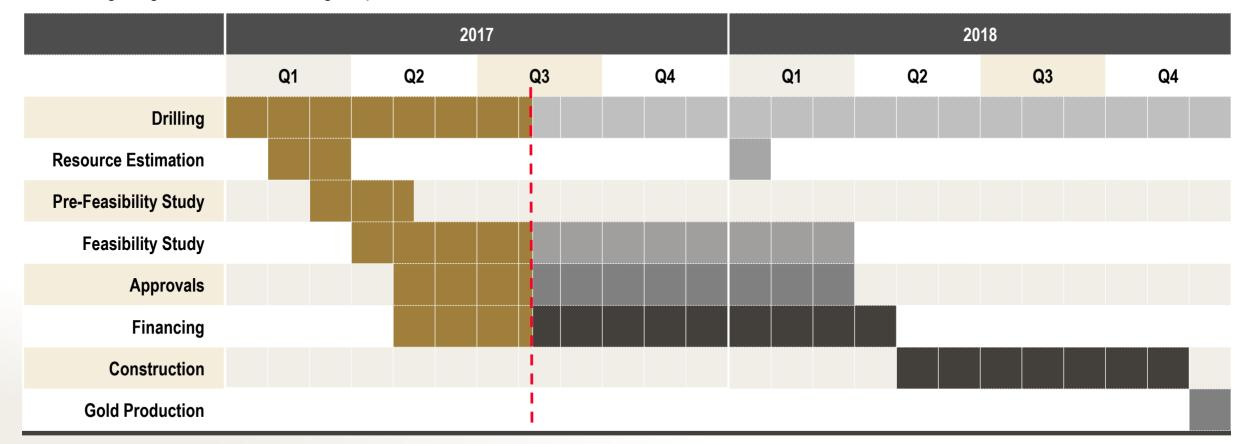


Timeline to Production



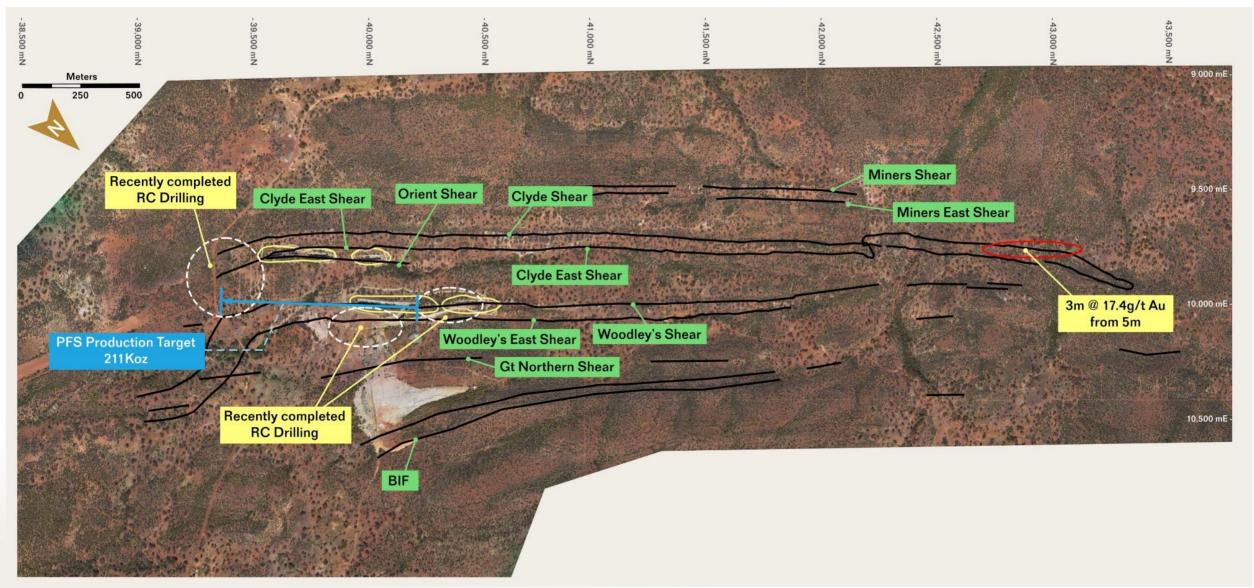
- Short pathway to gold production 2018
- ▶ DFS expected Q2, 2018 to include recent exploration success
- Targeting 9 months to plant construction
- Targeting 15 months to first gold production





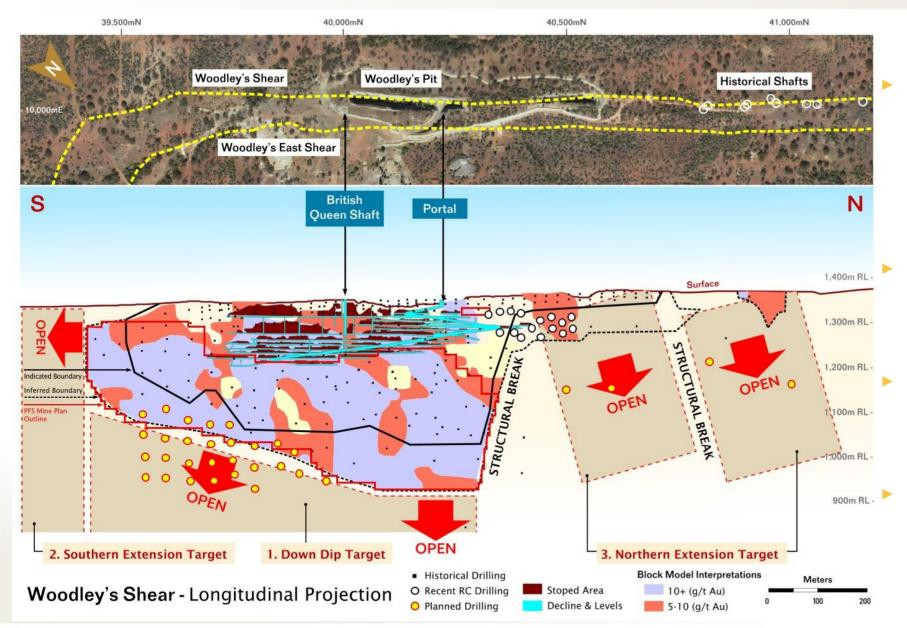
Exploration Upside





Exploration Upside - Near-Mine



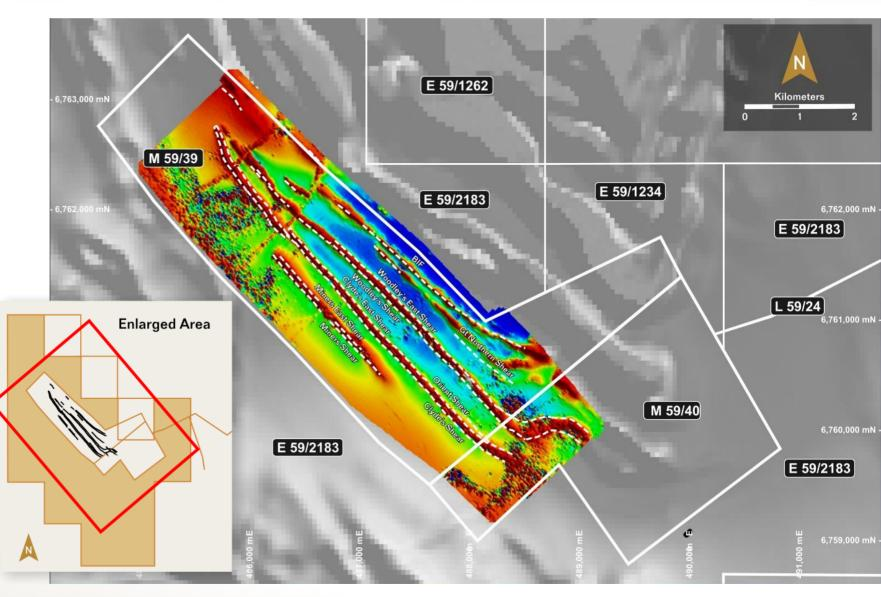


- Down-Dip Target Immediate down-dip extensions of the existing Resource; 6 drill holes are approved, further 22 planned
- Southern Extension Target recent identification of south plunging high grade trend
- Northern Extension Target 4 holes are approved, diamond drilling in progress
- Woodley's East
 Potential high-grade continuous
 shear only ~40m east of main
 Woodley's Mine

Exploration Upside - Regional



- Numerous targets to follow up based on ground magnetic interpretation and structural geological review
- Woodley's line previously believed closed to the south remains open
- Multiple repeating ultramafic lines
- Fault offset positions of ultramafics under alluvial cover in the north of the field
- Peridotite and BIF units in the east

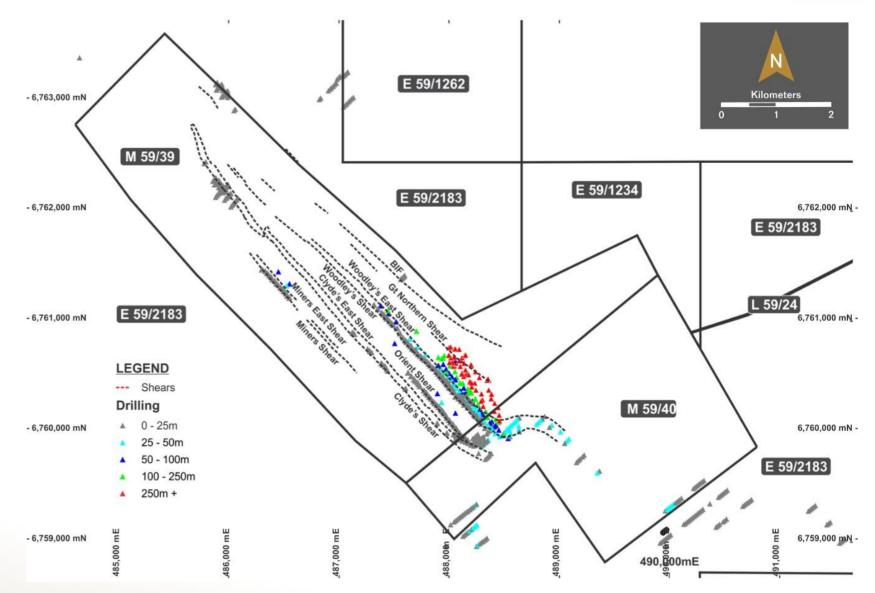


+14km of Highly Prospective Strike



- Historical workings on 6km of strike
- Less than 30% drill tested
- Average depth of drilling less than 45m
- Exploration continues both near-mine & regionally





Summary – Key Takeaways



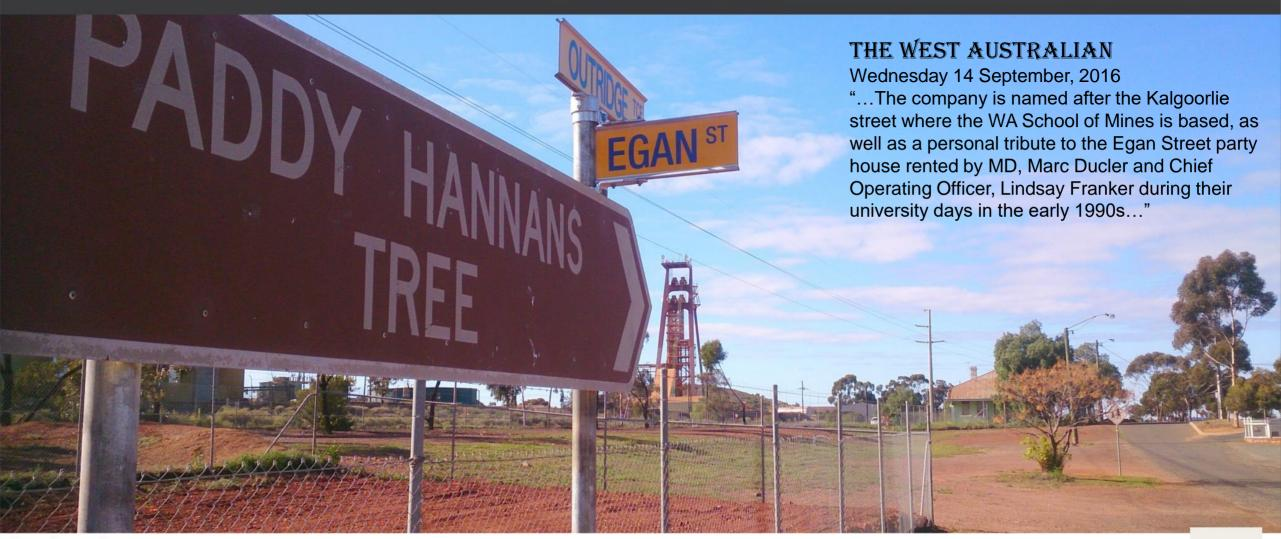
Exceptionally high-grade WA gold project – 11.6g/t for 262oz Au Strong mining and production history Ability to leverage off existing infrastructure Highly experienced Board & Management team Cornerstone shareholder Lion Selection (ASX:LSX) Low-cost pathway to near-term production ~ A\$33.9m Quick project payback – 23 months Low AISC A\$1,020/oz – strong margins DFS underway on target to be delivered in Q1, 2018 Maiden Ore Reserve to be announced as part of DFS Aggressively drilling to grow Resource base Significant upside with near-mine and regional potential



EganStreet Resources



From our student days at the WA School of Mines...in the shadow of Mt Charlotte and the Golden Mile!







Unlocking the Potential of One of Australia's Highest Grade Gold Projects

August 2017
Diggers & Dealers
Marc Ducler – Managing Director