

2018 ANNUAL GENERAL MEETING PRESENTATION

29 November 2018



WHAT WE HAVE ACHIEVED

	What we said we would do at our last AGM	What we have achieved	
		Listed Company on ASX 30 August 2018.	
	Commence mining at the Geko Project as soon as possible	Commenced mining at Geko in August 2018.	
		Executed Geko Ore Sale Agreement with Northern Star for first 100K tonnes of ore providing early cash flow.	
		First Geko production ore mined in October.	
	Commonce evaluration program	3D geological map interpretation of the Bullabulling area and Geko resource completed, identifying highly prospective extensions of the Geko deposit.	
	Commence exploration program	Geko extension exploration drilling program commenced to test prospective Geko extensions.	



IPO FUNDS HAVE DELIVERED



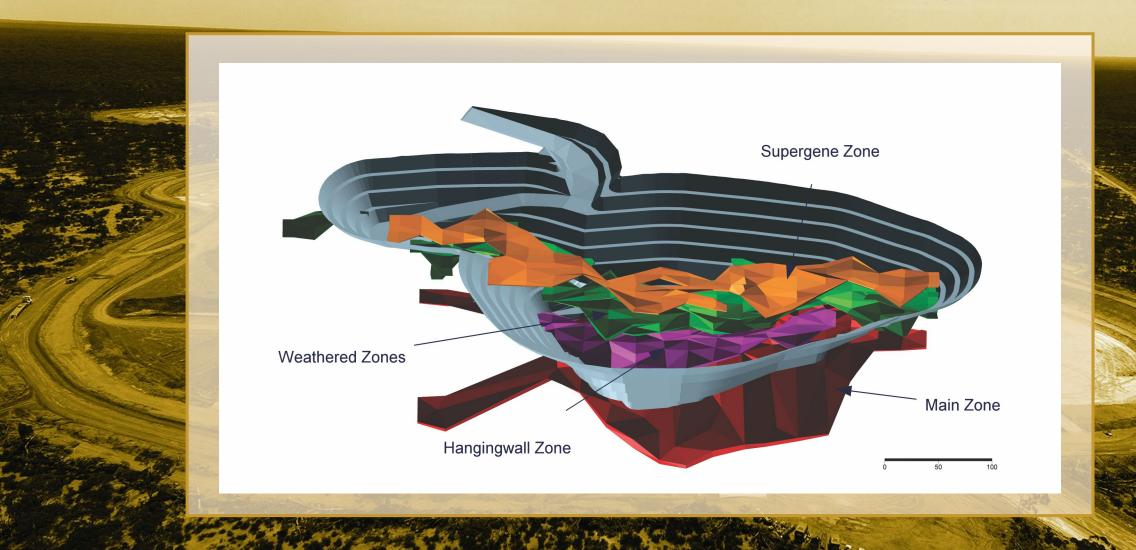


GEKO MINERAL RESOURCES & ORE RESERVES

Classification	Tonnes (kt)	Gold grade (g/t)	Contained gold (koz)
Proved	1,238	1.69	67.3
Probable	340	2.25	24.6
Total P&P @ 0.9g/t Au cut off grade	1,778	1.7	97.3
Classification	Tonnes (kt)	Gold grade (g/t)	Contained gold (koz)
M&I	2,435	1.6	126
Inferred	120	2.6	10
Total	2,555	1.6	136
The Way to the	The state of the s		
		manufacture and the second	
Marie Marie William St. Marie	Andrew Arguery Company		



GEKO OPEN PIT PROJECT





EXPLORATION UPSIDE

THE EXISTING ASSETS PROVIDE AN EXCEPTIONAL PLATFORM FOR CM1'S EXPERIENCED MANAGEMENT TO EXPLORE AND DEVELOP

GOLD RESOURCE EXTENSION AT GEKO

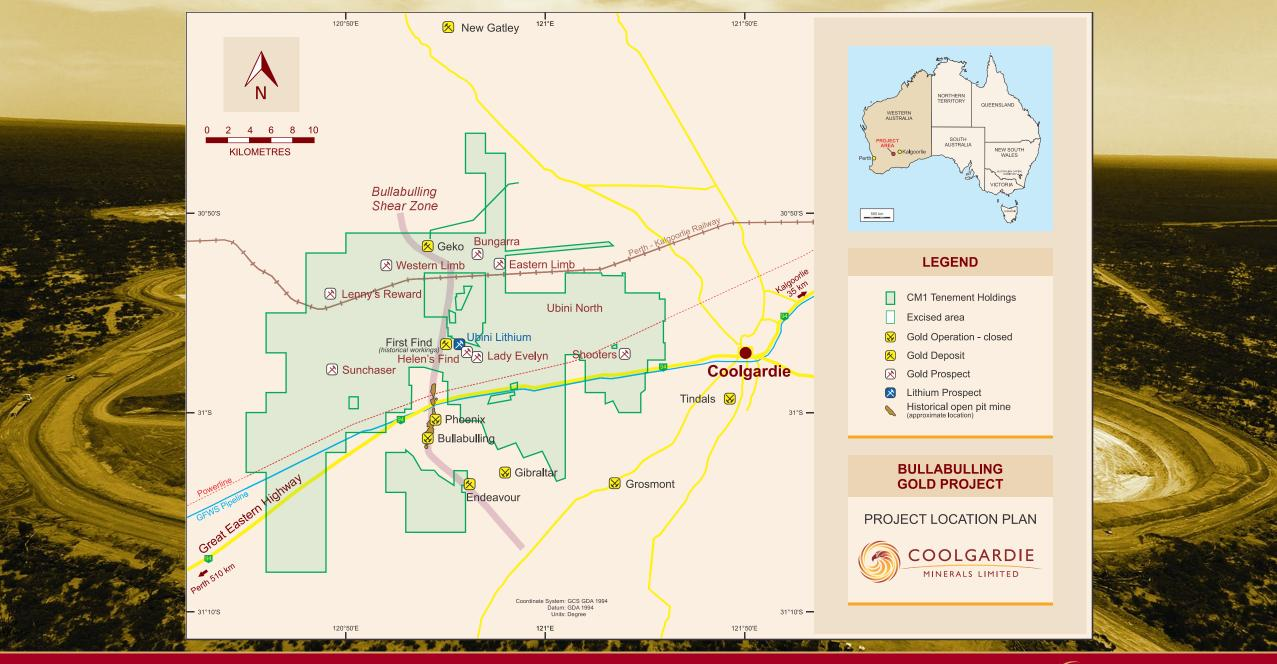
- Open along strike and at depth.
- Evidence of additional mineralisation on granted Mining Lease.

GOLD EXPLORATION OVER EXISTING TENEMENT PACKAGE

- The right structural setting and rock types.
- Significant undercover potential.
- Ideal terrain for hosting large deposits.
- 3D mapping of these high priority target areas has commenced.

CM1 has secured the services of experienced Structural Geologist, Greg Partington who, through his geological consulting firm Kenex, had been integral in the discovery of circa 3M ounces at the nearby Bullabulling Gold Project and who is confident of further success.

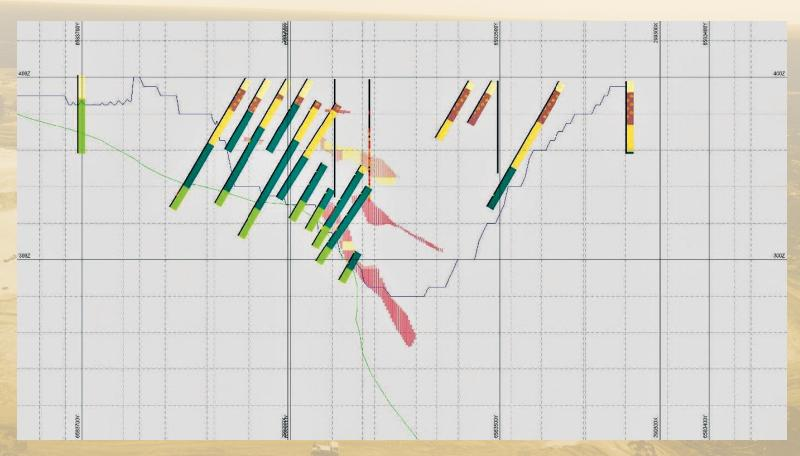






GEKO PROJECT - UPSIDE

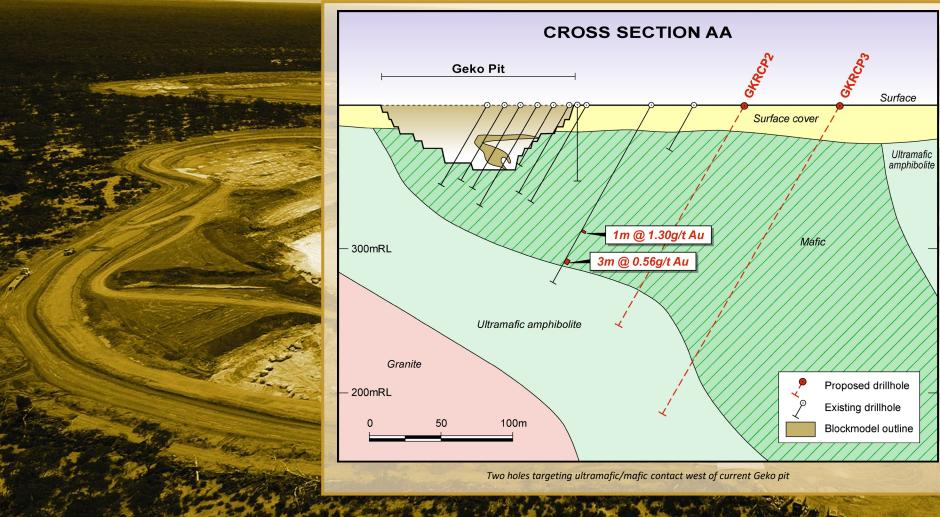
prospective ultramafic The amphibolite contact that hosts the Geko Prospect has a strike extent of 8.46km striking eastwest parallel to the Silt Dam monzonite contact. A total of 4.45km has been tested by drilling to date, with 4.01km remaining to be tested. The Geko Deposit covers only 0.8km of this strike. The total area to be tested increases significantly in 3D and when repetitions of the ultramafic amphibolite contact are included.



Section through the Geko Gold deposit showing relationship of gold mineralisation (red shading) to the steepening of the hanging wall ultramafic contact (green line)



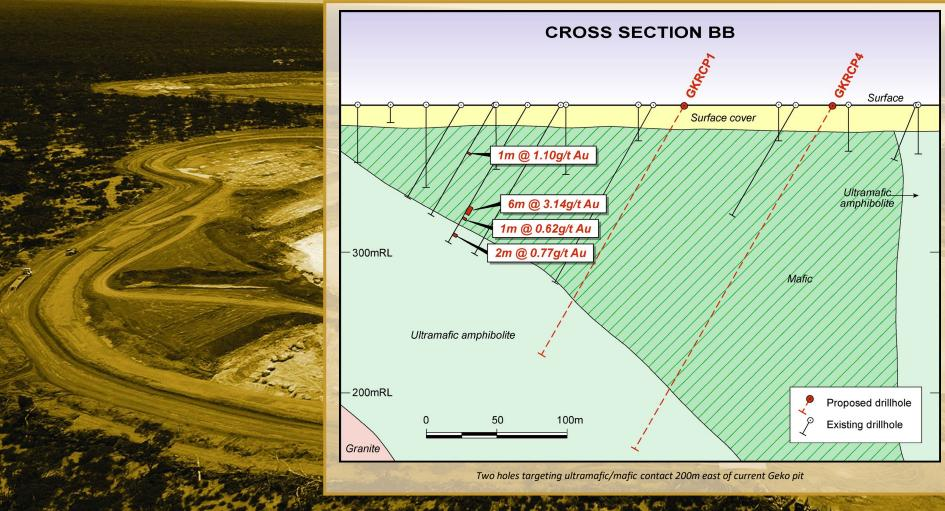
GEKO EXTENSION EXPLORATION








GEKO EXTENSION EXPLORATION







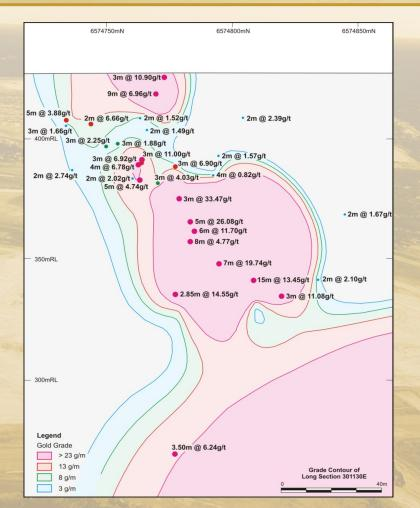
FIRST FIND GOLD PROSPECT



HIGH GRADE, HISTORICAL WORKINGS

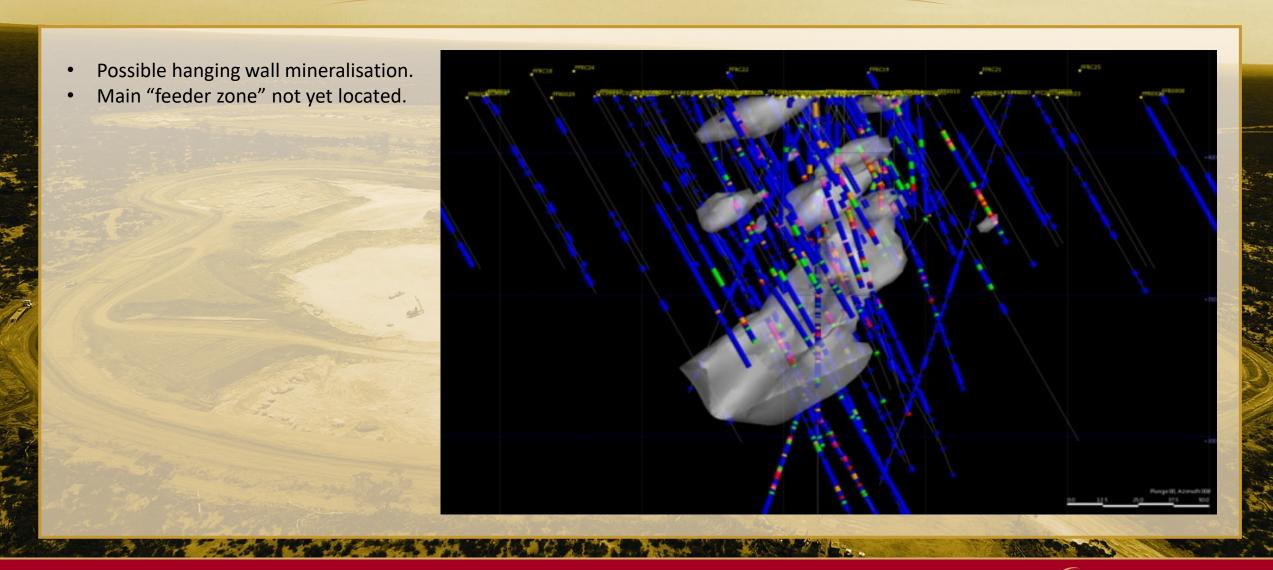
- Granted Mining Lease.
- Detailed structural analysis underway.
- CM1 has drilled 14 RC holes some of which returned bonanza Gold intersections. More recently, 4 Deep Diamond holes to 800m depth provided invaluable geological structural information on the First Find area.

Significant drill intersections							
Hole ID	From (m)	TO (m)	Width (m)	Grade (g/t)			
FFFRC04	92	107	15	13.5			
FFFRC01	90	97	7	19.7			
PDH0029	67	72	5	26.1			
PDH0026	51	54	3	33.5			
FFC0006	71	77	6	11.7			
FF917-3	6	15	9	6.9			
PDH00021	75	83	8	4.8			
FFRC13	96	99	3	11.1			
PDH0021	36	39	4	11.0			
HNF0016	0	3	3	10.9			
FF910-5	42	46	4	6.8			





FIRST FIND GOLD PROSPECT





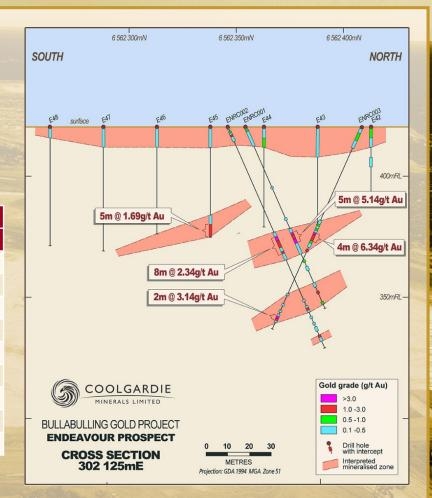
ENDEAVOUR GOLD PROSPECT



GRANTED MINING LEASE

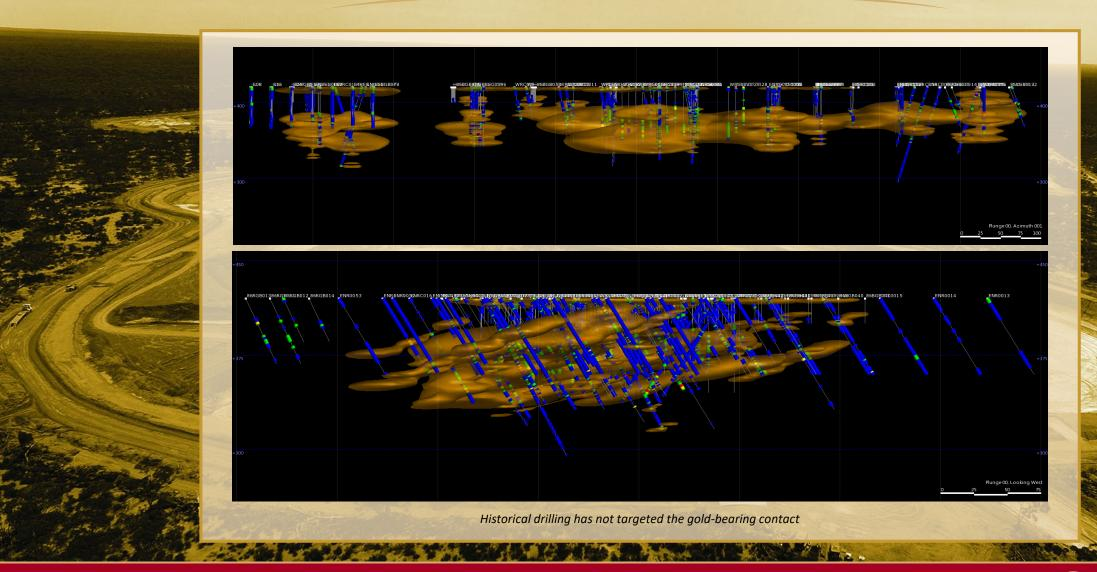
- 167 RAB.
- 83 RC drill holes to date.
- 1km strike length.
- Infill RC drilling to follow.
- 3D mapping to identify extensions.

	Significant drill intersections from RC holes								
	Hole ID	From (m)	TO (m)	Width (m)	Grade (g/t)				
	BSC0097	43	45	2	21.2				
	ENRC001	50	55	5	5.1				
	ENRC003	50	54	4	6.3				
	ENRC002	52	60	8	2.3				
4	ENRC006	35	39	4	4.6				
	ENRC005	62	67	5	2.8				
	BSCO066	88	90	2	7.1				
	BSCO069	36	43	7	1.6				
	BSCO098	59	63	4	2.7				





ENDEAVOUR GOLD PROSPECT





OUR VISION

TO BE A GOLD PRODUCTION COMPANY PROFITABLY PRODUCING 100,000 OZ
PER ANNUM WITH A MINIMUM FIVE YEAR MINE LIFE TO AGGRESSIVELY
FUND FUTURE EXPLORATION AND ACQUISITIONS

To achieve this target we need to:

Own a processing and treatment plant.

Have a JORC 2012 compliant 1 million oz gold resource.

Have a JORC 2012 compliant 500,000 oz gold reserve.

Aim to have the 1 million oz gold resource holdings in the Coolgardie region within a 100km radius of an acquired treatment plant.

Commodity focus on gold only.



SUMMARY

- Geko ore production underway 100K tonne Ore Sale
 Agreement signed.
- Highly prospective exploration plan.
- Strong management team with a successful track record.
- Gold prices are strong.
- Early cash flow.
- Fixed-price contracts in place and in negotiations with hedge firms.
- Credible growth strategy.





DISCLAIMER & FORWARD LOOKING STATEMENT



Coolgardie Minerals Limited ("The Company") does not purport to give financial or investment advice. No account has been taken of the objectives, financial situation or needs of any recipient of this document. Recipients of this document should carefully consider whether the securities to be issued by the Company are an appropriate investment for them in light of their personal circumstances, including their financial and taxation position. The opinions and recommendations in this presentation are not intended to represent recommendations of particular investments to particular persons. This presentation does not constitute financial product advice.

To the fullest extent permitted by law, the Company and its associates or any of its directors, agents, officers or employees do not make any representations or warranties, express or implied, as to the accuracy or completeness of any information, statements, opinions, estimates, forecasts or other representations contained in this presentation. No responsibility or liability for any errors or omissions from this presentation arising out of negligence or otherwise is accepted.

This document has been prepared as a summary only and does not contain all information about the Company's assets and liabilities, financial position and prospects and the rights and liabilities attaching to the Company's securities. This document should be read in conjunction with any other reports and information provided or released by the Company.

Any securities issued by the Company are considered speculative and, there is no guarantee that they will make a return on the capital invested, that dividends will be paid on the Shares or that there will be an increase in the value of the Shares in the future. All securities transactions involve risks, which include (among others) the risk of adverse or unanticipated market, financial or political developments.

Some of the statements contained in this presentation may be forward-looking statements. Forward-looking statements include but are not limited to, statements concerning estimates of expected costs, statements relating to the advancement of the Company's investments and other statements which are not historical facts. Although the Company believes that its expectations reflected in the forward-looking statements are reasonable, such statements involve risk, and uncertainties and no assurance can be given that actual results will be consistent with these forward-looking statements. Various factors could cause actual results to differ from these forward-looking statements include the potential that the Company's projects may experience technical, geological, metallurgical and mechanical problems, changes in product prices and other risks not anticipated by the Company or disclosed in the Company's published material.

This presentation and contents has been made available in confidence and may not be reproduced or disclosed to third parties or made public in any way without the express written permission of the Company.



APPENDIX 1



FORWARD LOOKING STATEMENT

This presentation contains forward looking statements concerning the projects owned by Coolgardie Minerals Limited (the "Company" or "CM1"). Statements concerning mining reserves and resources may also be deemed to be forward looking statements in that they involve estimates based on specific assumptions. Forward looking statements are not statements of historical fact and actual events and results may differ materially from those described in the management's beliefs, opinions and estimates should change or to reflect other future developments.

Data and amounts shown in this presentation relating to capital costs, operating costs and project timelines are internally generated best estimates only. All such information and data is currently under review as part of Coolgardie Mineral Limited's ongoing development and feasibility studies. Accordingly, Coolgardie Minerals Limited cannot guarantee the accuracy and/or completeness of the figures or data included in the presentation until the feasibility studies are completed.

COMPETENT PERSON'S STATEMENT

The information in this presentation that relates to Mineral Resources is based on information compiled by John Collier. John Collier is a consultant of Mining Plus and is a Member of the Australasian Institute of Geoscientists (AIG). John Collier has sufficient experiences, which is relevant to the style of mineralization and type of deposit under consideration, and to the activities, which he is undertaking. This qualifies John Collier as a "Competent Person" as defined in the 2012 edition of the 'Australasian Code for Reporting of Exploration Results, Mineral Resources and Ore Reserves'. John Collier consent to the inclusion of information in this presentation that relates to the Mineral Resources in the form and context in which it appears. John Collier holds no interest in Coolgardie Minerals Limited.

The information in this presentation that relates to Ore Reserves is based on information compiled by David Billington. David Billington is a full time employee of Mining

Plus and is a Member of the Australasian Institute of Mining and Metallurgy (AusMM). David Billington has sufficient experience, which is relevant to the style of mineralisation and type of deposit under consideration, and to the activities, which he is undertaking. This qualifies David Billington as a "Competent Person" as defined in the 2012 edition of the 'Australasian Code for Reporting of Exploration Results, Mineral Resources and Ore Reserves'. David Billington consent to the inclusion of information in this presentation that relates to the Mineral Resources in the form and context in which it appears. David Billington holds no interest in Coolgardie Minerals Limited.

JORC – EXPLORATION TARGETS

It is common practice for a company to comment on and discuss its exploration in terms of target size and type. The information in this presentation relating to exploration targets should not be misunderstood or misconstrued as an estimate of Mineral Resources or Ore Reserves. Hence the terms Resource(s) or Reserve(s) have not been used in this context. The potential quantity and grade is conceptual in nature, since there has been insufficient work completed to define them beyond exploration targets and that it is uncertain if further exploration will result in the determination of a Mineral Resource.





For further information please contact Coolgardie Minerals Limited (CM1)

23 Altona St, West Perth Western Australia 6005

TELEPHONE: +61 9486 9888
WEBSITE: www.cm1.com.au

EMAIL: enquiries@cm1.com.au

