

Activities Report and Appendix 5B for the June 2019 Quarter

HIGHLIGHTS

- Results from gravity survey of Ngalia Basin EL24808 uranium prospect indicate presence of multi-branch paleochannel system; and
- Analysis of results from historical regional exploration in the Ngalia Basin is ongoing.

QUEENSLAND - MARY VALLEY MANGANESE PROJECT - AMAMOOR

Field work at Mary Valley was suspended during the wet season in south-east Queensland. Limited rehabilitation has protected the Amamoor project area from serious erosion during rain periods.

NORTHERN TERRITORY: URANIUM TENEMENTS

EL 24808 (Granted) Exploration, now named Cusack's Bore

On 11 January 2019, the Company announced positive progress on the gravimetric survey that commenced late in 2018 over the 76 km² EL24808. This survey has been completed and results are being analysed. Nearly 1,300 gravity stations were recorded on an initial 400 m x 100 m grid. An area of interest measuring 6 km x 2 km was infilled to 200 m x 100 m spacing.

This survey has identified nearly 20 line-kilometres of probable paleochannel targets for uranium and vanadium mineralisation, along the northern side of the Ngalia Basin in proximity to identified uranium and vanadium mineralisation within the Bigrlyi Project held by Energy Metals Ltd. A comprehensive report is in preparation to combine results of all surveys.

Eclipse Metals Ltd is an Australian exploration company focused on exploring the Northern Territory and Queensland for multi commodity mineralisation. The Company has an impressive portfolio of assets prospective for gold, manganese, base metals and uranium mineralisation. The Company's mission is to increase Shareholder wealth through capital growth and ultimately, dividends. Eclipse plans to achieve this goal by exploring for and developing viable mineral deposits to generate mining or joint venture income.

BOARD

Rodney Dale Non-Executive Chairman

Carl Popal Non-Executive Director

Ibrar Idrees Non-Executive Director

COMPANY SECRETARY

Eryn Kestel

REGISTERED OFFICE AND PRINCIPAL PLACE OF BUSINESS

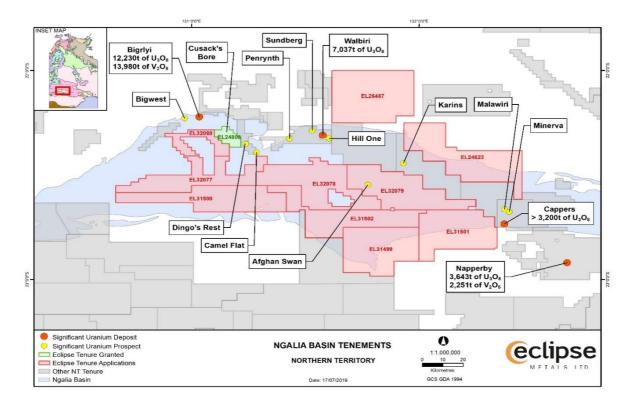
Level 3, 1060 Hay Street West Perth WA 6005 Phone: + 61 8 9480 0420 Fax: + 61 8 9321 0320

AUSTRALIAN BUSINESS NUMBER 85 142 366 541

SHARE REGISTRY Security Transfer Registrars 770 Canning Highway Applecross WA 6153

ASX CODE EPM

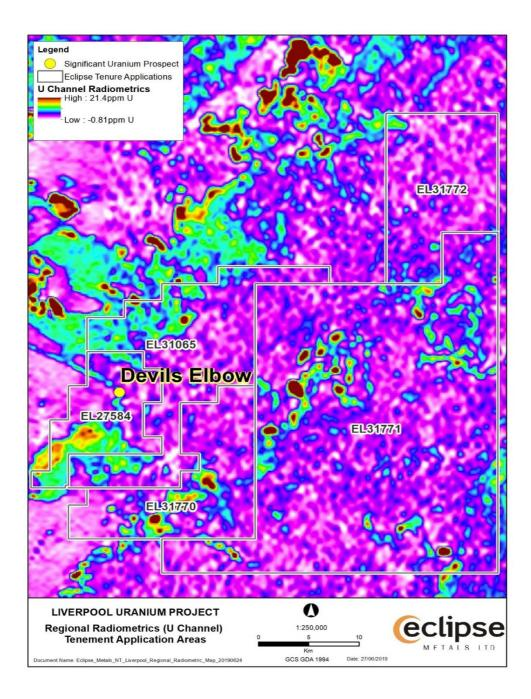
WEBSITE www.eclipsemetals.com.au



EL Applications

The Company is progressing negotiations with Traditional Owners through the NLC, deferred to August, with respect to EL applications 27584, 31065, 31770-772 with a combined area of 1,229sqkm, at its Liverpool project, adjacent to the Devil's Elbow prospect area. High grade sample assays were returned from this prospect in historical exploration (refer previous reports).

In the Ngalia Basin, applications for EL's 31499 to 31502 and 32077 to 32080 with a combined area of 4,818sqkm, cover an aggregate 400 line-kilometres of probable paleochannels prospective for uranium and vanadium and are progressing through the statutory channels. Applications for EL's 24623 and 26487 (Yuendi project area) with an area of 1,750sqkm, on the north-western side of the Ngalia Basin are also in process.



Uranium Outlook

There have been encouraging signs of movement in the uranium market with firming of the spot price. With its comprehensive uranium tenement portfolio Eclipse is on track to be well positioned for developments in the nuclear energy market.

Addendum - ECLIPSE METALS TENEMENT INTERESTS ASX -Listing Rule 5.3.3.

Mining tenements held at the end of the quarter and their locations are listed below. No granted tenement interests were earned into or farmed out.

Granted Tenements

Tenement	Project Name	Commodity	Status	State	Holder	%	Graticular Blocks
EL 24808	Cusack's bore	Uranium	Granted	NT	Eclipse Metals Ltd	100	27
					Walla Mines Pty	100	
EPM 17672	Mary Valley	Manganese	Granted	Qld	Ltd ¹		7
					Walla Mines Pty	100	
EPM 17938	Amamoor	Manganese	Granted	Qld	Ltd ¹		4

Tenement Applications

Tenement	Project Name	Commodity	Status	Stat e	Holder	%	Graticular Blocks
ELA 24623	Yuendi	Uranium	Application	NT	Eclipse Metals Ltd	100	305
ELA 24861	Lake Mackay	Uranium	Application	NT	Eclipse Metals Ltd	100	50
ELA 26487	Yuendi	Cu, Uranium	Application	NT	Whitvista Pty Ltd ²	100	320
					North Minerals Pty	100	
ELA 27584	Devil's Elbow	Uranium	Application	NT	Ltd ³		30
ELA 31065	Liverpool 1	Uranium	Application	NT	Eclipse Metals Ltd	100	68
ELA 31499	Ngalia 1	Uranium	Application	NT	Eclipse Metals Ltd	100	249
ELA 31500	Ngalia 2	Uranium	Application	NT	Eclipse Metals Ltd	100	250
ELA 31501	Ngalia 3	Uranium	Application	NT	Eclipse Metals Ltd	100	250
ELA 31502	Ngalia 4	Uranium	Application	NT	Eclipse Metals Ltd	100	226
ELA 31770	Liverpool 2	Uranium	Application	NT	Eclipse Metals Ltd	100	50
ELA 31771	Liverpool 3	Uranium	Application	NT	Eclipse Metals Ltd	100	240
ELA 31772	Liverpool 4	Uranium	Application	NT	Eclipse Metals Ltd	100	51

1 Walla Mines Pty Ltd is a subsidiary of Eclipse Metals Ltd

2 Whistvista Pty Ltd is a subsidiary of Eclipse Metals Ltd

3 North Minerals Pty Ltd is a subsidiary of Eclipse Metals Ltd

Competent Persons Statement

The information in this report that relates to Exploration Results together with any related assessments and interpretations is based on information compiled by Mr Rodney Dale, a Non-Executive Director of Eclipse Metals Limited. Mr Dale is a Fellow of the Australasian Institute of Mining and Metallurgy and has sufficient experience relevant to the styles of mineralisation under consideration and to the activity being reported to qualify as a Competent Person as defined in the 2012 Edition of the Australasian Code for Reporting of Exploration Results, Mineral Resources and Ore Reserves.

For further information please contact:

Rod Dale Non- Executive Chairman T: +61 8 9480 0420 Carl Popal Non-Executive Director T: +61 8 9480 0420

+Rule 5.5

Appendix 5B

Mining exploration entity and oil and gas exploration entity quarterly report

Introduced 01/07/96 Origin Appendix 8 Amended 01/07/97, 01/07/98, 30/09/01, 01/06/10, 17/12/10, 01/05/13, 01/09/16

Name of entity

ECLIPSE METALS LIMITED	
ABN	Quarter ended ("current quarter")
85 142 366 541	June 2019

Consolidated statement of cash flows		Current quarter \$A'000	Year to date (12 months) \$A'000
1.	Cash flows from operating activities		
1.1	Receipts from customers		
1.2	Payments for		
	(a) exploration & evaluation	(24)	(143)
	(b) development	-	-
	(c) production	-	-
	(d) staff costs	-	-
	(e) administration and corporate costs	(42)	(261)
1.3	Dividends received (see note 3)	-	-
1.4	Interest received	-	2
1.5	Interest and other costs of finance paid	-	-
1.6	Income taxes paid	-	-
1.7	Research and development refunds	-	58
1.8	Other (BAS Refund)	8	15
1.9	Net cash from / (used in) operating activities	(58)	(329)

2.	Cash flows from investing activities		
2.1	Payments to acquire:		
	(a) property, plant and equipment		
	(b) tenements (see item 10)	-	-
	(c) investments	-	-
	(d) other non-current assets	-	-
2.2	Proceeds from the disposal of:		
	(a) property, plant and equipment		
	(b) tenements (see item 10)	-	-
	(c) investments	-	-
	(d) other non-current assets	-	-
2.3	Cash flows from loans to other entities	-	-
2.4	Dividends received (see note 3)	-	-
2.5	Other (provide details if material)	-	-
2.6	Net cash from / (used in) investing activities	-	-

3.	Cash flows from financing activities		
3.1	Proceeds from issues of shares	-	-
3.2	Proceeds from convertible notes	-	-
3.3	Proceeds from exercise of share options	-	-
3.4	Transaction costs related to issues of shares, convertible notes or options	-	-
3.5	Proceeds from borrowings	-	-
3.6	Repayment of borrowings	-	-
3.7	Transaction costs related to loans and borrowings	-	-
3.8	Dividends paid	-	-
3.9	Other (provide details if material)	-	-
3.10	Net cash from / (used in) financing activities	-	-

	Net increase / (decrease) in cash and cash equivalents for the period		
4.1	Cash and cash equivalents at beginning of period	417	687
4.2	Net cash from / (used in) operating activities (item 1.9 above)	(58)	(329)
4.3	Net cash from / (used in) investing activities (item 2.6 above)	-	-
4.4	Net cash from / (used in) financing activities (item 3.10 above)	-	-
4.5	Effect of movement in exchange rates on cash held	-	-
4.6	Cash and cash equivalents at end of period	358	358

5.	Reconciliation of cash and cash equivalents at the end of the quarter (as shown in the consolidated statement of cash flows) to the related items in the accounts	Current quarter \$A'000	Previous quarter \$A'000
5.1	Bank balances	358	417
5.2	Call deposits	-	-
5.3	Bank overdrafts	-	-
5.4	Other (provide details)	-	-
5.5	Cash and cash equivalents at end of quarter (should equal item 4.6 above)	358	417

6. Payments to directors of the entity and their associates

6.1 Aggregate amount of payments to these parties included in item 1

	Current quarter \$A'000
.2	30
ed	-

- 6.2 Aggregate amount of cash flow from loans to these parties include in item 2.3
- 6.3 Include below any explanation necessary to understand the transactions included in items 6.1 and 6.2

Director fees

7.	Payments to related entities of the entity and their associates	Current quarter \$A'000
7.1	Aggregate amount of payments to these parties included in item 1.2	-
7.2	Aggregate amount of cash flow from loans to these parties included in item 2.3	-

7.3 Include below any explanation necessary to understand the transactions included in items 7.1 and 7.2

8.	Financing facilities available
	Add notes as necessary for an
	understanding of the position

- 8.1 Loan facilities
- 8.2 Credit standby arrangements
- 8.3 Other (please specify)

Total facility amount at quarter end \$A'000	Amount drawn at quarter end \$A'000
-	-
-	-
-	-


8.4 Include below a description of each facility above, including the lender, interest rate and whether it is secured or unsecured. If any additional facilities have been entered into or are proposed to be entered into after quarter end, include details of those facilities as well.

9.	Estimated cash outflows for next quarter	\$A'000 70	
9.1	Exploration and evaluation		
9.2	Development	-	
9.3	Production	-	
9.4	Staff costs	-	
9.5	Administration and corporate costs	60	
9.6	Other (provide details if material)		
9.7	Total estimated cash outflows	130	

10.	Changes in tenements (items 2.1(b) and 2.2(b) above)	Tenement reference and location	Nature of interest	Interest at beginning of quarter	Interest at end of quarter
10.1	Interests in mining tenements and petroleum tenements lapsed, relinquished or reduced				
10.2	Interests in mining tenements and petroleum tenements acquired or increased				

Compliance statement

- 1 This statement has been prepared in accordance with accounting standards and policies which comply with Listing Rule 19.11A.
- 2 This statement gives a true and fair view of the matters disclosed.



Sign here:

Date: 31 July 2019

Print name: Rod Dale

Non-Executive Chairman

Notes

- 1. The quarterly report provides a basis for informing the market how the entity's activities have been financed for the past quarter and the effect on its cash position. An entity that wishes to disclose additional information is encouraged to do so, in a note or notes included in or attached to this report.
- 2. If this quarterly report has been prepared in accordance with Australian Accounting Standards, the definitions in, and provisions of, AASB 6: Exploration for and Evaluation of Mineral Resources and AASB 107: Statement of Cash Flows apply to this report. If this quarterly report has been prepared in accordance with other accounting standards agreed by ASX pursuant to Listing Rule 19.11A, the corresponding equivalent standards apply to this report.
- 3. Dividends received may be classified either as cash flows from operating activities or cash flows from investing activities, depending on the accounting policy of the entity.