

Investor Presentation September 2019



















People



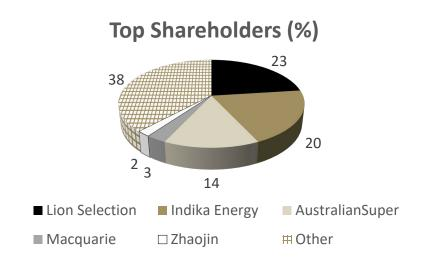
Shareholders





Corporate Information at 16 September 2019		
Shares on Issue:	167.8M	
Options:	46.6M	
Market Capitalisation (at A\$0.28/share)	A\$47.0M	
Cash (as at 30 June 2019)	A\$7.9M	

Board & Executive			
Name	Position	Speciality	
Greg Foulis	Executive Chairman	Finance	
Neil Whitaker	Chief Executive Officer	Mining	
Boyke Abidin	Executive Director	Commerce	
Rob Hogarth	Non-Executive Director	Financial	
Richard Ness	Non-Executive Director	Mining	
Robin Widdup	Non-Executive Director	Investment	





Working towards our vision









IDX:INDY

20%

Members: 2.2m Manages: \$140b

14%

ASX:LSX 239

PT Indika Energy Tbk

- Invested since 2018
- A leading Indonesian integrated energy company
- A track record in mining and services
- Nusantara is part of new gold strategy

AustralianSuper

- Invested since 2017
- Long-term investment style
- Australia's largest industry fund

Lion Selection Group Limited

- Invested since 2011
- Long-term investment style
- Track record in junior mining investment including Asia

Strategic partnership investment





Sulawesi – Indonesia

- Robust multi-faceted economy
- Quality infrastructure
- Strong business environment
- Community supportive of resource sector
- Rich mining history gold, nickel
- Vastly under-explored







Strong Foundation

- Mineral Resource 2.0 Moz⁴
- Ore Reserve 1.1 Moz⁶
- 100% ownership
- Secure tenure²

Operational Advantage

- Low strip ratio 3.5⁵
- High recoveries 93%¹⁴
- Low cost grid power¹
- Local expertise

Excellent Outlook

- 11-year mine life⁷
- 100,000 oz/year⁷
- Significant exploration upside¹²







Description	DFS Outcome ⁷	Gold Sensitivity +10% ⁷
Gold price	US\$1,250/oz	US\$1,375/oz
Net Present Value (Post Tax)	US\$152 million	US\$217 million
NPV per share (2)	US\$0.91	US\$1.29
Internal Rate of Return	20%	26%
Payback period	4 years	
Initial Capital Cost	US\$146 million	
Pre-production mining	US\$16 million	
AISC cost	US\$758/oz	

Gold price on 16 September 2019 was ~US\$1,500/oz

^{167, 775,990} shares on issue at 16 September 2019



Corporate delivery – 2018 Milestones



Objective	Status	
Increase Mineral Resource	2.0 Moz ⁴ .	
Secure Contract of Work	Agreed with Government of Indonesia ² .	
Complete Definitive Feasibility Study (DFS)	Comprehensive DFS completed in October 2018 ^{7, 10} .	
Contract of Work Exploration	Surface exploration and geological model development continued ^{8, 12} .	
Strategic Partner	Indika Energy (19.9%) introduced with pathway for project level investment ¹¹ .	\

\$ Ready for conventional funding

Project is ready for funding:

- Robust DFS complete
- Independent Technical Expert reports no fatal flaws
- Key permits in place
- Strong community support

Conventional project financing model:

- Banks & partner engaged on debt and equity options
- Support of Major Shareholders








Awak Mas is a very large mineralised system





- In parallel we will continue to unlock the full resource and growth potential
 - Expand the Mine Area resource footprint
 - Explore the full CoW



Build It • 1.1Moz Reserve

• 100Koz pa

Grow It

- Expand Resource
- Review optionality

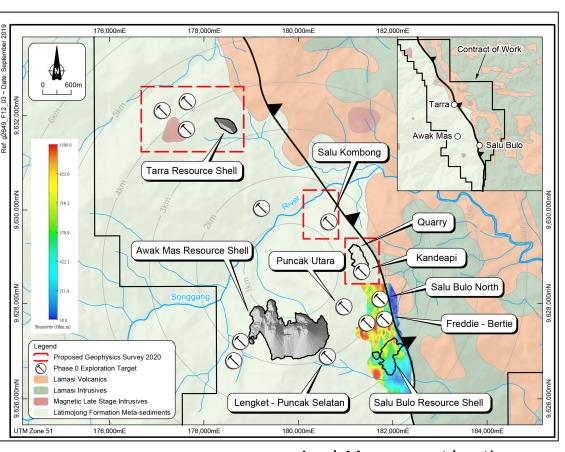
Q Exploration focus and project optionality





Exploration focussed on expanding footprint

- L. Main pit Awak Mas
 - 'Proof of concept' on better grade
 - Review gold price and other factors
 - Drill down-dip extension
- 2. Satellite target Salu Bulo
 - Drill new geophysics targets
- 3. Satellite target Salu Kombong
 - Drill exciting 'porphyry copper' prospect




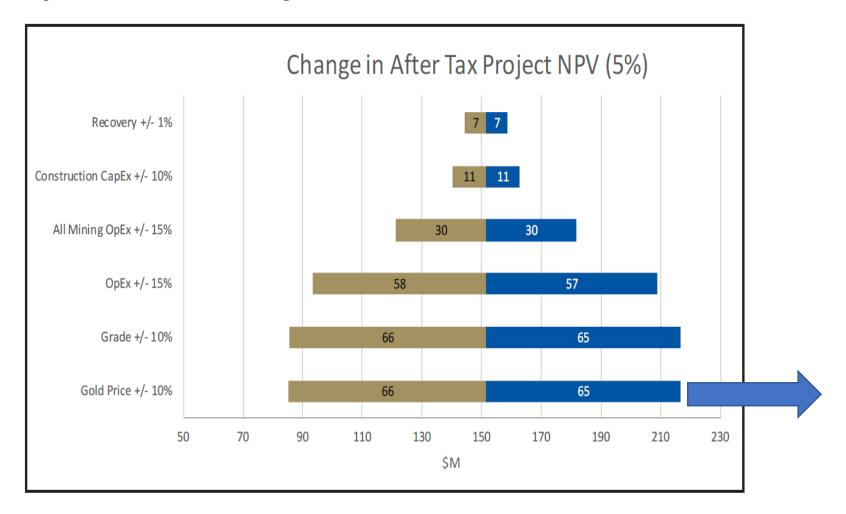
Awak Mas prospect location map





Spot gold price currently +US\$1500/oz i.e. + 20% vs DFS⁷









The DFS identified a Grade uplift potential in excess of 7% available to >75% of the Awak Mas deposit.

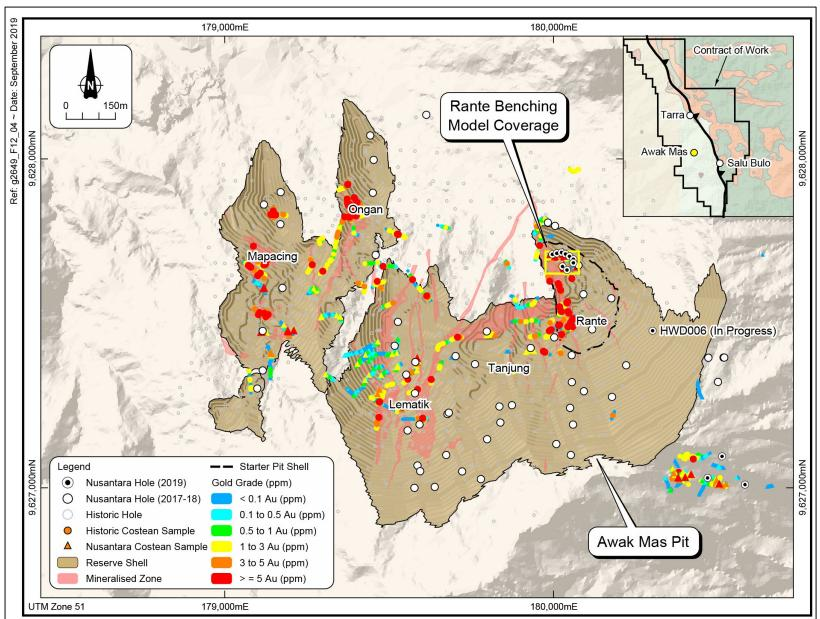
- As explained in the DFS, the existing Reserve drill spacing, and block modelling is believed to have the potential to under-report higher grade vertical 'overprint' structures.
- An exploration benching exercise¹³ has been completed within the Awak
 Mas deposit Rante Starter Pit area to map and sample the exposed
 high-grade vertical overprint structures within the deposit.
- Results to date¹³ have been encouraging with higher grade and more structures than the model was able to capture.
- Next steps; create and compare 'Campaign Model' for ~0.75Mt MRE Resource block model volume.





Exploration benching and drilling program



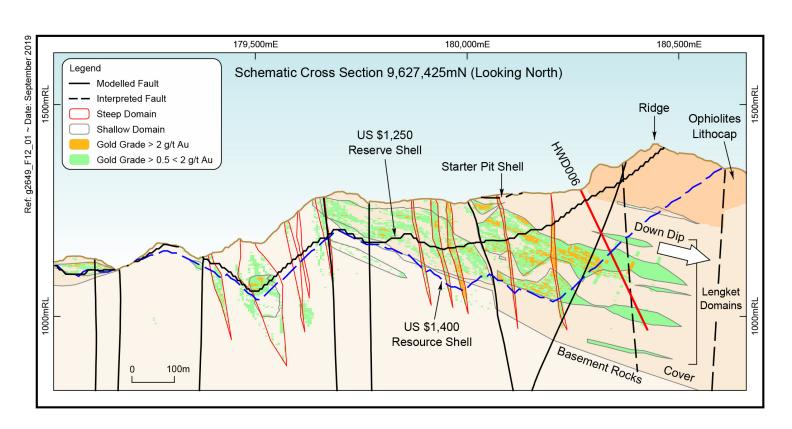




Opportunities to unlock value

- Demonstrate grade upside
 - Exploration benching completed
- Test down dip extension
 - First step-out hole (HWD006) is in progress
- Evaluate \$1,500/oz gold
- Review Resource to Reserve conversion options

Main Pit Expansion Potential

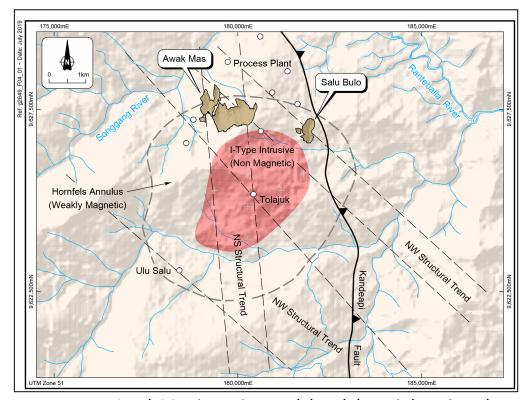


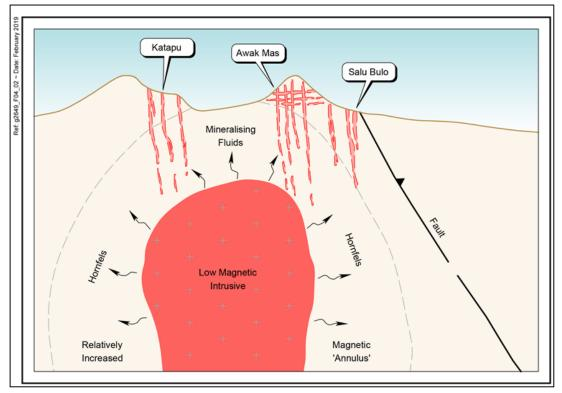
Awak Mas cross section showing current Reserve Shell versus Resource Shell pits





Intrusive model – peripheral and buried targets






Awak Mas intrusive model and deposit location plan

Awak Mas schematic geological section

- New geophysics interpretation compliments initial intrusive model theory
- Intrusive Related Gold System has analogies world-wide
- 2Moz discovered to <200m below surface, depth potential largely untested
- Salu Kombong high grade Cu and Au probable 'leakage veins' from intrusive



Salu Kombong hydrothermal veining Copper / Gold mineralisation in outcrop, hand specimen and close-up. Mineralisation includes Chalcocite, Cuprite, Azurite and Malachite

Porphyry copper potential

- Outcrop sampling at the Salu Kombong prospect has demonstrated the possibility of a Porphyry style mineralised system
- Mechanical benching and follow-up evaluation is in progress
- Confirmation sampling will be conducted once the outcrop has been further exposed with a plan to generate drill targets

Drilling targeted 4Q 2019

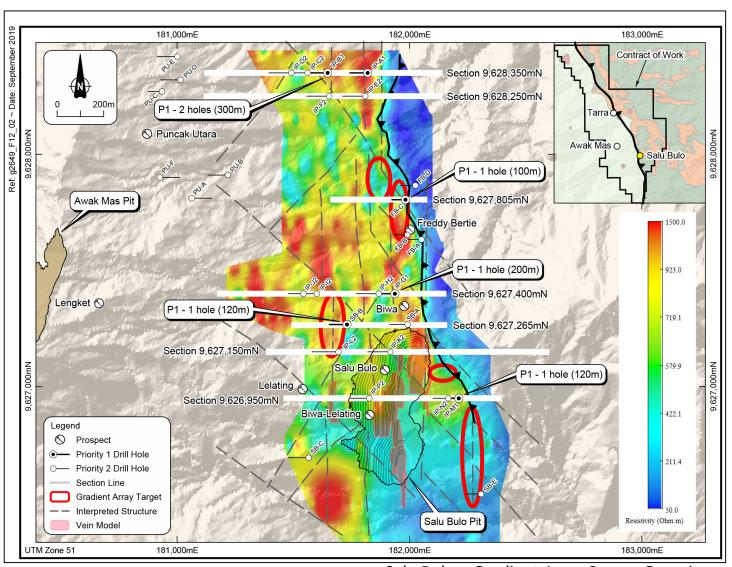
Multiple extension targets generated¹³

~3 km strike length of ground based electrical geophysics completed.

Salu Bulo was chosen for this program as:

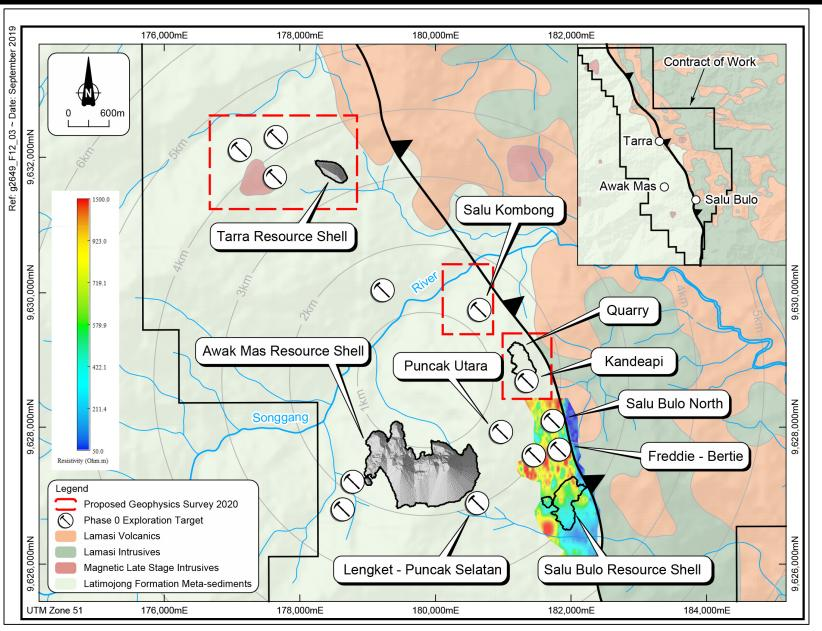
- exploration had identified probable extensions to known mineralisation;
- Salu Bulo is within a 3 km radius of planned Awak Mas Gold Project plant;
- Salu Bulo mineralisation demonstrated elevated gold grades from other project areas;
- mineralisation trends extend into large untested areas; and
- there is potential to rapidly extend both Resource and Reserve

Drilling to start September 2019



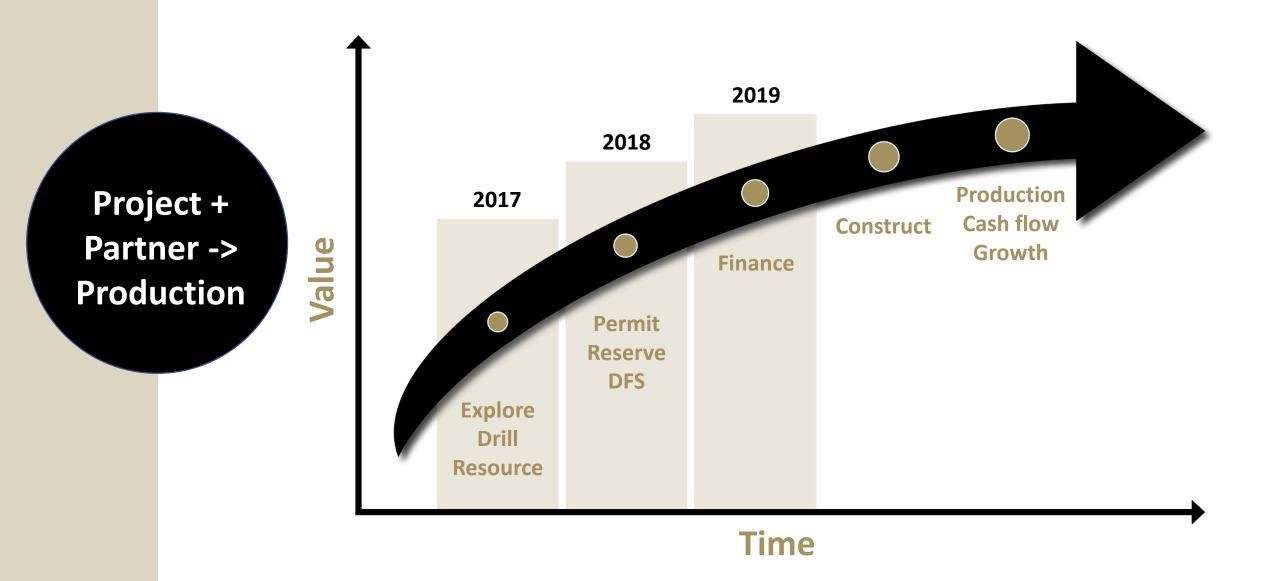
Salu Bulo – Gradient Array Survey Overview













Create value for Nusantara shareholders by:



Unlocking the substantial discount to project valuation



Securing project financing



Continuing exploration and enhancement of Awak Mas



Pursuing additional portfolio opportunities





Mineral Resource and Ore Reserves



Mineral Resource Estimate – May 2018⁴

Deposit	Classification	Tonnes (Mt)	Au Grade (g/t)	Contained Gold (Moz)
Awak Mas	Measured	-	-	-
	Indicated	36.4	1.4	1.62
	Inferred	3.1	1.0	0.10
	Sub-total	39.5	1.4	1.72
Salu Bulo	Measured	-	-	-
	Indicated	2.9	1.7	0.16
	Inferred	0.6	1.1	0.02
	Sub-total	3.6	1.6	0.18
Tarra	Measured	-	-	-
	Indicated	-	-	-
	Inferred	2.3	1.3	0.10
	Sub-total	2.3	1.3	0.10
	Measured	-	-	-
Total	Indicated	39.3	1.4	1.78
	Inferred	6.0	1.1	0.22
	Total	45.3	1.4	2.00

Ore Reserve Estimate – September 2018⁶

Deposit	Classification	Tonnes (Mt)	Au Grade (g/t)	Contained Gold (Moz)
Awak Mas	Proved	-	-	-
	Probable	24.1	1.28	0.99
Salu Bulo	Proved	Ψ.	-	-
	Probable	2.8	1.67	0.15
Total	Proved	-	-	-
	Probable	26.9	1.32	1.14
	Total	26.9	1.32	1.14

Note:

- 1. All Mineral Resources and Ore Reserves are completed in accordance with the 2012 JORC Code.
- 2. The Mineral Resource is reported at a cut-off grade of 0.5 g/t Au and constrained within US\$1,400 per ounce optimised pit shells.
- 3. The Ore Reserve is reported at a cut-off grade of 0.5 g/t Au and US\$1250 per ounce gold price
- 4. All figures are rounded to reflect appropriate levels of confidence. Apparent differences may occur due to rounding.



- 1. Nusantara ASX Announcement, 15 August 2017, Grid Power Secured for Awak Mas
- 2. Nusantara ASX Announcement, 15 March 2018, Awak Mas Long Term, Tenure and Ownership Secured.
- 3. Nusantara ASX Announcement, 4 April 2018, Significant Results for Awak Mas Eastern Drilling.
- 4. Nusantara ASX Announcement, 8 May 2018, Indicated Resource grows by a further 0.2 Moz.
- 5. Nusantara ASX Announcement, 18 April 2018, Nusantara delivers maiden 1.0 Moz Gold Ore Reserve
- 6. Nusantara ASX Announcement, 13 September 2018, Ore Reserve increases by 11% to 1.1. Moz
- 7. Nusantara ASX Announcement, 4 October 2018, Definitive Feasibility Study Confirms Robust, Long-Life, Low Cost Project
- 8. Nusantara ASX Announcement, 4 October 2018, Significant Near Mine Mineralisation Identified
- 9. Further resource drilling and technical studies are required to confirm inclusion of any grade uplift or any mine life extension in the Mine Plan and Ore Reserve
- 10. Further technical studies are planned to confirm metallurgical assumptions post DFS
- 11. Nusantara ASX Announcement, 12 December 2018, Awak Mas development boosted by Indonesia strategic partner.
- 12. Nusantara ASX Announcement, 19 December 2018, High grade results from near mine exploration
- 13. Nusantara ASX Announcement, 16 July 2019, Exploration Update, Benching at Awak Mas confirms high grade over print and Geophysics at Salu Bulo generates multiple new targets
- 14. Nusantara ASX Announcement, 30 July 2019, Quarterly Activities Report

Disclaimer



Nature of Document: This presentation has been prepared and issued by Nusantara Resources Limited (Company) to provide general information about the Company. The information in this document is in summary form and should not be relied upon as a complete and accurate representation of any matters that a reader should consider in evaluating the Company. While management has taken every effort to ensure the accuracy of the material in the presentation, neither the Company nor its advisers has verified the accuracy or completeness of the information, or any statements and opinions contained in this presentation.

Not an offer: This presentation and its contends are not an invitation, offer, solicitation or recommendation with respect to the purchase or sale of any securities in any jurisdiction and must not be distributed, transmitted, or viewed by any person in any jurisdiction where the distribution, transmission or viewing of this document would be unlawful under the securities or other laws of that or any other jurisdiction. This presentation is not a prospectus or any other offering document under Australian law (and will not be lodged with the Australian Securities and Investments Commission) or any other law.

Not financial product advice: Neither the Company nor any of its related bodies corporate is licensed to provide financial product advice in respect of the Company's securities or any other financial products. You should not act and refrain from acting in reliance on this presentation material. Nothing contained in this presentation constitutes investment, legal, tax or other advice. This presentation does not take into account the individual investment objectives, financial situation and particular needs of Company shareholders. Before making a decision to invest in the Company at any time, you should conduct, with the assistance of your broker or other financial or professional adviser, your own investigation in light of your particular investment needs, objectives and financial circumstances and perform your own analysis in order to satisfy yourself as to the accuracy and completeness of information, statements and opinions contained in this presentation and elsewhere before making any investment decision.

Forward looking statements: This presentation contains forward-looking information about the Company and its operations. In certain cases, forward-looking information may be identified by such terms as "anticipates", "believes", "should", "could", "estimates", "target", "likely", "plan", "expects", "may", "intend", "shall", "will", or "would". These statements are based on information currently available to the Company and the Company provides no assurance that actual results will meet management's expectations. It is recognized that it is common practice for a company to comment on and discuss its exploration in terms of target size and type. All statements contained in this presentation by the Company which refer to the potential quantity and grade of the target is accompanied by a detailed explanation of the basis for the statement. Forward-looking statements are subject to risk factors associated with the Company's business, many of which are beyond the control of the Company. It is believed that the expectations reflected in these statements are reasonable but they may be affected by a variety of variables and changes in underlying assumptions which could cause actual results or trends to differ materially from those expressed or implied in such statements. There can be no assurance that actual outcomes will not differ materially from these statements.

Disclaimer: No representation or warranty, express or implied, is made by the Company that the material contained in this presentation will be achieved or proved correct. Except for statutory liability which cannot be excluded, each of the Company, its directors, officers, employees, advisors and agents expressly disclaims any responsibility for the accuracy, fairness, sufficiency or completeness of the material contained in this presentation, or any opinions of beliefs contained in this document, and excludes all liability whatsoever (including in negligence) for any loss or damage which may be suffered by any person as a consequence of any information in this presentation or any effort or omission there from. The Company is under no obligation to update or keep current the information contained in this presentation or to correct any inaccuracy or omission which may become apparent, or to furnish any person with any further information. Any opinions expressed in the presentation are subject to change without notice.

Competent Persons Statement



The information in this announcement that relates to the Ore Reserves of Nusantara Resources is summarised from publicly available reports as released to the ASX of the respective companies. The results are duly referenced in the text of this report and the source documents noted above.

Exploration and Resource Targets

Any discussion in relation to the potential quantity and grade of Exploration Targets is only conceptual in nature. While Nusantara Resources may report additional JORC compliant resources for the Awak Mas Gold Project, there has been insufficient exploration to define mineral resources in addition to the current JORC compliant Mineral Resource inventory and it is uncertain if further exploration will result in the determination of additional JORC compliant Mineral Resources.

Exploration Results

The information in this report which relates to Exploration Results is based on, and fairly represents, information compiled by Mr Colin McMillan, (BSc) for Nusantara Resources. Mr McMillan is an employee of Nusantara Resources and is a Member of the Australian Institute of Mining and Metallurgy (AusIMM No: 109791).

Mr McMillan has sufficient experience that is relevant to the style of mineralisation and type of deposit under consideration and to the activity being undertaken to qualify as a Competent Person as defined in the 2012 Edition of the "Australasian Code for Reporting of Exploration Results, Mineral Resources and Ore Reserves". Mr McMillan consents to the inclusion in the report of the matters based on this information in the form and context in which it appears.

Mineral Resources

The information in this report that relates to the Mineral Resource Estimation for the Awak Mas Gold Project is based on and fairly represents information compiled by Mr Adrian Shepherd, Senior Geologist, (BSc), MAusIMM CP, for Cube Consulting Pty Ltd. Mr Shepherd is an employee of Cube Consulting Pty Ltd and is a Chartered Professional geologist and a current Member of the Australian Institute of Mining and Metallurgy (AusIMM No: 211818).

Mr Shepherd has sufficient experience that is relevant to the style of mineralisation and type of deposit under consideration and to the activity being undertaken to qualify as Competent Person as defined in the 2012 Edition of the "Australasian Code for Reporting of Exploration Results, Mineral Resources and Ore Reserves". Mr Shepherd consents to the inclusion in the report of the matters based on this information in the form and context in which it appears.

Ore Reserves

The information in this report that relates to the Ore Reserves Estimation for the Awak Mas Gold Project is based on and fairly represents information compiled by Mr David Varcoe, Principal Mining Engineer, for AMC Consulting Pty Ltd. Mr Varcoe is an employee of AMC Consulting Pty Ltd and is a current Fellow of the Australian Institute of Mining and Metallurgy (AusIMM No: 105971). Mr Varcoe has sufficient experience that is relevant to the style of mineralisation and type of deposit under consideration and to the activity being undertaken to qualify as Competent Person as defined in the 2012 Edition of the "Australasian Code for Reporting of Exploration Results, Mineral Resources and Ore Reserves". Mr Varcoe consents to the inclusion in the report of the matters based on this information in the form and context in which it appears.

Metallurgy

The information in this report that relates to metallurgy and metallurgical test work and findings for Awak Mas Gold Project is based, and fairly represents information compiled by Mr John Fleay, Manager Metallurgy, FAusIMM, for Minnovo Pty Ltd. Mr Fleay is an employee of Minnovo Pty Ltd and is a current Member of the Australian Institute of Mining and Metallurgy (AusIMM No: 320872).Mr Fleay has sufficient experience that is relevant to the style of mineralisation and type of deposit under consideration and to the activity being undertaken to qualify as Competent Persons as defined in the 2012 Edition of the "Australasian Code for Reporting of Exploration Results, Mineral Resources and Ore Reserves". Mr Fleay consents to the inclusion in the report of the matters based on this information in the form and context in which it appears.

New Information or Data

Nusantara Resources confirms that it is not aware of any new information or data that materially affects the information included in the original market announcements and, in the case of estimates of Mineral Resources, Ore Reserves, production targets, and the forecast financial information derived from a production target, which all material assumptions and technical parameters underpinning the estimates in the relevant market announcement continue to apply and have not materially changed. The Company confirms that the form and context in which the Competent Person's findings are presented have not materially changed from the original market announcement.