# Beginning of a new chapter for an Asia-Pacific gold giant

Transitioning from exploration to development at the 3.2Moz Misima Gold Project, PNG

Investor Presentation | July, 2020 Andrew Corbett, Managing Director

- ✓ JORC Resource update completed
- ✓ PFS underway
- ✓ Ore Reserve targeted for late 2020



### **Disclaimer**

#### **Forward Looking Statements**

Certain statements contained in this presentation, including information as to the future financial or operating performance of Kingston Resources Limited ("KSN") and its projects, are forward looking statements. Such forward looking statements:

- include, among other things, statements regarding incomplete and uncertain proposals or targets, production and prices, operating costs and results, capital expenditures, and are or may be based on assumptions and estimates related to future technical, economic, market, political, social and other conditions;
- are necessarily based upon a number of estimates and assumptions that, while considered reasonable by KSN, are inherently subject to significant technical, business, economic, competitive, political and social uncertainties and contingencies; and
- involve known and unknown risks and uncertainties that could cause actual events or results to differ materially from estimated or anticipated events or results reflected in such forward looking statements.

KSN disclaims any intent or obligation to update publicly any forward looking statements, whether as a result of new information, future events or results or otherwise. The words "believe", "expect", "anticipate", "indicate", "contemplate", "target", "scope", "plan", "intends", "continue", "budget", "estimate", "may", "will", "schedule" and similar expressions identify forward looking statements. All forward looking statements made in this presentation are qualified by the foregoing cautionary statements. Recipients are cautioned that forward looking statements are not guarantees of future performance and accordingly investors are cautioned not to put undue reliance on forward looking statements due to the inherent uncertainty therein.

#### Disclaimer

No representation or warranty, express or implied, is made as to the fairness, accuracy, completeness or correctness of the information, opinions and conclusions contained in this presentation. To the maximum extent permitted by law, none of KSN, its directors, employees or agents, nor any other person accepts any liability, including, without limitation, any liability arising out of fault of negligence, for any loss arising from the use of the information contained in this presentation. In particular, no representation or warranty, express or implied is given as to the accuracy, completeness or correctness, likelihood of achievement or reasonableness or any forecasts, prospects or returns contained in this presentation nor is any obligation assumed to update such information. Such forecasts, prospects or returns are by their nature subject to significant uncertainties and contingencies.

The information contained in this presentation is for informational purposes only and does not constitute an offer to issue, or arrange to issue, securities or other financial products. The information contained in this presentation is not investment or financial product advice and is not intended to be used as the basis for making an investment decision. The presentation has been prepared without taking into account the investment objectives, financial situation or particular needs of any particular person. Before making an investment decision, you should consider, with or without the assistance of a financial adviser, whether an investment is appropriate in light of your particular investment needs, objectives and financial circumstances. Past performance is no guarantee of future performance.

#### **Competent Persons Statement**

The information in this report that relates to Exploration Results and Mineral Resources is based on information compiled by Mr Stuart Hayward (BSc (Geology)) MAIG, a Competent Person who is a member of the Australian Institute of Geoscientists. Mr Hayward is an employee of the Company and has sufficient experience that is relevant to the style of mineralisation and type of deposit under consideration and to the activity being undertaken to qualify as a Competent Person as defined in the 2012 Edition of the "Australasian Code for Reporting of Exploration Results, Mineral Resources and Ore Reserves". Mr Hayward consents to the inclusion in this report of the matters based upon the information in the form and context in which it appears.

Kingston confirms that it is not aware of any new information or data that materially affects the information included in all ASX announcements referenced in this release, and that all material assumptions and technical parameters underpinning the estimates in these announcements continue to apply and have not materially changed.

#### **Exploration by Other Explorers**

This presentation contains information sourced from the reports of Other Explorers. References to the original reports are provided as footnotes where the information is cited in this presentation. KSN does not vouch for the accuracy of these reports. KSN has taken the decision to include this information as it is in the public domain and as we assess it to be of relevance to shareholders and investors.

# **Investment Snapshot**

- ASX-listed gold explorer and developer (ASX: KSN)
- Two high-quality projects PNG and WA
- Misima Gold Project, PNG (KSN: 100%¹):
  - 3.2Moz Au & 18.2Moz Ag Resource with significant exploration upside
  - Extensive mining history significantly de-risks future development
  - Pre-Feasibility Study underway, aim to complete in 2020
  - Aiming to be the next low-cost, large-scale gold producer in the Asia-Pacific
- Livingstone Gold Project (KSN 75%), WA:
  - High-grade gold discovery in WA's Bryah Basin
  - **Drilling** to commence in July 2020

Funded to deliver key investment catalysts with PFS and Ore Reserve targeted by year-end







# Capital Structure, Board & Management

### **Share Price**

A\$0.17

### **Issued Shares**

217M

### Market Cap

\$37M

### **Enterprise Value**

\$29M

#### Cash

(proforma 31-Mar-20 for 27 May \$6.4m placement)

\$8.4M

Board & Management					
Tony Wehby	Chairman				
Mick Wilkes	Non-Executive Director				
Stuart Rechner	Non-Executive Director				
Andrew Corbett	Managing Director				
Chris Drew	Chief Financial Officer				
Stuart Hayward	Chief Geologist				
Charles Yobone	Project Manager				

Top Shareholders					
Winchester Investments	15.7%				
Delphi	9.0%				
Farjoy	7.0%				



# Misima Gold Project: Overview and Key Statistics

#### Location

- Papua New Guinea
- Province Milne Bay
- Misima Island, 600km east of Port Moresby

#### **Tenement**

 One Exploration Licence, EL1747 - 180km<sup>2</sup>, a single licence that covers the bulk of Misima Island

#### Mineralisation

- · Carbonate Base Metal Au
- Gold mineralisation:
  - · Low-sulphidation epithermal
  - Multi-phase
  - · High-grade associated with later event

#### Planned mining & processing

- Open pit large scale
- Conventional crush grind CIL to produce gold-silver doré estimate 5Mtpa plant
- Historical recoveries Au 91.7%, Ag 50%

#### Workforce and access

- Residential and FIFO (100+ Misimans currently working FIFO around PNG)
- Direct flights from Port Moresby three times per week

#### Misima Island

- Population estimate +20,000
- · Good access with three commercial flights per week
- · Accommodation, roads, hospital, limited power
- Average rainfall approx. 3,500mm pa



#### **Misima Gold Project location**

Deposit	Oxide	kide Classification Cutoff		Tonnes	Gold	Silver	Au Moz	Ag Moz
			g/t Au	Mt	g/t Au	g/t Ag		
	Sub-total	Indicated	0.4	48.2	0.95	5.7	1.47	8.8
Umuna Witin USD\$1700 Pit Shell	Sub-total	Inferred	0.4	46.3	0.90	8.0	1.34	11.9
	Total	Combined		94.5	0.93	5.6	2.81	20.7
Umuna Extension outside USD\$1700 Pit	Primary	Inferred	0.8	3.4	1.40	4.1	0.20	0.5
Umuna Total Resource	Indicated			48.2	0.95	5.7	1.47	8.8
Umuna Total Kesource	Inferred			49.7	0.93	7.7	1.54	12.4
U	muna TOTA	AL RESOURCE		97.9	0.94	6.7	3.01	21.2
Ewatinona Total Within	Sub-total		0.4	1.7	0.90	2.8	0.05	0.2
USD\$1700 Pit Shell	Inferred 0.4			5.8	0.80	3.1	0.15	0.6
Ewatinona TOTAL				7.5	0.83	3.0	0.20	0.7
	Indicated			49.9	0.95	5.7	1.52	8.9
MISIMA	Inferred			55.6	0.92	7.7	1.64	13
	MISIMA TOTAL					6.5	3.21	21.9

#### Misima Mineral Resource estimate

(see ASX announcement on 21 May 2020 for further detail)

# **Kingston Project Development Strategy**

- Development underpinned by existing 3.2Moz Resource
- Resource update released 21 May 2020:
  - 106Mt @ 0.93g/t Au for 3.21Moz
  - Indicated Resource of 49.9Mt @ 0.95g/t for 1.52Moz
- Ewatinona confirmed as key starter-pit
- Mining studies to commence shortly with appointment of study manager anticipated in May
- PFS completion targeted by Q4 2020 historical data to accelerate process and improve accuracy of estimates
- Ore Reserve targeted by end of 2020
- · EIS baseline work now underway, lead consultant appointed
- Lodgement of EIR anticipated in coming months, formally commencing environmental approval process

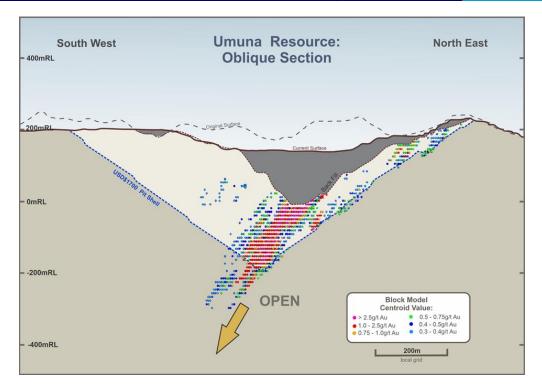


Historical photograph of Misima mill

# **Pre-Feasibility Study Underway**

### "Following Placer's pathway to production"

- Leveraging 15 years of production history to feed the mining studies
  - Placer processed 90Mt over 15yrs of production
- 1.52Moz total Indicated Resource available for conversion to Ore Reserves.
- Historical information held by KSN to improve accuracy and speed of PFS:
  - Plant to replicate successful Placer design,
  - Haul roads, port, airstrip in place,
  - Pit, plant, camp, haul road, waste dump, port locations all unchanged,
  - Geotechnical and metallurgical information well understood.



Umuna Resource within pit-shells shows high component of Indicated ounces inside US\$1400 pit shell

At 0.4 g/t cut off	Total In-pit Ounces (Moz)	Indicated Ounces (Moz)	Inferred Ounces (Moz)
Umuna US\$1400/oz	2.49	1.43	1.09
Umuna US\$1500/oz	2.62	1.44	1.20
Umuna US\$1600/oz	2.75	1.46	1.29
Umuna US\$1700/oz	2.81	1.47	1.34
Umuna US\$1800/oz	2.87	1.48	1.40

# Misima History: Profitable Production, Ultra-Low Costs

- 130-year mining history gold first discovered in 1889
- Misima open pit operated by Placer Pacific from 1989 to 2001 – closed when the gold price was below US\$300/oz
- Historical production (1989-2004) averaged
   230,000ozpa with peak production of 370,000oz in 1992
- Average LOM cash cost US\$218/oz, with 91.7% recovery and very low-cost processing<sup>2</sup>
- Straightforward, well-understood geology and metallurgy – significantly de-risks future mine development

Misima statistics from Placer Pacific Annual Reports 1989 – 2004 <sup>1</sup>							
Reserves at end of 1990	1.9Moz						
Reserve grade at end of 1990	1.26g/t Au						
Grade milled between 1991 and 2004 (inclusive)	1.53g/t Au						
Gold produced between 1991 and 2004 (inclusive)	3.3Moz						
Grade reconciliation between Reserves and Milled	121%						
Production reconciliation compared to 1990 estimate	172%						
Average cash cost over LOM	US\$218/oz						
Average price received over LOM	US\$345/oz						
Margin	US\$128/oz						
Margin	37%						



<sup>1.</sup> Placer Annual Reports 1989 to 2004, Placer Archive

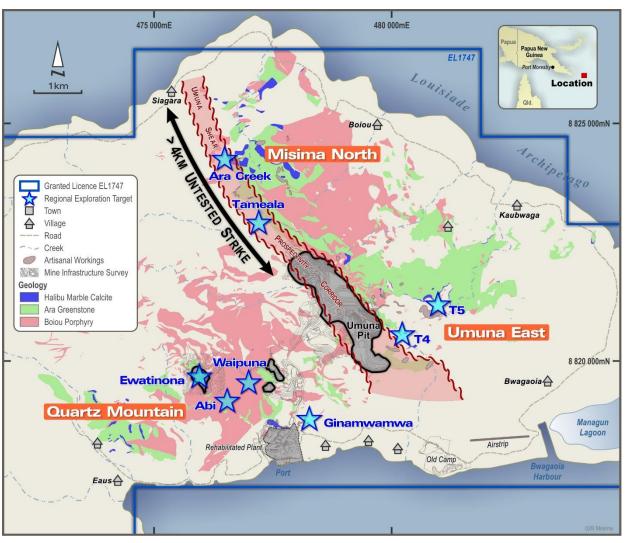
<sup>2.</sup> Kennedy, 1994, AUSIMM, "Misima Mines milling operation: one of the World's lowest cost conventional gold extraction plants"

<sup>3.</sup> Wood MacKenzie - Metals Cost League Reporting Tool

# Kingston Exploration Strategy

- Current 3.0Moz Umuna Resource is open at depth and drillconstrained
- Exploration focus remains near-surface mineralisation
- Key exploration targets include:
  - Quartz Mountain: 200koz resource at Ewatinona, mineralisation open at depth and along strike
  - **Misima North:** >4km untested strike, structural targets with potential for Umuna repeats
  - Umuna East: ~1.8km strike, evidence of high grade, shallow mineralisation

Drilling programs over the past nine months have successfully targeted shallow mineralisation across several key prospects at Misima

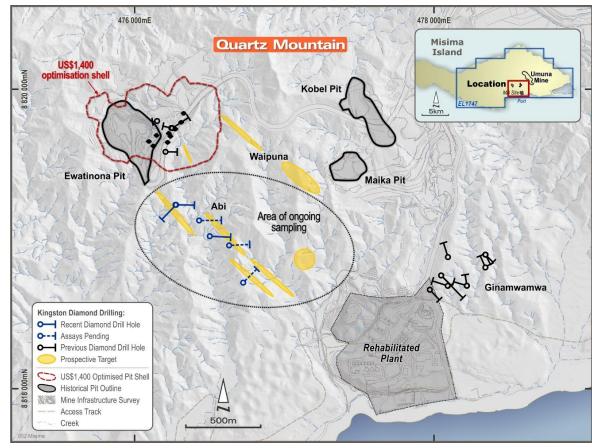


Misima Gold Project target areas

### **Starter Pit: Quartz Mountain**

### 200koz Resource within a broader gold corridor

- Ewatinona drilling program highlights include<sup>1</sup>
  - 20.0m @ 1.81g/t Au from 78m, incl. 3m @ 7.48g/t Au
  - 16.0m @ 2.16g/t Au, incl. 7m @ 3.83g/t Au from 37m
  - 15.7m @ 1.60g/t Au from 40m, incl. 7.0m @ 3.19g/t Au
  - 10.2m @ 3.68g/t Au from 10m, incl. 4m @ 7.15g/t Au
  - 15.6m @ 1.18g/t Au from 49.6m
  - 14.0m @ 1.64g/t Au from 163m
  - 13.5m @ 1.26g/t Au, incl. 10.5m @ 1.43g/t Au from 146m
  - 12.0m @ 1.33g/t Au from 22m
- Significantly enhanced geological understanding
- A new and exciting discovery at Abi:
  - 23.6m @ 2.91g/t Au from 7.4m, incl. 13.5m @ 4.60g/t Au from 17.5m
- Drilling planned to follow up initial success at Abi and continue Resource infill and extensional work at Ewatinona



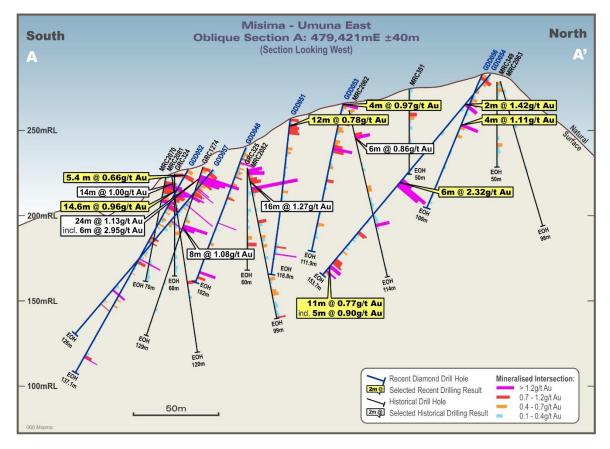
Quartz Mountain regional gold corridor with historic pits and recent drilling.

Quartz Mountain area produced 147,000oz @ 1.77g/t Au under Placer

# **Near Mine Surface Target: Umuna East**

### Widespread gold enrichment at surface

- Historical sampling and drilling by Placer defined widespread supergene enrichment east of the Umuna Pit
- Field work has confirmed large-scale mineralised trends
- Historical underground workings to the east at Dee Cubed
- Initial drill program completed Q4 2019, highlights include<sup>1</sup>
  - 12.0m @ 1.31g/t Au from 2m
  - 14.6m @ 0.96g/t Au from 11.4m
  - 6.0m @ 2.32g/t Au from 80m
  - 10.0m @ 0.96g/t Au from 28m
- Recent trench results also very positive<sup>2</sup>
  - 26.0m @ 2.56g/t Au incl. 11m @ 4.69g/t, incl. 7m @ 6.70g/t
  - 12.5m @ 1.78g/t Au incl. 5.5m @ 2.44g/t
  - 5.5m @ 8.16g/t Au incl. 3.5m @ 12.31g/t Au



Umuna East cross section highlighting recent and historic drilling

See KSN ASX announcement 29/1/2020

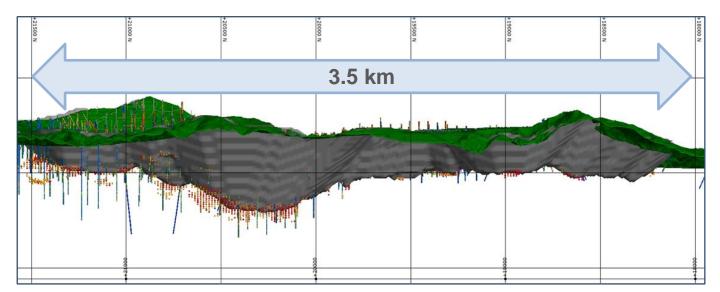
<sup>2.</sup> See KSN ASX announcement 12/03/2020

# **Umuna Deposit: 3.0Moz Resource – 52% Indicated**

### Umuna: 94.5Mt @ 0.93g/t Au, 5.6g/t Ag

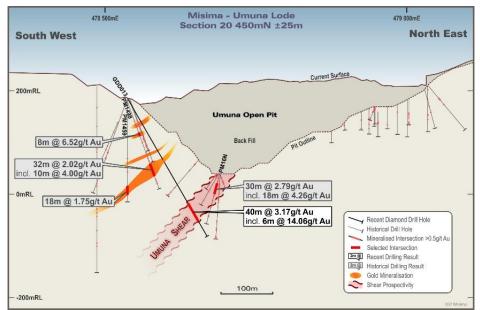
Exceptional Resource upside potential:

- Umuna open pit previously produced over 3.5Moz Au
- Resource is drill constrained, potential to increase ounces at depth and to the north
- Shallow drilling with average hole depth ~119m and only 9% of holes exceeding 200m



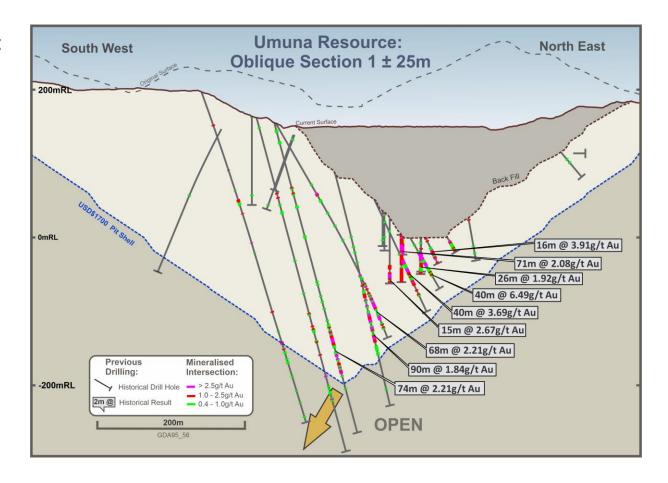
### Umuna drilling highlights<sup>1</sup>:

- 40m @ 3.17g/t Au and 10.88g/t Ag from 234m, incl.
  - 6m @ 14.06g/t Au and 13.33g/t Ag from 268m
- 27m @ 1.08g/t Au and 4.09g/t Ag from 129m
- 56m @ 1.01g/t Au and 7.1g/t Ag from 110m
- 10m @ 1.25g/t Au and 1.4g/t Ag from 92m
- 10m @ 1.76g/t Au and 1.5g/t Ag from 151m



# **Umuna Deposit: High grade structures**

- Umuna hosts a number of high grade structures inside a broader mineralised corridor
- Intersections within the higher grade structures include<sup>1</sup>:
  - 84m @ 7.20g/t Au
  - 20m @ 17.04g/t Au
  - 36m @ 8.50g/t Au
  - 64m @ 4.13g/t Au
  - 40m @ 6.49g/t Au
  - 78m @ 2.76g/t Au
  - 57m @ 3.39g/t Au
  - 90m @ 1.84g/t Au
  - 66m @ 2.40g/t Au
  - 68m @ 2.21g/t Au
  - 71m @ 2.08g/t Au
  - 40m @ 3.69g/t Au
  - 76m @ 1.88g/t Au
  - 52m @ 2.51g/t Au
  - 31m @ 4.04g/t Au



<sup>1.</sup> For JORC Resource & Exploration tables see KSN.ASX announcement 21 May 2020

# Misima: Community Support the Key to Success

- 130-year history of artisanal mining
- Skilled resident workforce, with over 100 FIFO Misima residents
- Kingston Project Manager, Charles Yobone, working closely with local landowners
- Strong local support of Kingston's program, residents keen to see mine re-open

	Misima locals	PNG nationals	Expatriates
Placer 1989-03	79%	5%	17%
Kingston current	78%	20%	2%

- Community development roadmap in place that underpins strong engagement:
  - Identify landowner priorities
  - Community meetings
  - Local employment
  - Community support projects
  - Identify sustainable business opportunities

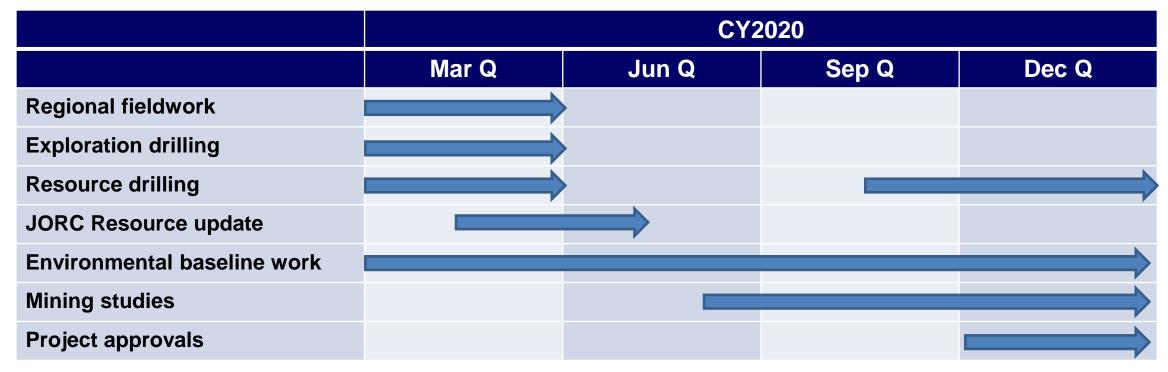


Misima Councillors' meeting



Misima School's year 7 excursion to core yard

# Misima: Active Work Program Advancing



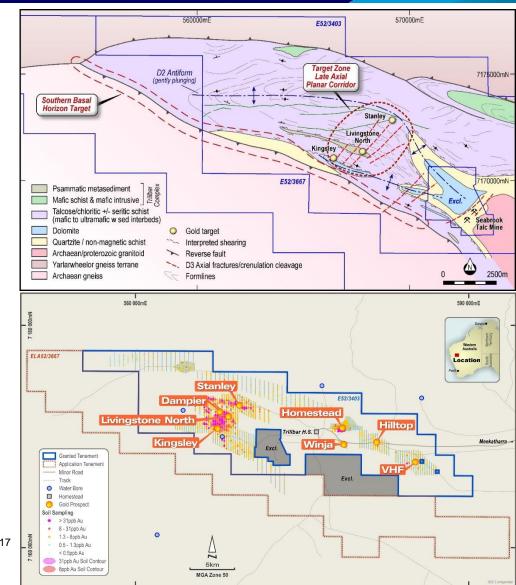
Moving from exploration to development focus

- Environmental baseline work ongoing, EIS expenditure to step up post PFS
- Mining studies underway, PFS Study Manager appointed
- Targeting PFS and reserve by end of 2020
- Once drilling can restart, focus will be on resource definition.

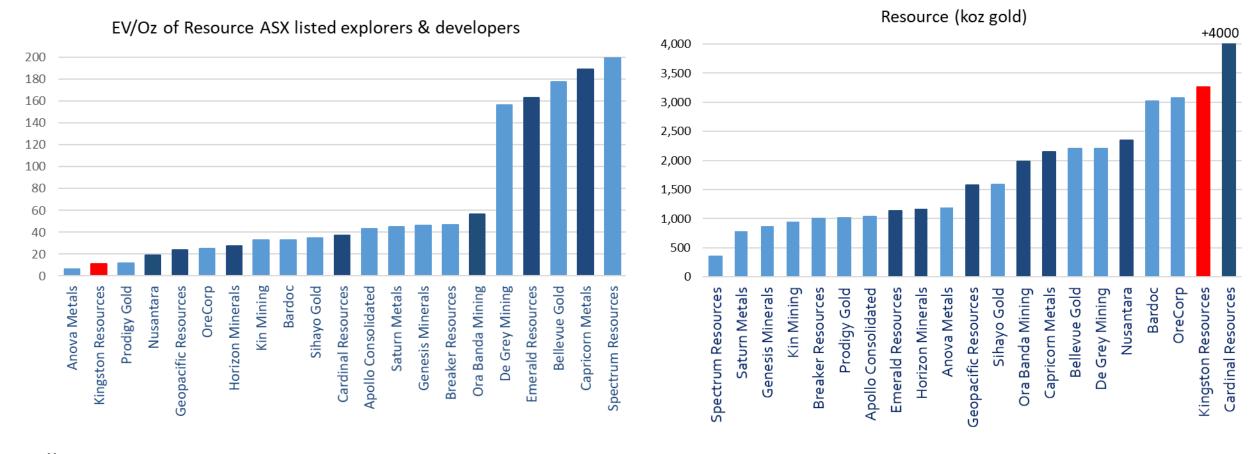
# Livingstone Gold Project, WA (75%)

- Located 140km NW of Meekatharra in Western Australia
- Kingsley prospect discovered in 2018 below auger soil anomaly
- Homestead Prospect contains a 49,000oz JORC 2004 Resource<sup>1</sup>, with shallow high-grade intersections including:
  - 18m @ 7.85g/t Au from 68m
  - 5m @ 20.5g/t Au from 3m
  - 7m @ 12.59g/t Au from 35m
- Best intercepts at Kingsley from initial 2018 drilling included<sup>2</sup>:
  - 1m @ 100.25g/t Au from 88m
  - 15m @ 4.66g/t Au from surface
- Follow-up RC drilling at Kingsley in 2019, best results include<sup>3</sup>:
  - 10m @ 11.95g/t Au from 20m
  - 5m @ 3.68 g/t Au from 12m
  - 2m @ 13.88g/t Au from 71m

- 1. KSN announcements 29/11/16 and 12/4/17
- 2. KSN announcement 5/11/18
- 3. KSN announcement 24/9/19



# **Peer Comparison**



#### Notes:

- EV calculated as market capitalisation as at 30 April 2020 plus net debt as at 31 March 2020
- Resource ounces used are Total Resources and include varying compositions of Measured, Indicated and Inferred.
- Companies which have released a BFS/DFS are shaded dark blue, remaining companies are at an earlier stage of exploration/development.
- Cautionary Statement: The companies included in the above tables and graphs have a varying composition of measured, indicated and inferred resource and are at various stages of development, they are not intended to be identical in nature to Kingston Resources.
- For data sources please see Slide 24

# Top 25 Australian and PNG gold deposits

Top 25 Aust	ralian and PNG gold deposits	1		Total Resource <sup>1</sup>			
				Ore	Grade	Contained Au	
No.	Location	Mine	Owner	mt	g/t	Moz	
1	PNG	Lihir	Newcrest	690	2.30	50.0	
2	Australia	Cadia/Ridgeway	Newcrest	3,170	0.37	38.0	
3	PNG	Wafi-Golpu	Newcrest/Harmony Gold	1,000	0.83	26.0	
4	Australia	Boddington	Newmont	835	0.64	17.3	
5	Australia	Golden Mile	Newmont / Barrick	273	1.33	11.7	
6	PNG	Porgera	Barrick / Zijin	76	4.53	11.1	
7	Australia	Tropicana	Anglogold / IGO	136	1.76	7.7	
8	Australia	Granny Smith	Gold Fields	39	5.70	7.1	
9	Australia	Tanami	Newmont	45	4.80	7.0	
10	Australia	Telfer	Newcrest	229	0.88	6.5	
11	Australia	Lake Cowal	Evolution	200	0.95	6.1	
12	Australia	Sunrise Dam	Anglogold / Ashanti	96	1.93	5.9	
13	Australia	Gruyere	Goldfields/Gold Road	140	1.29	5.8	
14	Australia	Duketon	Regis	186	0.93	5.6	
15	Australia	Carosue Dam	Saracen	80	1.90	5.0	
16	Australia	Gwalia	St Barbara	23	6.50	4.8	
17	Australia	Jundee	Northern Star	38	3.55	4.3	
18	PNG	Hidden Valley	Harmony Gold	89	1.43	4.1	
19	Australia	King of the Hills	Red 5	91	1.40	4.1	
20	Australia	St Ives	Gold Fields	34	3.47	3.8	
21	Australia	Thunderbox	Saracen	66	1.70	3.6	
22	Australia	Mt Morgans	Dacian	55	2.00	3.5	
23	PNG	Misima	Kingston Resources	106	0.93	3.2	
24	Australia	Mungari	Evolution	51	1.59	2.6	
25	Australia	Big Bell	Westgold	24	2.75	2.1	

<sup>1.</sup> Total Resource includes varying compositions of Measured, Indicated and Inferred resources. For data sources please see Slide 24

# **Key Investment Takeaways**

- ✓ Exceptional large-scale production opportunity at the Misima Gold Project in PNG
- ✓ Significantly de-risked given extensive production history
- ✓ Existing 3.2Moz JORC Resource provides the backbone of exploration and development strategy
- ✓ Mining studies and approvals underway
- ✓ Misima ticks all the boxes: proven geological setting, proven production history, high-quality untested exploration targets
- ✓ Drilling the high-grade Livingstone Gold Project in WA
- ✓ Experienced board and management team with proven track record of project development

Kingston Resources is on track to become a significant new ASX-listed gold developer operating in the Asia-Pacific region over the next 12 months.



Historical photograph of Misima mill, circa 1990s



Current work program at the 2.8Moz Misima
Gold Project

## **Contact**

**Andrew Corbett – Managing Director** 

**Chris Drew – Chief Financial Officer** 

**P:** +61 2 8021 7492

E: info@kingstonresources.com.au

#### **Kingston Resources Limited**

Suite 201/110 Pacific Highway,

North Sydney, NSW 2060

www.kingstonresources.com.au

Research Coverage	
Canaccord	Reg Spencer
Acova Capital	Michael Evans
Bridge Street Capital Partners	Dr Chris Baker







# Appendix: PNG – A large growing global commodities nation

- Proven mining jurisdiction
  - Successful mining track record over long term
  - Globally significant mining projects
- Major global producer of gold and LNG
  - 2.3Moz pa Au production (15<sup>th</sup> largest global producer)<sup>1</sup>
  - 9.5bcm LNG exports (10<sup>th</sup> largest global producer)<sup>2</sup>
- Strong investment pipeline driving significant growth<sup>3</sup>
  - Papua LNG US\$13bn approved (56% of GDP)
  - P'nyang LNG US\$3b pending approval (13% of GDP)
  - Wafi Golpu US\$2.8b pending approval (12% of GDP)



- 1. USGS Mineral Commodity Summaries 2019
- 2. BP Statistical Review of World Energy 2019
- 3. Company websites, World Bank estimates

# **Appendix: Misima Resource**

				Tonnes	Gold	Silver	Au Moz	Ag Moz
			g/t Au	Mt	g/t Au	g/t Ag		
	Oxide	Indicated	0.4	4.6	0.74	12.6	0.11	1.9
	Oxide	Inferred	0.4	8.5	0.81	16.5	0.22	4.5
Umuna	Duimana	Indicated	0.4	43.6	0.97	4.9	1.36	6.9
within USD\$1700	Primary	Inferred	0.4	37.8	0.92	6.1	1.12	7.4
Pit Shell	Sub-total	Indic	ated	48.2	0.95	5.7	1.47	8.8
	Sub-total	Infe	rred	46.3	0.90	8.0	1.34	11.9
	Total	Comb	ined	94.5	0.93	5.6	2.81	20.7
Umuna Extension outside USD\$1700 Pit	Primary	Inferred	0.8	3.4	1.40	4.1	0.20	0.5
Umuna Total Resource	Indicated			48.2	0.95	<i>5.7</i>	1.47	8.8
Omuna Total Resource	Inferred			49.7	0.93	7.7	1.54	12.4
Umuna TOTAL RESOURCE				97.9	0.94	6.7	3.01	21.2
	Oxide	Inferred	0.4	1.9	0.71	4.0	0.05	0.2
Ewatinona	Primary	Indicated	0.4	1.6	0.92	2.7	0.05	0.1
within USD\$1700	rillialy	Inferred	0.4	3.9	0.85	2.7	0.11	0.3
Pit Shell	Sub-total	Indic	ated	1.7	0.90	2.8	0.05	0.2
	Inferred		5.8	0.80	3.1	0.15	0.6	
Ewat	Ewatinona TOTAL				0.83	3.0	0.20	0.7
MISIMA	Indicated		49.9	0.95	5. <i>7</i>	1.52	8.9	
IVIISIIVIA	Inferred			55.6	0.92	7.7	1.64	13
MIS	SIMA TOTA	AL		105.5	0.93	6.5	3.21	21.9

# **Appendix: Misima Production Advantage**

#### Papua New Guinea:

- Proven geological domain
- Large scale Au + Cu projects
- PNG is currently 15th largest gold producer globally, 60 tonnes pa

#### Misima:

- Island location, Melanesian culture
- Supportive local landowners
- Today +100 Misima residents doing FIFO within PNG
- Trained, experienced mine workers

#### **Approvals:**

- Transparent, stable mining regulations and approvals process
- Approved as a special mining lease (SML1)
- Fully rehabilitated and converted to an EL in 2012

#### **Historical mining parameters:**

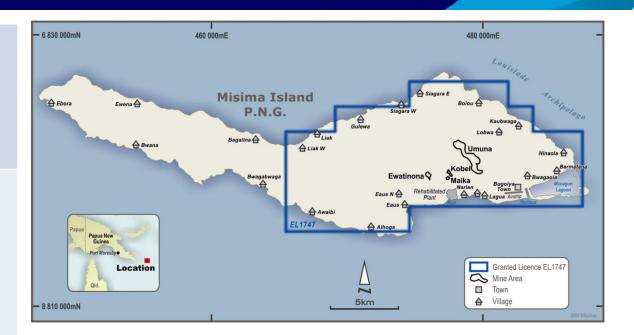
- < 400m above sea level</li>
- Low strip
- Low cost drill & blast
- Large scale fleet

#### **Current Infrastructure:**

- Commercial airport, 3 flights per week
- Hospital, schools, housing
- Two ports, deep and shallow water
- Power: hydro-electric and diesel

#### **Proven metallurgy:**

- High recovery
- Free mill + coarse grind
- Low bond work index
- Low cost processing



# **Appendix: Data Sources**

EV/Oz and Total Resource Charts - Slide 16 - Resource data for the included companies is sourced from the following announcements or reports

Company	Release Date	Announcement/Report	
Anova Metals	18 Oct 2019	2019 Annual Report	ſ
Apollo Consolidated	28 April 2020	Corporate Presentation	
Bardoc	17 March 2020	Bardoc PFS confirms potential for long-life gold project	
Bellevue Gold	24 Feb 2020	Bellevue Resource increases 23% - Maiden Resource at Deacon	
Breaker Resources	11 Oct 2019	2019 Annual Report	
Capricorn Metals	17 April 2020	Gold Reserves Increase 35% to 1.2 Million Ounces	
Cardinal Resources	18 April 2018	NI 43-101 Mineral Resource Estimation Technical Report	
De Grey Mining	2 April 2020	Total Gold Mineral Resource increases to 2.2Moz	
Emerald Resources	26 Sept 2019	2019 Annual Report	
Geopacific Resources	22 March 2019	2018 Annual Report	
Genesis Minerals	19 Feb 2020	Investor Presentation	
Horizon Minerals	10 Feb 2020	Investor Presentation	
Kin Mining	18 Feb 2020	Investor Presentation	
Kingston Resources	27 Nov 2017	Misima JORC Resource 2.8Moz Au	
Nusantara	28 April 2020	Mineral Resource increases 18% to 2.35M ounces	
OreCorp	10 March 2020	Investor Presentation	
Ora Banda	28 April 2020	Investor Presentation	
Prodigy Gold	19 Feb 2020	Investor Presentation	
Saturn Metals	14 Oct 2019	Apollo Hill Resource Upgrade	
Sihayo Gold	3 August 2018	Feasibility Study Completion	
Spectrum Resources	21 Feb 2020	Penny West Exploration Update	
Top 25 Deposits Table – Slide 17 - Resource	data for each of the included company'	s deposits is sourced from the following announcements or reports	
Company	Release Date	Announcement/Report	
AngloGold Ashanti Ltd.	Available on website	2017 Mineral Resource and Ore Reserve Report	
Barrick Mining Corp.	13 Febaruary 2019	2018 Mineral Resource and Ore Reserve Statement	
Dacian Gold Ltd.	6 August 2018	Measured and Indicated Resources an Mt Morgans Increases 11% to 2.5Moz	
Evolution Mining Ltd.	19 October, 2018.	2018 Annual Report	
Gold Fields Ltd.	Available on website	2017 Mineral Resources and Mineral Reserves Supplement	
Gold Road Resources Ltd.	13 March 2019	Annual Mineral Resource and Reserve Statement	
Harmony Gold Ltd.	Available on website	2018 Mineral Resources and Mineral Reserves Supplement	
Independence Group Ltd.	20 February 2019.	2018 Mineral Resource and Ore Reserve Statement	
Newcrest Mining Ltd	14 February 2019	2018 Mineral Resources and Ore Reserve Statement	
Newmont Mining Corp.	21 February 2019	2018 Mineral Resource and Ore Reserve Statement	
Northern Star Resources Ltd	21 August 2018	2018 Annual Report	
Red 5 Ltd	20 May 2019	Company Announcement	
Regis Resources Ltd.	25 October 2018	2018 Annual Report	
Saracen Mineral Holdings Ltd.	5 September 2018	2018 Annual Report	
St Barbara Ltd.	14 September 2018	2018 Annual Report	