



**Nature of this document**: The purpose of this presentation is to provide general information about Xanadu Mines Limited (the 'Company'). Unless otherwise stated herein, the information in this presentation is based on the Company's own information and estimates. In attending this presentation or viewing this document you agree to be bound by the following terms and conditions.

Not an offer: This presentation is for information purposes only and does not constitute or form any part of any offer or invitation to sell or issue, or any solicitation of any offer to purchase or subscribe for, any securities in the Company in any jurisdiction. This presentation and its contents must not be distributed, transmitted or viewed by any person in any jurisdiction where the distribution, transmission or viewing of this document would be unlawful under the securities or other laws of that or any other jurisdiction. This presentation is not considered a recommendation by the Company or any of its affiliates, directors or officers that any recipient invest in the Company nor does it constitute investment, accounting, financial, legal or tax advice.

Not financial product advice: This presentation does not take into account the individual investment objectives, financial situation and particular needs of each of the Company's Shareholders. You may wish to seek independent financial and taxation advice before making any decision in respect of this presentation. Neither the Company nor any of its related bodies corporate is licensed to provide financial product advice in respect of the Company's securities or any other financial products.

Forward-looking statements: Certain statements in the presentation are or may be "forward-looking statements" and represent the Company's intentions, projections, expectations or beliefs concerning, among other things, future operating and exploration results or the Company's future performance. These forward looking statements speak, and the presentation generally speaks, only at the date hereof. The projections, estimates and beliefs contained in such forward looking statements necessarily involve known and unknown risks and uncertainties, and are necessarily based on assumptions, which may cause the Company's actual performance and results in future periods to differ materially from any express or implied estimates or projections. It is recognised that it is common practice for a company to comment on and discuss its exploration in terms of target size and type. All statements contained in this presentation by the Company which refer to the potential quantity and grade of the target is accompanied by a detailed explanation of the basis for the statement. The potential quantity and grade for the target is conceptual in nature and, there has been insufficient exploration to define a mineral resource and it is uncertain if further exploration will result in the determination of a mineral resource.

Disclaimer: No representation or warranty, express or implied, is made by the Company that the material contained in this presentation will be achieved or prove to be correct. Except for statutory liability which cannot be excluded, each of the Company, its directors, officers, employees, advisers and agents expressly disclaims any responsibility for the accuracy, fairness, sufficiency or completeness of the material contained in this presentation, or any opinions or beliefs contained in this document, and excludes all liability whatsoever (including in negligence) for any loss or damage which may be suffered by any person as a consequence of any information in this presentation or any error or omission there from. The Company is under no obligation to update or keep current the information contained in this presentation or to correct any inaccuracy or omission which may become apparent, or to furnish any person with any further information, unless required to do so by law. Any opinions expressed in the presentation are subject to change without notice. Recipients of this presentation should make their own, independent investigation and assessment of the Company its business, assets and liabilities, prospects and profits and losses, as well as the matters covered in this presentation. Independent expert advice should be sought before any decision based on an assessment of the Company is made.

**Unverified information:** This presentation may contain information (including information derived from publicly available sources) that has not been independently verified by the Company.



# Xanadu Past Year Highlights



### **Promising & delivering**

Kharmagtai one of the most promising Cu-Au projects in Asia;

Maiden JORC Resource of 1,533 Mlb Cu & >2 Moz Au\*

Resource only a small portion of the Mining License

Fully-funded 2015 exploration underway;

Targeting an increase in the resource

Recent drill success with highest grades to date

Established portfolio of quality projects;

\*ASX announcement dated 19 March 2015 "Kharmagtai Maiden JORC Resource." Table 1 information dated 19 March 2015 continues to apply.



### Xanadu at a Glance

### Uniquely well positioned today

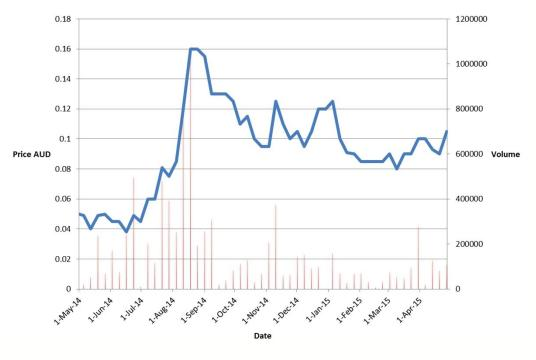
#### **Capital Structure**

Share price as at May 2015	A\$0.105
Issued shares	374,678,226
Market capitalisation	A\$37.2m
Cash	6.4m
Debt	3.5m

#### **Enterprise Value** A\$35.4m

#### Other details:

- 3.0m Dec 2016 options (ex. price of A\$0.60-1.80)
- 4.15m share rights (vesting price A\$0.14-0.31)
- 35.0m Oyut Ulaan project JORC milestone options
- Debt not payable until May 2017
- Kharmagtai \$US3.8m deferred consideration due July 2016



#### **Major Shareholders**

<b>ACA Associated Interests</b>	32.1%
Noble Group	9.0%
Sakari Energy	6.9%

#### Research

**Bell Potter** 



# Xanadu Growth Strategy



### Exploration – a key pillar for growth

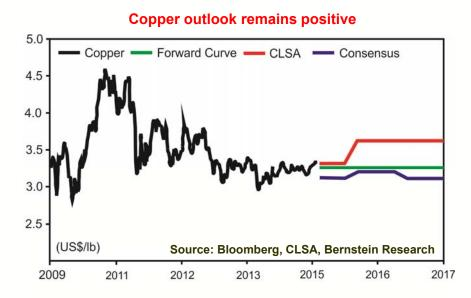
- Focused on our strength as a proven explorer;
- **Conversion of exploration assets into** mineable deposits;
- Our strategy for continued growth is underpinned by our focus on Cu & Au porphyries;
- Our vision is to build long-term value for shareholders by becoming the next internationally competitive mid-tier copper & gold company in Asia.



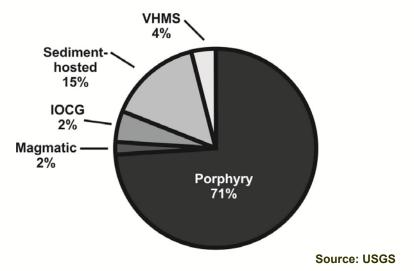
# Focused on the right commodities

#### Copper outlook is robust

- Copper is exposed to infrastructure and consumer growth
- No significant substitution risk;
- Significant deficits expected to emerge beyond 2018 – grade decline and higher strip ratios;
- Gold is a great by-product.



#### World copper endowment by deposit type

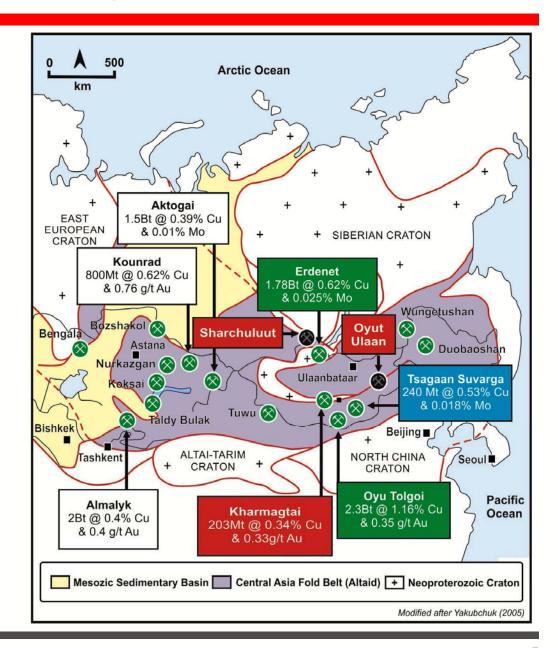




# **Projects Strategically Located**

#### **South Gobi Province**


- Large tenement holding in South Gobi Porphyry Belt;
- Fourth most endowed copper province globally;
- Highly mineralised and vastly underexplored mineral belts known to host large deposits;
- Proximity to infrastructure and the North Asia market.





### **Experienced Team of Professionals**

#### Track record of discovery and value creation



#### **Mark Wheatley**

Chairman

Engineer with over 30 years experience. Formerly Director of St Barbara Mines Limited and Uranium One Inc.

#### Ganbayar Lkhagvasuren

**Executive Director** 

Co-founder of Xanadu and a Director since August 2006. Brings a vital Mongolian perspective to the Board of Directors

#### **Barry Lavin**

Non-Executive Director

Accomplished senior mining executive who spent 18 years with Rio Tinto. Previous Managing Director at Northparkes Mines JV

#### **Darryl Clark**

Non-Executive Director

Over 20 years as Geologist with BHP Billiton and SRK and senior exploration roles in Mongolia with Ivanhoe and Vale

#### Hannah Badenach

Non-Executive Director
Director Mongolia at Noble Resources
International



#### **Andrew Stewart**

Chief Executive Officer

Exploration geologist with over 15 years experience. Particular expertise in porphyry copper deposits

#### Munkhbat Baatar -

**Exploration Manager** 

Exploration geologist with over 20 years of experience. Primarily focused on porphyry copper exploration throughout the South Gobi region of Mongolia

#### **Dorjsuren Otgonbayar**

Senior Geophysicist

Exploration geophysicist with over 10 years experience. Has held senior positions at Vale focused primarily on porphyry copper exploration

#### **Batbaatar Nyamsuren**

Senior Geologist

Has over 20 years porphyry exploration experience. Currently leads the Xanadu reconnaissance exploration team

#### **Batbayar Enkhbold**

Senior Geologist


Experienced exploration geologist who previously worked a at East Asia Minerals in Indonesia



### Panorama of Kharmagtai

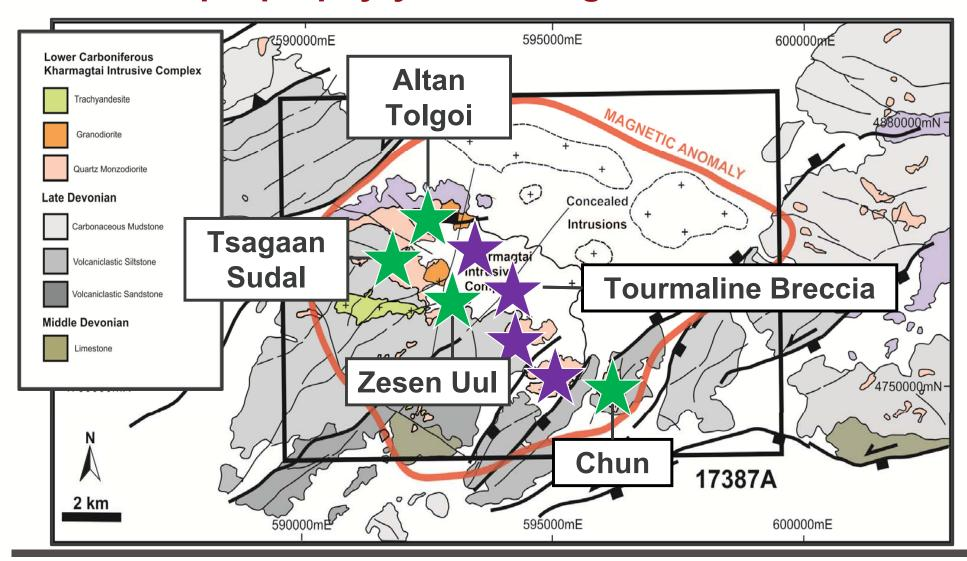
Outcrop throughout the Kharmagtai district is sparse

Quaternary sand covers over most of the mineralisation





### Multiple porphyry & late-stage breccia centres





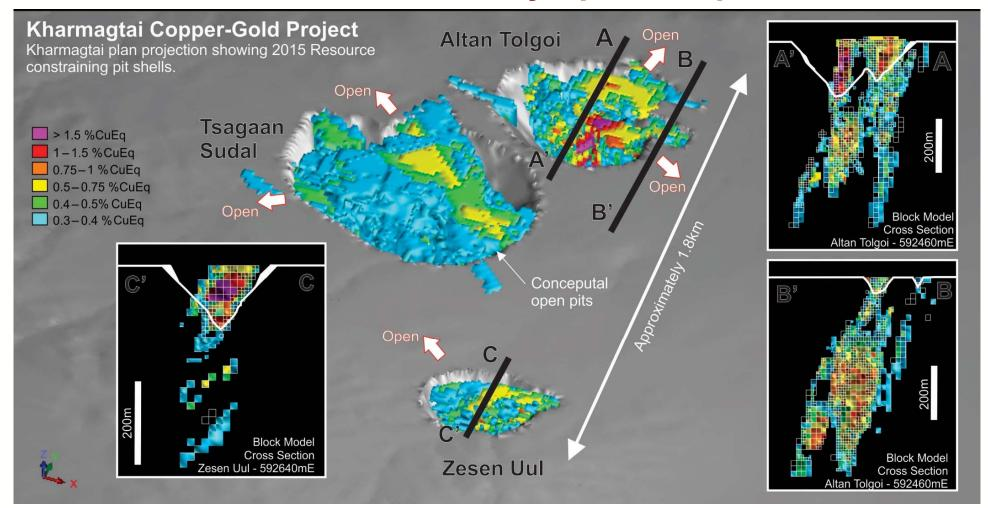


#### **Maiden Mineral Resource estimate**

- Resource of 203Mt containing 1,500Mlb Cu & 2.2Moz Au;
- Higher grade core of 56 Mt at 0.47 % Cu and 0.59 g/t Au (0.85 % Cu equivalent);
- Large porphyry style deposit with multiple nearsurface, gold-rich zones;
- Mineralisation outcrops at surface and remains open at depth;
- Resource only a small portion what appears to be a large mineral system.



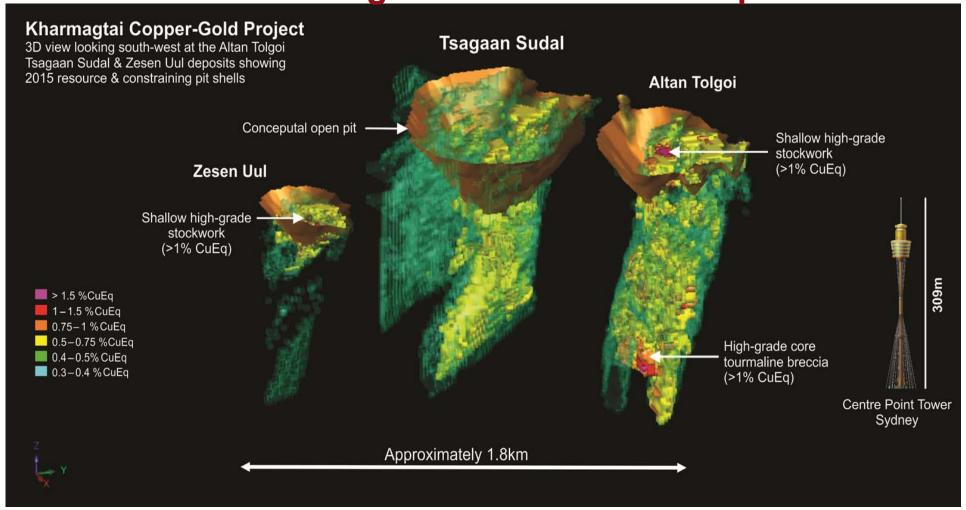
### Resource constrained by open-cut pit shells



\*ASX announcement dated 19 March 2015 "Kharmagtai Maiden JORC Resource." Table 1 information dated 19 March 2015 continues to apply.



3D view looking south-west at the deposits



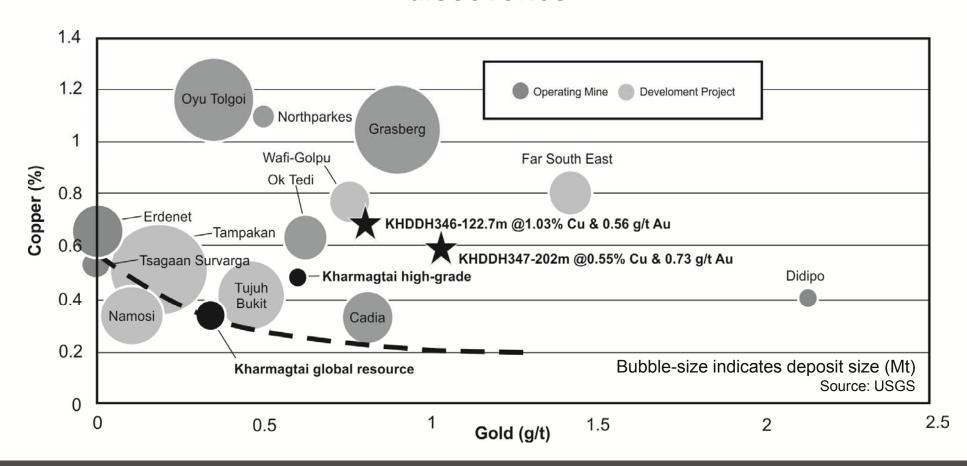
<sup>\*</sup>ASX announcement dated 19 March 2015 "Kharmagtai Maiden JORC Resource." Table 1 information dated 19 March 2015 continues to apply.



### **Multiple Development Options**

### Copper-gold deposits in operation or development

Excellent potential to extend resources & confident of further discoveries



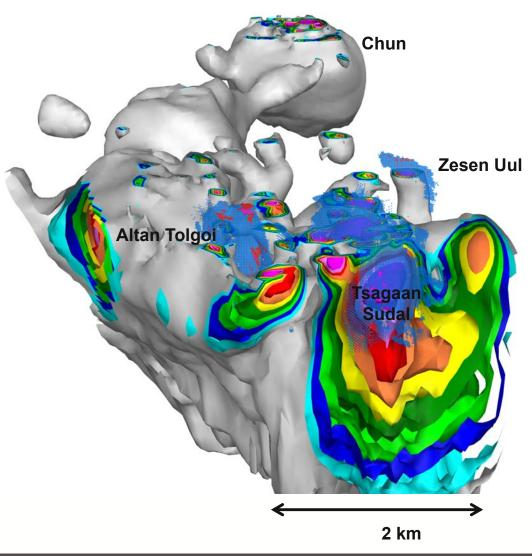


# Kharmagtai - Unlocking the Potential

### Targeting new discoveries

- Technical approach;
- Drilling underway
  - Test near-surface strike extensions
  - 2. High priority targets under shallow cover
- Excellent potential to expand resources;
- Low cost exploration DDH (all in costs of ~ \$US150/m).

#### **Magmatism vector inversion model**





### Xanadu - Reasons to Invest



#### A simple investment proposition

- 1. Mongolia is 'open for business';
- 2. Focused on the right commodities;
- 3. Very experienced in-country team;
- 4. Fully-funded exploration program underway;
- 5. Low cost exploration bang for your dollar;
- 6. Excellent potential to extend resources;
- 7. Confident of further discoveries;
- 8. Established portfolio of quality projects.



# Appendices





### Kharmagati Resource Estimate

#### **Mineral Resource Estimates Statement - Project Resource**

- JORC 2012 categorised Mineral Resources for the Kharmagtai Copper Gold Project have been classified as indicated and inferred confidence categories on a spatial, areal and zone basis and are listed in the table below.
- A cut-Off 0.3% CuEq within a Whittle Pit Shell and 0.5% CuEq below a Whittle Pit Shell.

Deposit	Mining Method	Cut-Off CuEq(%)	Resource Category	Material (Mt)	Grade			Metal	
					Cu(%)	Au(g/t)	CuEq(%)	Cu(Mlb)	Au(Koz)
All	ОС	0.3	Indicated	23	0.41	0.55	0.76	203	401
			Inferred	107	0.27	0.24	0.42	641	833
			Subtotal	129	0.30	0.30	0.48	844	1,234
	UG	0.5	Indicated	24	0.43	0.47	0.73	225	359
			Inferred	51	0.42	0.36	0.64	463	591
			Subtotal	74	0.42	0.40	0.67	688	950
	Combined		Indicated	46	0.42	0.51	0.74	428	759
			Inferred	157	0.32	0.28	0.49	1,104	1,424
			Total	203	0.34	0.33	0.55	1,533	2,184

See ASX announcement dated 19 March 2015 "Kharmagtai Maiden JORC Resource" for full details of resource estimation methodology and attributions. Note: All figures may not sum exactly due to rounding.



### Kharmagati Resource Estimate

#### Mineral Resource Estimates Statement - Higher grade Resource

- JORC 2012 categorised Mineral Resources for the Kharmagtai Copper Gold Project have been classified as indicated and inferred confidence categories on a spatial, areal and zone basis and are listed in the table below.
- A cut-off 0.6% CuEq within a Whittle Pit Shell and 0.6% CuEq below a Whittle Pit Shell.

Deposit	Mining Method	Cut-Off CuEq(%)	Resource Category	Material (Mt)	Grade			Metal	
					Cu(%)	Au(g/t)	CuEq(%)	Cu(Mlb)	Au(Koz)
All	ОС	0.6	Indicated	9	0.52	0.87	1.08	102	248
			Inferred	1	0.38	0.82	0.92	11	34
			Subtotal	10	0.50	0.86	1.06	113	282
	UG	0.6	Indicated	20	0.46	0.57	0.83	203	368
			Inferred	26	0.46	0.50	0.78	263	418
			Subtotal	46	0.46	0.53	0.80	465	786
	Combined		Indicated	29	0.48	0.66	0.91	305	616
			Inferred	27	0.46	0.52	0.79	274	452
			Total	56	0.47	0.59	0.85	578	1,068

See ASX announcement dated 19 March 2015 "Kharmagtai Maiden JORC Resource" for full details of resource estimation methodology and attributions. Note: All figures may not sum exactly due to rounding.



### Competent Person Statement

Kharmagtai Mineral Resource estimate: The Company confirms that it is not aware of any new information or data that materially affects the information included in the original market announcements and, in the case of estimates of Mineral Resources that all material assumptions and technical parameters underpinning the estimates in the relevant market announcement continue to apply and have not materially changed. The Company confirms that the form and context in which the Competent Person's findings are presented have not materially changed from the original market announcement.

The information in this presentation that relates to Mineral Resources is based on information compiled by Mr. Andrew J. Vigar, who is a Fellow of The Australasian Institute of Mining and Metallurgy. Mr. Vigar is employed by Mining Associates Limited Hong Kong. Mr. Vigar has sufficient experience which is relevant to the style of mineralisation and type of deposit under consideration and to the activity which he is undertaking to qualify as a "Competent Person" as defined in the 2012 Edition of the "Australasian Code for Reporting of Exploration Results, Mineral Resources and Ore Reserves". Mr. Vigar consents to the inclusion in this presentation of the matters based on his information in the form and context in which it appears.

Exploration Results: The information in this presentation that relates to Exploration Results is based on information compiled by Dr. Andrew Stewart who is responsible for the exploration data, comments on exploration target sizes, QA/QC and geological interpretation and information, which is incorporated in the database that was provided to Mining Associates for undertaking the Resource estimate. Dr. Stewart is an employee of Xanadu and is a Member of the Australasian Institute of Geoscientists. Dr. Stewart has sufficient experience relevant to the style of mineralisation and type of deposit under consideration and to the activity he is undertaking to qualify as the "Competent Person" as defined in the 2012 Edition of the "Australasian Code for Reporting Exploration Results, Mineral Resources and Ore Reserves". Dr. Stewart consents to the inclusion in this presentation of the matters based on his information in the form and context in which it appears.

Copper equivalence: When used is calculated using the following formula: CuEq = Cu(%) + Au (g/t)\*0.6378, based on a copper price of \$2.60/lb, and a gold price of \$1300/oz, with assumed recoveries of 90% for copper and 70.85% for gold.



#### **WWW.XANADUMINES.COM**

#### **Dr Andrew Stewart - CEO**

+976 99999211(Mongolia) Andrew.stewart@xanadumines.com

#### Address in Mongolia

2nd Khoroo, AOS Street Military Town Bayanzurkh District Ulaanbaatar

#### **Address in Australia**

Level 12, 680 George Street Sydney, NSW, 2000