

Investor presentation Half year 2016 results

Deven Billimoria – Managing Director and CEO Tim Looi – Chief Financial Officer

25 August 2016

STRICTLY CONFIDENTIAL



Smartgroup is well placed to deliver another year of strong results...



1)

H1 revenue of \$60.9m and NPATA⁽¹⁾ of \$18.1m

- H1 revenue growth of 36% vs. pcp, NPATA growth of 45% vs. pcp
- Guidance affirmed for CY16 NPATA of \$41.2m\$43.2m⁽²⁾ including part year contributions from recent acquisitions
- 2

Continued growth in core Smartgroup business

- Strong tender record maintained
- Continued packaging and leasing growth
- 3

Acquisitions of Autopia and Selectus provide increased scale

- Complementary acquisitions completed in July and August
- Expands Smartgroup footprint to corporate and rebatable market segments
- 4

Business remains moderately geared

- Pro forma net debt of \$105m, with pro forma Net Debt / EBITDA of 1.5x(3)
- Successfully renegotiated new bank agreement, first maturity 2019

5

H1 interim dividend of 9.8cps, fully franked

- Record date of 15 September 2016
- New shares issued in relation to Selectus acquisition and SPP are eligible for the dividend

^{1.} Excluding post tax acquisition costs for H1 2016 of \$0.4m

^{2.} Excluding post tax acquisition costs for the year estimated to be \$2.0m

^{3.} Unaudited. Reflects Smartgroup net debt to EBITDA ratio at 30 June 2016 pro forma for acquisitions of Autopia, Selectus, equity raising and new debt drawdown. Net debt excludes any earn out amounts which may be payable in future.

...with growth across financial and operational metrics...



	H1 2015 Statutory \$ m	H1 2016 Statutory \$ m	Change %	H1 2016 Pro Forma ⁽²⁾ \$m
Revenue	44.8	60.9	36 %	82.6
EBITA	17.5	25.0	43 %	34.9
NPATA	12.5	18.1 ⁽¹⁾	45 %	24.2

	As at 30 June 2015	As at 30 June 2016	Change %	As at 30 June 2016 (Pro Forma)
Packages	122,000	185,000	52%	210,000 ⁽³⁾
Novated leases under management	31,000	35,000	13%	51,000 ⁽⁴⁾
Staff	342	415	21%	577 ⁽⁵⁾

^{1.} Excluding post tax acquisition costs for H1 2016 of \$0.4m

H1 2016 Pro Forma represents the H1 2016 Statutory result adjusted for the estimated contributions of Autopia and Selectus for H1 2016 (consistent with forecast contribution assumptions disclosed on 25 July 2016)

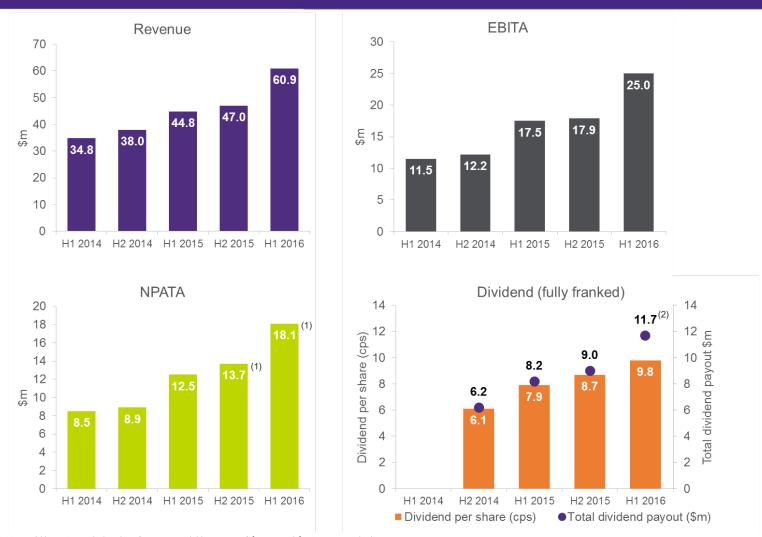
^{3.} Includes 3,000 packages from Autopia and 22,000 packages for Selectus, which is a variation from the 27,000 previously reported due to alignment with group reporting methodology

Includes 3,000 vehicles under management from Autopia and 13,000 vehicles under management from Selectus

^{5.} Includes 32 staff from Autopia and 130 staff from Selectus

...and continuing growth since IPO

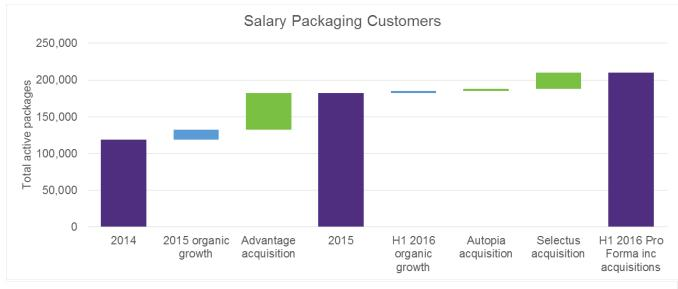


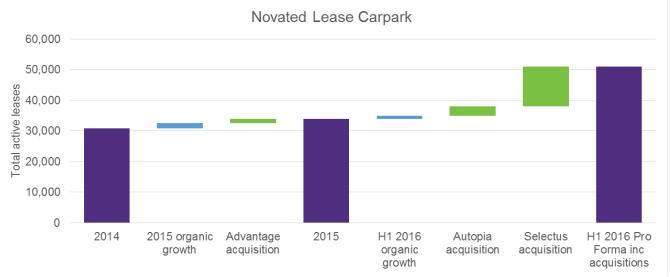


- 1. NPATA for H2 2015 and H1 2016 excludes the after tax acquisition costs of \$0.8m and \$0.4m, respectively.
- 2. H1 2016 dividend of \$11.7m (65% of NPATA) is based on a dividend of 9.8cps and 119,533,800 shares on issue as at 24 August 20 16. The total dividend is indicative only and will be increased by the amount of any dividend payable on shares issued under the SPP, which are eligible for the H1 2016 dividend. The 44,014 shares to be issued to Autopia vendors will be issued on 30 September 2016 and are not entitled to the H1 2016 dividend.

The group has grown salary packages and novated leases organically and through acquisitions







A number of key milestones were achieved in H1 2016



Salary packaging administration



- Retained Queensland Government and added Queensland Health (as 1 of 2 salary packaging providers)
- Replaced larger of 2 novated leasing providers on Westpac panel via a competitive tender process

Novated leasing



Transitioned 1,500 novated leases for Advantage from 3rd party provider to Smartleasing

Fleet management



- Selected by NSW Fleet as 1 of 2 fleet management administrators. On-boarded c1,000 vehicles
- Launched Automated Vehicle Maintenance Booking solution and Pool Vehicle Booking app

Workforce management



- 3 renewals including Royal Adelaide Hospital
- 2 new clients including ACT Health

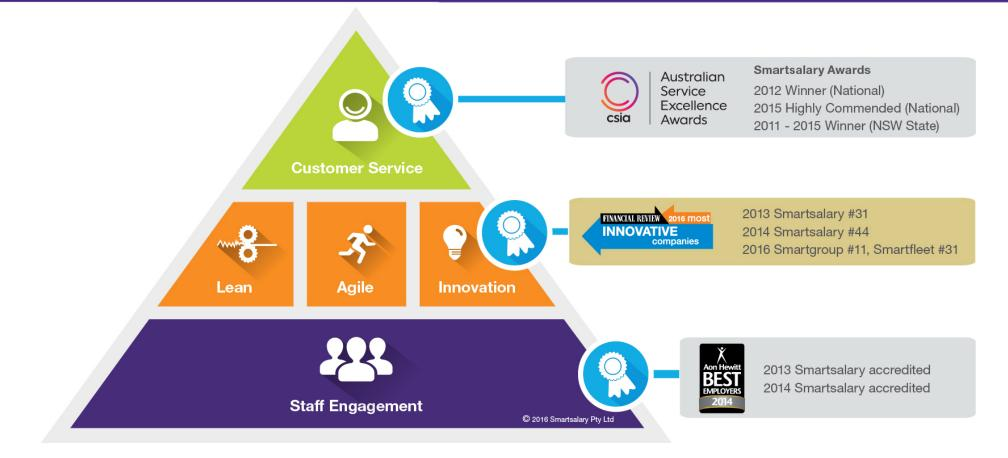
Share plan administration



 Launched new Smartequity website with online self-service portal providing a comprehensive range of transaction services

Smartgroup continues to be recognised as one of Australia's most innovative companies





- 2015 CSIA Service Excellence Awards
 Smartgroup achieved the highest audit score in the history of the CSIA awards
- 2016 AFR 50 Most Innovative Companies
 Awards for: Robotics process automation (Smartgroup #11); Automated Vehicle Maintenance Booking solution (Smartfleet #31)

The acquisitions of Autopia and Selectus are complementary to Smartgroup's salary packaging and novated leasing business



Autopia increases Smartgroup's presence to include the corporate segment, while Selectus expands presence into private schools





Established in 2004

About Autopia

- Based in Sydney with c.30 staff
- c.3,000 vehicles under management
- More than 300 employer clients
- Strong presence in the corporate segment
- Progressive realisation of synergies expected from 2017

- Established in 1997
- Based in Melbourne with c.130 staff
- c.13,000 vehicles under management
- c.22,000⁽¹⁾ salary packaging customers
- More than 500 employer clients
- Strong presence in the rebatable segment, which principally comprises private schools
- Estimated ~\$6 million (2) of synergies to be realised in CY2017, net of one-off integration costs. Actions to capture these synergies are progressing ahead of schedule.

Selectus[™]

^{1.} Variation from the 27,000 previously reported due to alignment with group reporting methodology

^{2.} Synergies are estimated by Smartgroup's management. To the extent that the actual results are materially different to underlying assumptions, the quantum of synergies will vary.

Smartgroup now has a strong presence across all key customer segments



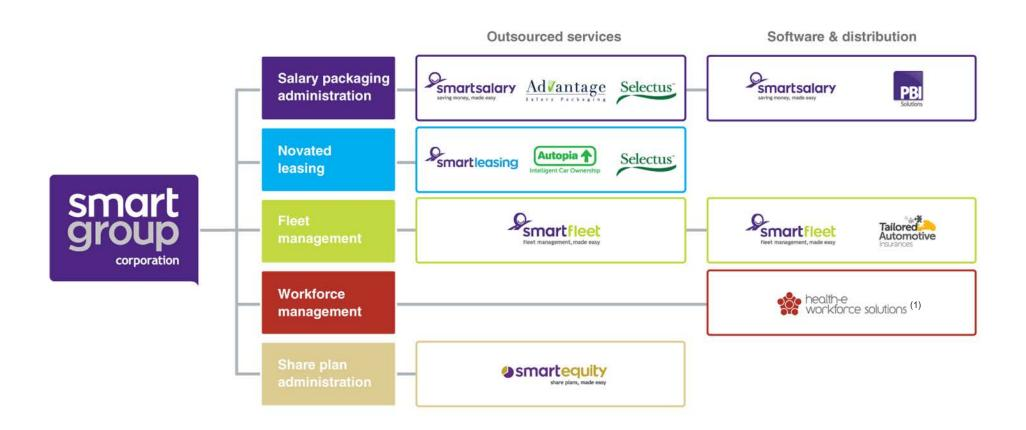
Of the recent acquisitions, Advantage focuses on the Charity / PBI segment, Autopia has a Corporate client base and Selectus specialises in the Rebatable and Government market segment

Outsourced salary packaging and leasing offerings

	РВІ	Government	Corporate	Rebatable
smartsalary				
Advantage				
Autopia 1				
Selectus				

The recent acquisitions expand Smartgroup's portfolio





Financial results H1 2016

Tim Looi Chief Financial Officer

Smartgroup's recorded H1 2016 NPATA⁽¹⁾ of \$18.1m, a 45% increase from the prior year...



	H1 2016 Statutory (\$m)	H1 2015 Statutory (\$m)	Change
Revenue	60.9	44.8	36%
EBITA	25.0	17.5	43%
NPAT	14.7	9.1	
Add: Amortisation (tax effected)	2.1	2.7	
Add: Cash tax benefit of amortisation	0.9	0.6	
NPATA	17.7	12.5 ⁽³⁾	42%
Add: M&A costs (tax effected)	0.4	-	
NPATA excl. M&A costs	18.1	12.5	45%
EBITA margins ⁽²⁾	42.0%	39.1%	
NPATA margins ⁽²⁾	29.7%	27.9%	

^{1.} Excluding post tax acquisition costs of \$0.4m

^{2.} Calculations exclude acquisition costs of \$0.6m (pre tax) and \$0.4m (post tax) for H1 2016 and nil for H1 2015

^{3.} Rounded to the correct amount when underlying figures are used. Refer to the 2015 Half Year Accounts for the detailed results

...with cashflow from operations at 88% of NPATA⁽¹⁾ and continued low capital expenditure



	30 June 2016 Statutory (\$m)	30 June 2015 Statutory (\$m)
Receipts from customers (inclusive of GST)	65.6	47.2
Payments to suppliers and employees (inclusive of GST)	(41.6)	(35.0)
Interest received from operations	0.6	0.5
Interest paid	(1.0)	(0.4)
Income taxes paid	(7.7)	(3.0)
Net cash from operating activities	15.9	9.3
As a % of NPATA	88%	74% ⁽²⁾
Capital expenditure	(0.2)	(0.1)

^{1.} Excluding post tax acquisition costs of \$0.4m

^{2.} Some supplier payments were deferred from Dec 14 to Jan 15. Adjusting for the deferrals, net cash from operations as % of NPA TA was 101%.

Smartgroup's net debt position, after post balance date transactions is c.\$105m



	31 Dec 2015 Statutory (\$m)	30 Jun 2016 Statutory (\$m)	Autopia (\$m)	Selectus (\$m)	Debt/equity for acq. net of cash paid (\$m)	Unaudited pro forma (\$m)
Cash	19.5	18.9	6.9	0.2	20.9	46.9
Trade and other current assets	13.4	14.1	0.7	3.5	-	18.3
Current assets	32.9	33.0	7.6	3.7	20.9	65.2
Property and equipment	3.4	2.8	0.1	0.4	-	3.3
Goodwill	102.5	103.9	35.5	143.4	-	296.4
Identifiable intangibles	16.5	13.6	35.5			290.4
Other non-current assets	12.1	13.6	-	0.5	-	14.1
Non-current assets	134.5	133.9	35.6	144.3	-	313.8
Total Assets	167.4	166.9	43.2	148.0	20.9	379.0
Trade and other payables	21.9	18.0	2.0	27.1	-	47.1
Provisions and other liabilities	10.2	11.2	0.8	1.9	-	13.9
Non-current interest-bearing loans	52.8	49.3	0	0	102.5	151.8
Total liabilities	84.9	78.5	2.8	29.0	102.5	212.8
Net assets	82.5	88.4	40.4	119.0	(81.6)	166.2
					_	
Net debt	33.3	30.4				104.9

Closing remarks



Strong financial performance in H1 2016:

- Growth across financial and operational metrics
- Revenue of \$60.9m and NPATA⁽¹⁾ of \$18.1m
- Revenue growth of 36% vs. pcp, NPATA⁽¹⁾ growth of 45% vs. pcp
- Cash flows at 88% of NPATA⁽¹⁾
- Proforma H1 2016⁽²⁾ revenue and NPATA of \$82.6m and \$24.2m
- H1 2016 dividend of 9.8cps, fully franked vs. 7.9cps for pcp
- Total interim dividends of \$11.7m⁽³⁾ to be paid, representing an increase of 43% from pcp

Business continues to track well:

- Actions to capture CY2017 synergies from recent Autopia and Selectus acquisitions are progressing ahead of schedule
- Guidance affirmed for CY16 NPATA of \$41.2m\$43.2m⁽⁴⁾, including part year contributions from recent acquisitions.

Excluding post tax acquisition costs for H1 2016 of \$0.4m

^{1.} H1 2016 Pro Forma represents the H1 2016 Statutory result adjusted for the estimated contributions of Autopia and Selectus for H1 2016 (consistent with forecast contribution assumptions disclosed on 25 July 2016)

Total dividend is indicative only and will be increased by the amount of any dividend payable on shares issued under the SPP, which are eligible for the H1 2016 dividend

^{4.} Excluding post tax acquisition costs for the year estimated to be c.\$2m

Important notice and disclaimer ("Important Notice")



Disclaimer

This presentation has been prepared by Smartgroup Corporation Ltd (ACN 126 266 831) ("Smartgroup") and is general background information about Smartgroup's activities current as at the date of this presentation. The information is given in summary form and does not purport to be complete.

To the extent that certain statements contained in this presentation may constitute "forward-looking statements" or statements about "future matters", the information reflects Smartgroup's intent, belief or expectations at the date of this presentation. Smartgroup gives no undertaking to update this information over time (subject to legal or regulatory requirements). Any forward-looking statements, including projections, guidance on future revenues, earnings and estimates, are provided as a general guide only and should not be relied upon as an indication or guarantee of future performance. Forward-looking statements involve known and unknown risks, uncertainties and other factors that may cause Smartgroup's actual results, performance or achievements to differ materially from any future results, performance or achievements expressed or implied by these forward-looking statements. Any forward-looking statements, opinions and estimates in this presentation are based on assumptions and contingencies which are subject to change without notice, as are statements about market and industry trends, which are based on interpretations of current market conditions. Neither Smartgroup, nor any other person, gives any representation, assurance or guarantee that the occurrence of the events expressed or implied in any forward-looking statements in this presentation will actually occur. Past performance is no guarantee of future performance.

No representation or warranty, express or implied, is made as to the accuracy, adequacy or reliability of any statements, estimates or opinions or other information contained in this presentation. To the maximum extent permitted by law, Smartgroup, its subsidiaries and their respective directors, officers, employees and agents disclaim all liability and responsibility for any direct or indirect loss or damage which may be suffered by any recipient through use of or reliance on anything contained in or omitted from this presentation. No recommendation is made as to how investors should make an investment decision. Investors must rely on their own examination of Smartgroup, including the merits and risks involved. Investors should consult with their own professional advisors in connection with any acquisition of securities.

Non-International Financial Reporting Standards (Non-IFRS) information

This presentation presents financial information on both a statutory basis (prepared in accordance with Australian accounting standards which comply with International Financial Reporting Standards (IFRS)) and non-IFRS basis.