

Monthly Update May 2017

\$0.91

SHARE PRICE

DISCOUNT

15.5%

as at 30 April 2017



A word from the Manager — The power of small wins

Last month New Zealand hosted the World Masters Games 2017. It was a massive event with some 25,000 participants competing across a myriad of sports. Participants came from all walks of life, and ordinary folk could find themselves competing with professional athletes and past Olympians, and sometimes winning (like Fisher Funds' very own adviser, James Paterson, who won gold for his football skills).

I've spoken to several participants who just loved being part of the event and celebrated their results with disproportionate glee — "it was great, I finished 18th of 24 in the field"!

Markets displayed similarly disproportionate reactions during April, with relief rallies on insubstantial news.

The first round of the French election saw a broadly balanced result with centrist Emmanuel Macron winning 24% of the vote and the far right anti-Euro Marine Le Pen winning 21.3%. The real battle is still to be fought in the May 7 election, but investors were happy to celebrate nevertheless.

Similarly, President Trump announced his much anticipated tax plan, which contained few surprises and is unlikely to survive in its current form; but investors were nevertheless pleased to have something to react to, and react they did (positively).

Along with political developments, the US earnings reporting season and economic data releases in the US, Europe and Asia have been broadly neutral of late, but they've had a positive bias and these 'small wins' have resulted in an optimistic market tone and a return of the 'risk-on' trade.

While the market's optimism might look excessive based on the underlying news, we should not underestimate the power of small wins.

Pulitzer prize-winning journalist and author, Charles Duhigg said, "small wins are exactly what they sound like, and are a part of how keystone habits create widespread changes. A huge body of research has shown that small wins have enormous power, an influence disproportionate to the accomplishments of the victories themselves. Once one small win takes place, forces are set in motion that favour another small win."

Perhaps we should feel optimistic about the markets' optimism; it sure makes a pleasant change from the sense of impending doom that markets have struggled to shake off in recent years. If what we are experiencing is a shift away from the macro focus (interest rates, politics and geo-political issues) towards a bottom-up micro focus (considering the merits of individual investments) we should feel gleeful indeed.

As you know, the Fisher Funds investment team spends little time second-guessing big picture trends. They are almost impossible to pick ahead of time, becoming obvious only with the benefit of hindsight. We know that we can't control macro events, but we can control the construction of the Marlin portfolio to ensure that it has every opportunity to perform.

We enjoyed a number of small wins during April, and actually towards the end of the month, we had some rather large wins as several of our international portfolio companies announced earnings

results that the market rewarded with price gains. Long may the market remain optimistic and focused on the things that really matter!

Carmel Fisher
Director, Fisher Funds

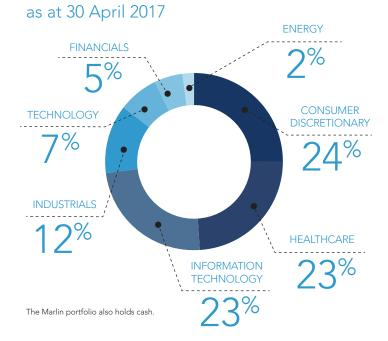


Key Details

as at 30 April 2017

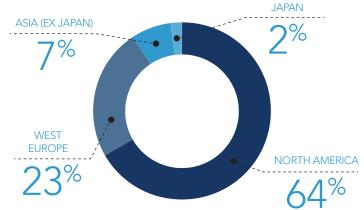
FUND TYPE	Listed Investment Company		
INVESTS IN	Growing international companies		
LISTING DATE	1 November 2007		
FINANCIAL YEAR END	30 June		
TYPICAL PORTFOLIO SIZE	30-40 stocks		
INVESTMENT CRITERIA	Long-term growth		
PERFORMANCE OBJECTIVE	Long-term growth of capital and dividends		
TAX STATUS	Portfolio Investment Entity (PIE)		
MANAGER	Fisher Funds Management Limited		
MANAGEMENT FEE RATE	1.25% of gross asset value (reduced by 0.10% for every 1% of underperformance relative to the change in the NZ 90 Day Bank Bill Index with a floor of 0.75%)		
PERFORMANCE FEE HURDLE	Changes in the NZ 90 Day Bank Bill Index + 5%		
PERFORMANCE FEE	15% of returns in excess of benchmark and high water mark		
HIGH WATER MARK	\$0.82 per share		
SHARES ON ISSUE	118m		
MARKET CAPITALISATION	\$91m		
GEARING	None (maximum permitted 20% of gross asset value)		

Sector Split



Geographical Split

as at 30 April 2017



Performance

to 30 April 2017

	1 Month	3 Months	1 Year	3 Years (accumulated)	Since Inception (accumulated)
MLN Adjusted NAV*	+5.3%	+12.9%	+15.1%	+25.5%	+66.4%
Total Shareholder Return*	(1.3%)	(1.6%)	+4.8%	+24.6%	+49.3%
Gross Performance^	+6.1%	+14.6%	+20.3%	+40.3%	+130.9%
Benchmark Index^^	+2.5%	+9.1%	+19.4%	+57.4%	+93.8%

[^] Gross of fees and tax and adjusting for capital management initiatives

*Definitions of non-GAAP measures:

Adjusted Net Asset Value (Adjusted NAV)

The adjusted NAV per share represents the total assets of Marlin Global (investments and cash) minus any liabilities (expenses and tax), divided by the number of shares on issue. It adds back dividends paid to shareholders and adjusts for:

- the impact of shares issued under the dividend reinvestment plan at the discounted reinvestment price;
- » shares bought on-market (share buybacks) at a price different to the NAV, and;
- » warrants exercised at a price different to the NAV at the time exercised.

 $Adjusted \ NAV \ assumes \ all \ dividends \ are \ reinvested \ in \ the \ company's \ dividend \ reinvestment \ plan \ and \ excludes \ imputation \ credits.$

The directors believe this metric to be useful as it reflects the underlying performance of the investment portfolio adjusted for dividends, share buybacks and warrants, which are capital allocation decisions and not a reflection of the portfolio's performance.

Total Shareholder Return (TSR)

The TSR combines the share price performance, the warrant price performance (when warrants are on issue), the net value of converting warrants into shares and dividends paid to shareholders.

TSR assumes:

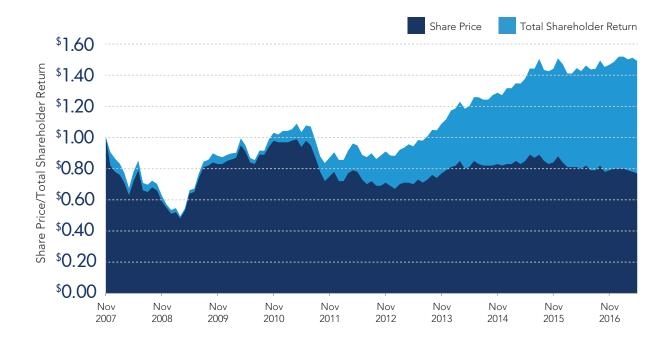
- » all dividends paid are reinvested in the company's dividend reinvestment plan at the discounted reinvestment price and exclude imputation credits, and;
- » all shareholders that have received warrants (for free), have subsequently exercised their warrants at the warrant expiry date and bought shares (if they were in the money).

The directors believe this metric to be useful as it reflects the return of an investor who reinvests their dividends and, if in the money, exercises their warrants at warrant maturity date for additional shares. No metric has been included for investors who choose other investment options.

 $^{^{\}wedge}$ Benchmark index: World Small Cap Gross Index until 30 September 2015 & S&P Large Mid Cap/S&P Small Cap Index (50% hedged to NZD) from 1 October 2015

Total Shareholder Return

to 30 April 2017



April's Biggest Movers in local currency terms

Typically the Marlin portfolio will be invested 90% or more in equities.



5 Largest Portfolio Positions

as at 30 April 2017



The remaining portfolio is made up of another 26 stocks and cash.

About Marlin Global

Marlin is an investment company listed on the New Zealand Stock Exchange. The company gives shareholders an opportunity to invest in a diversified portfolio of between 30 and 40 growing international companies (excluding New Zealand and Australia) through a single, professionally managed investment. The aim of Marlin is to offer investors competitive returns through capital growth and dividends.

Management

Marlin's portfolio is managed by Fisher Funds Management Limited. Ashley Gardyne (Senior Portfolio Manager), Frank Jasper (Senior Investment Analyst) and Chris Waters (Senior Investment Analyst) have prime responsibility for managing the Marlin portfolio. Together they have 50 years combined experience and are very capable of researching and investing in the quality global companies that Marlin targets. Fisher Funds is based in Takapuna, Auckland.

Board

The Manager has authority delegated to it from the Board to invest according to the Management Agreement and other written policies. The Board of Marlin comprises independent directors Alistair Ryan (Chair), Carol Campbell and Andy Coupe; and non-independent director Carmel Fisher.

Capital Management Strategies

Regular Dividends

- » Quarterly distribution policy introduced in August 2010
- » Under this policy, 2% of average NAV is targeted to be paid to shareholders quarterly
- » Dividends paid by Marlin may include dividends received, interest income, investment gains and/or return of capital
- » This policy is well received by shareholders as it provides an attractive and regular return that is referable to the NAV
- » Shareholders who prefer to have increased capital rather than a regular income stream have the opportunity to participate in the company's dividend reinvestment plan (DRP)
- » Shares issued to DRP participants are at a 3% discount to market price
- » Marlin became a portfolio investment entity on 1 October 2007. As a result, dividends paid to New Zealand tax resident shareholders have not been subject to further tax

Share Buyback Programme

- » Marlin has a buyback programme in place allowing it (if it elects to do so) to acquire up to 5.7m of its shares on market in the year to 31 October 2017
- » Shares bought back by the company are held as treasury stock
- » Shares held as treasury stock are available to be re-issued for the dividend reinvestment plan

Warrants

- » Warrants put Marlin in a better position to grow further, improve liquidity, operate efficiently and pursue other capital structure initiatives as appropriate
- » A warrant is the right, not the obligation, to purchase an ordinary share in Marlin at a fixed price on a fixed date
- » There are currently no warrants on issue

Disclaimer: The information in this update has been prepared as at the date noted on the front page. The information has been prepared as a general summary of the matters covered only, and it is by necessity brief. The information and opinions are based upon sources which are believed to be reliable, but Marlin Global Limited and its officers and directors make no representation as to its accuracy or completeness. The update is not intended to constitute professional or investment advice and should not be relied upon in making any investment decisions. Professional financial advice from an authorised financial adviser should be taken before making an investment. To the extent that the update contains data relating to the historical performance of Marlin Global Limited or its portfolio companies, please note that fund performance can and will vary and that future results may have no correlation with results historically achieved.



Marlin Global Limited

Private Bag 93502, Takapuna, Auckland 0740 Phone: +64 9 484 0365 | Fax: +64 9 489 7139 Email: enquire@marlin.co.nz | www.marlin.co.nz Computershare Investor Services Limited

Private Bag 92119, Auckland 1142

Phone: +64 9 488 8777 | Fax: +64 9 488 8787

Email: enquiry@computershare.co.nz | www.computershare.com/nz