

#### Release

Stock exchange listings: NZX (MEL) ASX (MEZ)

### **Meridian Energy Investor Presentation**

30 September 2019

Attached is a presentation Meridian Energy will be making at a series of investor meetings during October 2019.

**ENDS** 

Neal Barclay Chief Executive Meridian Energy Limited

**For investor relations queries, please contact:** Owen Hackston

Investor Relations Manager 021 246 4772

For media queries, please contact: Claire Shaw External Communications Manager 021 370 677

Meridian Energy Limited (ARBN 151 800 396) A company incorporated in New Zealand. Level 2, 55 Lady Elizabeth Lane, PO Box 10840, Wellington 6143



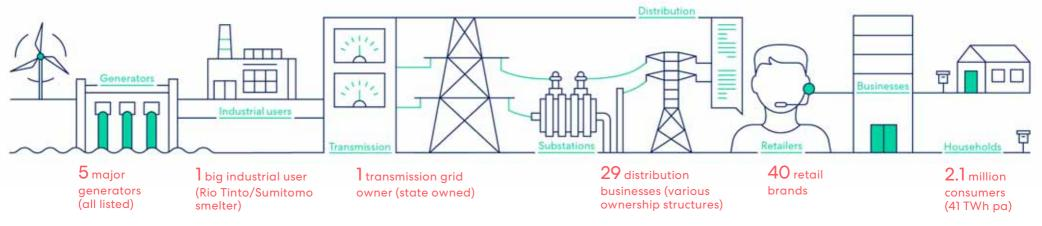


# **New Zealand electricity market**

- A reliable, affordable and environmentally sustainable electricity system
- A well functioning competitive market with high level of renewable resources and rational competition
- Vertical integration is the prevailing market structure
- Wholesale and retail market regulation provided by an independent regulator – The Electricity Authority (EA)
- EA's mandate is to deliver efficient market operation, security of supply, promote competition
- No price controls, the non-competitive transmission and distribution sectors have regulated rates of return

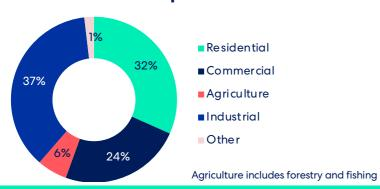


# **New Zealand electricity market**

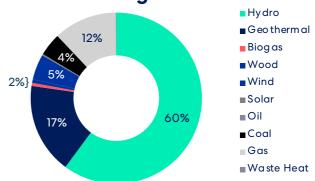


Sources: Electricity Authority and Ministry of Business, Innovation and Employment

#### **Annual consumption**



#### **Annual generation**





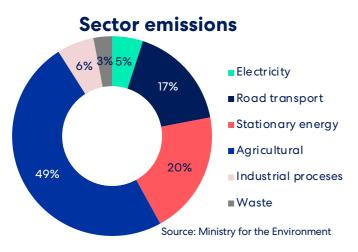
# **New Zealand electricity market**

- New Zealand's hydro generation is managed against limited controlled storage
- Bulk of hydro inflow is anti-correlated to winter demand peak
- Thermal capacity and fuel storage manages potential hydro inflow deficit and other renewable intermittency
- Efficient and well-functioning wholesale market manages this supply risk
- Significant oversupply has existed in the market, older thermal plant closure has brought better balance
- Demand growth in the last decade has been modest
- New renewable builds are being progressed

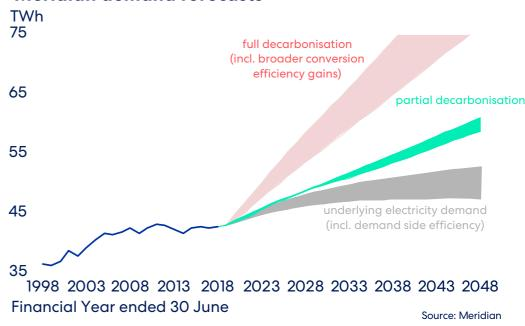


### **New Zealand demand**

- Underlying demand growth of 0.3% in FY19
- Growth across sectors, lower seasonal agricultural load
- Smelter off-take up 4% in FY19 with 4<sup>th</sup> potline
- Decarbonisation is expected to support medium term demand growth



#### **Meridian demand forecasts**





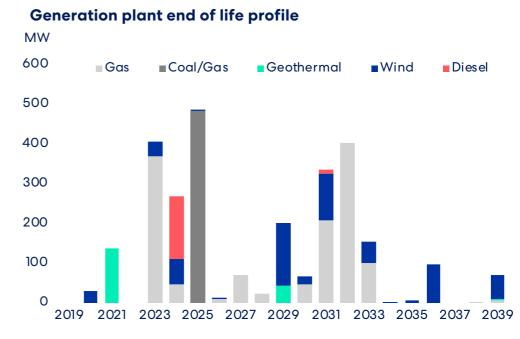
### **New Zealand demand**

- Tiwai smelter is 12% of national demand
- CfD contract with Meridian on NZAS perpetual 12-month termination right
- Additional 50MW contract signed in May 2018, bringing contract volume to 622MW
- Aluminium remains a commodity exposed to cycles and Chinese supply decisions
- A smelter closure would trigger further South Island grid investment (majority of lower South Island generation can be dispatched now)
- Greater HVDC capacity and North Island line uprating possible in the medium term



# **New Zealand supply**

- A series of planned and unplanned gas field outages is occurring
- This fuel scarcity has pushed wholesale spot and forward electricity prices higher in the last year
- Longer term supply has to manage existing thermal retirement and renewable repowering
- And future decarbonisation-driven demand growth



Source: Meridian

# **New Zealand policy and regulation**

#### Zero carbon

- Zero Carbon Bill at Select Committee
- Targeting net zero GHG emissions (excluding methane) by 2050
- Targeting a gross reduction of methane emissions of 24%-47% below 2017 by 2050
- Establishes a new independent Climate Change Commission

#### Interim Climate Change Committee

- ICCC report released in July
- Recommends accelerated electrification, strong RMA direction for wind development, value of hydro in freshwater decisions

### **Emissions trading scheme**

 Multiple ETS reforms, including industrial allocation phasedown from 2021



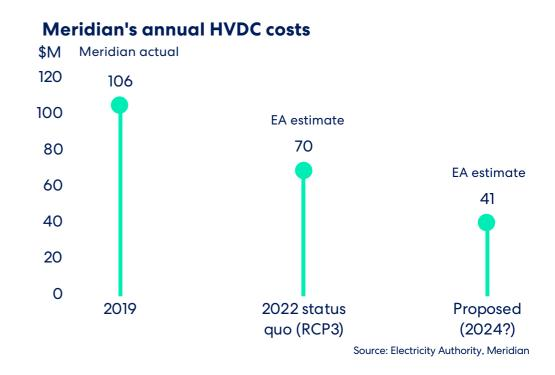
# New Zealand policy and regulation

#### **TPM**

- EA recently published proposed TPM amendments
- Proposes replacing current HVDC charge with benefit-based and residual charges

#### <u>EPR</u>

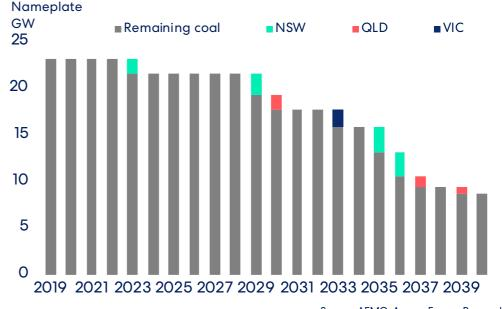
- Electricity Price Review panel delivered its final report and recommendations to the Minister in late May, response is imminent
- Main focus on improving outcomes for vulnerable customers



### **Australian market**

- Renewables are dominating new build generation
- Surprising Federal election result likely to see more cautious policy settings
- DMO<sup>1</sup> and VDO<sup>2</sup> both came into effect on 1 July, more price similarity in retailers' offers
- Spot and forward wholesale prices continue to be elevated; forward contracts remain in backwardation
- LGC prices have dropped in the last year
- Recent rise in LGC spot prices from the March 2019 trough
- Forward LGC curve remains in steep backwardation (Cal20 \$24/cert, Cal22 \$10)
- Coal plants are progressively approaching end of economic life (61% by 2040)

#### Coal generation capacity in NEM Nameplate GW ■ Remaining coal NSW



Source: AEMO, Aurora Energy Research



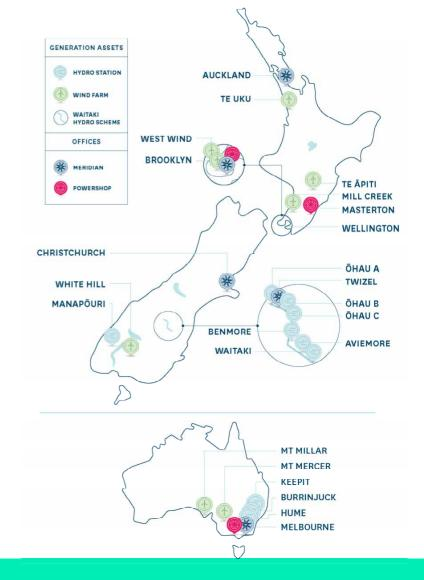
Default market offer

<sup>&</sup>lt;sup>2</sup> Victorian default offer



### **About Meridian**

- NZ\$13b company, NZ's largest listed company, 51% Government owned
- Largest of five listed New Zealand retailer generators
- The only New Zealand electricity company with a customer and asset base diversified across different countries
- Strong environmental, social and governance focus
- 40% of New Zealand generation covered by a price guarantee contract with Rio Tinto/Sumitomo's New Zealand aluminium smelter



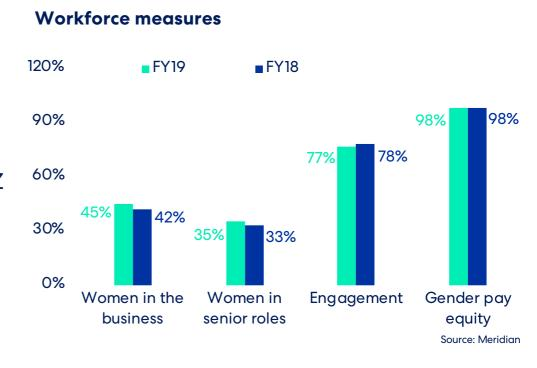
### **About Meridian**

- New Zealand's largest generator, all production from renewable sources
- Seven big hydro stations flexible plant with the country's largest storage
- With low operating costs and capital needs
- Five New Zealand wind farms and proven success operating in a high wind environment
- Backed with more than a decade of construction and operational experience
- Typical long generation position to manage variable hydro inflows
- Vertically integrated Australian position, with a generation portfolio of wind, hydro and renewable offtake in Australia



# Our people

- 98% gender pay equity
- YWCA equal pay award
- Gender Tick accreditation
- Targeting 40% of women in leadership and senior specialist positions by 2020
- Diversity and inclusion award at the 2019 NZ HR Awards
- Nine day work fortnight at Manapōuri
- Reshaped Customer Care work week
- Changes in the Executive
- 8 LTI injuries in FY19, highest in 10 years





# **Our strategy**

Our purpose: Clean energy for a fairer and healthier world.





# Our sustainability leadership

### Helping our customers

- Replaced unfair prompt payment discounts with fairer, clearer pricing
- Tailored payment plans, LevelPay, hardship support

### Helping the climate

- Net Zero Carbon across group emissions
- Planting 1,000ha of forest, starting at Manapōuri
- Aiming to halve operational emissions by 2030
- Published NZ's first climate risk report (TCFD)
- Strong climate advocacy, 100% renewable generation



Our key sustainability goals:

SDG13 Climate Action. SDG7 Affordable and Clean Energy.

A new brand, articulating what we stand for:

Taking climate action through generating 100% renewable energy

While making a difference to people

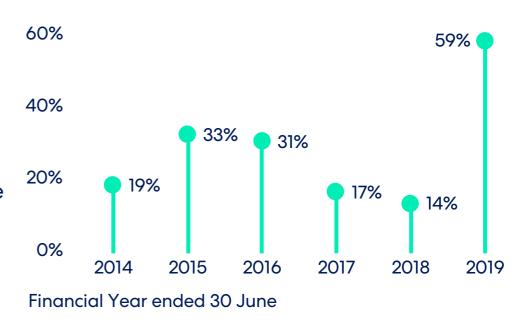
And the environment

Meridian.

# **Shareholder highlights**

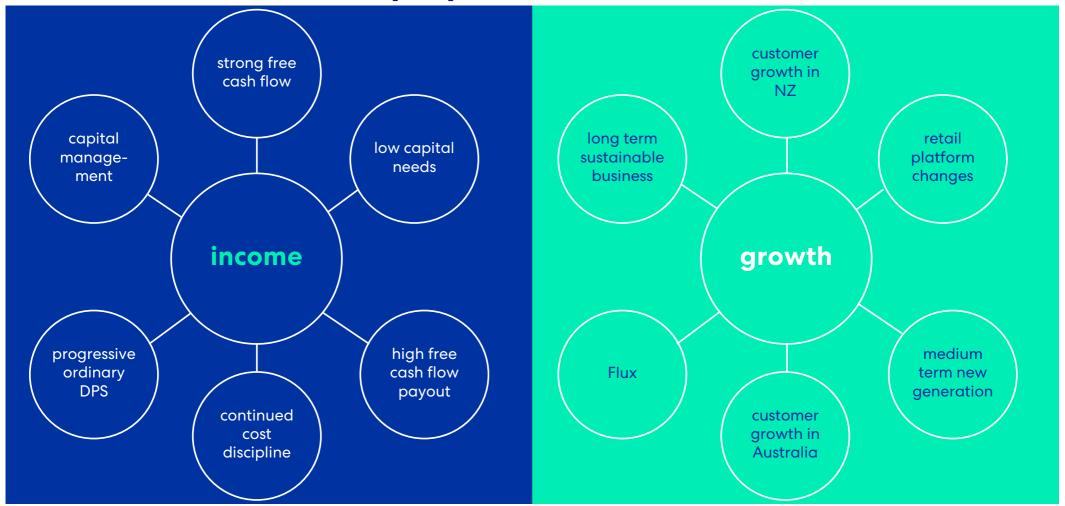
- Six successive years of earnings and dividend growth since listing
- Double digit shareholder returns every year since listing
- High free cash flow, high payout ratio, progressive ordinary dividend policy
- Structured capital management programme running to 2022
- Balance sheet headroom to fund potential growth in three countries

#### Total shareholder return





# Meridian's investment proposition





# Glossary

Hedging volumes buy-side electricity derivatives excluding the buy-side of virtual asset swaps

Average generation price the volume weighted average price received for Meridian's physical generation

Average retail contracted sales price volume weighted average electricity price received from retail customers, less distribution costs

Average wholesale contracted sales price volume weighted average electricity price received from wholesale customers (including NZAS) and financial contracts

Combined catchment inflows combined water inflows into Meridian's Waitaki and Waiau hydro storage lakes

Cost of hedges volume weighted average price Meridian pays for derivatives acquired

Cost to supply contracted sales volume weighted average price Meridian pays to supply contracted customer sales and financial contracts

Contracts for Difference (CFDs)

an agreement between parties to pay the difference between the wholesale electricity price and an agreed fixed price for a specified volume of electricity. CFDs do not result in the physical supply of electricity

Customer connections (NZ) number of installation control points, excluding vacants

FRMP financially responsible market participant

GWh gigawatt hour. Enough electricity for 125 average New Zealand households for one year

Historic average inflows the historic average combined water inflows into Meridian's Waitaki and Waiau hydro storage lakes over the last 84 years

Historic average storage the historic average level of storage in Meridian's Waitaki catchment since 1979

HVDC high voltage direct current link between the North and South Islands of New Zealand

ICP New Zealand installation control points, excluding vacants

ICP switching the number of installation control points changing retailer supplier in New Zealand, recorded in the month the switch was initiated

MWh megawatt hour. Enough electricity for one average New Zealand household for 46 days

National demand Electricity Authority's reconciled grid demand <u>www.emi.ea.aovt.nz</u>

NZAS New Zealand Aluminium Smelters Limited

Retail sales volumes contract sales volumes to retail customers, including both non half hourly and half hourly metered customers

Financial contract sales sell-side electricity derivatives excluding the sell-side of virtual asset swaps

TJ Terajoules

Virtual Asset Swaps (VAS) CFDs Meridian has with Genesis Energy and Mercury New Zealand. They do not result in the physical supply of electricity



### **Disclaimer**

The information in this presentation was prepared by Meridian Energy with due care and attention. However, the information is supplied in summary form and is therefore not necessarily complete, and no representation is made as to the accuracy, completeness or reliability of the information. In addition, neither the company nor any of its directors, employees, shareholders nor any other person shall have liability whatsoever to any person for any loss (including, without limitation, arising from any fault or negligence) arising from this presentation or any information supplied in connection with it. This presentation may contain forward-looking statements and projections. These reflect Meridian's current expectations, based on what it thinks are reasonable assumptions. Meridian gives no warranty or representation as to its future financial performance or any future matter. Except as required by law or NZX or ASX listing rules, Meridian is not obliged to update this presentation after its release, even if things change materially.

This presentation does not constitute financial advice. Further, this presentation is not and should not be construed as an offer to sell or a solicitation of an offer to buy Meridian Energy securities and may not be relied upon in connection with any purchase of Meridian Energy securities.

This presentation contains a number of non-GAAP financial measures, including Energy Margin, EBITDAF, Underlying NPAT and gearing. Because they are not defined by GAAP or IFRS, Meridian's calculation of these measures may differ from similarly titled measures presented by other companies and they should not be considered in isolation from, or construed as an alternative to, other financial measures determined in accordance with GAAP. Although Meridian believes they provide useful information in measuring the financial performance and condition of Meridian's business, readers are cautioned not to place undue reliance on these non-GAAP financial measures.

The information contained in this presentation should be considered in conjunction with the company's financial statements, which are included in Meridian's integrated report for the year ended 30 June 2019 and is available at:

www.meridianenergy.co.nz/investors

All currency amounts are in New Zealand dollars unless stated otherwise.

