Auckland Council Investor Update

Kevin Ramsay, Acting Group Chief Financial Officer
John Bishop, Group Treasurer

November 2020



Important disclaimer

The information in this presentation has been prepared by Auckland Council for general information purposes only. By listening to or reading this presentation, you acknowledge and agree to the contents of this disclaimer.

Auckland Council makes no representation or warranty as to the accuracy, adequacy, reliability, completeness or currency of any statements, estimates or opinions or other information contained in this presentation. This presentation has been prepared in good faith but has not been independently verified. Certain information and data contained in this presentation was derived by Auckland Council from other sources.

This presentation may contain forward looking information including estimates, forecasts and projections. This forward looking information speaks only as of the date of this presentation and is based on assumptions which may or may not prove to be correct. No express or implied representations or warranties are, or will be, made by Auckland Council or any other person as to the accuracy or completeness of this forward looking information or the reasonableness of any assumptions that underpin it. The forward looking information involves known and unknown risks, uncertainties and other factors, which may cause actual results, performance or achievements to differ materially from any future results, performance or achievements expressed or implied by this forward looking information. This includes, in particular, the duration and long-term impact of the COVID-19 pandemic, and the long-term impact on Auckland Council's business, which is highly uncertain. Any opinions expressed in this presentation reflect the judgement of Auckland Council as the date hereof, and do not bind Auckland Council. Except as required by law or regulation (including the NZX Listing Rules), Auckland Council undertakes no obligation to provide any additional or updated information whether as a result of new information, future events or results or otherwise.

Any internet site addresses provided in this presentation are for reference only and, except as expressly stated otherwise, the content of any such internet site is not incorporated by reference into, and does not form part of, this presentation.

This presentation does not, and is not intended to, constitute an offer, invitation or recommendation by Auckland Council to any person to subscribe for, purchase or otherwise deal in any financial products. Any person considering investing in a financial product offered by Auckland Council must refer to the relevant offer document that has been expressly issued by Auckland Council for that purpose and the disclosures provided expressly in connection with those financial products and should take their own independent financial and legal advice on their proposed investment. This presentation is proprietary to Auckland Council and may not be copied, distributed, disclosed or used without Auckland Council's express written consent.



Contents

| Overview and Key Focus Areas | 4 | 1 |
|---|----|---|
| Group Financial Highlights | 9 | |
| Funding Approach and Debt Market Activity | 17 | |
| Appendix | 23 | |
| | | |



Auckland – Overview



38%

of New Zealand's GDP



Auckland population

Auckland





200+

Ethnicities in Auckland and 49% of the workforce born overseas



of New Zealand's population





3rd=

Most liveable city globally*

out of every 10 Ne

Out of every 10 New Zealanders will live in Auckland by 2048



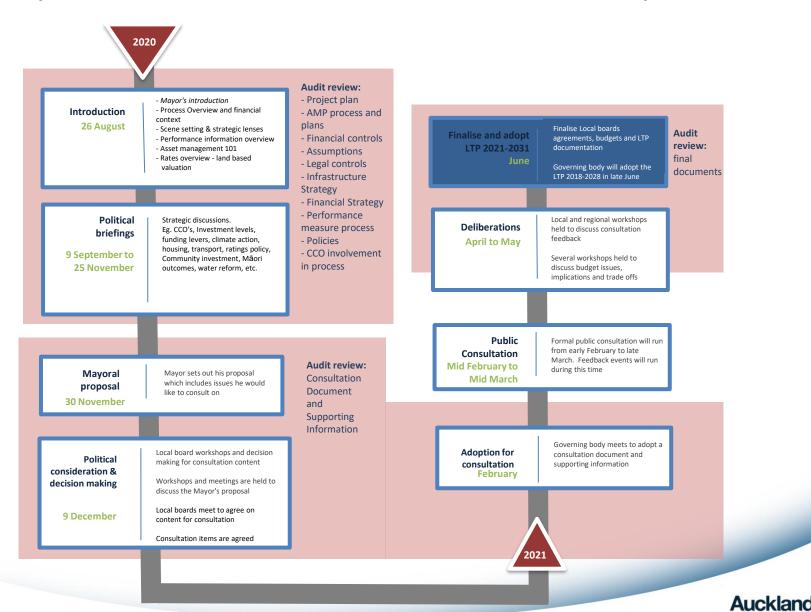


Key Focus Areas- Emergency Budget

- Revenue projected to be around \$450m less than previous budget
- Drought response \$239m (capex and opex)
- Average general rates increase by 3.5%
- Capital investment \$2.5b
- Operating savings of over \$200m
- Asset recycled \$244m
- Debt to revenue ratio peaking at around 290% in FY21



Key Focus Areas – LTP 2021-2031 Road Map



Key Focus Areas

- Covid-19 response
- RFA and ATEED amalgamation
- Management changes
- Water reform
- Major capital projects
- Relationship with Central Government
- Credit ratings affirmed





Annual report – 4 volumes plus a summary




An overview of the group covering financial and non-financial performance of the group.





Volume 2: **Local Board** reports

A collection of individual annual reports for each of the 21 local boards, reporting financial and non-financial performance.





Volume 3: **Financial Statements**

The financial statements of the **Auckland Council** Group and Auckland Council for the year ended 30 June 2020.





Volume 4: Climate change risk

A summary of the group's climate-related financial risks and opportunities.





Link to Council's financial statements for year ended 30 June 2020



Group Financial Highlights (30 June 2020)

Strong
Operational
Cashflows

Large Investment Programme

Asset Base Growth

Increased Net Debt

\$1.4b

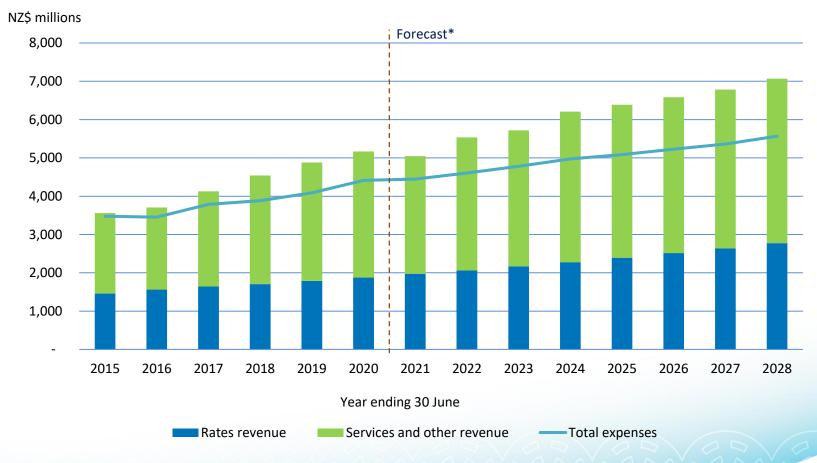
\$2.6b

\$56.0b

\$9.9b



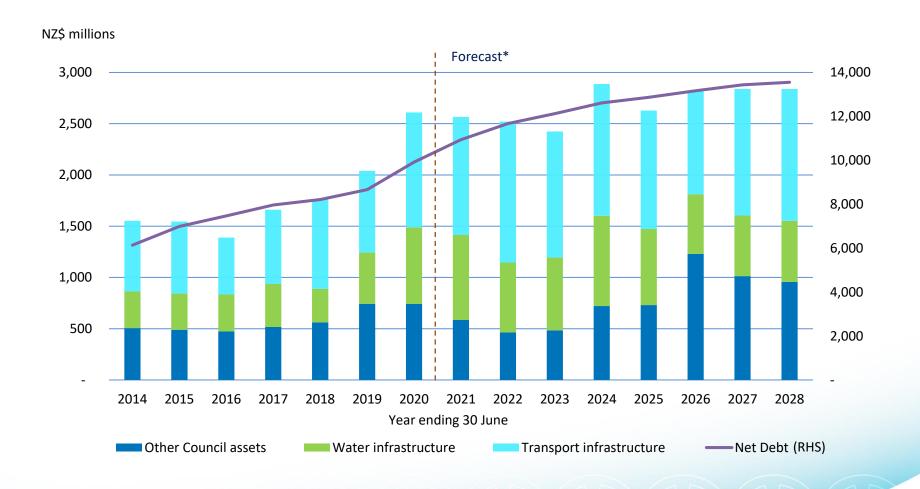
Revenue and Expenditure







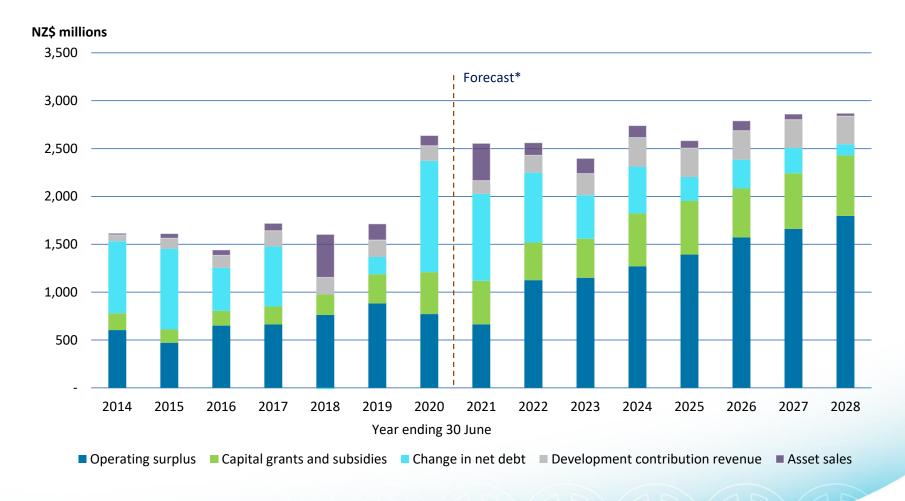
Capital Investment



^{*}Forecast based on Emergency Budget



Capital Funding Source



^{*}Forecast based on Emergency Budget



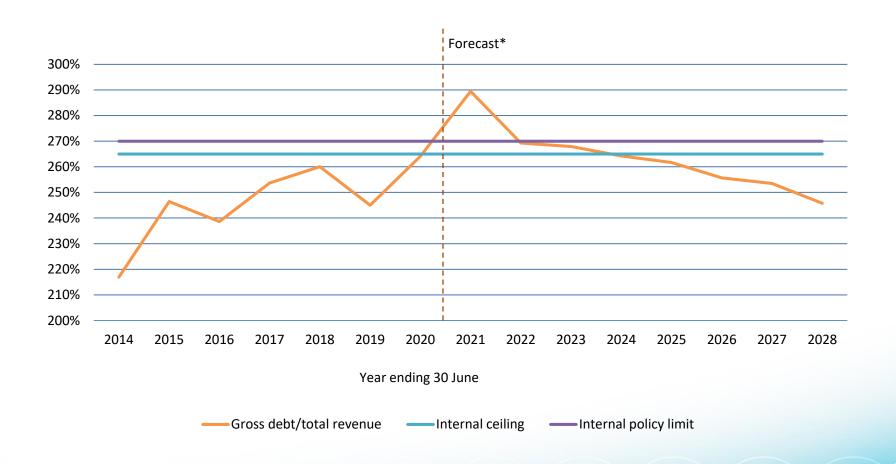
Net Debt to Assets



^{*}Forecast based on Emergency Budget



Gross Debt to Revenue Ratio



^{*}Forecast based on Emergency Budget



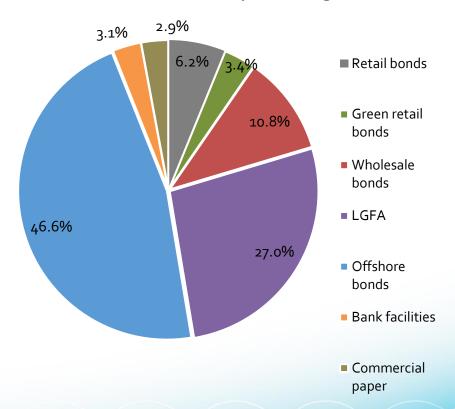


Funding Diversity

(as at 30 June 2020)

- Gross debt of NZD10.22 billion
- Multiple offshore issues
- Weighted average term of 5 years
- LGFA* 24% vs cap of 40% of their lending
- Backed by up to NZD1.3 billion bank standby facility
- Green Bonds

Auckland Council Group funding mix

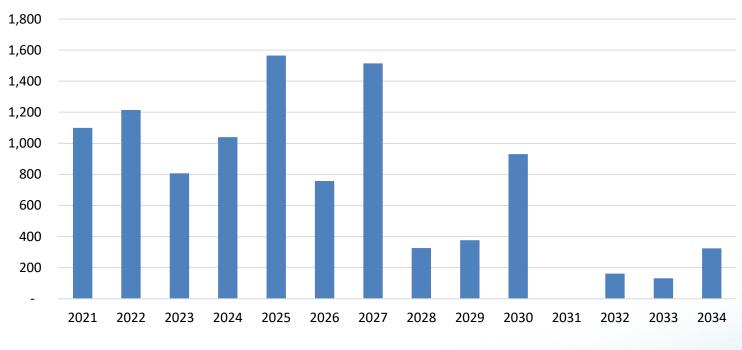


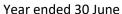


^{*} Local Government Funding Agency

Debt Maturity Profile (as at 30 June 2020)

NZ\$ millions







Credit Ratings

Rating target AA/Aa2 is a core treasury policy

S&P Global Ratings

AA (Stable Outlook)
reaffirmed September
2020

"We expect the city's strong economic and liquidity profile, the council's experienced management, and New Zealand's excellent institutional settings to help Auckland counter these challenges and underpin its rating."

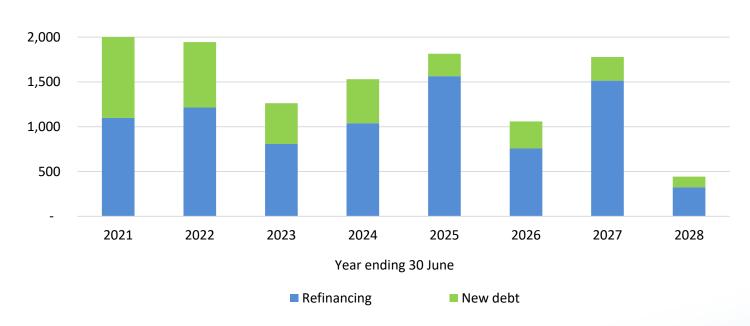
Moody's
Aa2 (Stable Outlook)
reaffirmed April 2020

"The rating outlook is stable, reflecting the Council's well established institutional framework which includes flexibility to adjust revenue and spending, and ensures strong governance practices through reporting and planning requirements."



Annual Debt Requirement Forecast*

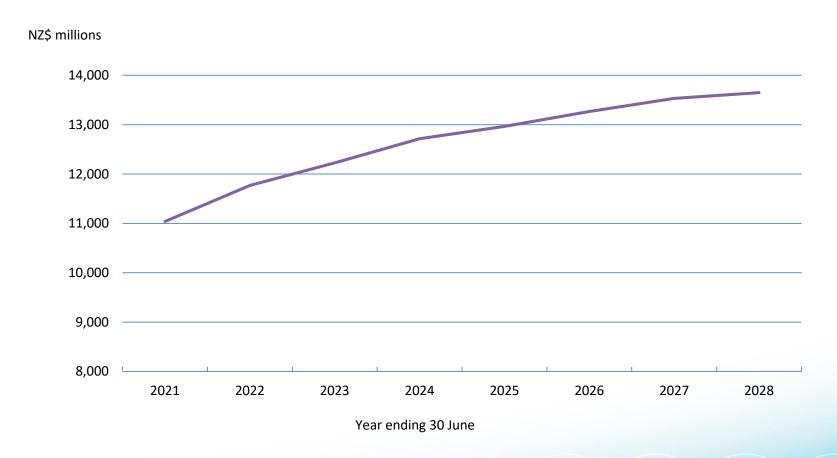






^{*}Forecast based on Emergency Budget

Projected Debt Forecast*



^{*}Forecast based on Emergency Budget





Comprehensive Revenue and Expenditure

Year to 30 June

| For the period (NZ\$m) | 2020 | 2019 | 2018 |
|---|-------|-------|-------|
| Rates revenue | 1,877 | 1,790 | 1,707 |
| Services and other revenues | 3,291 | 3,089 | 2,836 |
| Total revenue | 5,168 | 4,879 | 4,543 |
| Operating expenses | 3,972 | 3,610 | 3,412 |
| Finance costs | 444 | 478 | 472 |
| Total expenses | 4,416 | 4,088 | 3,884 |
| Operating surplus before gains and losses | 752 | 791 | 659 |
| Surplus after adjustments | 35 | 175 | 660 |



Financial Position

| As at (NZ\$m) | 30 June 2020 | 30 Jun 2019 | 30 Jun 2018 |
|--------------------------|--------------|-------------|-------------|
| Cash | 298 | 294 | 618 |
| Total assets | 55,991 | 52,873 | 51,462 |
| Borrowings | 10,214 | 8,958 | 8,832 |
| Total liabilities | 16,142 | 13,831 | 12,660 |
| Net assets | 39,849 | 39,042 | 38,802 |
| Net debt to total assets | 17.8% | 16.4% | 16.0% |



Cash Flow

Year to 30 June

| For the period (NZ\$m) | 2020 | 2019 | 2018 |
|------------------------|---------|---------|---------|
| Operating cash flow | 1,370 | 1,248 | 1,101 |
| Investing cash flow | (2,497) | (1,683) | (1,134) |
| Funding cash flow | 1,131 | 116 | 312 |



Contact Details

Acting Group Chief Financial Officer **Kevin Ramsay**

Tel: + 64 9 890 7747

email: <u>kevin.ramsay@aucklandcouncil.govt.nz</u>

Group Treasurer

John Bishop

Tel: + 64 9 977 6598

email: john.bishop@aucklandcouncil.govt.nz

Funding Manager

Andrew John

Andrew John

Tel: + 64 9 977 6592

email: andrew.john@aucklandcouncil.govt.nz

https://www.aucklandcouncil.govt.nz/





